Motor Vehicle Traffic Injuries Tompkins County Roadways 2014



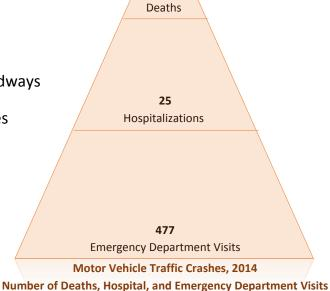
Motor Vehicle Traffic Injuries are a serious public health problem in Tompkins County.

They are the third leading cause of injury related deaths. Crashes are not only a significant cause of death, pain and suffering, but also an economic burden to Tompkins County. In 2014, the crashes on Tompkins County's roadways resulted in \$3.1 million in hospitalization and emergency department (ED) charges.

These crashes are not accidents! They are not random, uncontrollable acts of fate, but occur in predictable patterns, with recognizable risk factors and among identifiable populations. A crash-related injury is a predictable and preventable event!

Magnitude of the Crash Problem

- Every two months, because of a traffic-related crash on a Tompkins County road, an average of:
 - → 4 people were hospitalized
 - → 80 people were treated in an ED
- In 2014, crashes on Tompkins County roadways resulted in:
 - → \$2.1 million in hospitalization charges
 - → \$1.0 million in ED charges



Traumatic Brain Injuries (TBIs) can result from traffic related crashes and may result in the loss of independent function, requiring long-term care and increased lifelong expenses.

Crashes on Tompkins County roadways in 2014:

- ⇒ Unrestrained vehicle occupants were four times more likely to sustain a TBI than vehicle occupants that buckled-up!
- ⇒ Alcohol and Speed related crashes were associated with the highest risk of a TBI.

Risky Driving Behaviors Help to Identify Crash Patterns and Associated Risks

Vehicle occupants that did NOT USE SEAT BELTS or CHILD SAFETY SEATS were:

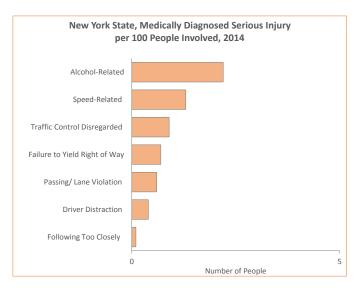
- ⇒ Twenty times more likely to require hospitalization.
 - → Resulted in average hospital charges over \$26,800 higher than those buckled up.
- ⇒ Four times more likely to be diagnosed with a TBI.

People in New York State involved in alcohol and speed related crashes:

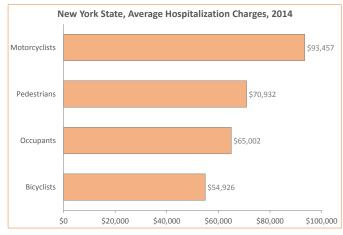
- ⇒ Were more likely to have medically diagnosed serious injuries
 - → Resulting in some of the highest hospitalization charges among those injured in a motor vehicle crash

In 2014, crashes on Tompkins County roadways resulted in \$3.1 million in hospital and ED charges for treatment of injuries

- ⇒ Average hospital charge = \$82,371
- \Rightarrow Average ED charge = \$2,082
- ⇒ Highest total hospital and ED charges were for:
 - → Driver Distraction
 - → Passing/ Lane Violation
 - → Failure to Yield Right of Way



In New York State 2 of every 100 people involved in an alcohol-related crash are seriously injuried



Reducing risky behaviors on the road can save lives and prevent injuries - making Tompkins County a safer

place to drive!

Source: NYSDOH, Bureau of Occupational Health and Injury Prevention Crash Outcome Data Evaluation System, 2016

For more detailed information on motor vehicle traffic crashes in New York State:

Please see the detailed county tables provided at:

https://www.health.ny.gov/statistics/prevention/injury_prevention/traffic/

Or visit the Governors Traffic Safety Committee website at: www.safeny.ny.gov

For additional questions or customized data requests you may also contact the NYS Department of Health, Bureau of Occupational Health and Injury Prevention at (518) 402-7900, injury@health.ny.gov.

> CODES is a database that matches individual records from the NYS Department of Motor Vehicles Accident Information System to the NYS Department of Health emergency medical services (Pre-Hospital Care Reports) and Hospital Discharge databases.

*Numbers based on counts less than 6 are not reportable