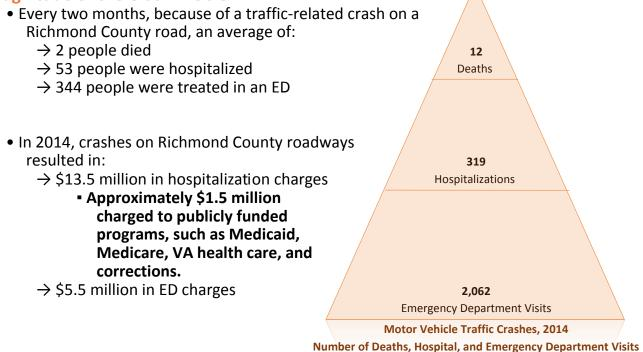
## Motor Vehicle Traffic Injuries Richmond County Roadways 2014



Motor Vehicle Traffic Injuries are a serious public health problem in Richmond County. They are the fourth leading cause of injury related deaths. Crashes are not only a significant cause of death, pain and suffering, but also an economic burden to Richmond County. In 2014, the crashes on Richmond County's roadways resulted in \$19.0 million in hospitalization and emergency department (ED) charges.

These crashes are not accidents! They are not random, uncontrollable acts of fate, but occur in predictable patterns, with recognizable risk factors and among identifiable populations. A crash-related injury is a predictable and preventable event!

## Magnitude of the Crash Problem



The Concern

**Traumatic Brain Injuries (TBIs)** can result from traffic related crashes and may result in the loss of independent function, requiring long-term care and increased lifelong expenses.

### Crashes on Richmond County roadways in 2014:

- ⇒ Unrestrained vehicle occupants were three times more likely to sustain a TBI than vehicle occupants that buckled-up!
- $\Rightarrow$  Alcohol and Speed related crashes were associated with the highest risk of a TBI.

#### **Risky Driving Behaviors Help to Identify Crash Patterns and Associated Risks**

#### Vehicle occupants that did NOT USE SEAT BELTS or CHILD SAFETY SEATS were:

 $\Rightarrow$  Four times more likely to require hospitalization.

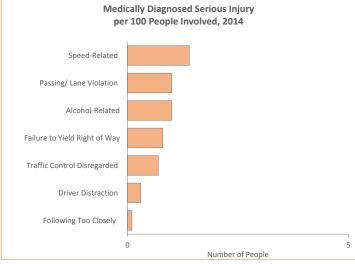
- $\rightarrow$  Resulted in average hospital charges over \$18,300 higher than those buckled up.
- $\Rightarrow$  Three times more likely to be diagnosed with a TBI.
- $\Rightarrow$  Six times more likely to be diagnosed with a serious injury.

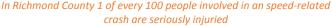
# People involved in speed and alcohol related crashes:

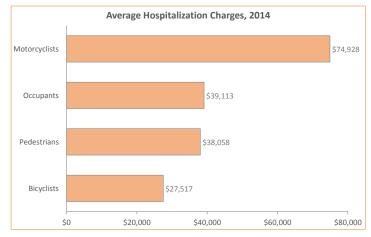
- ⇒ Were more likely to have medically diagnosed serious injuries
  - → Resulting in some of the highest hospitalization charges among those injured in a motor vehicle crash

#### In 2014, crashes on Richmond County roadways resulted in \$19.0 million in hospital and ED charges for treatment of injuries

- $\Rightarrow$  Average hospital charge = \$42,271
- $\Rightarrow$  Average ED charge = \$2,673
- $\Rightarrow$  Highest average hospital charges were for:
  - $\rightarrow$  Motorcyclists
  - $\rightarrow$  Occupants
- ⇒ Highest total hospital and ED charges were for:
  - $\rightarrow$  Driver Distraction
  - $\rightarrow$  Speed-Related
  - $\rightarrow$  Failure to Yield Right of Way







## Reducing risky behaviors on the road can save lives and prevent injuries – making Richmond County a safer place to drive!

Source: NYSDOH, Bureau of Occupational Health and Injury Prevention Crash Outcome Data Evaluation System, 2016

CODES is a database that matches individual records from the NYS Department of Motor Vehicles Accident Information System to the NYS Department of Health emergency medical services (Pre-Hospital Care Reports) and Hospital Discharge databases.

For more detailed information on motor vehicle traffic crashes in New York State:

Please see the detailed county tables provided at: https://www.health.ny.gov/statistics/prevention/injury\_prevention/traffic/

Or visit the Governors Traffic Safety Committee website at: <u>www.safeny.ny.gov</u>

For additional questions or customized data requests you may also contact the NYS Department of Health, Bureau of Occupational Health and Injury Prevention at (518) 402-7900, <u>injury@health.ny.gov</u>.