Motor Vehicle Traffic Injuries Bronx County Roadways 2014

The Concern



Motor Vehicle Traffic Injuries are a serious public health problem in Bronx County.

They are a leading cause of injury related deaths. Crashes are not only a significant cause of death, pain and suffering, but also an economic burden to Bronx County. In 2014, the crashes on Bronx County's roadways resulted in \$29.9 million in hospitalization and emergency department (ED) charges.

These crashes are not accidents! They are not random, uncontrollable acts of fate, but occur in predictable patterns, with recognizable risk factors and among identifiable populations. A crash-related injury is a predictable and preventable event!

Magnitude of the Crash Problem • Every month, because of a traffic-related crash on a Bronx County road, an average of: \rightarrow 3 people died 34 \rightarrow 34 people were hospitalized Deaths \rightarrow 447 people were treated in an ED In 2014, crashes on Bronx County roadways resulted in: 403 \rightarrow \$18.6 million in hospitalization charges Hospitalizations Approximately \$2.1 million charged to publicly funded programs, such as Medicaid, Medicare, VA health care, and corrections. \rightarrow \$11.3 million in ED charges 5,359 **Emergency Department Visits** Motor Vehicle Traffic Crashes, 2014 Number of Deaths, Hospital, and Emergency Department Visits

Traumatic Brain Injuries (TBIs) can result from traffic related crashes and may result in the loss of independent function, requiring long-term care and increased lifelong expenses.

Crashes on Bronx County roadways in 2014:

- ⇒ Unrestrained vehicle occupants were two times more likely to sustain a TBI than vehicle occupants that buckled-up!
- ⇒ Traffic Control Disregarded and Speed related crashes were associated with the highest risk of a TBI.

Risky Driving Behaviors Help to Identify Crash Patterns and Associated Risks

Vehicle occupants that did NOT USE SEAT BELTS or CHILD SAFETY SEATS were:

 \Rightarrow Two times more likely to require hospitalization.

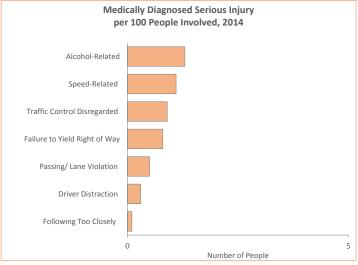
- \rightarrow Resulted in average hospital charges over \$14,300 higher than those buckled up.
- \Rightarrow Two times more likely to be diagnosed with a TBI.
- \Rightarrow Two times more likely to be diagnosed with a serious injury.

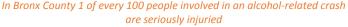
People involved in alcohol and speed related crashes:

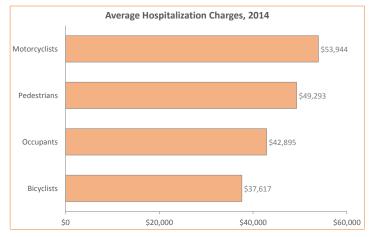
- ⇒ Were more likely to have medically diagnosed serious injuries
 - → Resulting in some of the highest hospitalization charges among those injured in a motor vehicle crash

In 2014, crashes on Bronx County roadways resulted in \$29.9 million in hospital and ED charges for treatment of injuries

- \Rightarrow Average hospital charge = \$46,073
- \Rightarrow Average ED charge = \$2,110
- \Rightarrow Highest average hospital charges were for:
 - \rightarrow Motorcyclists
 - \rightarrow Pedestrians
- ⇒ Highest total hospital and ED charges were for:
 - \rightarrow Driver Distraction
 - \rightarrow Speed-Related
 - \rightarrow Failure to Yield Right of Way







For more detailed information on motor vehicle traffic crashes in New York State:

Please see the detailed county tables provided at: https://www.health.ny.gov/statistics/prevention/injury_prevention/traffic/

Or visit the Governors Traffic Safety Committee website at: <u>www.safeny.ny.gov</u>

For additional questions or customized data requests you may also contact the NYS Department of Health, Bureau of Occupational Health and Injury Prevention at (518) 402-7900, <u>injury@health.ny.gov</u>.

Reducing risky behaviors on the road can save lives and prevent injuries – making Bronx County a safer place to drive!

> Source: NYSDOH, Bureau of Occupational Health and Injury Prevention Crash Outcome Data Evaluation System, 2016

CODES is a database that matches individual records from the NYS Department of Motor Vehicles Accident Information System to the NYS Department of Health emergency medical services (Pre-Hospital Care Reports) and Hospital Discharge databases.