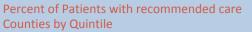


Southern Tier

Southern Tier Antidepressant Medication Management - Effective Treatment for Acute Phase Delivery System Reform Incentive Payment Domain 3: Clinical Improvement Metrics A. Behavioral Health Healthcare Effectiveness Data & Information Set (HEDIS), Medicaid Recipients, 2012 **Smoothed Percent** The percentage of recipients who remained on antidepressant medication during the entire 12-week acute treatment phase. **Countywide Percent** Percent of Patients with recommended care Average Higher Lower Tompkins 59 No data 56 Broome 57 Southern Tier 5'1 Upstate HENANGO TOMPKINS Statewide 49 BROOME TIOGA DELAWARE 57 Number of recipients included in these data Broome 82 Delaware <30 39 <30 Tompkins Tioga Chenango <30 ZIP Codes combined so at least 30 recipients are included in areas. Data Source Office of Quality and Patient Safety, 2014

Created by Office of Health Systems Management, NYSDOH



Southern Tier Diabetes Monitoring for People Living With Diabetes and Schizophrenia **Delivery System Reform Incentive Payment Domain 3: Clinical Improvement Metrics A. Behavioral Health** Healthcare Effectiveness Data & Information Set (HEDIS), Medicaid Recipients, 2012 **Smoothed Percent** The percentage of recipients living with schizophrenia and diabetes, ages 18 to 64 years, who had both an LDL-C test and Countywide Percent an HbA1c test during the measurement year. Percent of Patients with recommended care Lower Average Higher 79 Broome No data Southern Tier 174 Statewide 68 **CHENANGO** TOMPKINS 66 I Upstate TIOGA NOOM DELAWARE Number of recipients included in these data Broome 33 Tompkins <30 <30 <30 Tioga Delaware Chenango <30 ZIP Codes combined so at least 30 recipients are included in areas. Data Source Office of Quality and Patient Safety, 2014 Created by Office of Health Systems Management, NYSDOH

Countywide Percent Lower Average Tompkins 82 No data 77 Broome 79 Statewide 77 Southern Tier TOMPKINS 77 I Upstate TIOGA

Number of recipients included in these data

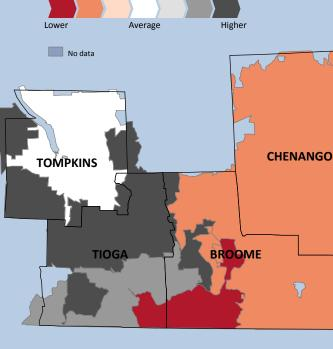
Broome	152	Tioga	<30
Tompkins	33	Delaware	<30
Chenango	<30		

Delivery System Reform Incentive Payment Domain 3: Clinical Improvement Metrics A. Behavioral Health

Healthcare Effectiveness Data & Information Set (HEDIS), Medicaid Recipients, 2012

The percentage of recipients living with schizophrenia or bipolar disorder, ages 18 to 64 years, who were dispensed an antipsychotic medication and had a diabetes screening test during the measurement year.

Percent of Patients with recommended care



ZIP Codes combined so at least 30 recipients are included in areas. Data Source Office of Quality and Patient Safety, 2014 Created by Office of Health Systems Management, NYSDOH

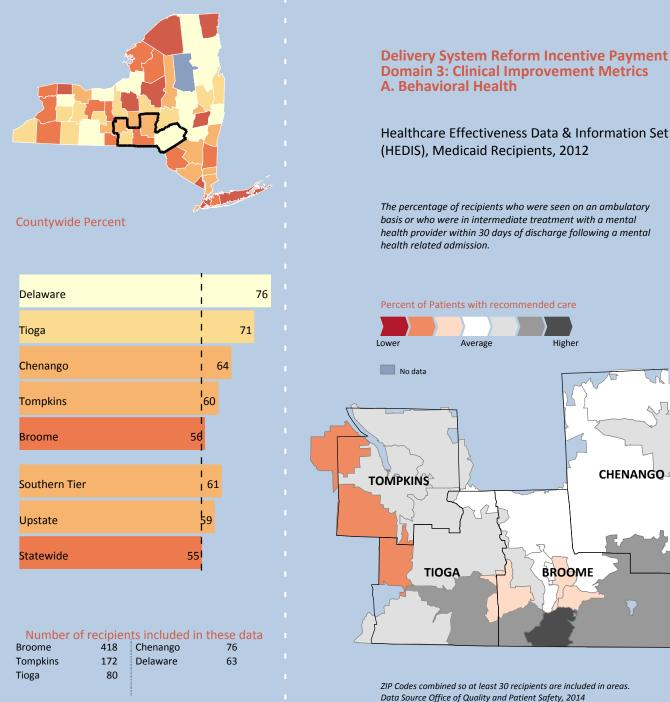
Southern Tier

St. Wal

Diabetes Screening for People Living With Schizophrenia or **Bipolar Disorder Who Are**

Smoothed Percent

DELAWARE



Created by Office of Health Systems Management, NYSDOH

Southern Tier

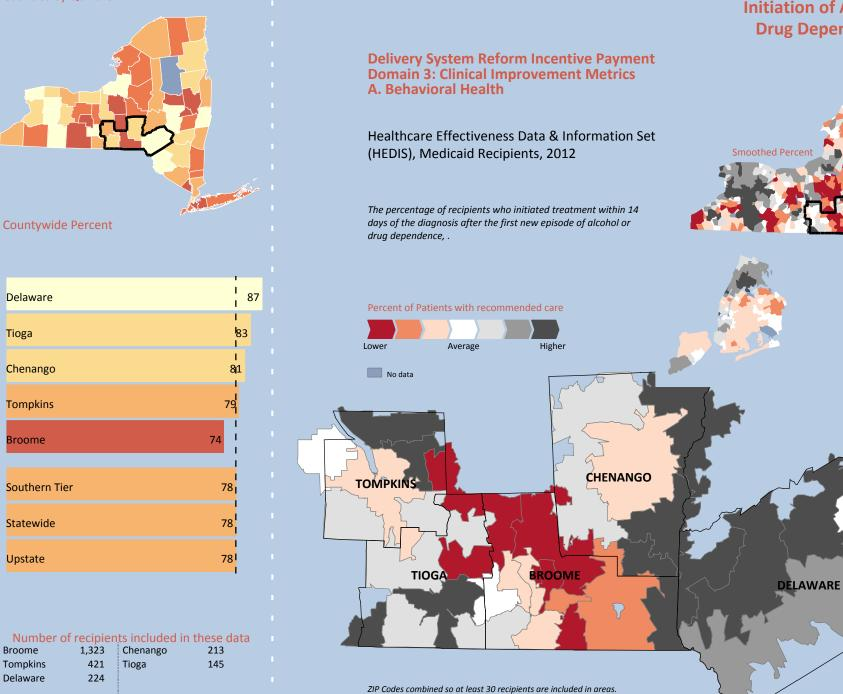
Follow-up After Hospitalization for Mental Illness within 30 Days

Smoothed Percent

DELAWARE

Follow-Up Care for Children Prescribed ADHD Medication-Initiation Phase Delivery System Reform Incentive Payment Domain 3: Clinical Improvement Metrics A. Behavioral Health Healthcare Effectiveness Data & Information Set (HEDIS), Medicaid Recipients, 2012 **Smoothed Percent** The percentage of children with a new prescription for ADHD **Countywide Percent** medication and who had one follow-up visit with a practitioner within the 30 days after starting the medication. Percent of Patients with recommended care I 62 Tioga Lower Average Higher Broome 46 No data Tompkins 46 43 Chenango Statewide 57 **CHENANGO** TOMPKINS Upstate 51 50 Southern Tier TIOGA BROOME DELAWARE Number of recipients included in these data Broome 224 Chenango 42 93 <30 Tompkins Delaware 66 Tioga ZIP Codes combined so at least 30 recipients are included in areas. Data Source Office of Quality and Patient Safety, 2014 Created by Office of Health Systems Management, NYSDOH

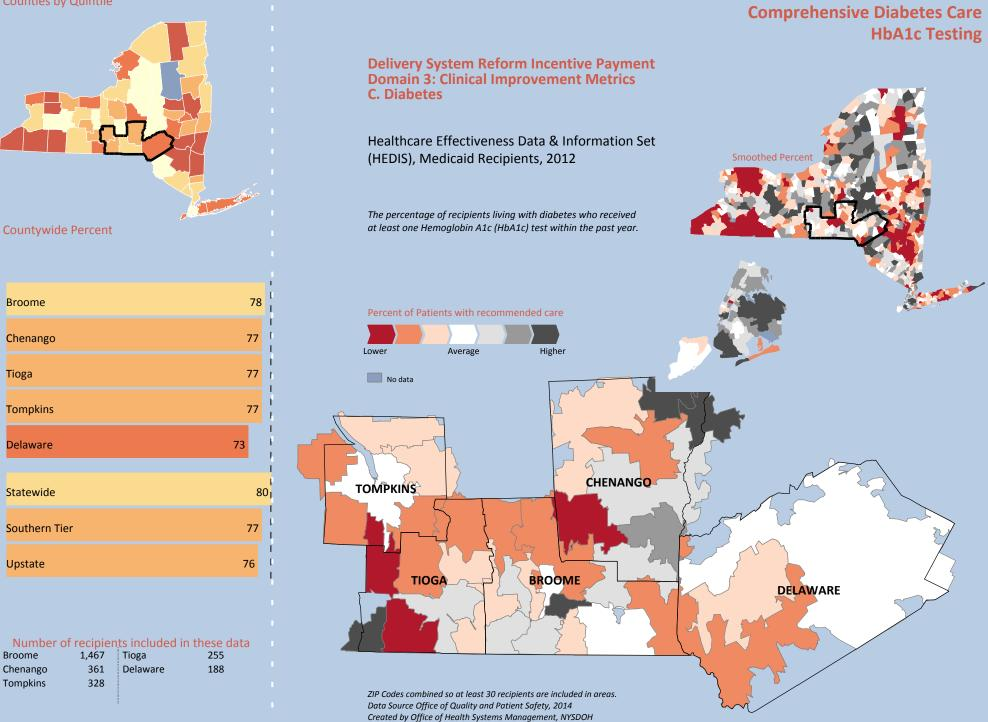
Southern Tier



Southern Tier Initiation of Alcohol and Other

Drug Dependence Treatment

ZIP Codes combined so at least 30 recipients are included in areas Data Source Office of Quality and Patient Safety, 2014 Created by Office of Health Systems Management, NYSDOH

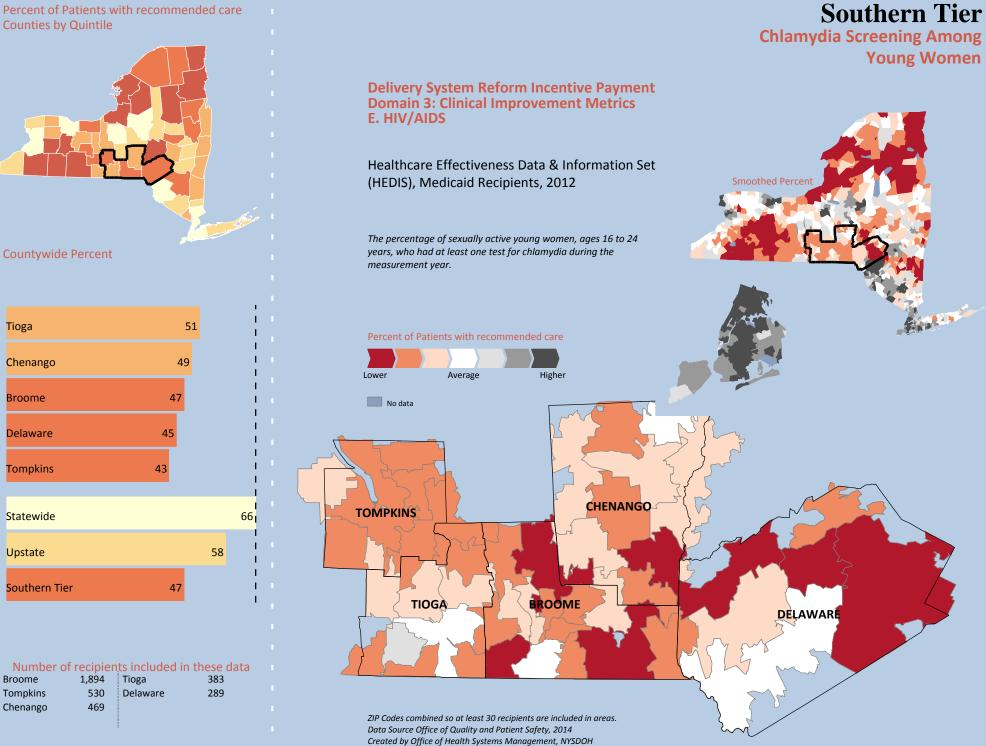


Southern Tier

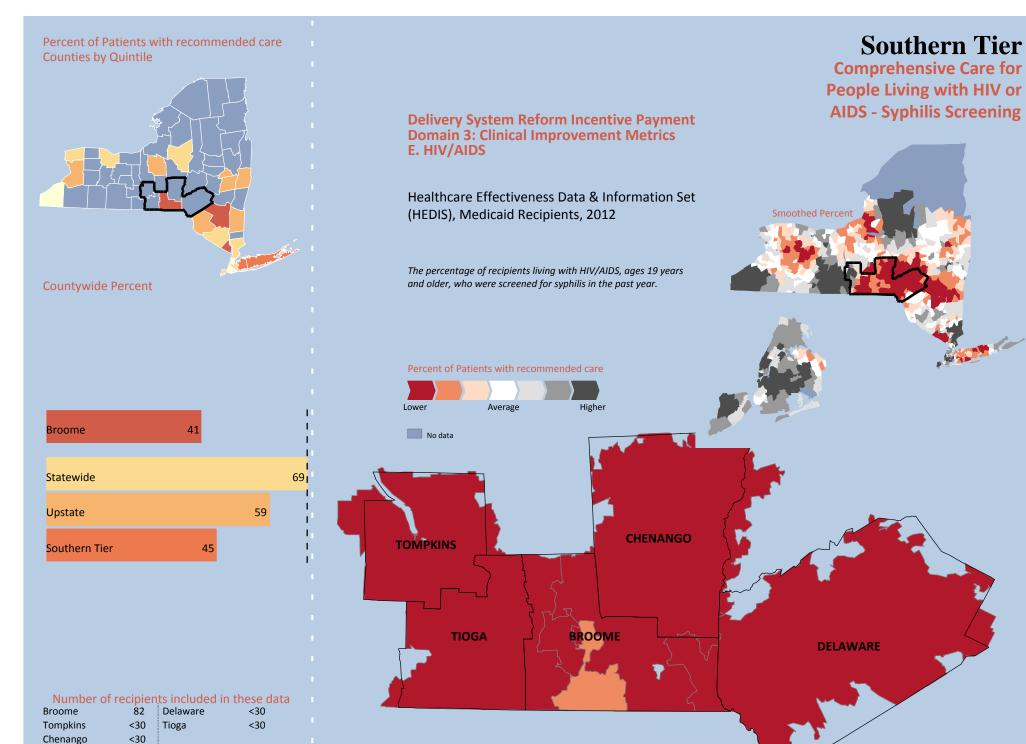
Cervical Cancer Screening Delivery System Reform Incentive Payment Domain 3: Clinical Improvement Metrics E. HIV/AIDS Healthcare Effectiveness Data & Information Set (HEDIS), Medicaid Recipients, 2012 **Smoothed Percent** The percentage of women, ages 24 to 64 years, who had had cervical cytology performed every 3 years or women, ages 30 to Countywide Percent 64 years, who had cervical cytology/human papillomavirus (HPV) co-testing performed every 5 years. Broome 68 Percent of Patients with recommended care 65 Tioga Lower Average Higher 63 Chenango No data 58 Delaware Tompkins 58 CHENANGO TOMPKINS Statewide 67 Southern Tier 65 Upstate 63 1 BROOME TIOG DELAWARE Number of recipients included in these data Broome 7,723 Tioga 1,474 2,189 1,107 Tompkins Delaware Chenango 1,733 ZIP Codes combined so at least 30 recipients are included in areas.

Southern Tier

Data Source Office of Quality and Patient Safety, 2014 Created by Office of Health Systems Management, NYSDOH

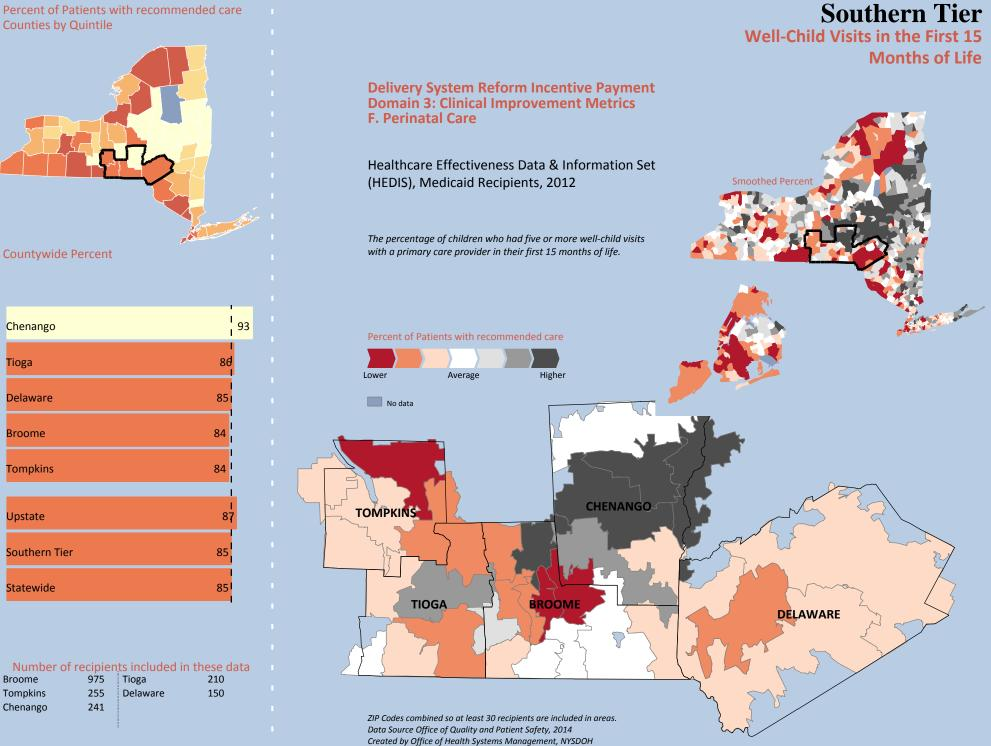


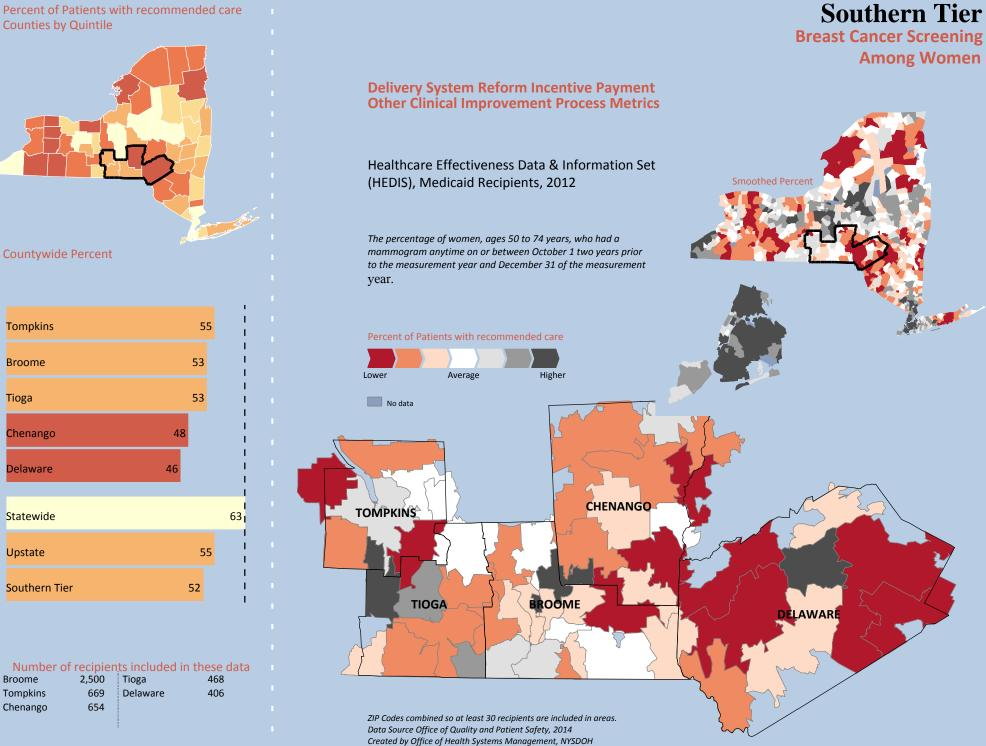
Southern Tier Comprehensive Care for People Living with HIV or AIDS - Engagement in Care Delivery System Reform Incentive Payment Domain 3: Clinical Improvement Metrics E. HIV/AIDS Healthcare Effectiveness Data & Information Set (HEDIS), Medicaid Recipients, 2012 **Smoothed Percent** The percentage of recipients living with HIV/AIDS, ages 2 years and older, who had two visits for primary care or HIV related **Countywide Percent** care with at least one visit during each half of the past year. Percent of Patients with recommended care Lower Average Higher 91 Broome No data Upstate 90 89 Southern Tier **CHENANGO** TOMPKINS 891 Statewide TIOGA BROOME DELAWARE Number of recipients included in these data Broome 85 Delaware <30 <30 Tompkins <30 Tioga Chenango <30 ZIP Codes combined so at least 30 recipients are included in areas. Data Source Office of Quality and Patient Safety, 2014 Created by Office of Health Systems Management, NYSDOH



ZIP Codes combined so at least 30 recipients are included in areas. Data Source Office of Quality and Patient Safety, 2014 Created by Office of Health Systems Management, NYSDOH

Southern Tier Comprehensive Care for People Living with HIV or AIDS - Viral Load Monitoring Delivery System Reform Incentive Payment Domain 3: Clinical Improvement Metrics E. HIV/AIDS Healthcare Effectiveness Data & Information Set **Smoothed Percent** (HEDIS), Medicaid Recipients, 2012 The percentage of recipients living with HIV/AIDS, ages 2 years and older, who had two viral load tests performed with at least **Countywide Percent** one test during each half of the past year. Percent of Patients with recommended care Lower Average Higher 172 Broome No data Statewide 66 65 Southern Tier **CHENANGO** TOMPKINS 64 I Upstate BROOME TIOGA DELAWARE Number of recipients included in these data Broome 85 Delaware <30 <30 Tompkins <30 Tioga Chenango <30 ZIP Codes combined so at least 30 recipients are included in areas. Data Source Office of Quality and Patient Safety, 2014 Created by Office of Health Systems Management, NYSDOH





Southern Tier Colorectal Cancer Screening

