

# Suffolk Nassau Long Island ı 68 Upstate Statewide

Number of recipients included in these data

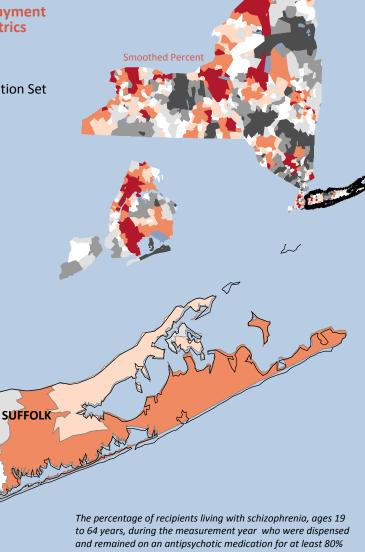
Suffolk 1,210 995 Nassau

# **Long Island**

**Adherence to Antipsychotic Medications for People Living** With Schizophrenia

**Delivery System Reform Incentive Payment Domain 3: Clinical Improvement Metrics** A. Behavioral Health

Healthcare Effectiveness Data & Information Set (HEDIS), Medicaid Recipients, 2012

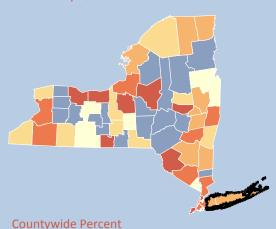



Percent of Patients with recommended care

Average Higher Lower

No data

of their treatment period.





Number of recipients included in these data

Suffolk 592 Nassau 325

# **Long Island**

Antidepressant Medication Management - Effective Treatment for Acute Phase

Delivery System Reform Incentive Payment Domain 3: Clinical Improvement Metrics A. Behavioral Health

Healthcare Effectiveness Data & Information Set (HEDIS), Medicaid Recipients, 2012

Higher

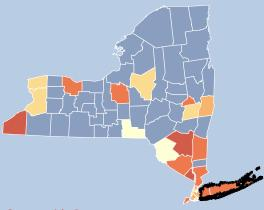
Percent of Patients with recommended care

Average

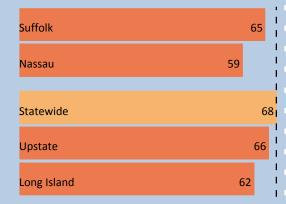
Lower

No data

# **Smoothed Percent** UFFOLK The percentage of recipients who remained on antidepressant medication during the entire 12-week acute treatment phase.



#### Countywide Percent



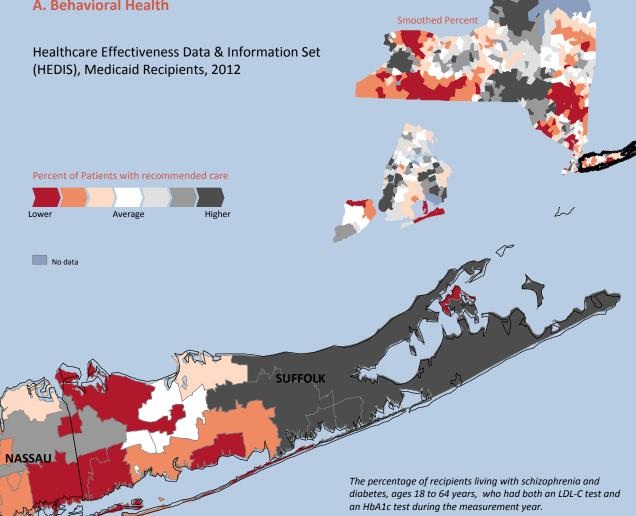
#### Number of recipients included in these data

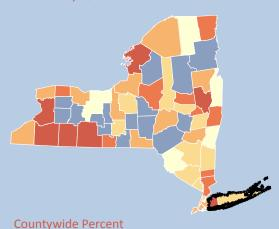
Suffolk 300 184 Nassau

# **Long Island**

**Diabetes Monitoring for People Living With Diabetes** and Schizophrenia

**Delivery System Reform Incentive Payment Domain 3: Clinical Improvement Metrics** A. Behavioral Health







Number of recipients included in these data

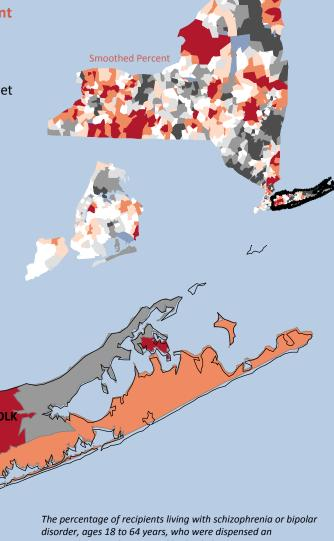
Suffolk 1,036 Nassau 793

# **Long Island**

Diabetes Screening for People Living With Schizophrenia or Bipolar Disorder Who Are

Delivery System Reform Incentive Payment Domain 3: Clinical Improvement Metrics A. Behavioral Health

Healthcare Effectiveness Data & Information Set (HEDIS), Medicaid Recipients, 2012

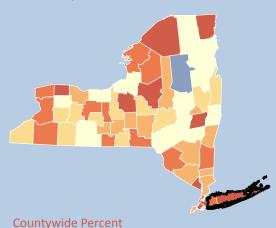


Percent of Patients with recommended care

Lower Average Higher

No data

The percentage of recipients living with schizophrenia or bipola disorder, ages 18 to 64 years, who were dispensed an antipsychotic medication and had a diabetes screening test during the measurement year.





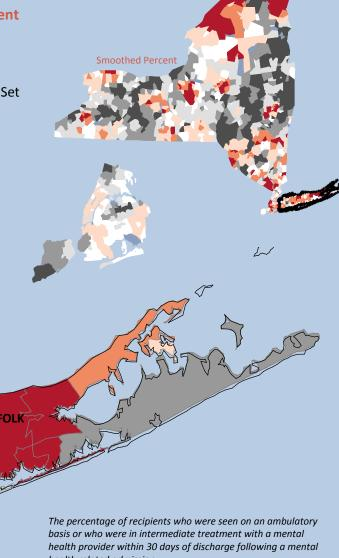
Number of recipients included in these data

Suffolk 1,947 1,456 Nassau

# Long Island Follow-up After **Hospitalization for Mental** Illness within 30 Days

**Delivery System Reform Incentive Payment Domain 3: Clinical Improvement Metrics** A. Behavioral Health

Healthcare Effectiveness Data & Information Set (HEDIS), Medicaid Recipients, 2012

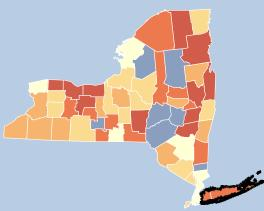


Percent of Patients with recommended care


Average Higher Lower

No data

health related admission.



Countywide Percent



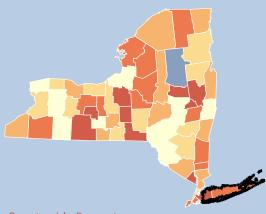
Number of recipients included in these data

Suffolk 537 374 Nassau

# Long Island Follow-Up Care for Children **Prescribed ADHD Medication-Initiation Phase**

**Domain 3: Clinical Improvement Metrics** A. Behavioral Health

# **Delivery System Reform Incentive Payment Smoothed Percent** Healthcare Effectiveness Data & Information Set (HEDIS), Medicaid Recipients, 2012 Percent of Patients with recommended care Average Higher Lower No data SUFFOLE The percentage of children with a new prescription for ADHD medication and who had one follow-up visit with a practitioner within the 30 days after starting the medication.



Countywide Percent

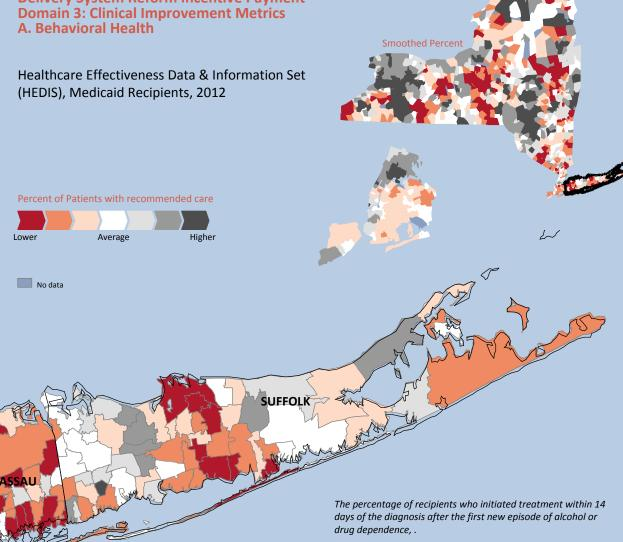


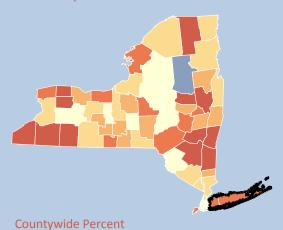
Number of recipients included in these data

Suffolk 5,204 3,089 Nassau

# Long Island Initiation of Alcohol and Other **Drug Dependence Treatment**

**Delivery System Reform Incentive Payment** 





Nassau	74
Suffolk	74
Statewide	80
Upstate	76
Long Island	74

Number of recipients included in these data

Nassau 7,069 Suffolk 6,985

# Long Island Comprehensive Diabetes Care **HbA1c Testing**

**Delivery System Reform Incentive Payment Domain 3: Clinical Improvement Metrics C.** Diabetes

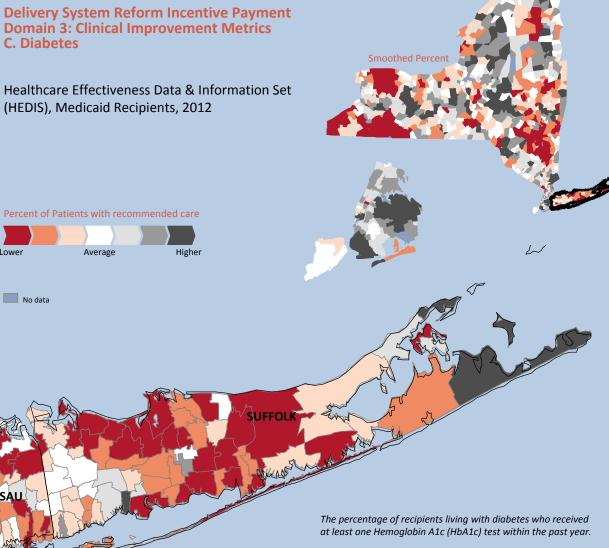
Healthcare Effectiveness Data & Information Set (HEDIS), Medicaid Recipients, 2012

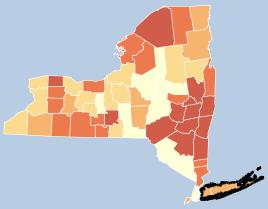
Average

Lower

NASSAU

No data





Countywide Percent

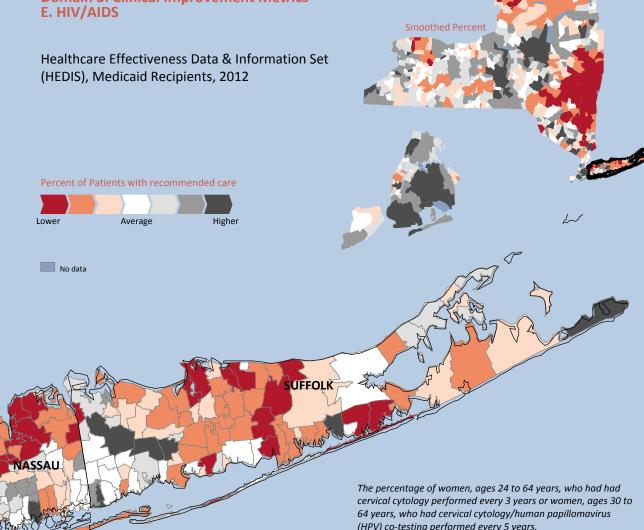
Nassau	64
Suffolk	63
Statewide	67
Long Island	63
Upstate	63

Number of recipients included in these data

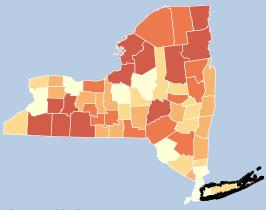
Suffolk 33,122 29,348 Nassau

# Long Island Cervical Cancer Screening

**Delivery System Reform Incentive Payment Domain 3: Clinical Improvement Metrics** 



(HPV) co-testing performed every 5 years.



#### Countywide Percent

Nassau	6:
Suffolk 60	1
Statewide	66
Long Island	64
Upstate 58	1

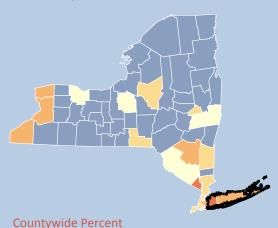
#### Number of recipients included in these data

Suffolk 5,907 4,941 Nassau

# Long Island Chlamydia Screening Among **Young Women**

**Delivery System Reform Incentive Payment** 

# **Domain 3: Clinical Improvement Metrics** E. HIV/AIDS **Smoothed Percent** Healthcare Effectiveness Data & Information Set (HEDIS), Medicaid Recipients, 2012 Percent of Patients with recommended care Average Higher Lower No data SUFFOLK The percentage of sexually active young women, ages 16 to 24 years, who had at least one test for chlamydia during the measurement year.



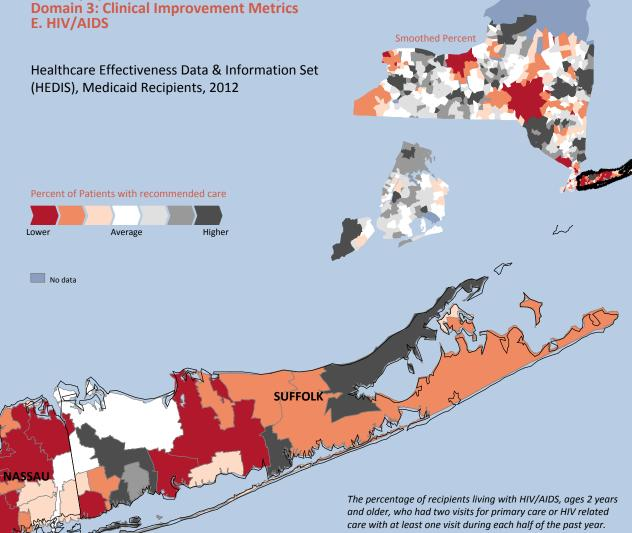
Suffolk Nassau Upstate Statewide Long Island

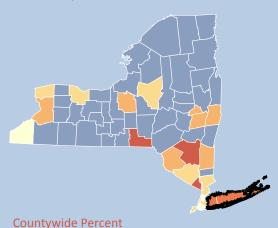
Number of recipients included in these data

Suffolk 359 329 Nassau

Long Island Comprehensive Care for **People Living with HIV or AIDS - Engagement in Care** 

**Delivery System Reform Incentive Payment Domain 3: Clinical Improvement Metrics** 





Nassau 51

69 Statewide

51

59 Upstate Long Island 51

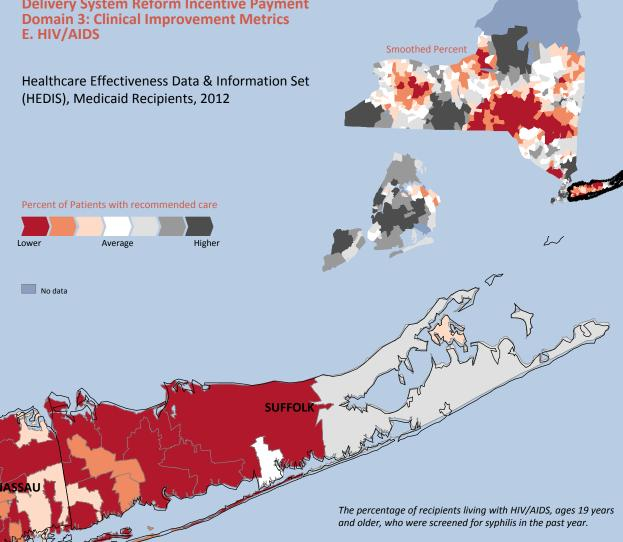
Number of recipients included in these data

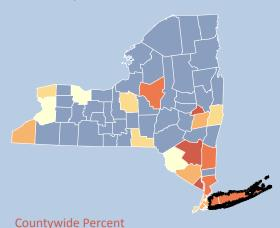
Suffolk 344 315 Nassau

Suffolk

Long Island Comprehensive Care for **People Living with HIV or AIDS - Syphilis Screening** 

**Delivery System Reform Incentive Payment** 





Nassau	53
Suffolk	51
Statewide	66
Upstate	64
Long Island	52

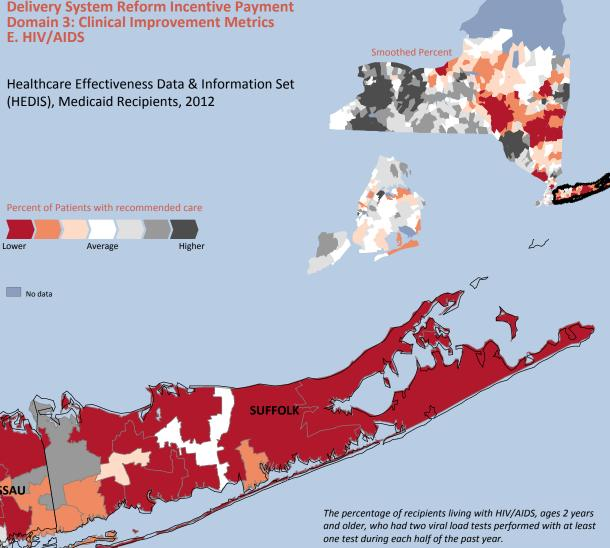
Number of recipients included in these data

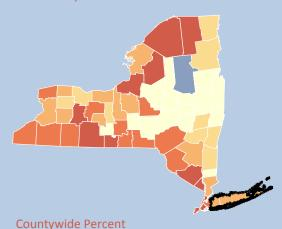
Suffolk 359 329 Nassau


Long Island Comprehensive Care for **People Living with HIV or AIDS - Viral Load Monitoring** 

**Delivery System Reform Incentive Payment Domain 3: Clinical Improvement Metrics** E. HIV/AIDS

Healthcare Effectiveness Data & Information Set (HEDIS), Medicaid Recipients, 2012







Number of recipients included in these data

Suffolk 5,455 4,039 Nassau

# Long Island Well-Child Visits in the First 15 **Months of Life**

**Delivery System Reform Incentive Payment Domain 3: Clinical Improvement Metrics** F. Perinatal Care

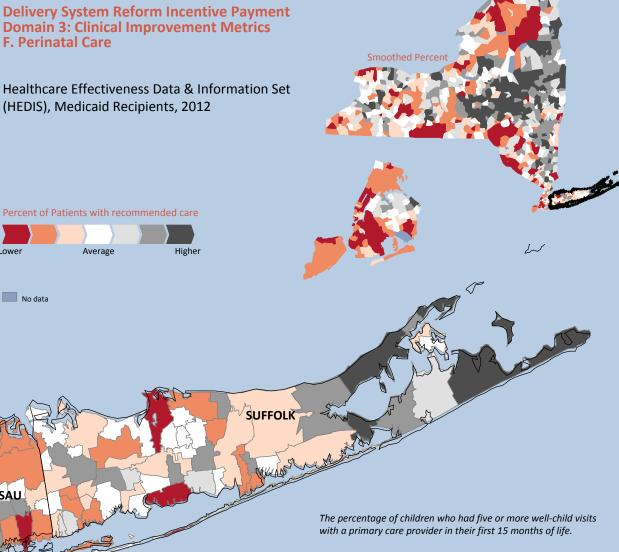
Healthcare Effectiveness Data & Information Set (HEDIS), Medicaid Recipients, 2012

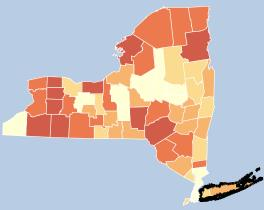
Average

Lower

NASSAU

No data





#### Countywide Percent

Nassau	59
Suffolk	54
Statewide	63
Long Island	56
Upstate	55

Number of recipients included in these data

Suffolk 11,674 Nassau 11,413

# Long Island Breast Cancer Screening Among Women

**Delivery System Reform Incentive Payment Other Clinical Improvement Process Metrics** 

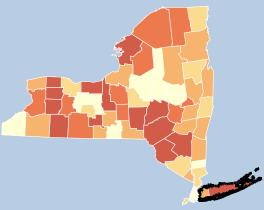
Healthcare Effectiveness Data & Information Set (HEDIS), Medicaid Recipients, 2012

# Percent of Patients with recommended care Lower Average Higher No data

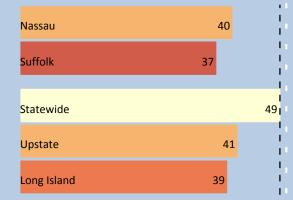
The percentage of women, ages 50 to 74 years, who had a mammogram anytime on or between October 1 two years prior to the measurement year and December 31 of the measurement year.

ZIP Codes combined so at least 30 recipients are included in areas. Data Source Office of Quality and Patient Safety, 2014 Created by Office of Health Systems Management, NYSDOH

**Smoothed Percent** 



#### Countywide Percent



#### Number of recipients included in these data

Nassau 11,207 Suffolk 10,507

# Long Island Colorectal Cancer Screening

# **Delivery System Reform Incentive Payment Other Clinical Improvement Process Metrics**

# **Smoothed Percent** Healthcare Effectiveness Data & Information Set (HEDIS), Medicaid Recipients, 2012 Percent of Patients with recommended care Lower Average Higher No data NASSAU The percentage of adults, ages 50 to 75 years, who had appropriate screening for colorectal cancer.