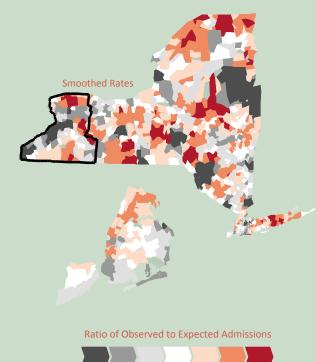
Medicaid Avoidable Hospitalizations Adult Acute Conditions Composite



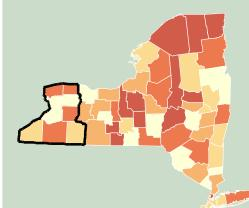
Lower Average Higher

Delivery System Reform Incentive Payment Domain 2: System Transformation Metrics A. Create Integrated Delivery System Potentially Avoidable Services

Prevention Quality Indicators (PQI91) Medicaid Recipients 2011-2012

Data Source Office of Quality and Patient Safety, 2014 Created by Office of Health Systems Management, NYSDOH



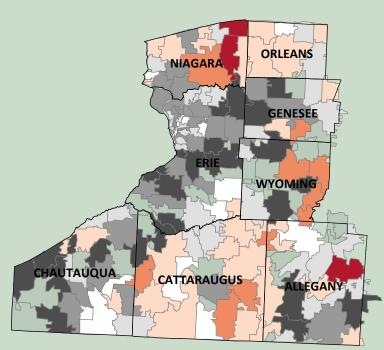


Countywide Rates

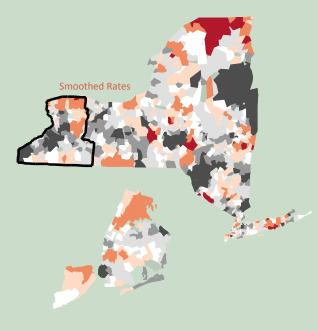
Orleans					l l	
Cattaraugus					l	
Niagara					l	
Wyoming						66
<mark>Chautauqua</mark>			4	52		
Allegany			44	19	ו ו ו	
Erie		4	01			
Genesee		346			י ו ו	
Upstate					ו 1 560	
Statewide					555	
Western NY				477		
Number of a Erie Niagara Chautauqua Cattaraugus	1,117 444	<mark>le vis</mark> Orlea Alleg Wyor Gene	ans any ming		7 6	39 72 58 54

698


695



Medicaid Avoidable Hospitalizations Adult Chronic Conditions Composite



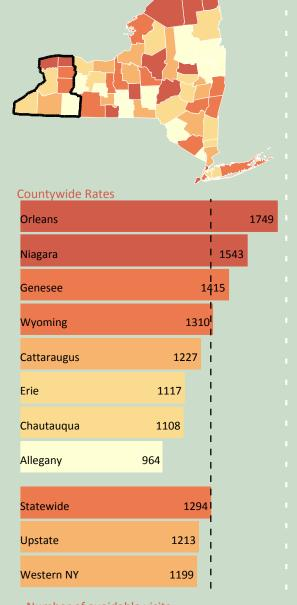
Ratio of Observed to Expected Admissions



Delivery System Reform Incentive Payment Domain 2: System Transformation Metrics A. Create Integrated Delivery System Potentially Avoidable Services

Prevention Quality Indicators (PQI92) Medicaid Recipients 2011-2012

Data Source Office of Quality and Patient Safety, 2014 Created by Office of Health Systems Management, NYSDOH



Admission Rate per 100,000 Recipients

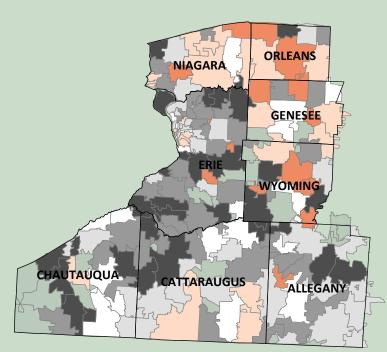
Number of avoidable visits Erie 3,044 Orleans

177 162

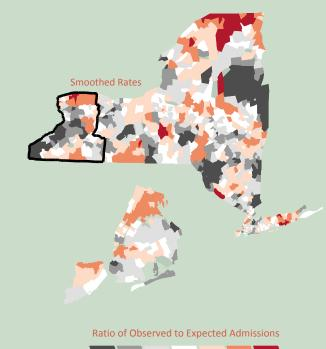
113

94

Niagara853GeneseeChautauqua440AlleganyCattaraugus265Wyoming



Medicaid Avoidable Hospitalizations Adult Overall Composite



Lower Average Higher

Delivery System Reform Incentive Payment Domain 2: System Transformation Metrics A. Create Integrated Delivery System Potentially Avoidable Services

Prevention Quality Indicators (PQI90) Medicaid Recipients 2011-2012

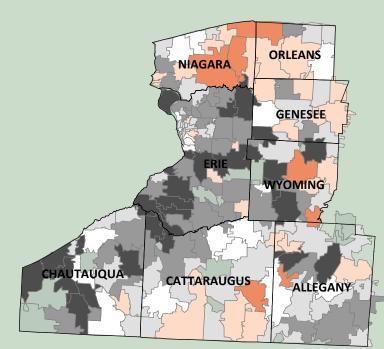
Data Source Office of Quality and Patient Safety, 2014 Created by Office of Health Systems Management, NYSDOH

Cattaraugus

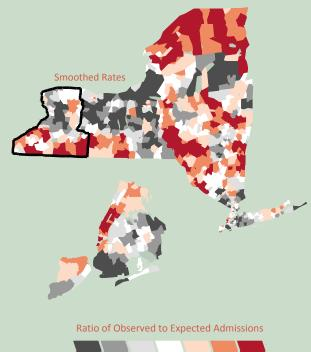
466

Wyoming

162



Medicaid Avoidable Hospitalizations Emergency Department Visits for Ambulatory Sensitive Conditions

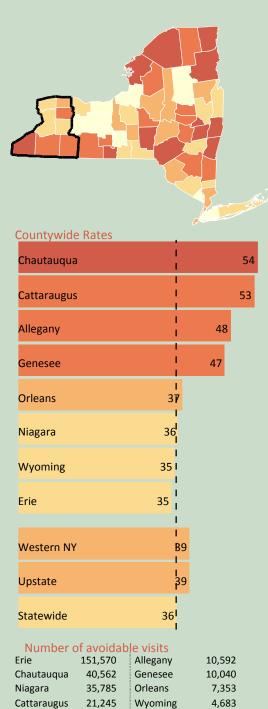


Higher Average Lower No admissions

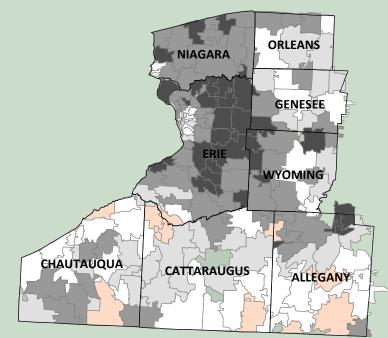
Delivery System Reform Incentive Payment Domain 2: System Transformation Metrics A. Create Integrated Delivery System **Potentially Avoidable Services**

Potentially Preventable Visit (PPV) **Medicaid Recipients** 2011-2012

Data Source Office of Quality and Patient Safety, 2014 Created by Office of Health Systems Management, NYSDOH

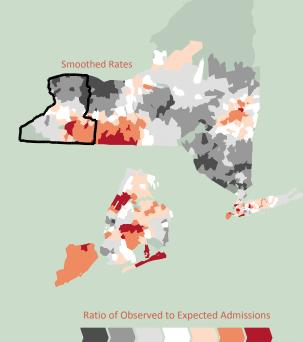


Visits per 100 Recipients





Medicaid Avoidable Hospitalizations Pediatric Acute Conditions Composite

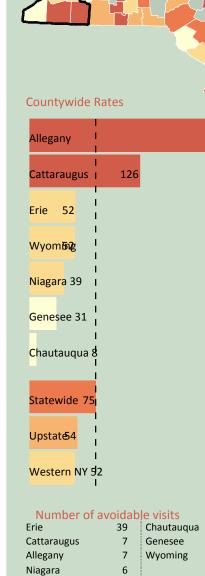


Lower Average Higher

Delivery System Reform Incentive Payment Domain 2: System Transformation Metrics A. Create Integrated Delivery System Potentially Avoidable Services

Pediatric Quality Indicators (PDI91) Medicaid Recipients 2011-2012

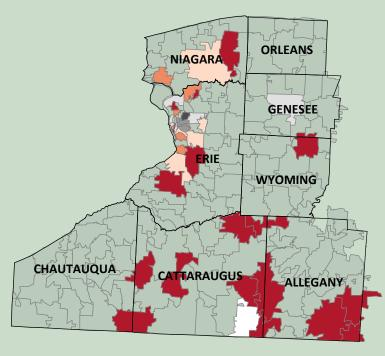
Data Source Office of Quality and Patient Safety, 2014 Created by Office of Health Systems Management, NYSDOH



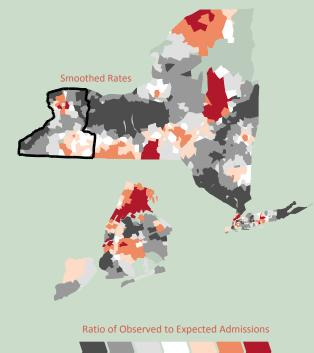
230

1 1

1



Medicaid Avoidable Hospitalizations Pediatric Chronic Conditions Composite



ORLEANS

GENESEE

WYOMING

ALLEGANY

NIAGAR

ERIE

CATTARAUGUS

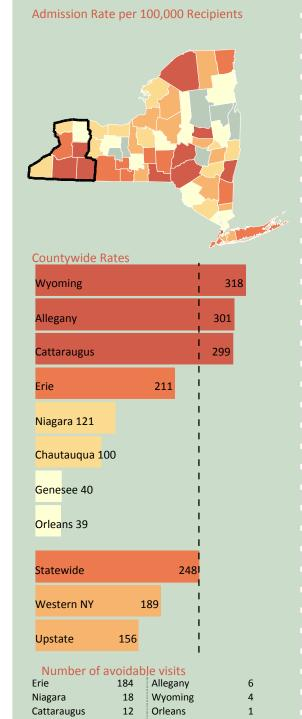
CHAUTAUQUA

Lower Average Higher

Delivery System Reform Incentive Payment Domain 2: System Transformation Metrics A. Create Integrated Delivery System Potentially Avoidable Services

Pediatric Quality Indicators (PDI92) Medicaid Recipients 2011-2012

Data Source Office of Quality and Patient Safety, 2014 Created by Office of Health Systems Management, NYSDOH

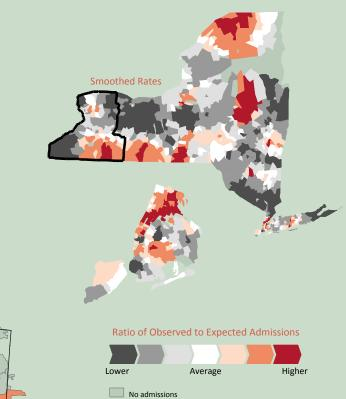


Chautauqua

10

Genesee

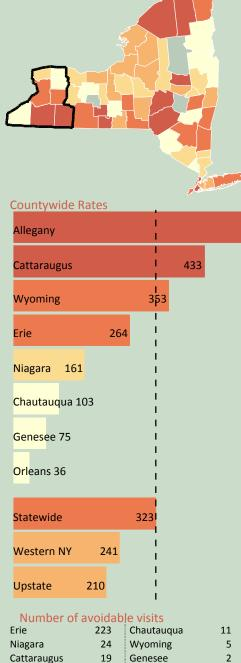
Medicaid Avoidable Hospitalizations Pediatric Overall Conditions Composite



Delivery System Reform Incentive Payment Domain 2: System Transformation Metrics A. Create Integrated Delivery System **Potentially Avoidable Services**

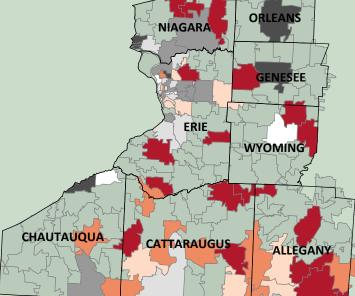
Pediatric Quality Indicators (PDI90) **Medicaid Recipients** 2011-2012

Data Source Office of Quality and Patient Safety, 2014 Created by Office of Health Systems Management, NYSDOH



581

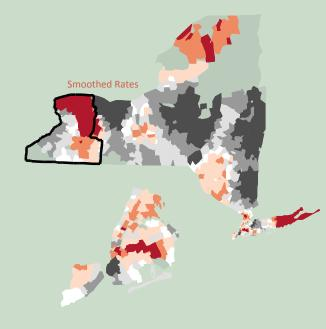
Admission Rate per 100,000 Recipients



1

Allegany

Medicaid Avoidable Hospitalizations Adult Angina Without Procedure



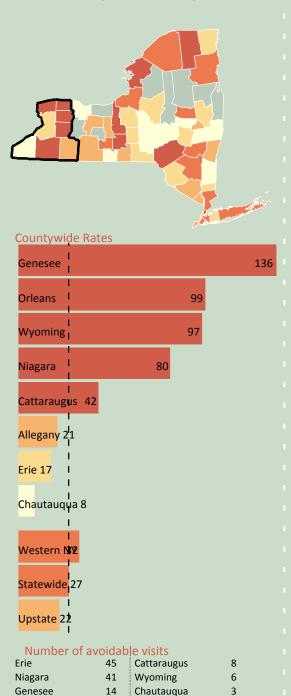
Ratio of Observed to Expected Admissions



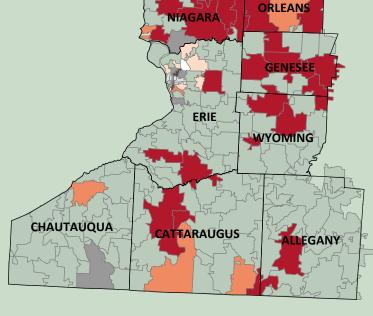
Delivery System Reform Incentive Payment Domain 3: Clinical Improvement Metrics B. Cardiovascular Disease


Prevention Quality Indicators (PQI13) **Medicaid Recipients** 2011-2012

Data Source Office of Quality and Patient Safety, 2014 Created by Office of Health Systems Management, NYSDOH

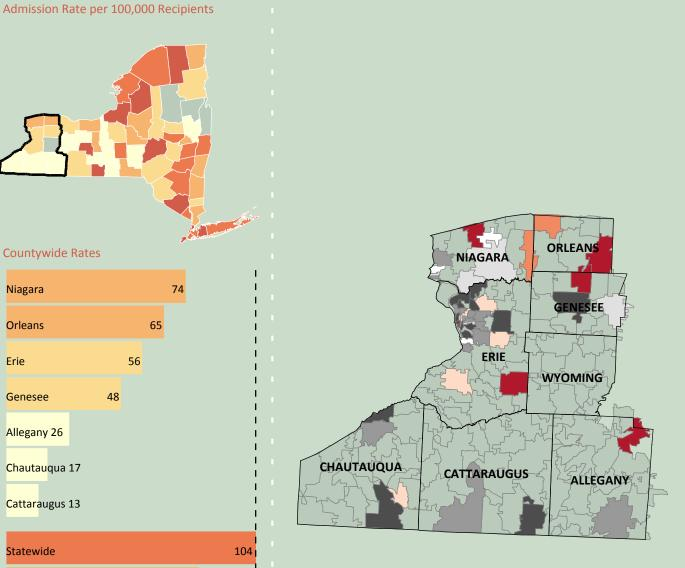


Admission Rate per 100,000 Recipients









Erie

Upstate

Erie

Niagara

Orleans

Chautauqua

Western NY

80

4 2

2

52

Genesee

Allegany

Cattaraugus

Number of avoidable visits

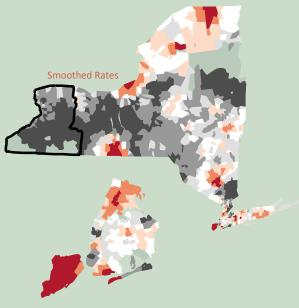
145

34


5

5

Medicaid Avoidable Hospitalizations Adult Hypertension



Ratio of Observed to Expected Admissions

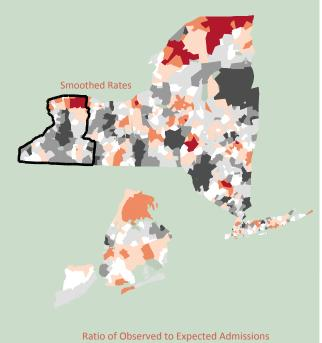


Delivery System Reform Incentive Payment Domain 3: Clinical Improvement Metrics B. Cardiovascular Disease

Prevention Quality Indicators (PQI07) **Medicaid Recipients** 2011-2012

Data Source Office of Quality and Patient Safety, 2014 Created by Office of Health Systems Management, NYSDOH

Medicaid Avoidable Hospitalizations All Adult Circulatory Conditions Composite

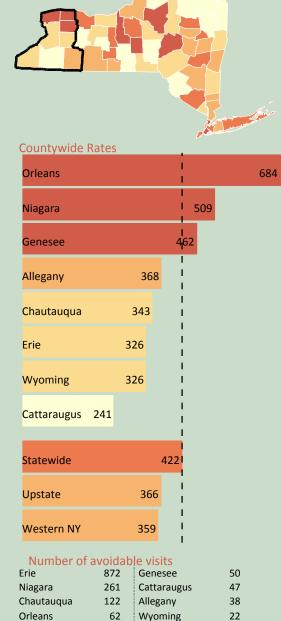


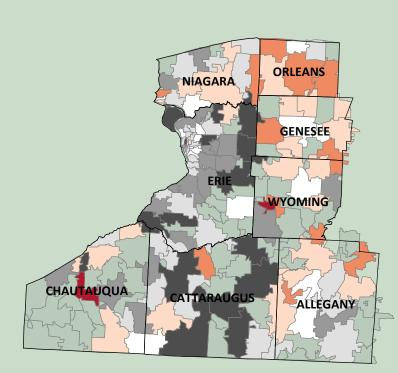


Delivery System Reform Incentive Payment Domain 3: Clinical Improvement Metrics B. Cardiovascular Disease

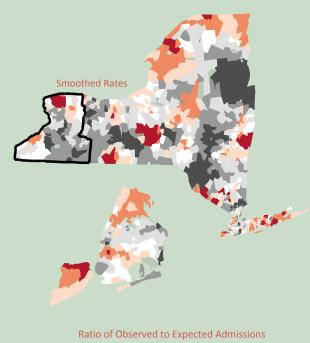
Prevention Quality Indicators (PQI07 PQI08) Medicaid Recipients 2011-2012

Data Source Office of Quality and Patient Safety, 2014 Created by Office of Health Systems Management, NYSDOH





Medicaid Avoidable Hospitalizations Adult Diabetes Long-term Complications

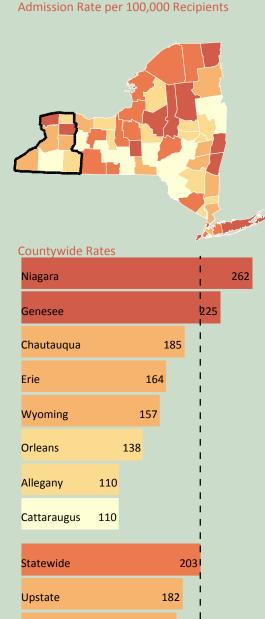


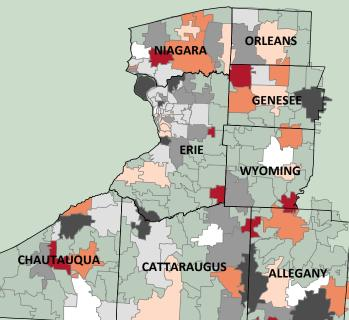


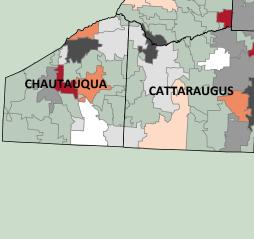
Delivery System Reform Incentive Payment Domain 3: Clinical Improvement Metrics C. Diabetes

Prevention Quality Indicators (PQI03) **Medicaid Recipients** 2011-2012

Data Source Office of Quality and Patient Safety, 2014 Created by Office of Health Systems Management, NYSDOH







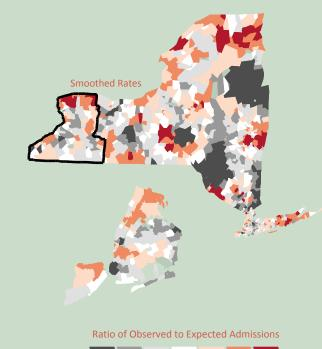
Number of avoidable visits

175

Western NY

Erie	425	Cattaraugus
Niagara	136	Orleans
Chautauqua	69	Allegany
Genesee	23	Wyoming

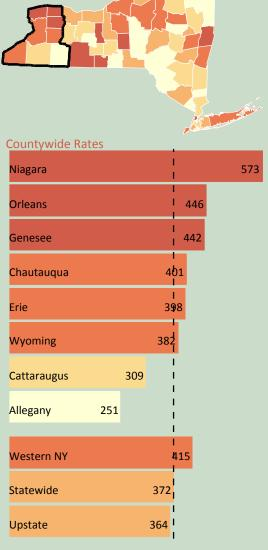
Medicaid Avoidable Hospitalizations All Adult Diabetes Composite



Lower Average Higher

Delivery System Reform Incentive Payment Domain 3: Clinical Improvement Metrics C. Diabetes

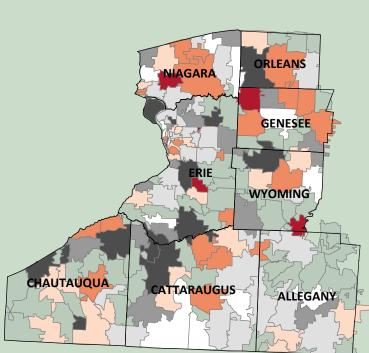
Prevention Quality Indicators (PQI01 PQI03 PQI16) Medicaid Recipients 2011-2012



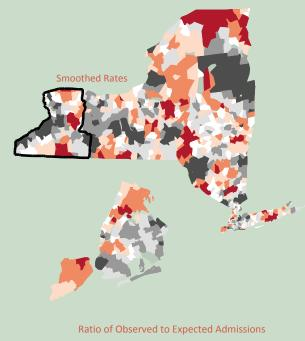
Admission Rate per 100,000 Recipients

Number of avoidable visits

Ene	1,099	Genesee
Niagara	324	Orleans
Chautauqua	161	Allegany
Cattaraugus	65	Wyoming



Medicaid Avoidable Hospitalizations All Adult Respiratory Conditions Composite

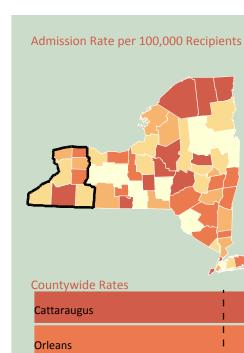




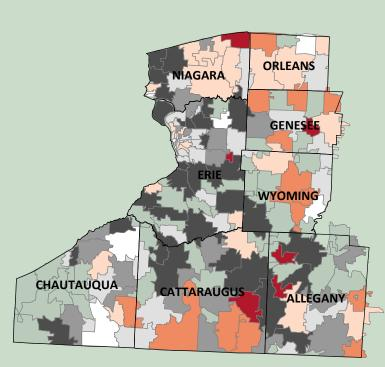
Delivery System Reform Incentive Payment Domain 3: Clinical Improvement Metrics D. Asthma

Prevention Quality Indicators (PQI05 PQI15) **Medicaid Recipients** 2011-2012

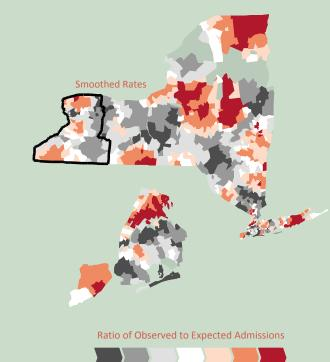
Data Source Office of Quality and Patient Safety, 2014 Created by Office of Health Systems Management, NYSDOH



Cattaraugus			i I 644 I
Orleans			I 633
Wyoming			I 1 590
Genesee		51	1 5 1
Niagara		463	1
Erie	392		1
Chautauqua	366		
Allegany	354		
Statewide		500	
Upstate		481	I I
Western NY	43	24	
Number of a Erie Niagara Chautauqua Cattaraugus	avoidable visits1,073Orlean268Genese157Allegar153Wyomi	s ee iy	69 63 46 46



Medicaid Avoidable Hospitalizations Asthma in Younger Adults

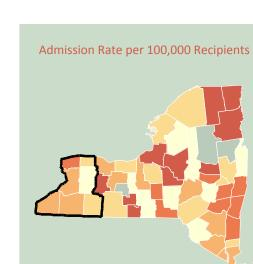


Lower Average Higher

Delivery System Reform Incentive Payment Domain 3: Clinical Improvement Metrics D. Asthma

Prevention Quality Indicators (PQI15) Medicaid Recipients 2011-2012

Data Source Office of Quality and Patient Safety, 2014 Created by Office of Health Systems Management, NYSDOH





10	
10	3
99	
95	
73	
57	
	95 73

160

1

1

1

Т

Т

1

L

3 3

1

1

Statewide			135
Upstate		1:	10
Western NY		100	
Number of Erie Niagara	avoidab 119 40	le visits Orleans Allegany	

18

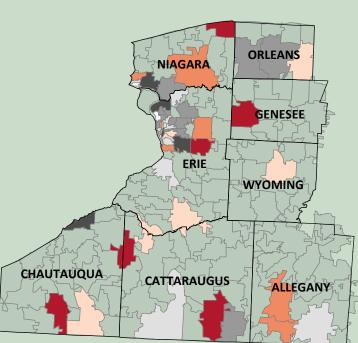
8

Genesee

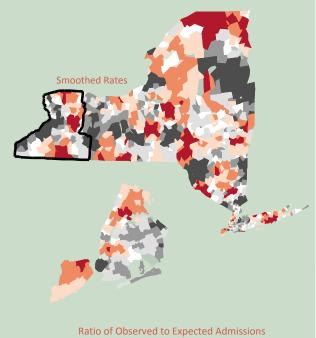
Wyoming

Chautauqua

Cattaraugus



Medicaid Avoidable Hospitalizations Chronic Obstructive Pulmonary Disease and Asthma in Older Adults

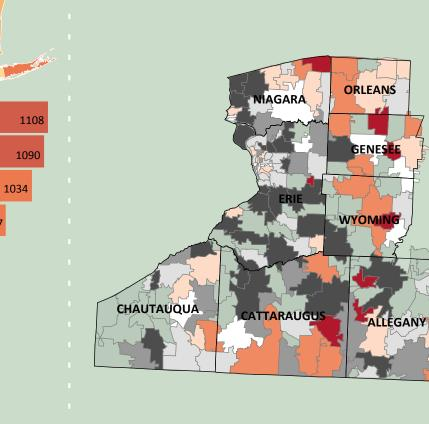




Delivery System Reform Incentive Payment Domain 3: Clinical Improvement Metrics D. Asthma

Prevention Quality Indicators (PQI05) Medicaid Recipients 2011-2012

Data Source Office of Quality and Patient Safety, 2014 Created by Office of Health Systems Management, NYSDOH



Admission Rate per 100,000 Recipients

Countywide Rates Orleans Cattaraugus Wyoming **I**917 Genesee 725 Niagara Erie 647 Chautauqua 597 588 Allegany Statewide 814 800 Upstate Western NY 701 Number of avoidable visits 66

Erie954OrleansNiagara228GeneseeCattaraugus145WyomingChautauqua139Allegany

62

45

Medicaid Avoidable Hospitalizations Pediatric Asthma

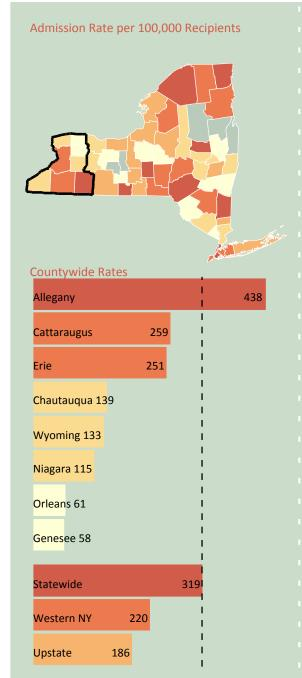


Lower Average Higher

Delivery System Reform Incentive Payment Domain 3: Clinical Improvement Metrics D. Asthma

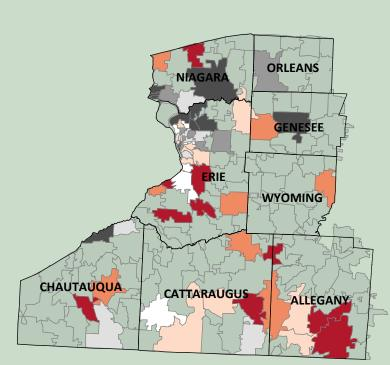
Pediatric Quality Indicators (PDI14) Medicaid Recipients 2011-2012

Data Source Office of Quality and Patient Safety, 2014 Created by Office of Health Systems Management, NYSDOH

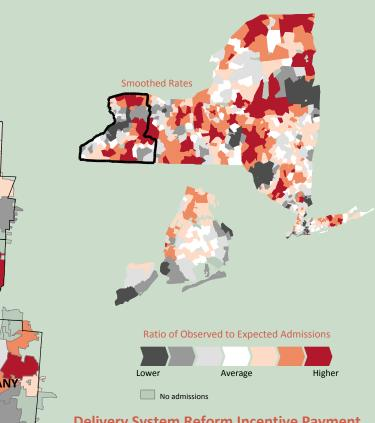


Number of avoidable visits

Erie	301	Allegany
Niagara	23	Genesee
Chautauqua	18	Orleans
Cattaraugus	14	Wyoming



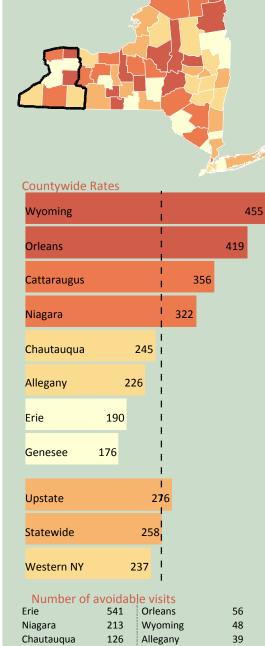
Medicaid Avoidable Hospitalizations Adult Bacterial Pneumonia



Delivery System Reform Incentive Payment Other Potentially Avoidable Hospitalizations

Prevention Quality Indicators (PQI11) Medicaid Recipients 2011-2012

Data Source Office of Quality and Patient Safety, 2014 Created by Office of Health Systems Management, NYSDOH

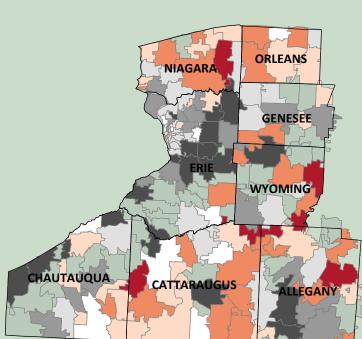


Cattaraugus

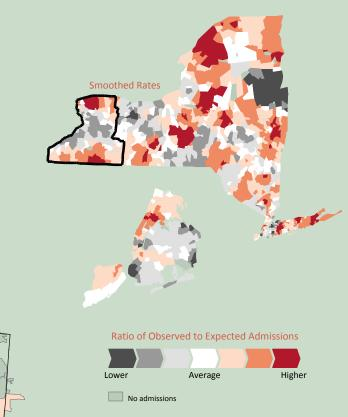
110

Genesee

28



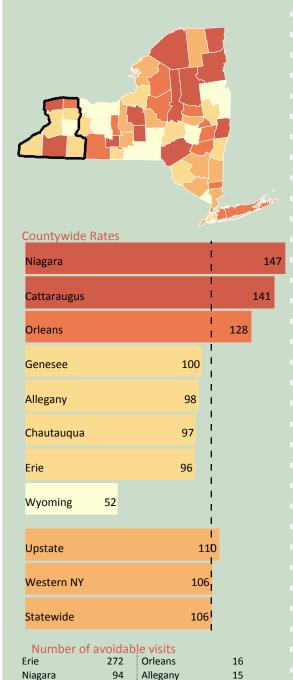
Medicaid Avoidable Hospitalizations Adult Dehydration



Delivery System Reform Incentive Payment Other Potentially Avoidable Hospitalizations

Prevention Quality Indicators (PQI10) Medicaid Recipients 2011-2012

Data Source Office of Quality and Patient Safety, 2014 Created by Office of Health Systems Management, NYSDOH



Chautauqua

Cattaraugus

47

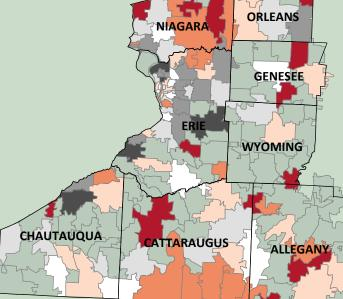
39

Genesee

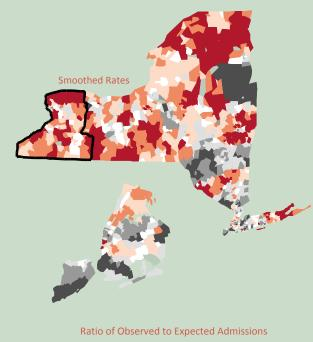
Wyoming

15

5



Medicaid Avoidable Hospitalizations Adult Diabetes Short-term Complications

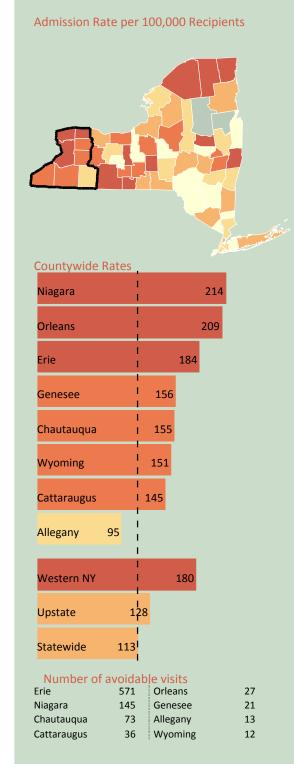


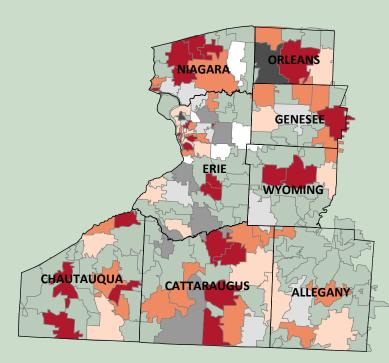
Lower Average Higher

Delivery System Reform Incentive Payment Other Potentially Avoidable Hospitalizations

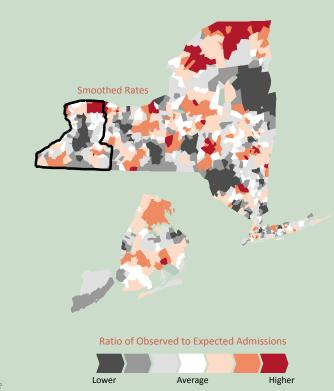
Prevention Quality Indicators (PQI01) Medicaid Recipients 2011-2012

Data Source Office of Quality and Patient Safety, 2014 Created by Office of Health Systems Management, NYSDOH





Medicaid Avoidable Hospitalizations Adult Heart Failure

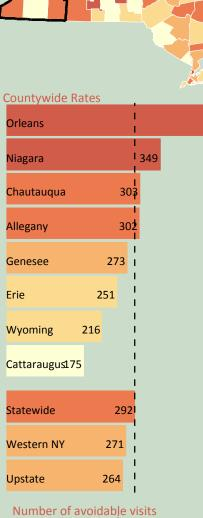


Delivery System Reform Incentive Payment Other Potentially Avoidable Hospitalizations

Prevention Quality Indicators (PQI08) Medicaid Recipients 2011-2012

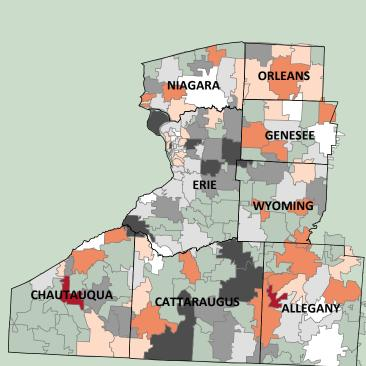
No admissions

Data Source Office of Quality and Patient Safety, 2014 Created by Office of Health Systems Management, NYSDOH

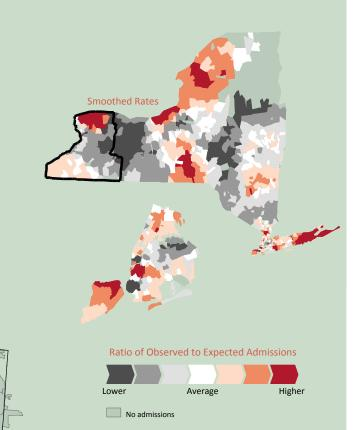


501

Number of avoidable visits				
Frie	682	Cattaraugus	37	
Viagara	186	Allegany	34	
Chautauqua	114	Genesee	32	
Orleans	48	Wyoming	16	



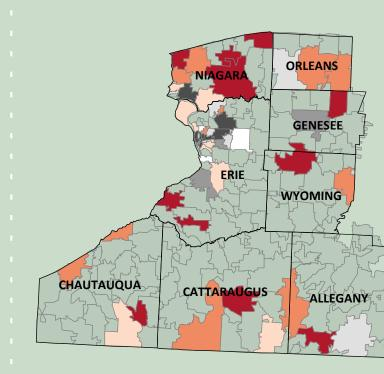
Medicaid Avoidable Hospitalizations Adult Uncontrolled Diabetes

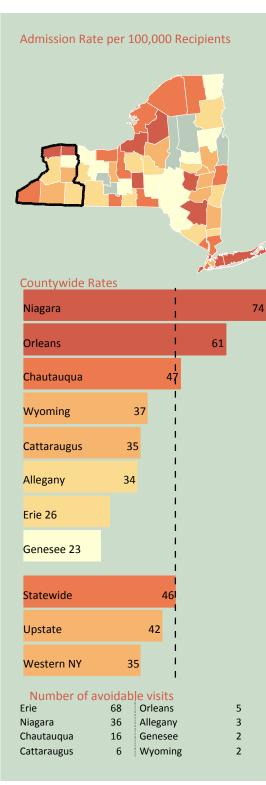


Delivery System Reform Incentive Payment Other Potentially Avoidable Hospitalizations

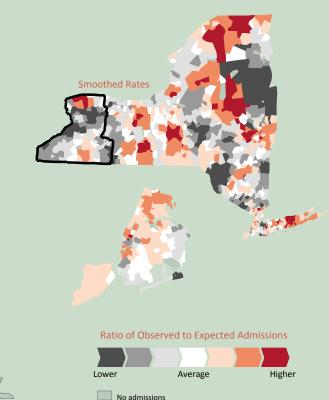
Prevention Quality Indicators (PQI14) Medicaid Recipients 2011-2012

Data Source Office of Quality and Patient Safety, 2014 Created by Office of Health Systems Management, NYSDOH





Medicaid Avoidable Hospitalizations Adult Urinary Tract Infection



Delivery System Reform Incentive Payment Other Potentially Avoidable Hospitalizations

Prevention Quality Indicators (PQI12) Medicaid Recipients 2011-2012

Data Source Office of Quality and Patient Safety, 2014 Created by Office of Health Systems Management, NYSDOH

Countywide F	Rates		
Niagara			
Cattaraugus			191
Wyoming		148	5
Orleans		141	
Allegany	12	1	
Erie	113		
Chautauqua	110		
Genesee 71			
Statewide			192
Upstate			179

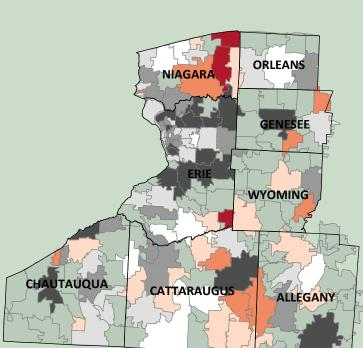
225

Admission Rate per 100,000 Recipients

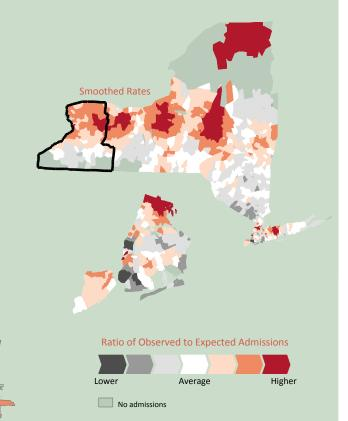
Number of avoidable visits

Western NY

Erie	304	Allegany
Niagara	137	Orleans
Chautauqua	54	Wyoming
Cattaraugus	52	Genesee



Medicaid Avoidable Hospitalizations Lower Extremity Amputation among **Adults with Diabetes**



ORLEANS

GENESEE

WYOMING

ALLEGANY

NIAGARA

ERIE

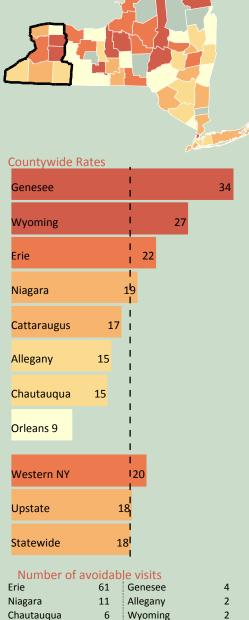
CATTARAUGUS

CHAUTAUQUA

Delivery System Reform Incentive Payment Other Potentially Avoidable Hospitalizations

Prevention Quality Indicators (PQI16) **Medicaid Recipients** 2011-2012

Data Source Office of Quality and Patient Safety, 2014 Created by Office of Health Systems Management, NYSDOH



Admission Rate per 100,000 Recipients

Chautauqua Cattaraugus

4

Orleans

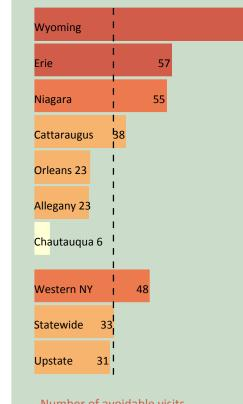


Medicaid Avoidable Hospitalizations Pediatric Diabetes Short-term Complications

Delivery System Reform Incentive Payment Other Potentially Avoidable Hospitalizations

Pediatric Quality Indicators (PDI15) Medicaid Recipients 2011-2012

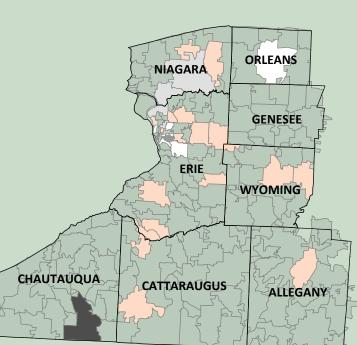
No admissions

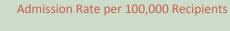


106

1 1 1

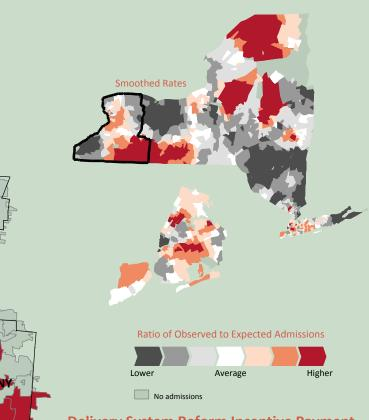
Countywide Rates







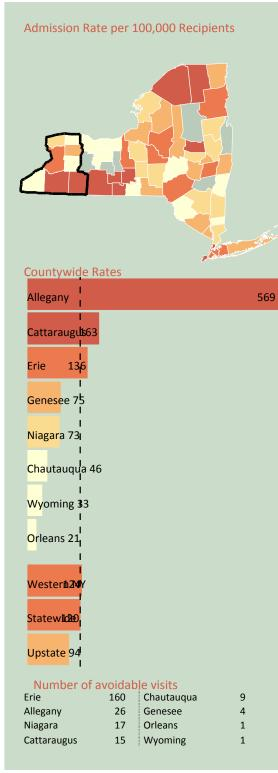


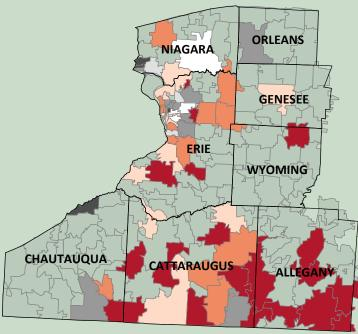


Delivery System Reform Incentive Payment Other Potentially Avoidable Hospitalizations

Pediatric Quality Indicators (PDI16) Medicaid Recipients 2011-2012

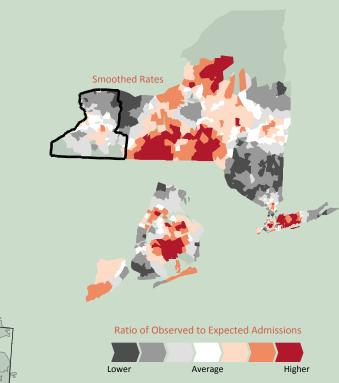
Data Source Office of Quality and Patient Safety, 2014 Created by Office of Health Systems Management, NYSDOH









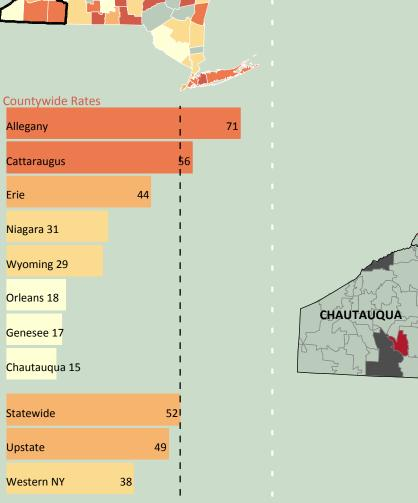


Delivery System Reform Incentive Payment Other Potentially Avoidable Hospitalizations

Pediatric Quality Indicators (PDI18) **Medicaid Recipients** 2011-2012

No admissions

Data Source Office of Quality and Patient Safety, 2014 Created by Office of Health Systems Management, NYSDOH



Number of avoidable visits Allogar E stie 40

Allegany

Erie

Upstate

Elle	49	Allegally
Niagara	7	Genesee
Cattaraugus	5	Orleans
Chautauqua	3	Wyoming

