

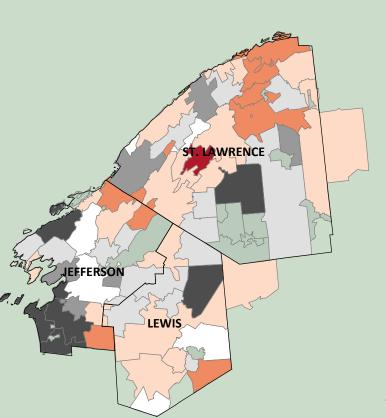
Countywide Rates

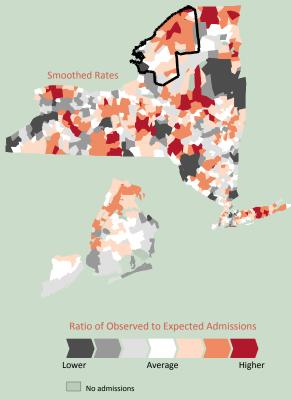
St. Lawrence	I I 768
Lewis	632
Jefferson	521
Tug Hill Seaway	I I I 653
Upstate	566
Statewide	555 ¹

Number of avoidable visits

St. Lawrence 301
Jefferson 172
Lewis 51

Tug Hill Seaway Medicaid Avoidable Hospitalizations Adult Acute Conditions Composite






Delivery System Reform Incentive Payment Domain 2: System Transformation Metrics A. Create Integrated Delivery System Potentially Avoidable Services

Prevention Quality Indicators (PQI91) Medicaid Recipients 2011-2012

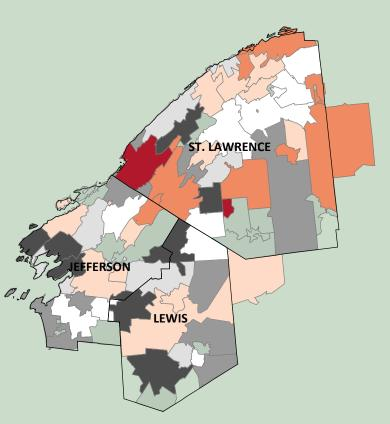
Countywide Rates

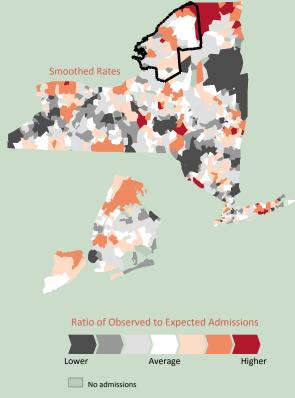


Number of avoidable visits

St. Lawrence 493 Jefferson 321 Lewis 64

Tug Hill Seaway Medicaid Avoidable Hospitalizations Adult Chronic Conditions Composite





Delivery System Reform Incentive Payment Domain 2: System Transformation Metrics A. Create Integrated Delivery System Potentially Avoidable Services

Prevention Quality Indicators (PQI92) Medicaid Recipients 2011-2012

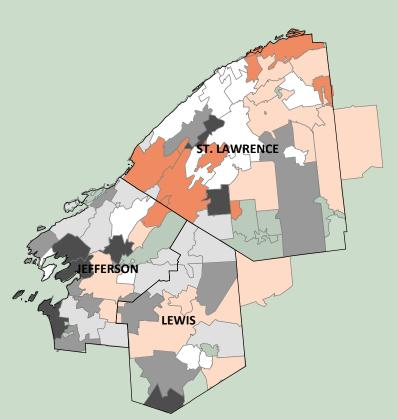
Countywide Rates

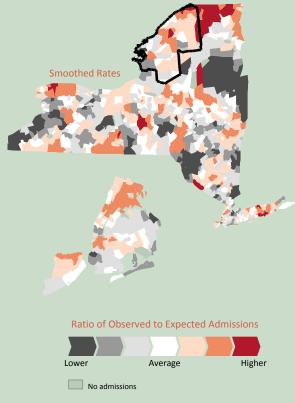
St. Lawrence	I I 2468
Jefferson	1835
Lewis	1813
	1
Tug Hill Seaway	1 2144
Statewide	1848
Upstate	1783 1

Number of avoidable visits

St. Lawrence 794
Jefferson 493
Lewis 115

Tug Hill Seaway Medicaid Avoidable Hospitalizations Adult Overall Composite

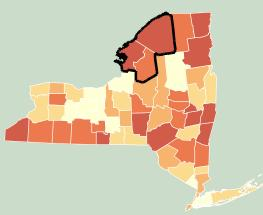




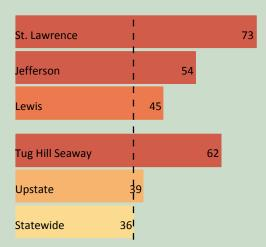
Delivery System Reform Incentive Payment Domain 2: System Transformation Metrics A. Create Integrated Delivery System Potentially Avoidable Services

Prevention Quality Indicators (PQI90) Medicaid Recipients 2011-2012

Visits per 100 Recipients



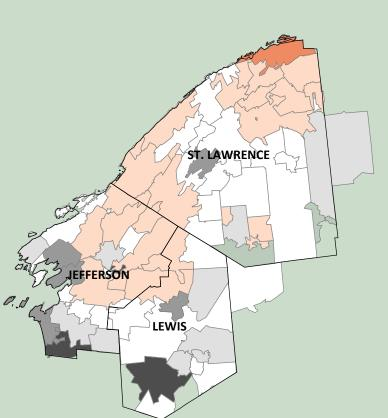
Countywide Rates



Number of avoidable visits

St. Lawrence 39,359 Jefferson 26,490 4,646 Lewis

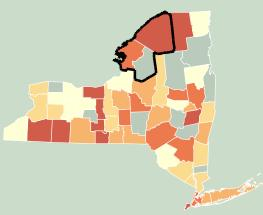
Tug Hill Seaway
Medicaid Avoidable Hospitalizations **Emergency Department Visits for Ambulatory Sensitive Conditions**



Smoothed Rates Ratio of Observed to Expected Admissions Higher Average No admissions

Delivery System Reform Incentive Payment Domain 2: System Transformation Metrics A. Create Integrated Delivery System **Potentially Avoidable Services**

Potentially Preventable Visit (PPV) **Medicaid Recipients** 2011-2012



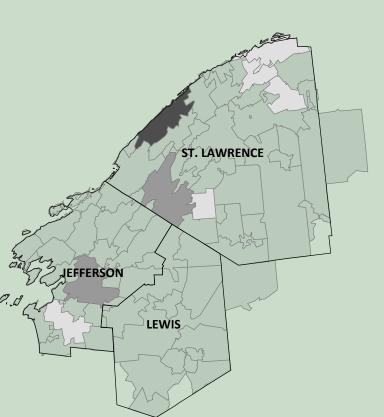
Countywide Rates

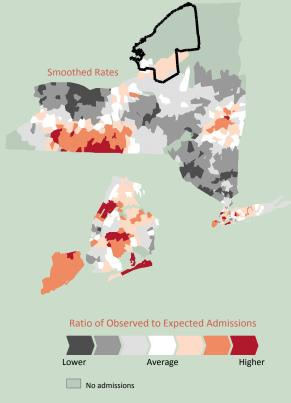


Number of avoidable visits

St. Lawrence Jefferson

Tug Hill Seaway
Medicaid Avoidable Hospitalizations
Pediatric Acute Conditions Composite





Delivery System Reform Incentive Payment Domain 2: System Transformation Metrics A. Create Integrated Delivery System **Potentially Avoidable Services**

Pediatric Quality Indicators (PDI91) **Medicaid Recipients** 2011-2012

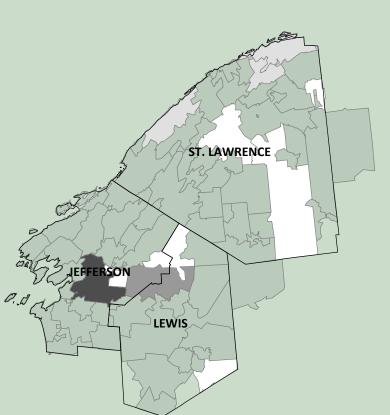
Countywide Rates

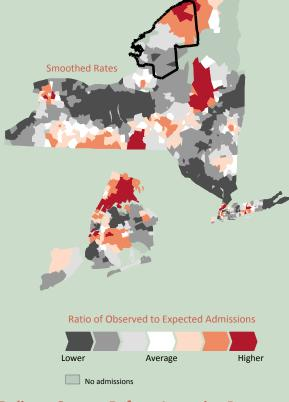


Number of avoidable visits

St. Lawrence Jefferson Lewis 2

Tug Hill Seaway
Medicaid Avoidable Hospitalizations
Pediatric Chronic Conditions Composite






Delivery System Reform Incentive Payment Domain 2: System Transformation Metrics A. Create Integrated Delivery System **Potentially Avoidable Services**

Pediatric Quality Indicators (PDI92) **Medicaid Recipients** 2011-2012

Countywide Rates

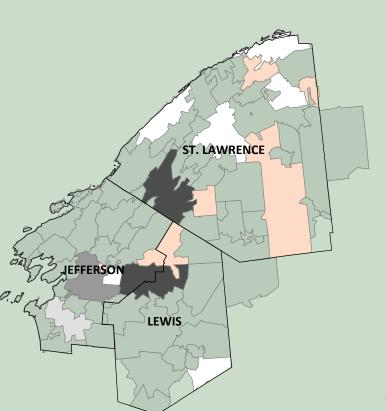


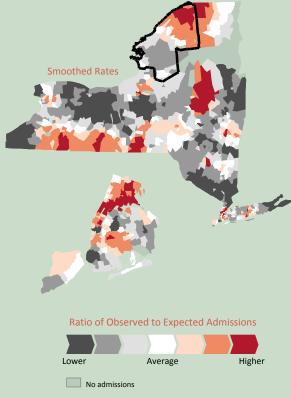
Number of avoidable visits

St. Lawrence 23
Jefferson 10
Lewis 2

Tug Hill Seaway Medicaid Avoidable Hospitalizations

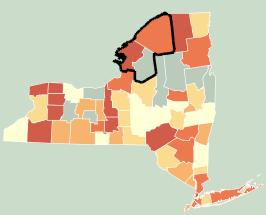
Medicaid Avoidable Hospitalizations
Pediatric Overall Conditions
Composite






Delivery System Reform Incentive Payment Domain 2: System Transformation Metrics A. Create Integrated Delivery System Potentially Avoidable Services

Pediatric Quality Indicators (PDI90) Medicaid Recipients 2011-2012



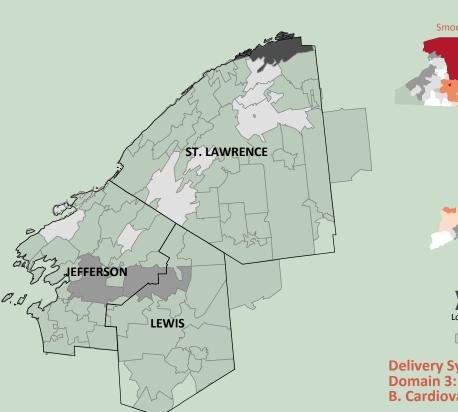
Countywide Rates



Number of avoidable visits

Jefferson St. Lawrence 8

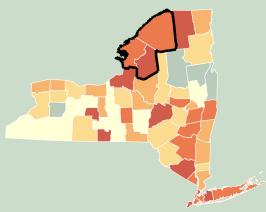
Tug Hill Seaway Medicaid Avoidable Hospitalizations Adult Angina Without Procedure



Smoothed Rates Ratio of Observed to Expected Admissions Higher Average No admissions

Delivery System Reform Incentive Payment Domain 3: Clinical Improvement Metrics B. Cardiovascular Disease

Prevention Quality Indicators (PQI13) Medicaid Recipients 2011-2012



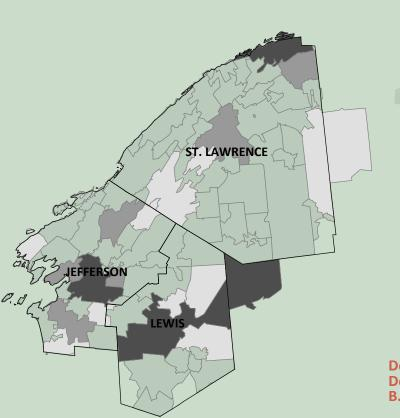
Countywide Rates

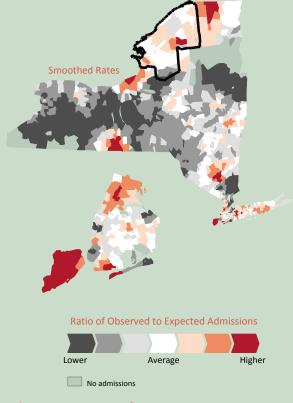
Lewis		104
Jefferson		102
St. Lawrence	81	
Statewide		104
Tug Hill Seaway	92	
Upstate	80	_

Number of avoidable visits

Jefferson 17 St. Lawrence 16 Lewis 4

Tug Hill Seaway Medicaid Avoidable Hospitalizations Adult Hypertension

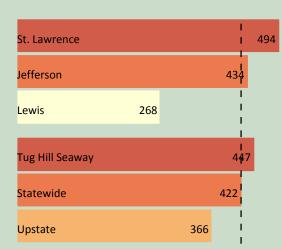




Delivery System Reform Incentive Payment Domain 3: Clinical Improvement Metrics B. Cardiovascular Disease

Prevention Quality Indicators (PQI07) Medicaid Recipients 2011-2012

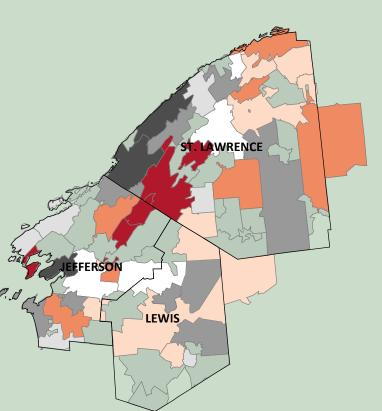
Countywide Rates

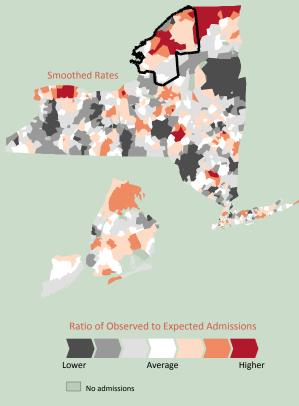


Number of avoidable visits

St. Lawrence 93 Jefferson Lewis 14

Tug Hill Seaway
Medicaid Avoidable Hospitalizations
All Adult Circulatory Conditions Composite





Delivery System Reform Incentive Payment Domain 3: Clinical Improvement Metrics B. Cardiovascular Disease

Prevention Quality Indicators (PQI07 PQI08) **Medicaid Recipients** 2011-2012

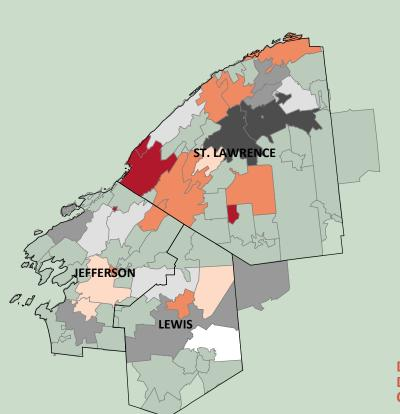
Countywide Rates

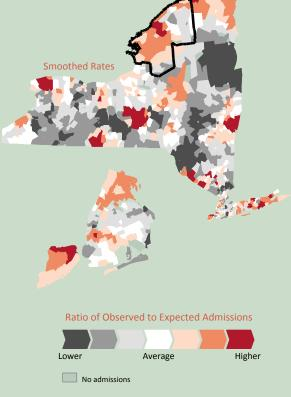
St. Lawrence			20
Jefferson			204
Lewis	121		
Statewide			202
Statewide			203
Tug Hill Seaway			198
Upstate		1	82

Number of avoidable visits

St. Lawrence 56 Jefferson 45 Lewis

Tug Hill Seaway
Medicaid Avoidable Hospitalizations
Adult Diabetes Long-term **Complications**






Delivery System Reform Incentive Payment Domain 3: Clinical Improvement Metrics C. Diabetes

Prevention Quality Indicators (PQI03) **Medicaid Recipients** 2011-2012

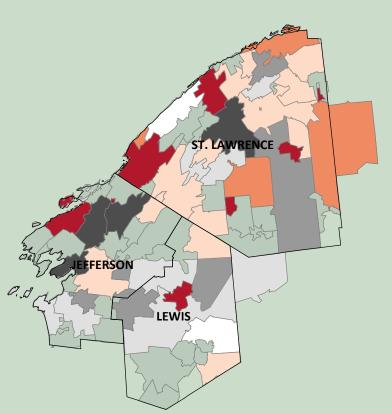
Countywide Rates

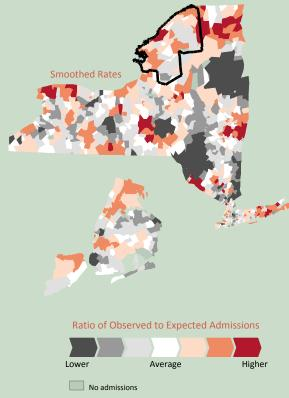


Number of avoidable visits

St. Lawrence 145
Jefferson 92
Lewis 18

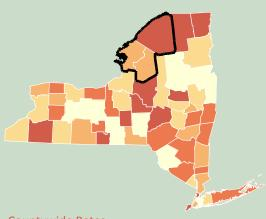
Tug Hill Seaway Medicaid Avoidable Hospitalizations All Adult Diabetes Composite



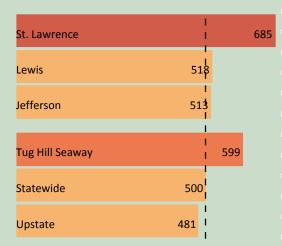


Delivery System Reform Incentive Payment Domain 3: Clinical Improvement Metrics C. Diabetes

Prevention Quality Indicators (PQI01 PQI03 PQI16) Medicaid Recipients 2011-2012



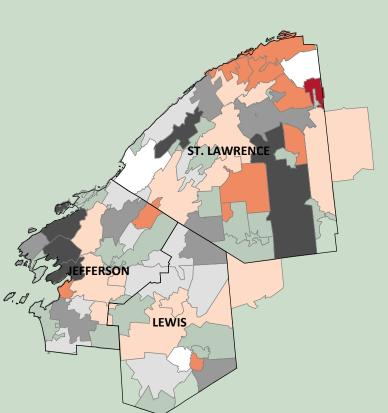
Countywide Rates

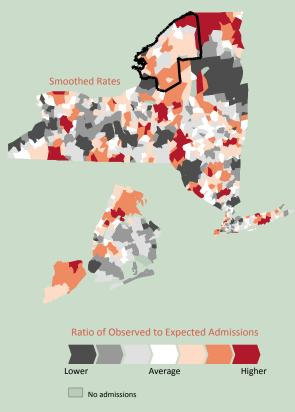


Number of avoidable visits

St. Lawrence 136 Jefferson Lewis 32

Tug Hill Seaway
Medicaid Avoidable Hospitalizations
All Adult Respiratory Conditions Composite






Delivery System Reform Incentive Payment Domain 3: Clinical Improvement Metrics D. Asthma

Prevention Quality Indicators (PQI05 PQI15) **Medicaid Recipients** 2011-2012

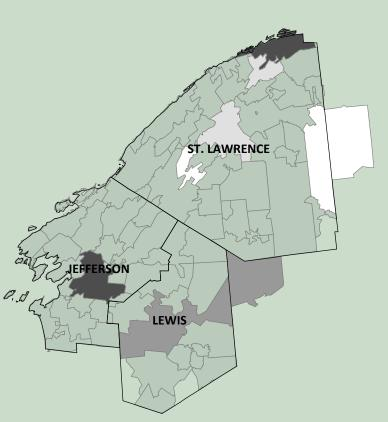
Countywide Rates

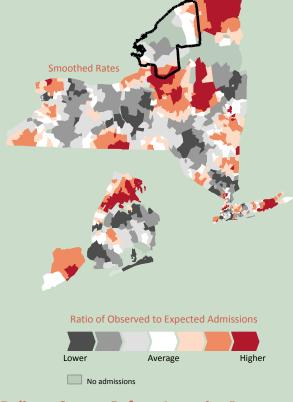


Number of avoidable visits

Jefferson 6 St. Lawrence 6 Lewis 5

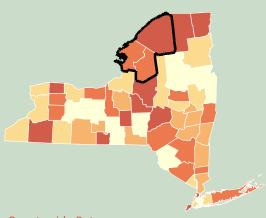
Tug Hill Seaway Medicaid Avoidable Hospitalizations Asthma in Younger Adults





Delivery System Reform Incentive Payment Domain 3: Clinical Improvement Metrics D. Asthma

Prevention Quality Indicators (PQI15) Medicaid Recipients 2011-2012



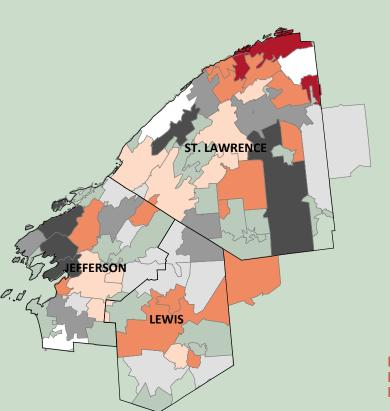
Countywide Rates

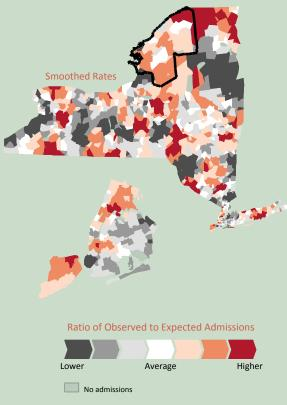


Number of avoidable visits

St. Lawrence 215 130 Jefferson Lewis 31

Tug Hill Seaway
Medicaid Avoidable Hospitalizations
Chronic Obstructive Pulmonary **Disease and Asthma in Older Adults**

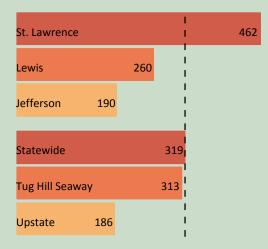




Delivery System Reform Incentive Payment Domain 3: Clinical Improvement Metrics D. Asthma

Prevention Quality Indicators (PQI05) **Medicaid Recipients** 2011-2012

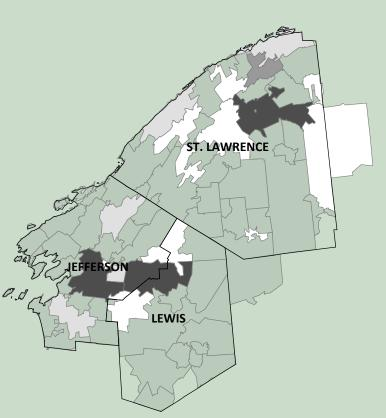
Countywide Rates

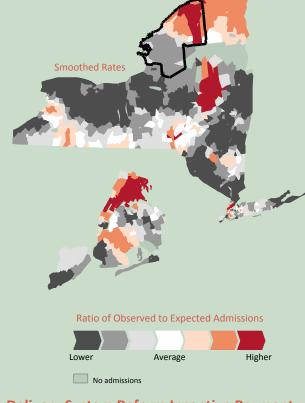


Number of avoidable visits

St. Lawrence 26 Jefferson 12 Lewis 3

Tug Hill Seaway Medicaid Avoidable Hospitalizations **Pediatric Asthma**






Delivery System Reform Incentive Payment Domain 3: Clinical Improvement Metrics D. Asthma

Pediatric Quality Indicators (PDI14) **Medicaid Recipients** 2011-2012

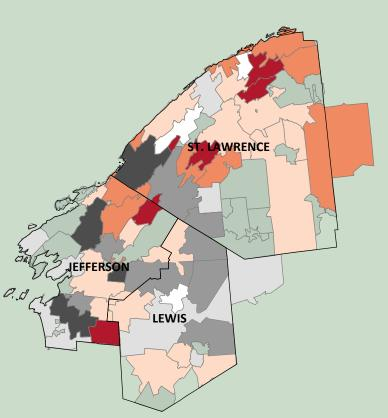
Countywide Rates

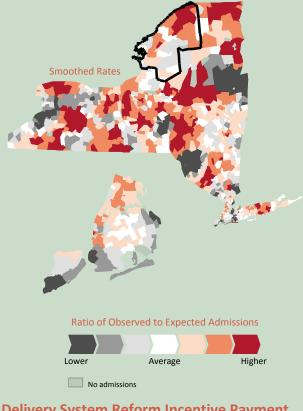


Number of avoidable visits

St. Lawrence 153
Jefferson 90
Lewis 20

Tug Hill Seaway Medicaid Avoidable Hospitalizations Adult Bacterial Pneumonia





Delivery System Reform Incentive Payment Other Potentially Avoidable Hospitalizations

Prevention Quality Indicators (PQI11) Medicaid Recipients 2011-2012

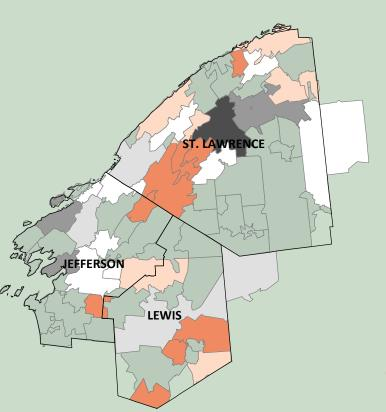
Countywide Rates

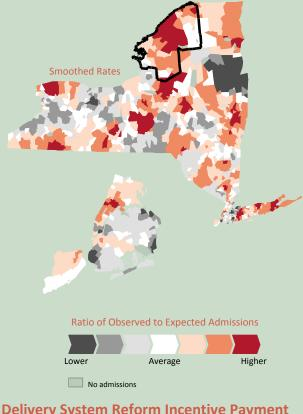


Number of avoidable visits

St. Lawrence 67
Jefferson 37
Lewis 9

Tug Hill Seaway Medicaid Avoidable Hospitalizations Adult Dehydration






Delivery System Reform Incentive Payment Other Potentially Avoidable Hospitalizations

Prevention Quality Indicators (PQI10) Medicaid Recipients 2011-2012

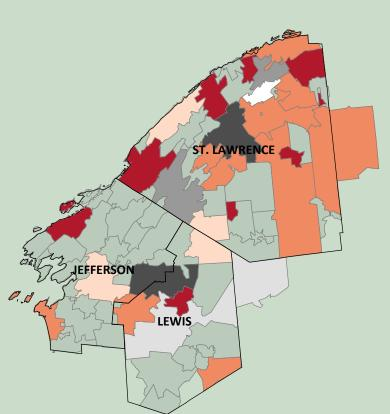
Countywide Rates

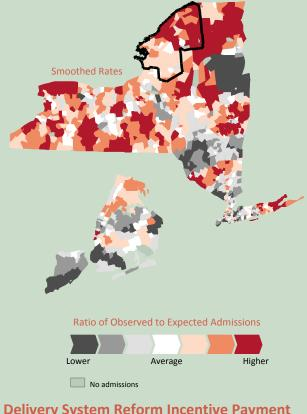


Number of avoidable visits

St. Lawrence 72 32 Jefferson Lewis 8

Tug Hill Seaway
Medicaid Avoidable Hospitalizations
Adult Diabetes Short-term **Complications**






Delivery System Reform Incentive Payment Other Potentially Avoidable Hospitalizations

Prevention Quality Indicators (PQI01) **Medicaid Recipients** 2011-2012

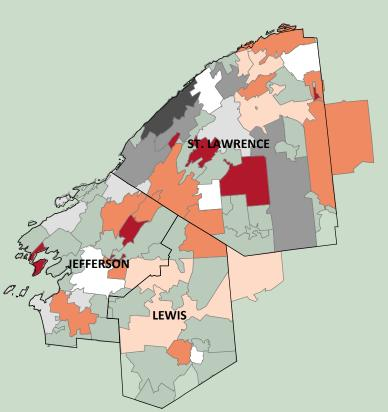
Countywide Rates

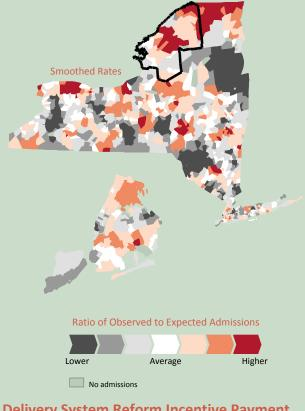


Number of avoidable visits

St. Lawrence 103
Jefferson 67
Lewis 10

Tug Hill Seaway Medicaid Avoidable Hospitalizations Adult Heart Failure






Delivery System Reform Incentive Payment Other Potentially Avoidable Hospitalizations

Prevention Quality Indicators (PQI08) Medicaid Recipients 2011-2012

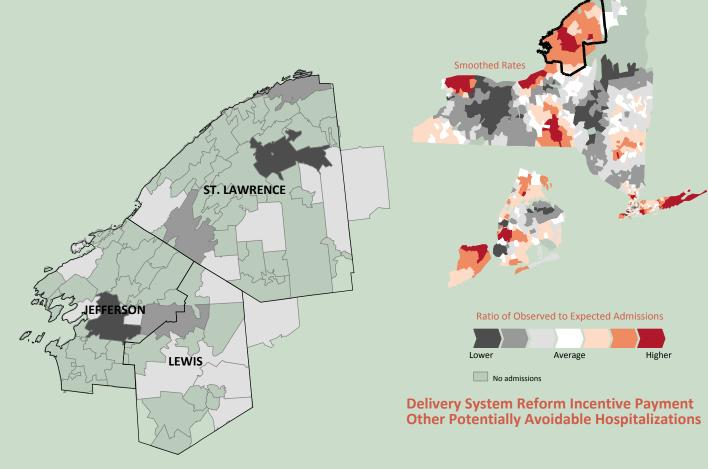
Countywide Rates



Number of avoidable visits


St. Lawrence 12
Jefferson 11
Lewis 4

Tug Hill Seaway Medicaid Avoidable Hospitalizations Adult Uncontrolled Diabetes



Prevention Quality Indicators (PQI14) Medicaid Recipients 2011-2012

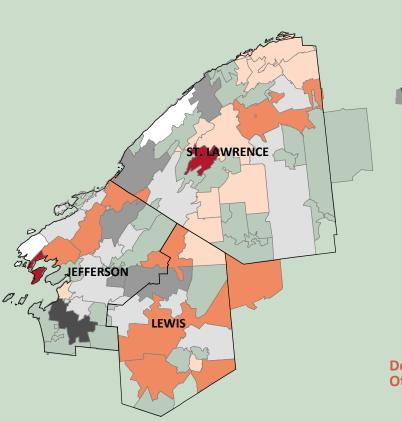
Countywide Rates

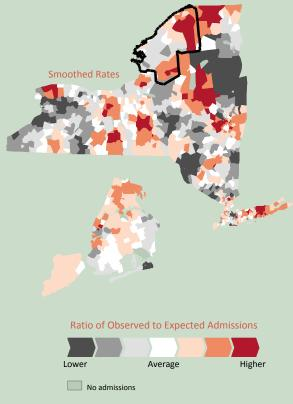


Number of avoidable visits

St. Lawrence 81
Jefferson 45
Lewis 22

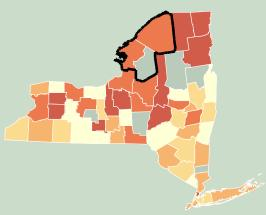
Tug Hill Seaway Medicaid Avoidable Hospitalizations Adult Urinary Tract Infection






Delivery System Reform Incentive Payment Other Potentially Avoidable Hospitalizations

Prevention Quality Indicators (PQI12) Medicaid Recipients 2011-2012



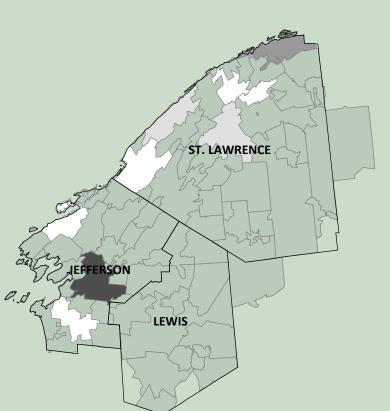
Countywide Rates

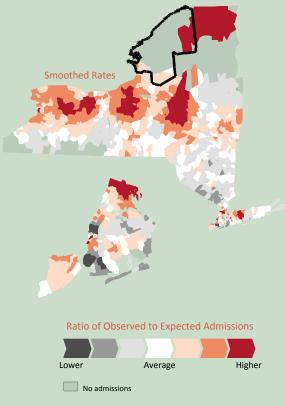


Number of avoidable visits

St. Lawrence Jefferson

Tug Hill Seaway
Medicaid Avoidable Hospitalizations **Lower Extremity Amputation among Adults with Diabetes**






Delivery System Reform Incentive Payment Other Potentially Avoidable Hospitalizations

Prevention Quality Indicators (PQI16) **Medicaid Recipients** 2011-2012

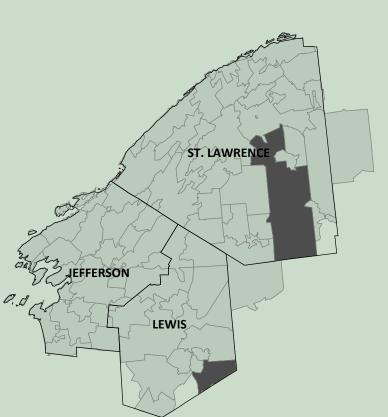
Countywide Rates

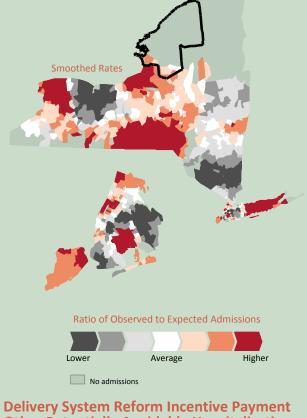


Number of avoidable visits

St. Lawrence 1 Lewis

Tug Hill Seaway
Medicaid Avoidable Hospitalizations
Pediatric Diabetes Short-term **Complications**

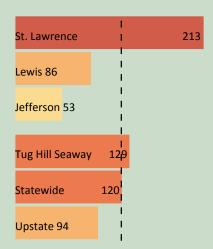




Other Potentially Avoidable Hospitalizations

Pediatric Quality Indicators (PDI15) **Medicaid Recipients** 2011-2012

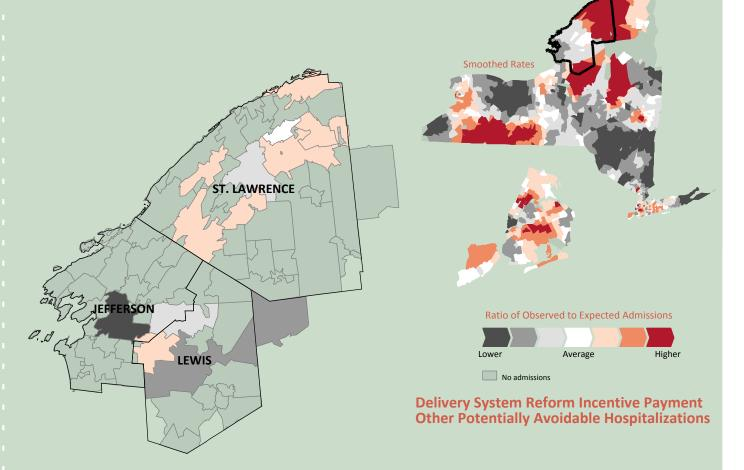
Countywide Rates



Number of avoidable visits

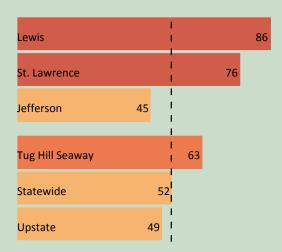
St. Lawrence 24
Jefferson 6
Lewis 2

Tug Hill Seaway Medicaid Avoidable Hospitalizations Pediatric Gastroenteritis



Pediatric Quality Indicators (PDI16) Medicaid Recipients 2011-2012

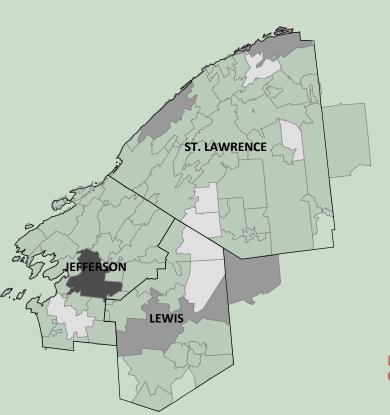
Countywide Rates

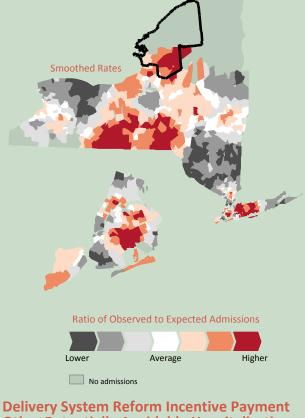


Number of avoidable visits

St. Lawrence Jefferson Lewis 2

Tug Hill Seaway
Medicaid Avoidable Hospitalizations
Pediatric Urinary Tract Infection





Other Potentially Avoidable Hospitalizations

Pediatric Quality Indicators (PDI18) **Medicaid Recipients** 2011-2012