

Broome 678 Tompkins 527 Tioga 270 Chenango 268

566

555

524 I

Number of avoidable visits

Upstate

Statewide

Southern Tier

	0. 0.0.0.0.0		
Broome	412	Chenango	56
Delaware	108	Tioga	39
Tompkins	99		

Southern Tier

Medicaid Avoidable Hospitalizations Adult Acute Conditions Composite

Smoothed Rates

Delivery System Reform Incentive Payment Domain 2: System Transformation Metrics A. Create Integrated Delivery System Potentially Avoidable Services

Prevention Quality Indicators (PQI91) **Medicaid Recipients** 2011-2012 Ratio of Observed to Expected Admissions Lower Average Higher No admissions CHENANGO TOMPKINS BROOME TIOGA DELAWARE Data Source Office of Quality and Patient Safety, 2014 Created by Office of Health Systems Management, NYSDOH

Countywide Rates

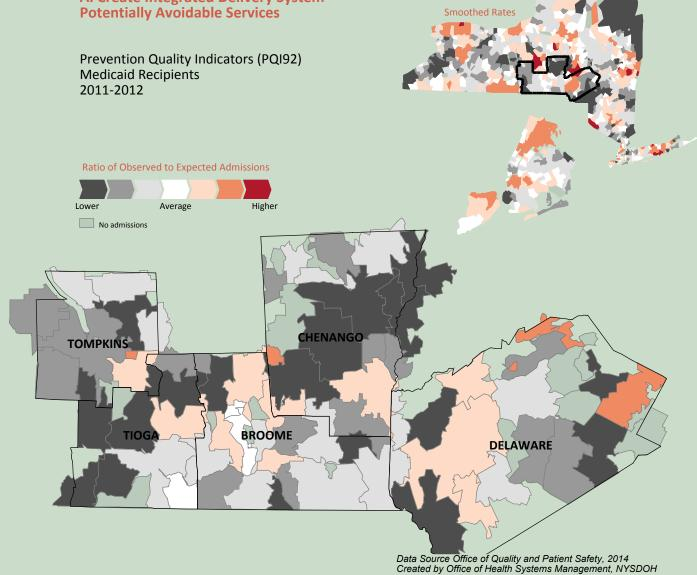
Broome				1	165	
Delaware			10	39		
Tompkins		791				
Tioga	660					
Chenango 494	L					
Statewide					12	294
Upstate					1213	
Southern Tier			952			

Number of	avoidar	ole visits	
Broome	627	Chenango	76
Delaware	123	Tioga	68
Tompkins	120		

Southern Tier

Medicaid Avoidable Hospitalizations Adult Chronic Conditions Composite

Delivery System Reform Incentive Payment Domain 2: System Transformation Metrics A. Create Integrated Delivery System Potentially Avoidable Services



Countywide Rates

Broome						1805	
Delaware						1768	
Tompkins			1	1347			
Tioga		927					
Chenango	774						
Statewide						184	ا ا 8ا
Upstate						1783	
Southern Tier				14	197		

		_			
Num	ber	of av	voida	ble	visits

Trainber 1	or avolaab	ic visits	
Broome	1,039	Chenango	132
Delaware	231	Tioga	107
Tompkins	219		

Southern Tier

Medicaid Avoidable Hospitalizations Adult Overall Composite

Delivery System Reform Incentive Payment Domain 2: System Transformation Metrics A. Create Integrated Delivery System Potentially Avoidable Services

Smoothed Rates Prevention Quality Indicators (PQI90) **Medicaid Recipients** 2011-2012 Ratio of Observed to Expected Admissions Average Higher Lower No admissions CHENANGO **TOMPKINS** BROOME TIOGA DELAWARE Data Source Office of Quality and Patient Safety, 2014 Created by Office of Health Systems Management, NYSDOH

Visits per 100 Recipients

Countywide Rates

Delaware	i	57
Chenango		55
Tioga	34	
Broome	33	
Tompkins	32	
	1	
Upstate	ј 39	
Southern Tier	38	
Statewide	36 ¹	

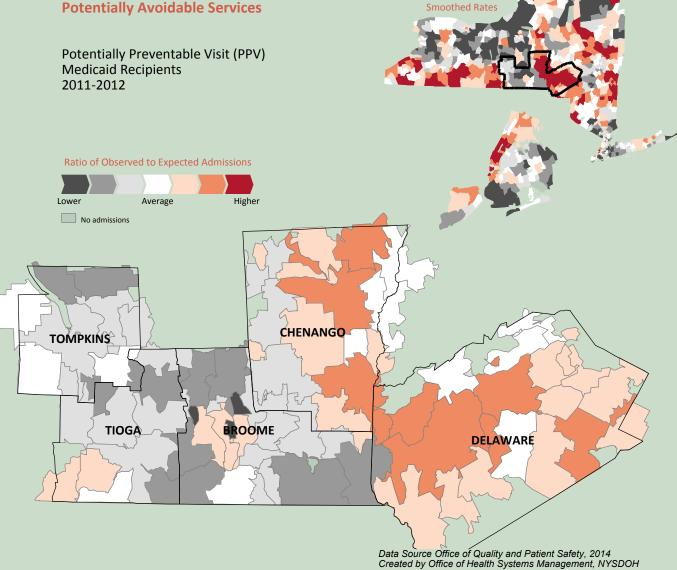
Number of avoidable visits

INGILIDE	OI GVOIGGE	TC VISICS	
Broome	34,328	Tompkins	9,451
Chenango	14,923	Tioga	7,062
Delaware	11.404		

Southern Tier

Medicaid Avoidable Hospitalizations Emergency Department Visits for Ambulatory Sensitive Conditions

Delivery System Reform Incentive Payment Domain 2: System Transformation Metrics A. Create Integrated Delivery System Potentially Avoidable Services



Countywide Rates

Delaware 75 Tioga 62 Broome 57 Tompkins 46 Statewide 75 Upstate 54 Southern Tier 51

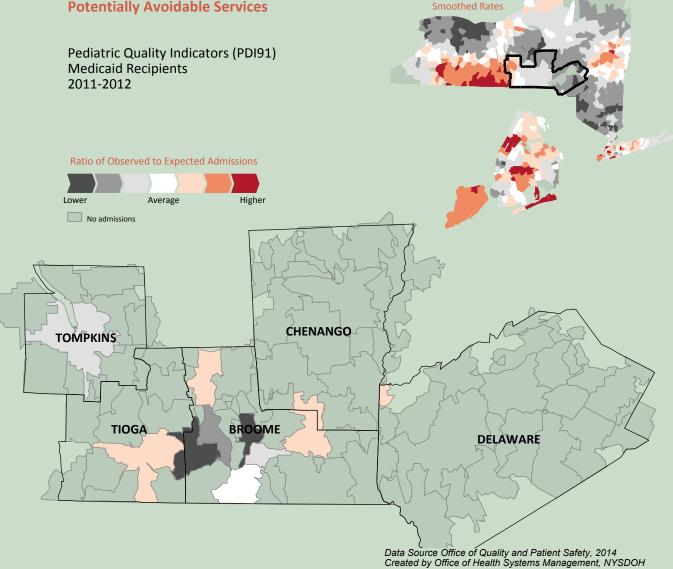
Number of avoidable visits

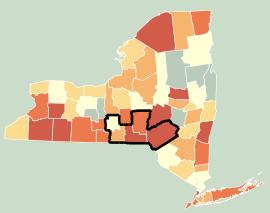
Broome 9 Delaware 2
Tompkins 2
Tioga 2

Southern Tier

Medicaid Avoidable Hospitalizations Pediatric Acute Conditions Composite

Delivery System Reform Incentive Payment Domain 2: System Transformation Metrics A. Create Integrated Delivery System Potentially Avoidable Services





Countywide Rates



Number of avoidable visits

TAGITIDE OF	avoluub	ic violes	
Broome	40	Tioga	4
Chenango	6	Tompkins	1
Delaware	6		

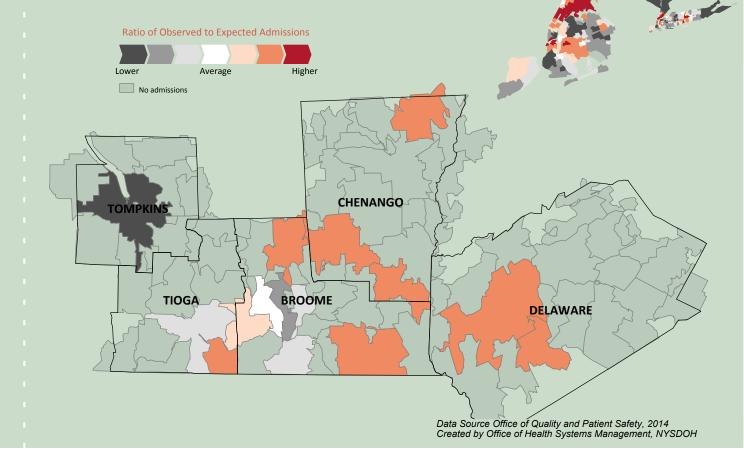
Southern Tier

Medicaid Avoidable Hospitalizations Pediatric Chronic Conditions Composite

Smoothed Rates

Delivery System Reform Incentive Payment Domain 2: System Transformation Metrics A. Create Integrated Delivery System Potentially Avoidable Services

Pediatric Quality Indicators (PDI92) Medicaid Recipients 2011-2012



Countywide Rates

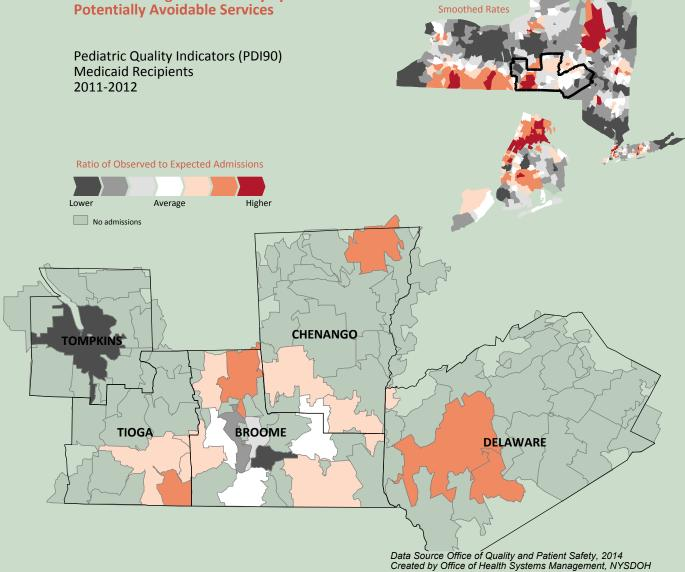
Delaware 386 Broome 342 Tioga 256 Chenango 217 Tompkins 79 Statewide 323 Southern Tier 285 Upstate 210

Number of	avoidab	le visits	
Broome	49	Tioga	6
Delaware	8	Tompkins	3
Chenango	6		

Southern Tier

Medicaid Avoidable Hospitalizations Pediatric Overall Conditions Composite

Delivery System Reform Incentive Payment Domain 2: System Transformation Metrics A. Create Integrated Delivery System Potentially Avoidable Services



Countywide Rates



Number of avoidable visits

Trainiber of	avolaab	ic violes	
Broome	8	Tioga	2
Tompkins	6	Chenango	1
Delaware	4		

Southern Tier

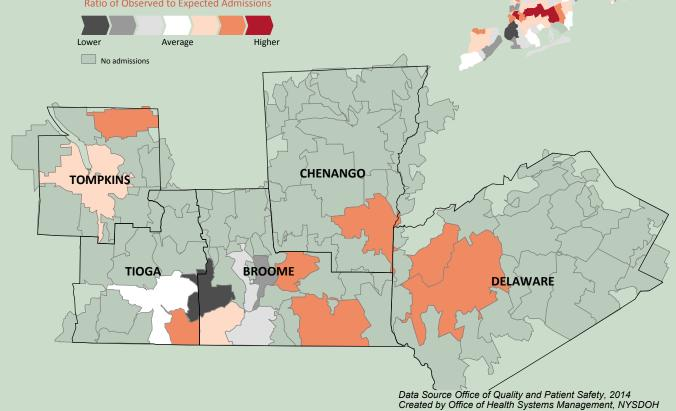
Medicaid Avoidable Hospitalizations Adult Angina Without Procedure

Smoothed Rates

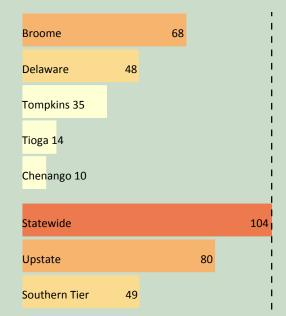
Delivery System Reform Incentive Payment Domain 3: Clinical Improvement Metrics B. Cardiovascular Disease

Prevention Quality Indicators (PQI13) **Medicaid Recipients** 2011-2012

Ratio of Observed to Expected Admissions



Countywide Rates



Number of avoidable visits

Nullibel Of	avoluab	ic visits	
Broome	28	Chenango	1
Tompkins	4	Tioga	1
Delaware	4		

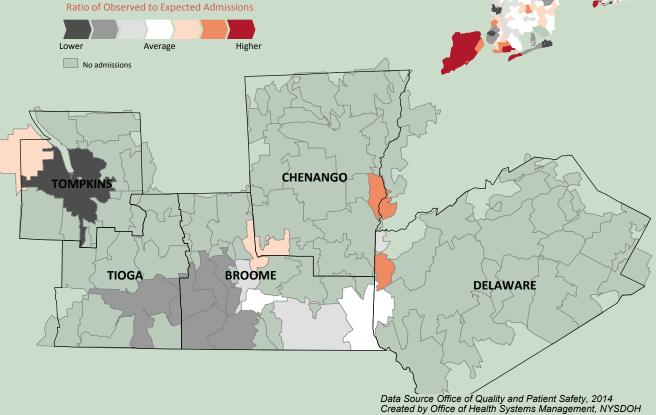
Southern Tier

Medicaid Avoidable Hospitalizations Adult Hypertension

Smoothed Rates

Delivery System Reform Incentive Payment Domain 3: Clinical Improvement Metrics B. Cardiovascular Disease

Prevention Quality Indicators (PQI07) **Medicaid Recipients** 2011-2012



Countywide Rates

Broome	316
Delaware	304 I
Tompkins	262
Tioga 142	
Chenango 116	
Statewide	422 ₁
Upstate	366
Southern Tier	261

Number of avoidable visits

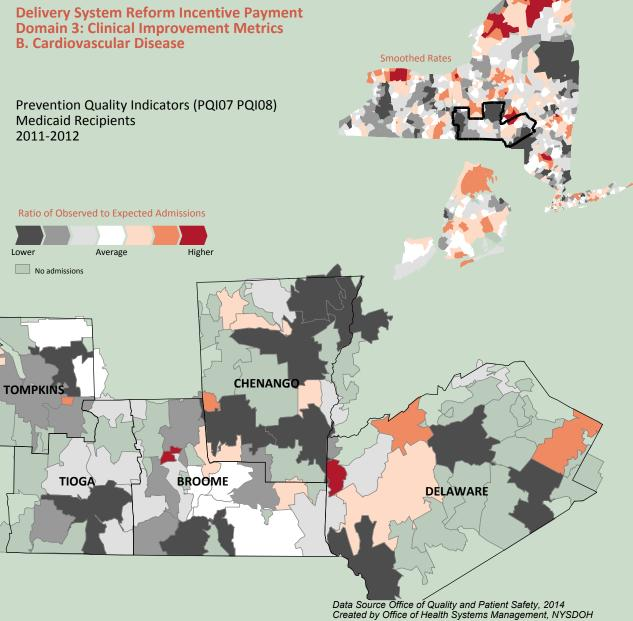
Broome	152	Chenango	16
Tompkins	35	Tioga	13
Delaware	33		

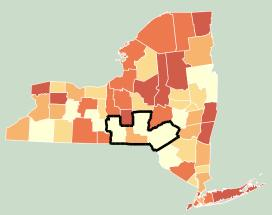
Southern Tier

Medicaid Avoidable Hospitalizations All Adult Circulatory Conditions Composite

Domain 3: Clinical Improvement Metrics B. Cardiovascular Disease

Prevention Quality Indicators (PQI07 PQI08) **Medicaid Recipients** 2011-2012





Countywide Rates

Broome			157		
Tompkins	99				
Tioga 77					
Chenango 71					
Delaware 65					
Statewide				2	203
Upstate				182	
Southern Tier	13	19			

Number of avoidable visits

Broome	80	Delaware	7
Tompkins	14	Tioga	7
Chenango	10		

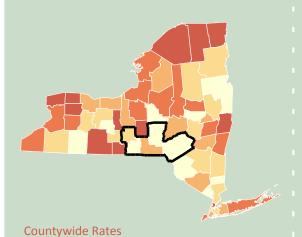
Southern Tier

Medicaid Avoidable Hospitalizations Adult Diabetes Long-term Complications

Smoothed Rates

Delivery System Reform Incentive Payment Domain 3: Clinical Improvement Metrics C. Diabetes

Prevention Quality Indicators (PQI03) **Medicaid Recipients** 2011-2012 Ratio of Observed to Expected Admissions Average Higher Lower No admissions CHENANGO BROOME TIOGA DELAWARE Data Source Office of Quality and Patient Safety, 2014 Created by Office of Health Systems Management, NYSDOH



355 Broome Tompkins 285 247 Tioga 190 Chenango Delaware 115 372 Statewide Upstate 364 Southern Tier 287

Number of	avoidab	le visits	
Broome	198	Tioga	2.
Fompkins	45	Delaware	1
Chenango	28		

Southern Tier

Medicaid Avoidable Hospitalizations All Adult Diabetes Composite

Delivery System Reform Incentive Payment Domain 3: Clinical Improvement Metrics C. Diabetes

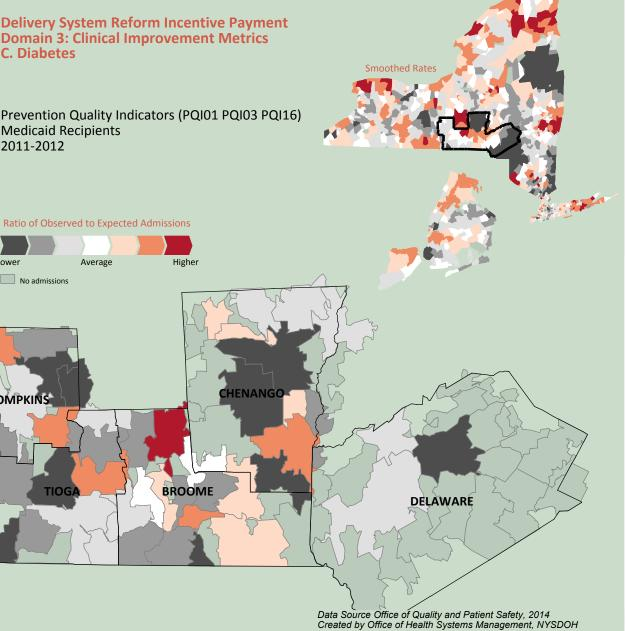
Prevention Quality Indicators (PQI01 PQI03 PQI16) **Medicaid Recipients** 2011-2012

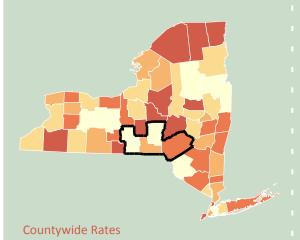
Average


Lower

No admissions

TOMPKINS







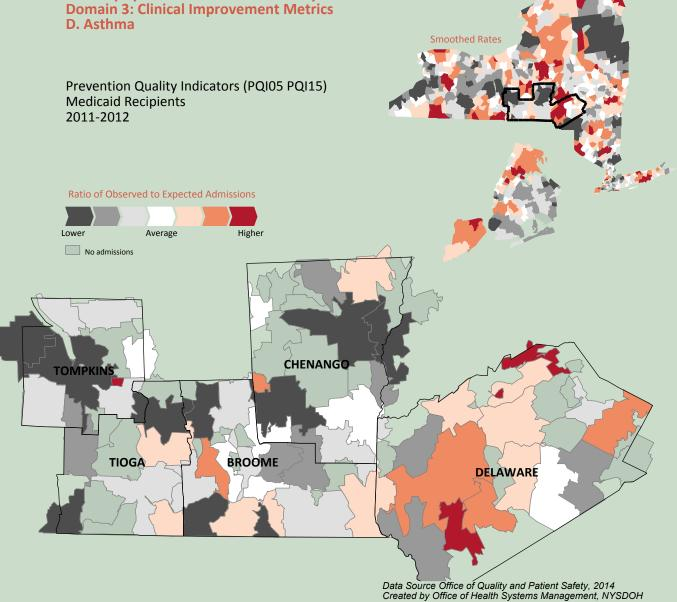
Number of avoidable visits

Broome	277	Chenango	32
Delaware	77	Tioga	30
Tompkins	40		

Southern Tier

Medicaid Avoidable Hospitalizations All Adult Respiratory Conditions Composite

Delivery System Reform Incentive Payment Domain 3: Clinical Improvement Metrics D. Asthma



Countywide Rates



Number of avoidable visits				
Broome	31	Tompkins	1	
Delaware	3	Tioga	1	
Chenango	2			

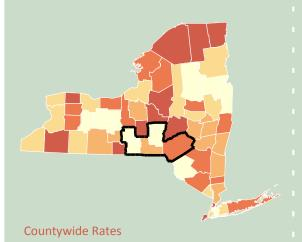
Southern Tier

Medicaid Avoidable Hospitalizations Asthma in Younger Adults

Smoothed Rates

Delivery System Reform Incentive Payment Domain 3: Clinical Improvement Metrics D. Asthma

Prevention Quality Indicators (PQI15) **Medicaid Recipients** 2011-2012 Ratio of Observed to Expected Admissions Average Lower Higher No admissions CHENANGO **TOMPKINS** TIOGA BROOME DELAWARE Data Source Office of Quality and Patient Safety, 2014 Created by Office of Health Systems Management, NYSDOH



Delaware				l 99
Broome			794	
Tioga	453		1	
Tompkins	449		l	
Chenango 311				
Statewide			814	
StateWide			011	
Upstate			800	l I
Southern Tier		662		

			-		100		
N	lum	her	ot a	hiov	ahl	P V	isits

		,	
Broome	246	Chenango	30
Delaware	74	Tioga	29
Tompkins	39		

Southern Tier

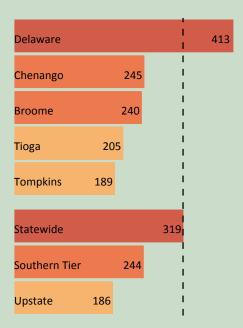
Medicaid Avoidable Hospitalizations Chronic Obstructive Pulmonary Disease and Asthma in Older Adults

Smoothed Rates

Delivery System Reform Incentive Payment Domain 3: Clinical Improvement Metrics D. Asthma

Prevention Quality Indicators (PQI05) **Medicaid Recipients** 2011-2012 Ratio of Observed to Expected Admissions Average Higher Lower No admissions CHENANGO TOMPKINS BROOME TIOGA DELAWARE Data Source Office of Quality and Patient Safety, 2014 Created by Office of Health Systems Management, NYSDOH

Countywide Rates



Number of avoidable visits

45	Chenango	7
10	Tioga	5
9		
	10	10 Tioga

Southern Tier

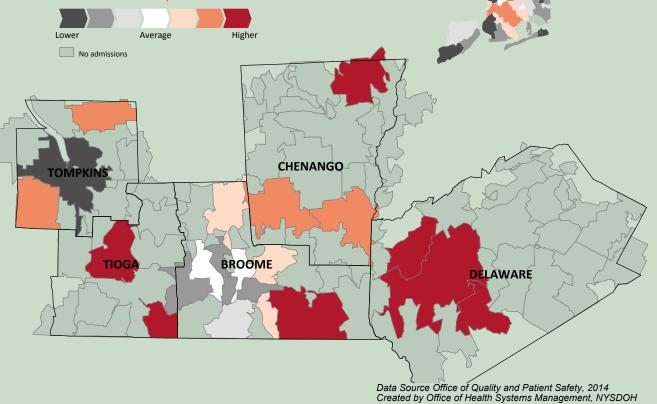
Medicaid Avoidable Hospitalizations Pediatric Asthma

Smoothed Rates

Delivery System Reform Incentive Payment Domain 3: Clinical Improvement Metrics D. Asthma

Pediatric Quality Indicators (PDI14) Medicaid Recipients 2011-2012

Ratio of Observed to Expected Admissions



Countywide Rates

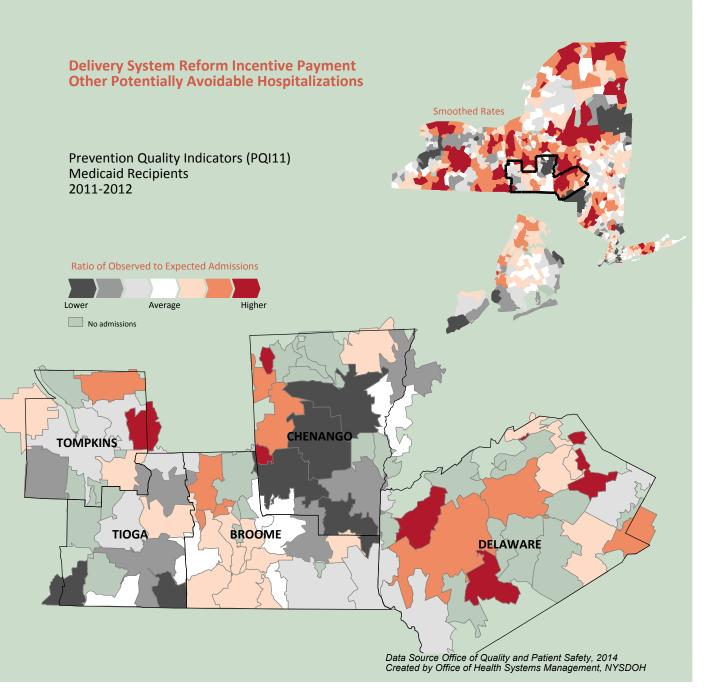
Delaware		344
Broome		315
Tompkins	265 265	
Tioga 118		
Chenango 107	1	
Unstato	27	76
Upstate		0
Southern Tier	259	
Statewide	258 ¹	

Number of avoidable visits

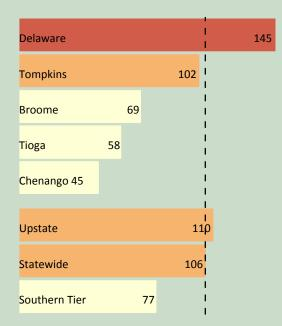
Nullibel Of	avoluub	IC VISICS	
Broome	220	Chenango	24
Delaware	58	Tioga	18
Tompkins	51		

Southern Tier

Medicaid Avoidable Hospitalizations Adult Bacterial Pneumonia



Countywide Rates

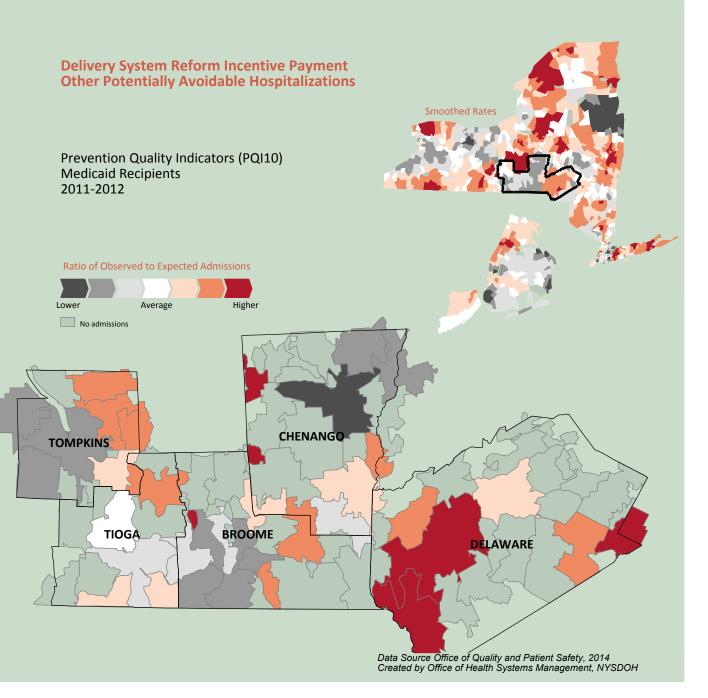


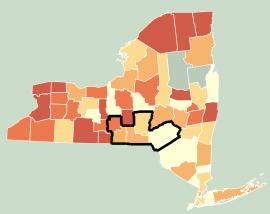
Number of avoidable visits

45	Chenango	9
22	Tioga	8
19		
	22	22 Tioga

Southern Tier

Medicaid Avoidable Hospitalizations Adult Dehydration





Countywide Rates

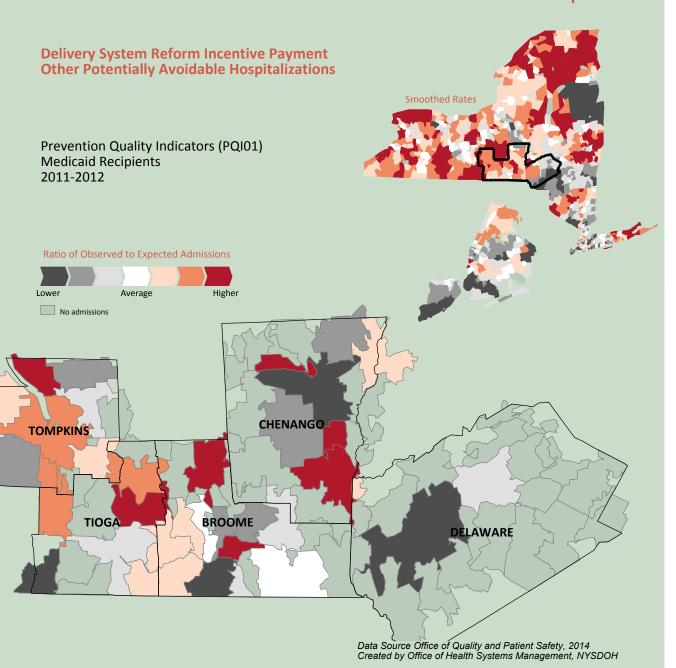
Tompkins			151
		120	
Broome		130	
Tioga	116)	
Chenango	100		
Delaware 32	1		
Upstate		128	
Southern Tier	11	3	
Statewide	113		

Number of avoidable visits

Broome	88	Tioga	15
Tompkins	29	Delaware	4
Chenango	17		

Southern Tier

Medicaid Avoidable Hospitalizations Adult Diabetes Short-term Complications



Countywide Rates

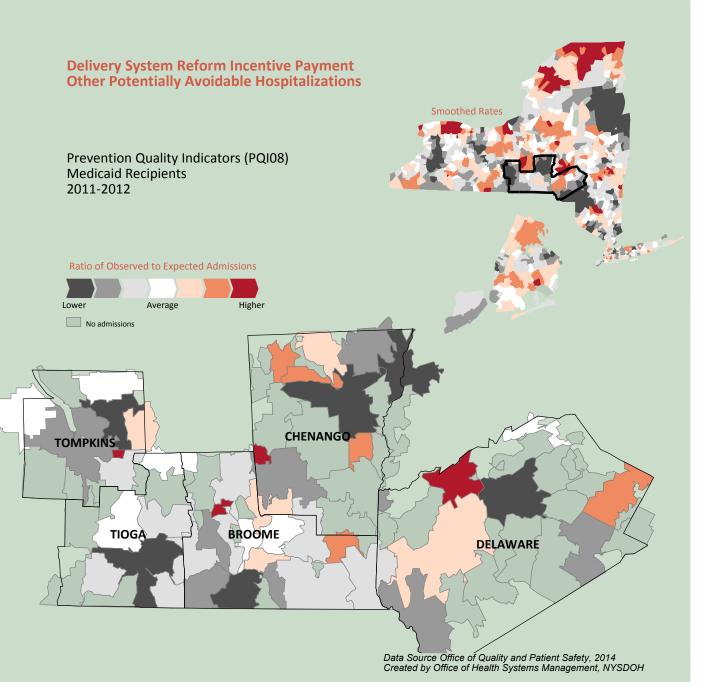
Broome	230
Delaware	211
Tompkins	179
Tioga 101	
Chenango 92	
Statewide	292 ₁
Upstate	264
Southern Tier	188

Number of avoidable visits

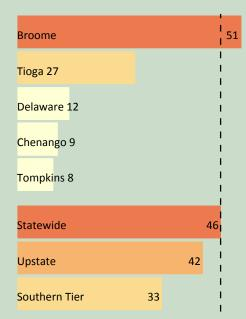
Broome	116	Chenango	14
Tompkins	25	Tioga	10
Delaware	25		

Southern Tier

Medicaid Avoidable Hospitalizations Adult Heart Failure



Countywide Rates

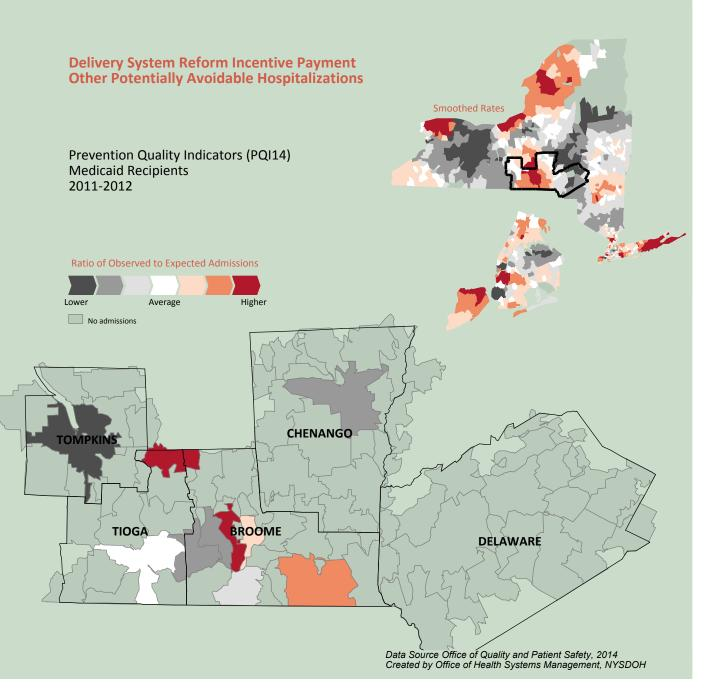


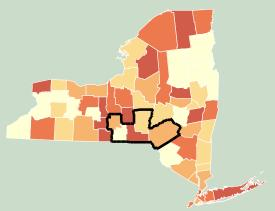
Number of avoidable visits

Broome	24	Chenango	1
Tioga	2	Delaware	1
Tompkins	1		

Southern Tier

Medicaid Avoidable Hospitalizations Adult Uncontrolled Diabetes





Countywide Rates

Broome				235
Delaware			186	
Tompkins		160		
Chenango	118		İ	
Tioga 94				
Statewide			192	
Southern Tier			186	
Upstate		1	L79	

Number of avoidable visits

Broome	147	Chenango	23
Tompkins	29	Tioga	13
Delaware	28		

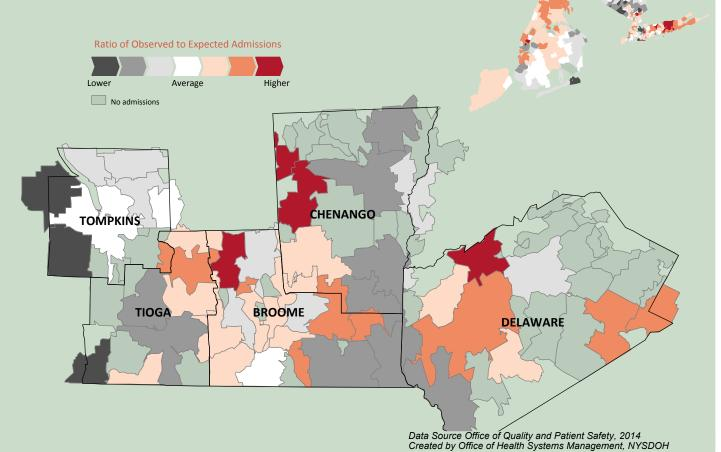
Southern Tier

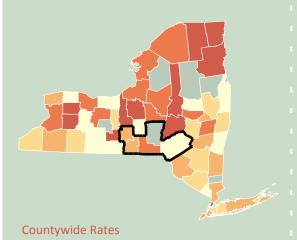
Medicaid Avoidable Hospitalizations Adult Urinary Tract Infection

Smoothed Rates

Delivery System Reform Incentive Payment Other Potentially Avoidable Hospitalizations

Prevention Quality Indicators (PQI12) Medicaid Recipients 2011-2012





Broome		1 19
Tompkins		19 19
Tioga		18
Delaware 8		
Upstate		18 ₁
Statewide		18
Southern Tier	15	

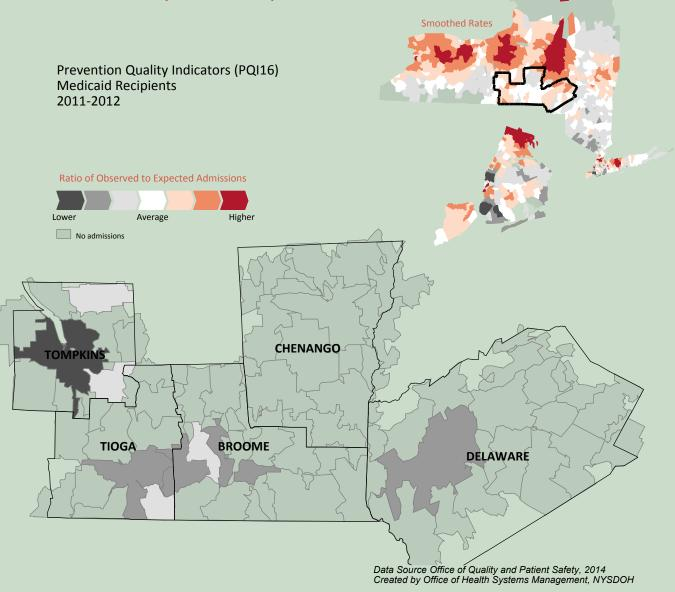
Number of avoidable visits

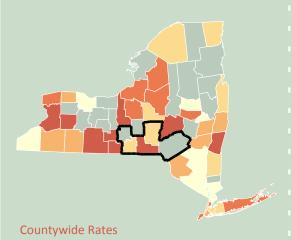
Broome	11	Delaware	1
Tompkins	3		
Tioga	2		


Southern Tier

Medicaid Avoidable Hospitalizations Lower Extremity Amputation among Adults with Diabetes

Delivery System Reform Incentive Payment Other Potentially Avoidable Hospitalizations







Number of avoidable visits

Broome 25 Chenango 1 Tioga 1

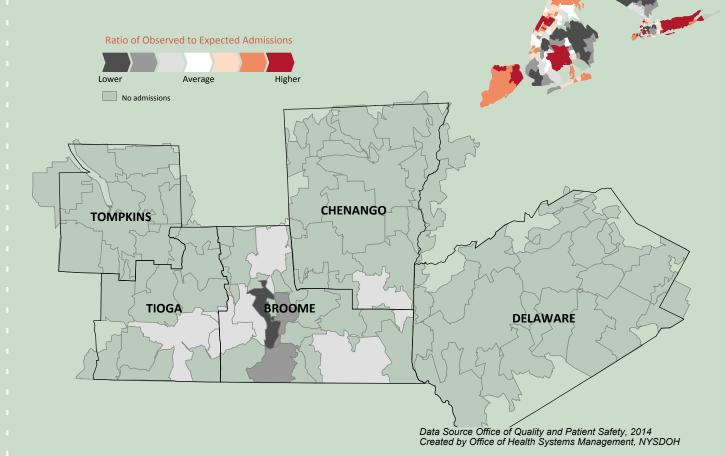
Southern Tier

Medicaid Avoidable Hospitalizations Pediatric Diabetes Short-term Complications

Smoothed Rates

Delivery System Reform Incentive Payment Other Potentially Avoidable Hospitalizations

Pediatric Quality Indicators (PDI15) Medicaid Recipients 2011-2012



Countywide Rates

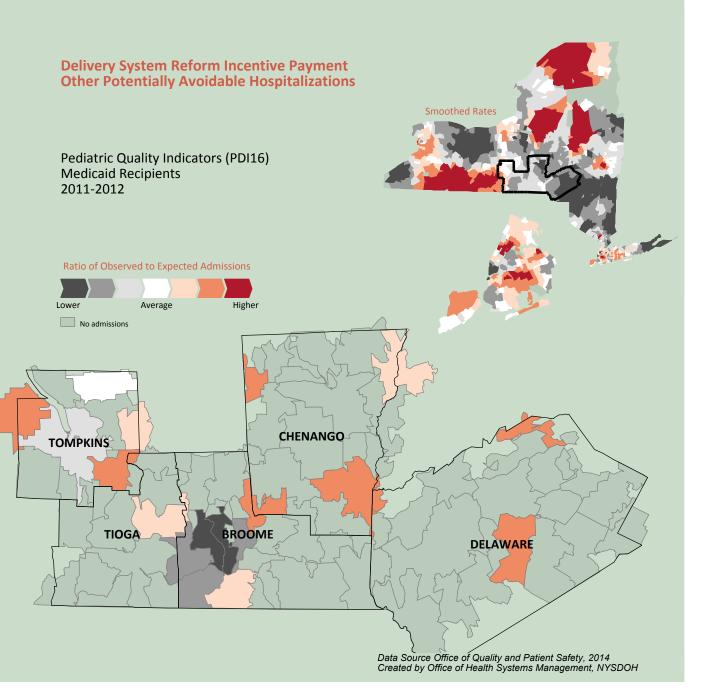
Tompkins 153 Delaware 138 Broome 84 Chenango 73 Tioga 21 Statewide 120 Upstate 94 Southern Tier 92

Number of avoidable visits

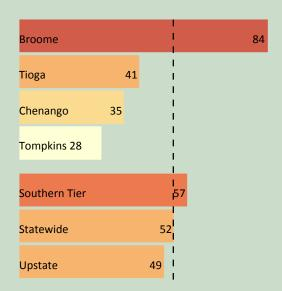
Nullibel Of	avoluab	ic visits	
Broome	21	Chenango	4
Tompkins	11	Tioga	1
Delaware	6		

Southern Tier

Medicaid Avoidable Hospitalizations Pediatric Gastroenteritis



Countywide Rates



Number of avoidable visits

Number	or avoluab	ic visits	
Broome	20	Tioga	
ompkins	2		
Chenango	2		

Southern Tier

Medicaid Avoidable Hospitalizations Pediatric Urinary Tract Infection

