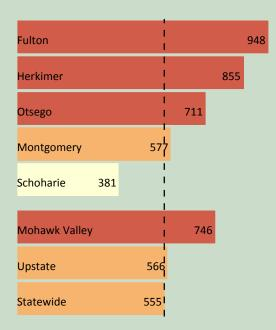
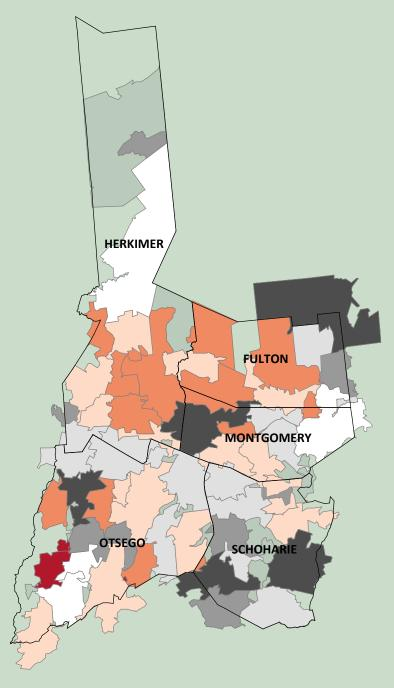


Countywide Rates



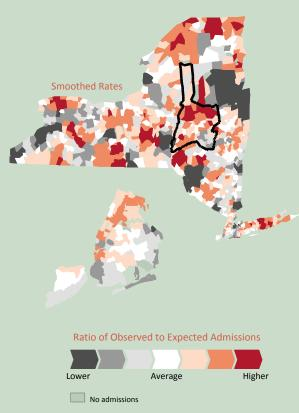
Number of avoidable visits

Fulton	243	Montgomery	118
Herkimer	187	Schoharie	37
Otsego	132		



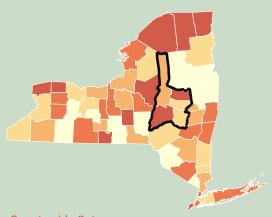
Mohawk Valley

Medicaid Avoidable Hospitalizations Adult Acute Conditions Composite



Delivery System Reform Incentive Payment Domain 2: System Transformation Metrics A. Create Integrated Delivery System Potentially Avoidable Services

Prevention Quality Indicators (PQI91) Medicaid Recipients 2011-2012

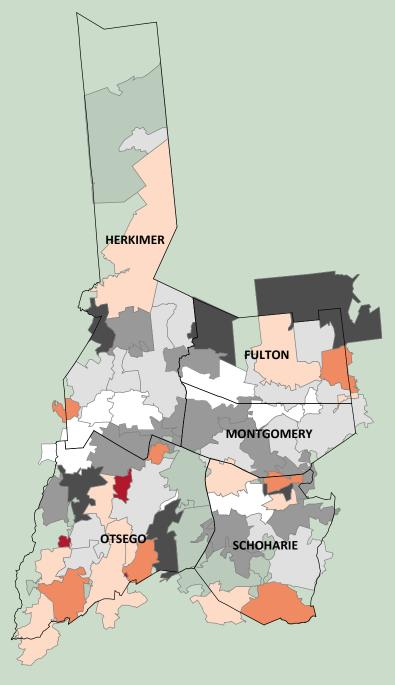


Countywide Rates

			_
Otsego			1 1 14
Fulton			I 145
Herkimer	1162	2	
Schoharie	1109		'
Montgomery	1070		
Statewide		1294	
Mohawk Valley		1276	
Upstate	12	13	

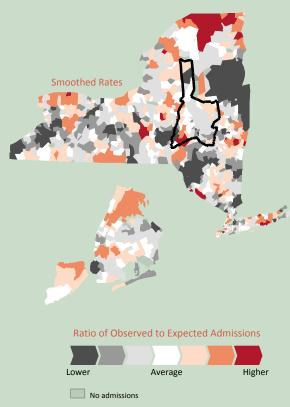
Number of avoidable visits

Trainber 0	1 avoluub	ic violes	
Fulton	276	Montgomery	171
Otsego	203	Schoharie	78
Herkimer	180		



Mohawk Valley

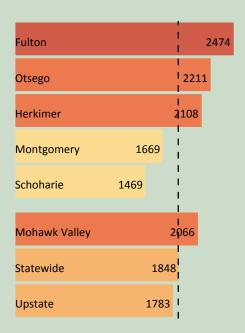
Medicaid Avoidable Hospitalizations Adult Chronic Conditions Composite



Delivery System Reform Incentive Payment Domain 2: System Transformation Metrics A. Create Integrated Delivery System Potentially Avoidable Services

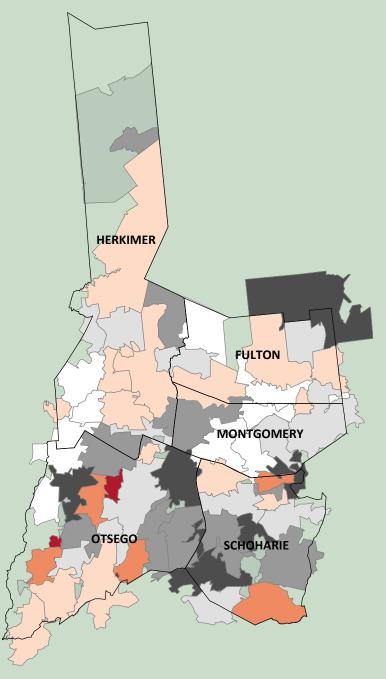
Prevention Quality Indicators (PQI92) Medicaid Recipients 2011-2012

Countywide Rates

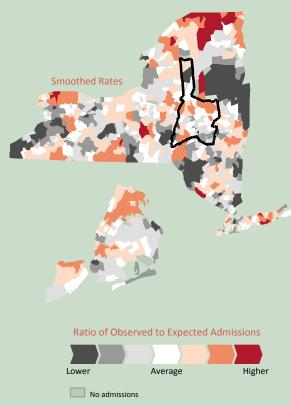


Number of avoidable visite

Number	ui avuiuau	ie visits	
Fulton	519	Montgomery	289
Herkimer	367	Schoharie	115
Otsego	335		



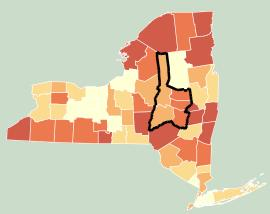
Mohawk Valley
Medicaid Avoidable Hospitalizations
Adult Overall Composite



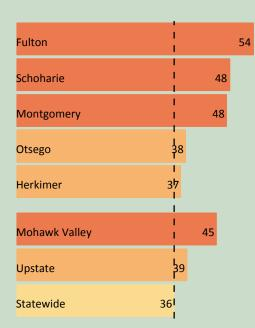
Delivery System Reform Incentive Payment Domain 2: System Transformation Metrics A. Create Integrated Delivery System **Potentially Avoidable Services**

Prevention Quality Indicators (PQI90) Medicaid Recipients 2011-2012

Visits per 100 Recipients

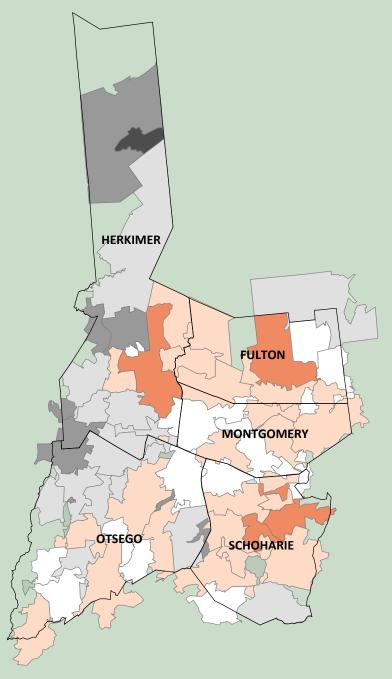


Countywide Rates



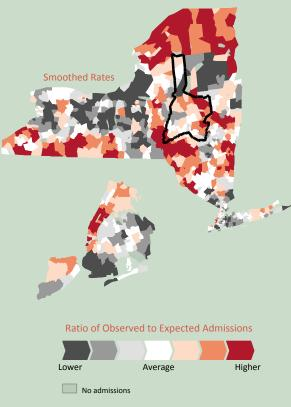
Number of avoidable visits

TTGTTTDCT 0	. a voida	J.C 413163	
Fulton	18,413	Otsego	9,039
Montgomery	14,785	Schoharie	6,044
Herkimer	10.506		



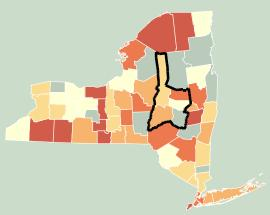
Mohawk Valley

Medicaid Avoidable Hospitalizations Emergency Department Visits for Ambulatory Sensitive Conditions

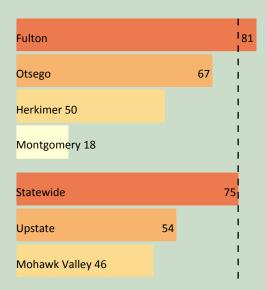


Delivery System Reform Incentive Payment Domain 2: System Transformation Metrics A. Create Integrated Delivery System Potentially Avoidable Services

Potentially Preventable Visit (PPV) Medicaid Recipients 2011-2012

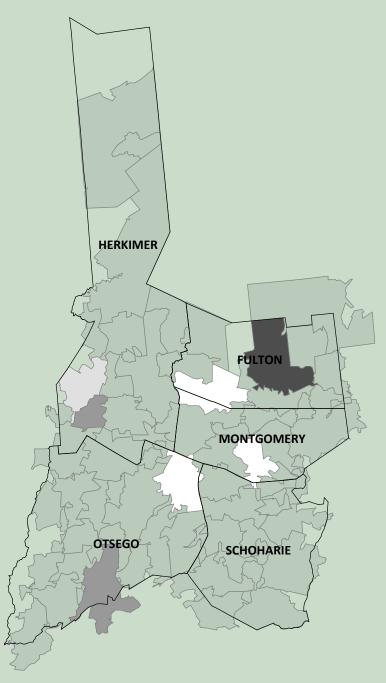


Countywide Rates



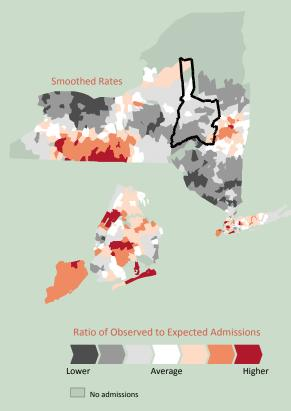
Number of avoidable visits

Nullibel	oi avoidab	IC VISITS	
Fulton	4	Montgomery	1
Herkimer	2		
Otsego	2		



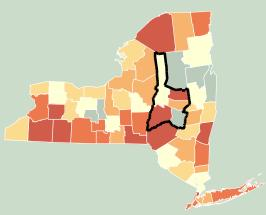
Mohawk Valley

Medicaid Avoidable Hospitalizations Pediatric Acute Conditions Composite

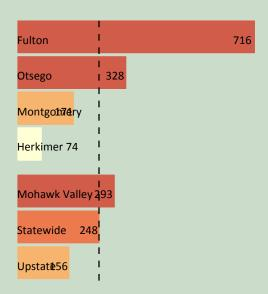


Delivery System Reform Incentive Payment Domain 2: System Transformation Metrics A. Create Integrated Delivery System Potentially Avoidable Services

Pediatric Quality Indicators (PDI91) Medicaid Recipients 2011-2012

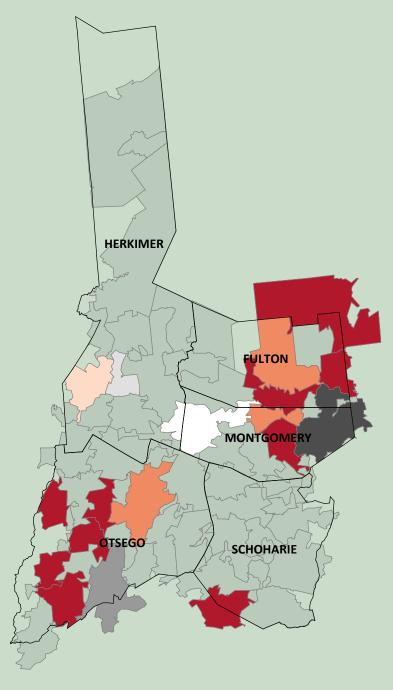


Countywide Rates



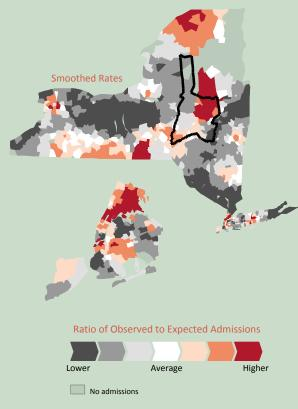
Number of avoidable visits

Nullibel Of	avuluab	ie visits	
Fulton	24	Herkimer	2
Montgomery	8		
Otsego	7		



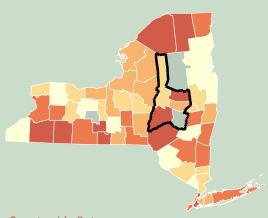
Mohawk Valley

Medicaid Avoidable Hospitalizations Pediatric Chronic Conditions Composite



Delivery System Reform Incentive Payment Domain 2: System Transformation Metrics A. Create Integrated Delivery System Potentially Avoidable Services

Pediatric Quality Indicators (PDI92) Medicaid Recipients 2011-2012

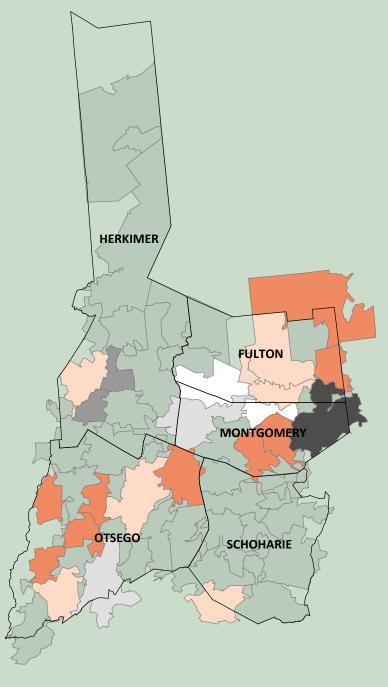


Countywide Rates

Fulton	
Otsego	
Montgortr &2 y	1
Herkimer 134	
Mohawk Valley	3 2 9
Statewide	323
Upstate 210	

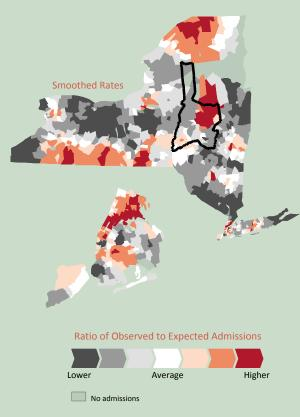
Number of avoidable visits

INGILIDE OF		IC VISITS	
Fulton	28	Herkimer	4
Montgomery	9		
Otsego	9		



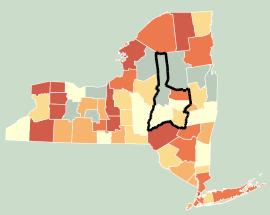
Mohawk Valley

Medicaid Avoidable Hospitalizations Pediatric Overall Conditions Composite




Delivery System Reform Incentive Payment Domain 2: System Transformation Metrics A. Create Integrated Delivery System Potentially Avoidable Services

Pediatric Quality Indicators (PDI90) Medicaid Recipients 2011-2012

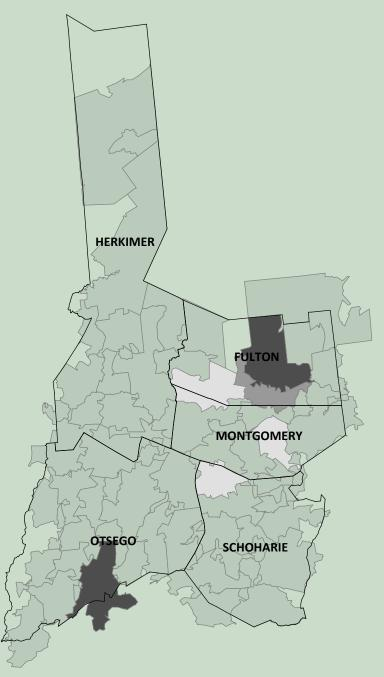


Countywide Rates



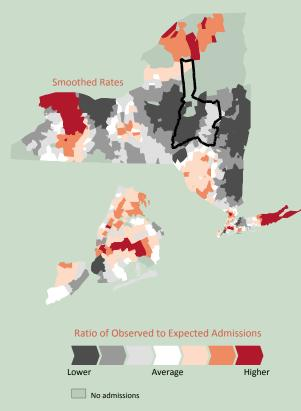
Number of avoidable visits

TOIGGE	10 110100	
5	Schoharie	1
1		
1		
	5 1 1	5 Schoharie 1 1



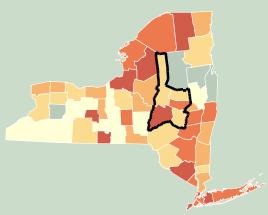
Mohawk Valley

Medicaid Avoidable Hospitalizations Adult Angina Without Procedure



Delivery System Reform Incentive Payment Domain 3: Clinical Improvement Metrics B. Cardiovascular Disease

Prevention Quality Indicators (PQI13) Medicaid Recipients 2011-2012

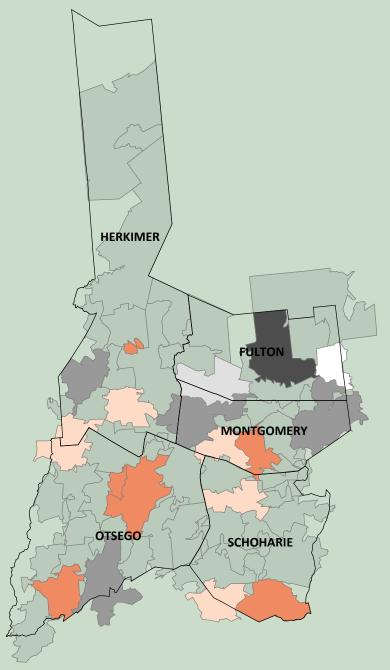


Countywide Rates

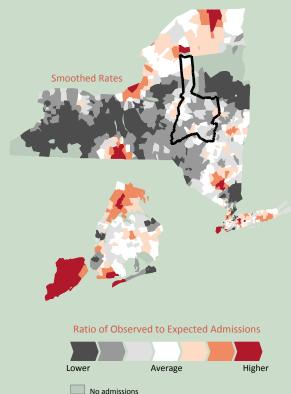
Otsego					104
Montgomery				91	
Schoharie		61			
Fulton		60			İ
Herkimer	47				
Statewide					104
Upstate			80		
Mohawk Valley			73		

Number of avoidable visits

Trainber of t	a v Olaab	TC VISICS	
Montgomery	11	Herkimer	5
Otsego	10	Schoharie	3
Fulton	8		

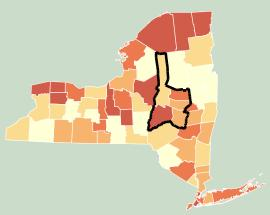


Mohawk Valley
Medicaid Avoidable Hospitalizations
Adult Hypertension



Delivery System Reform Incentive Payment Domain 3: Clinical Improvement Metrics B. Cardiovascular Disease

Prevention Quality Indicators (PQI07) Medicaid Recipients 2011-2012

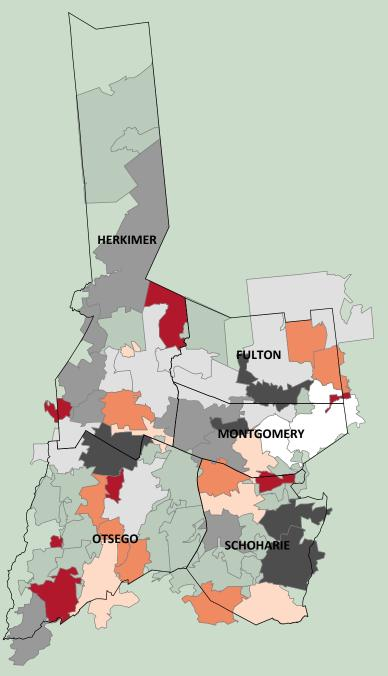


Countywide Rates

Otsego	441
Fulton	391
Montgomery	380
Schoharie	364
Herkimer	340
Statewide	422
Mohawk Valley	385
Upstate	366

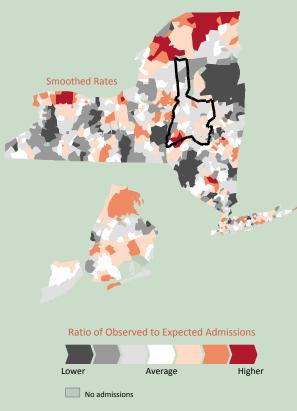
Number of avoidable visits

Trainber of t		TIC VISICS	
Fulton	68	Herkimer	49
Otsego	56	Schoharie	23
Montgomery	55		



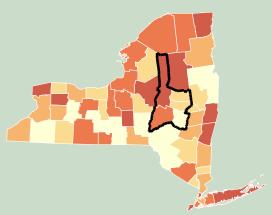
Mohawk Valley

Medicaid Avoidable Hospitalizations All Adult Circulatory Conditions Composite



Delivery System Reform Incentive Payment Domain 3: Clinical Improvement Metrics B. Cardiovascular Disease

Prevention Quality Indicators (PQI07 PQI08) Medicaid Recipients 2011-2012

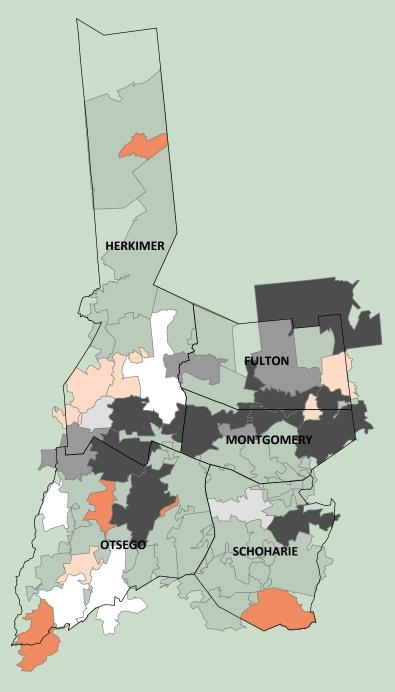


Countywide Rates

Herkimer			l 246
Otsego		201	
Fulton	148		
Montgomery 115			
Schoharie 95			
Statewide		203	
Upstate	1	82	
Mohawk Valley	166		

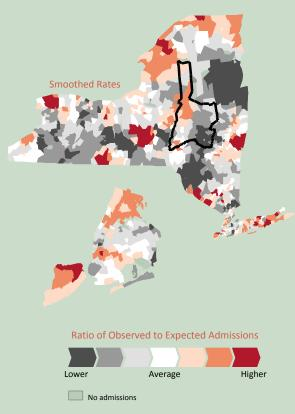
Number of avoidable visits

Herkimer	34	Montgomery	17
Fulton	26	Schoharie	6
Otsego	25		



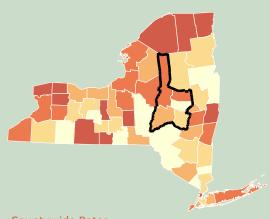
Mohawk Valley

Medicaid Avoidable Hospitalizations Adult Diabetes Long-term Complications



Delivery System Reform Incentive Payment Domain 3: Clinical Improvement Metrics C. Diabetes

Prevention Quality Indicators (PQI03) Medicaid Recipients 2011-2012

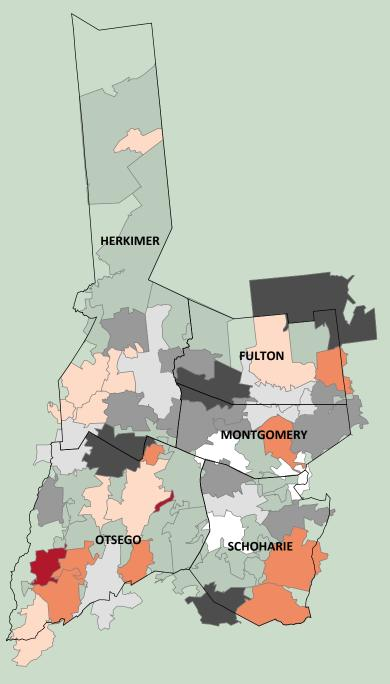


Countywide Rates

Fulton				38
Herkimer				378 1
Otsego			350	0 1
Schoharie		281		i
Montgomery	237			
Statewide				372
Upstate			3	64
Mohawk Valley			333	

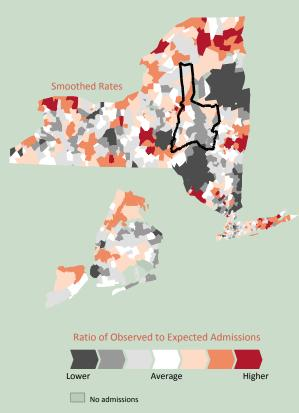
Number of avoidable visits

Nullibel 0	avoluab	ic visits	
Fulton	71	Montgomery	38
Herkimer	56	Schoharie	19
Otsego	46		



Mohawk Valley

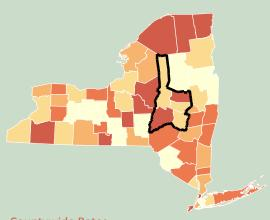
Medicaid Avoidable Hospitalizations All Adult Diabetes Composite



Delivery System Reform Incentive Payment Domain 3: Clinical Improvement Metrics C. Diabetes

Prevention Quality Indicators (PQI01 PQI03 PQI16) Medicaid Recipients 2011-2012

Data Source Office of Quality and Patient Safety, 2014 Created by Office of Health Systems Management, NYSDOH

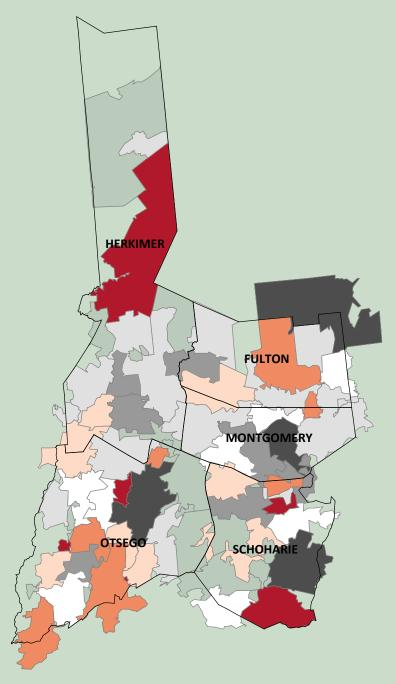


Countywide Rates

Otsego		I 676
Fulton		I 658
Schoharie	460	1
Montgomery	453	
Herkimer	443	
Mohawk Valley		I I \$49
Statewide	500	
Upstate	481	1 1

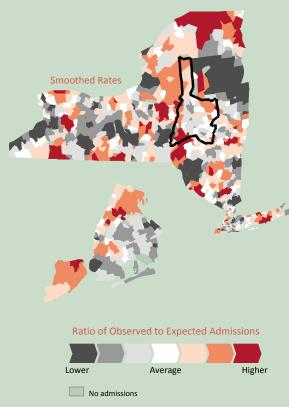
Number of avoidable visits

Fulton	137	Herkimer	75
Otsego	101	Schoharie	36
Montgomery	78		



Mohawk Valley

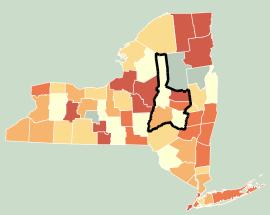
Medicaid Avoidable Hospitalizations All Adult Respiratory Conditions Composite



Delivery System Reform Incentive Payment Domain 3: Clinical Improvement Metrics D. Asthma

Prevention Quality Indicators (PQI05 PQI15) Medicaid Recipients 2011-2012

Data Source Office of Quality and Patient Safety, 2014 Created by Office of Health Systems Management, NYSDOH

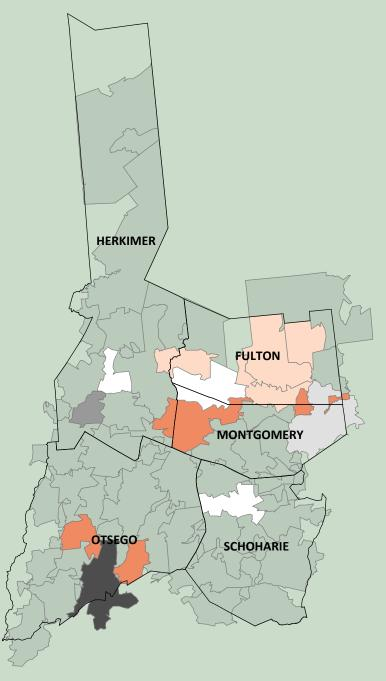


Countywide Rates



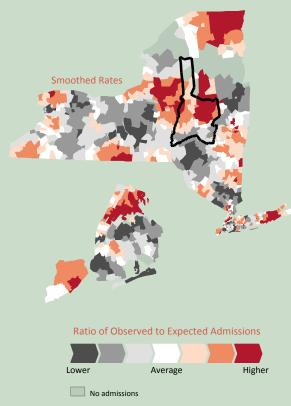
Number of avoidable visits

Nullibel Of 6	avoluab	IC VISITS	
Fulton	17	Herkimer	3
Montgomery	14	Schoharie	1
Otsego	4		



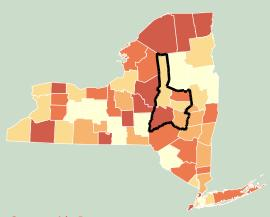
Mohawk Valley

Medicaid Avoidable Hospitalizations Asthma in Younger Adults



Delivery System Reform Incentive Payment Domain 3: Clinical Improvement Metrics D. Asthma

Prevention Quality Indicators (PQI15) Medicaid Recipients 2011-2012

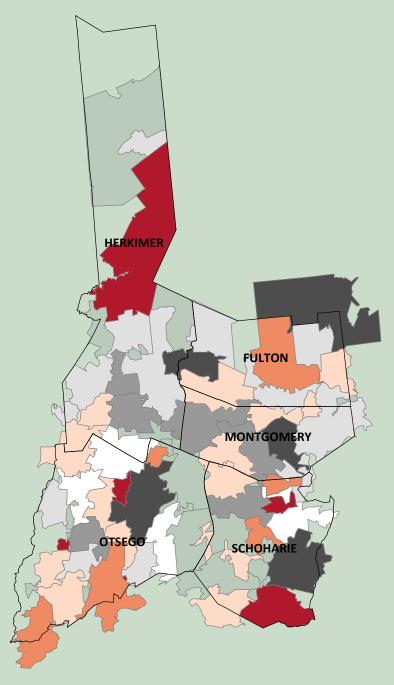


Countywide Rates

Otsego		i	:	1153
Fulton		-	1028	
Schoharie	7	95 I		
Herkimer	760	0		
Montgomery	695	 		
			_	
Mohawk Valley		1 898	3	
Statewide	8	814		
Upstate	8	00		

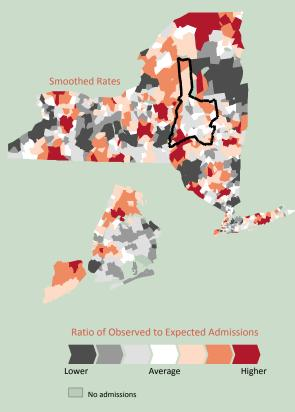
Number of avoidable visits

Nullibel Of	avoluab	ic visits	
Fulton	120	Montgomery	64
Otsego	97	Schoharie	35
Herkimer	72		



Mohawk Valley

Medicaid Avoidable Hospitalizations Chronic Obstructive Pulmonary Disease and Asthma in Older Adults



Delivery System Reform Incentive Payment Domain 3: Clinical Improvement Metrics D. Asthma

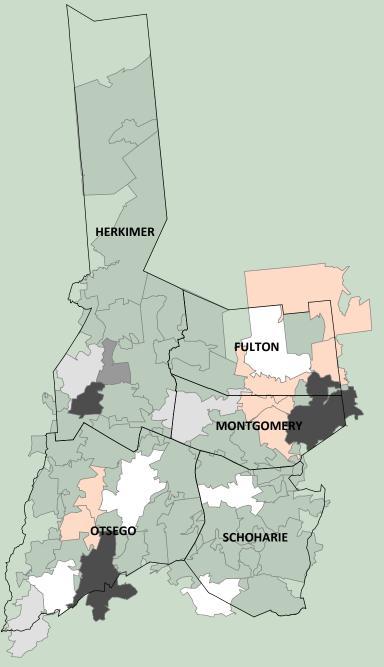
Prevention Quality Indicators (PQI05) Medicaid Recipients 2011-2012

Countywide Rates



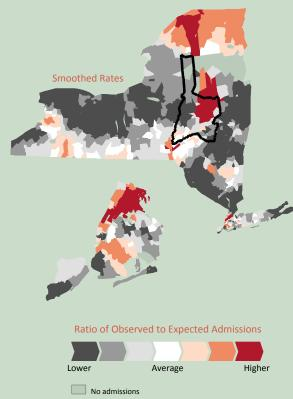
Number of avoidable visits

Trainber of t	avoluub	ic visits	
Fulton	36	Herkimer	4
Montgomery	10	Schoharie	2
Otsego	6		



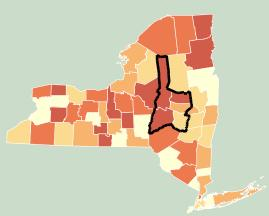
Mohawk Valley

Medicaid Avoidable Hospitalizations Pediatric Asthma

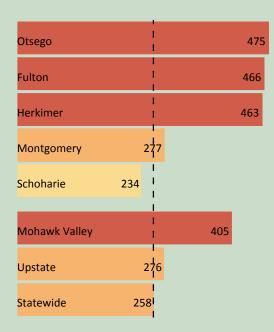


Delivery System Reform Incentive Payment Domain 3: Clinical Improvement Metrics D. Asthma

Pediatric Quality Indicators (PDI14) Medicaid Recipients 2011-2012

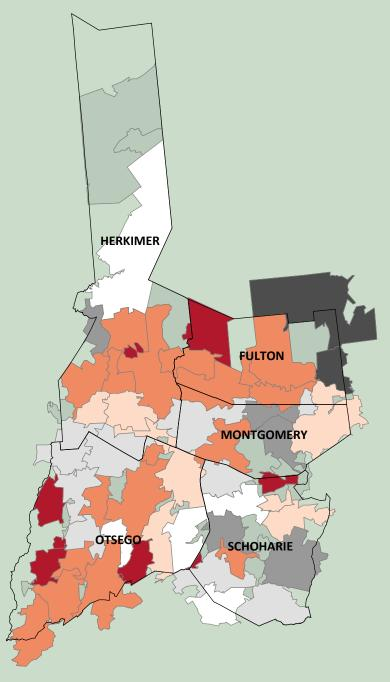


Countywide Rates

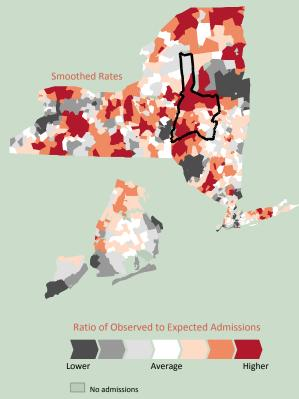


Number of avoidable visits

Fulton	126	Montgomery	58
Herkimer	106	Schoharie	24
Otsego	93		

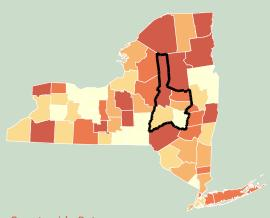


Mohawk Valley
Medicaid Avoidable Hospitalizations
Adult Bacterial Pneumonia

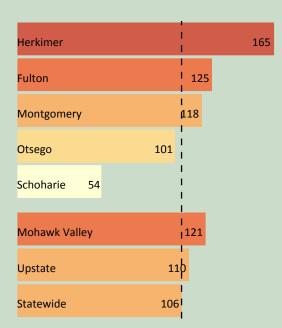


Delivery System Reform Incentive Payment Other Potentially Avoidable Hospitalizations

Prevention Quality Indicators (PQI11) Medicaid Recipients 2011-2012

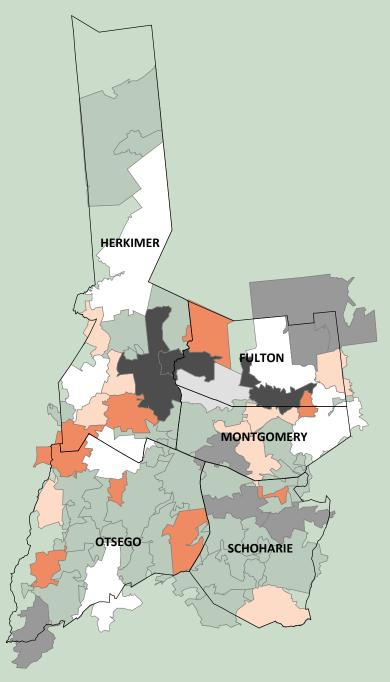


Countywide Rates

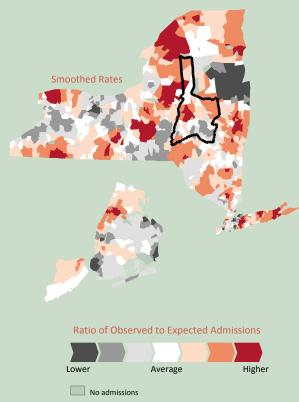


Number of avoidable visits

Herkimer	34	Otsego	18
Fulton	31	Schoharie	5
Montgomery	23		

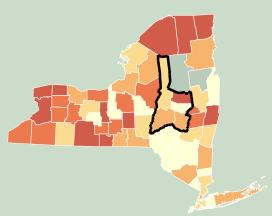


Mohawk Valley Medicaid Avoidable Hospitalizations Adult Dehydration



Delivery System Reform Incentive Payment Other Potentially Avoidable Hospitalizations

Prevention Quality Indicators (PQI10) Medicaid Recipients 2011-2012

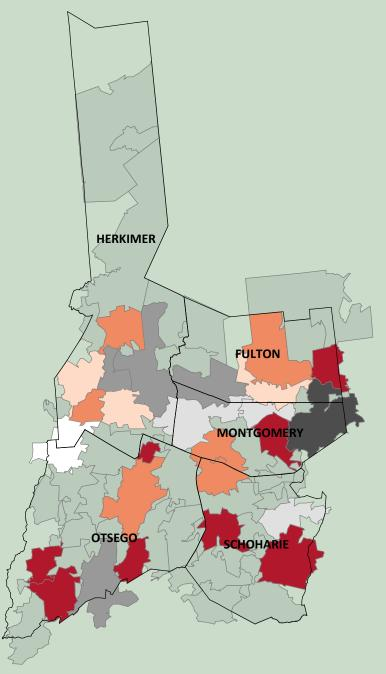


Countywide Rates

Fulton	i
Otsego	117 117
Schoharie	1 114 ₁
Herkimer	107
Montgomery 75	
	i
Upstate	1 128
Mohawk Valley	1 <mark>2</mark> 5
Statewide	113

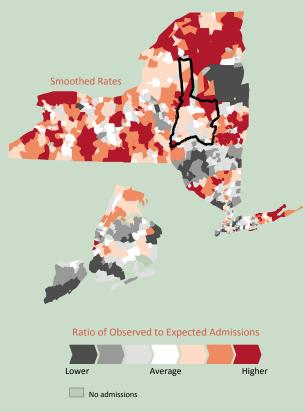
Number of avoidable visits

Fulton	42	Montgomery	14
Herkimer	19	Schoharie	9
Otsego	18		



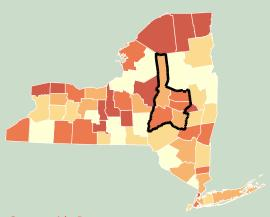
Mohawk Valley

Medicaid Avoidable Hospitalizations Adult Diabetes Short-term Complications



Delivery System Reform Incentive Payment Other Potentially Avoidable Hospitalizations

Prevention Quality Indicators (PQI01) Medicaid Recipients 2011-2012

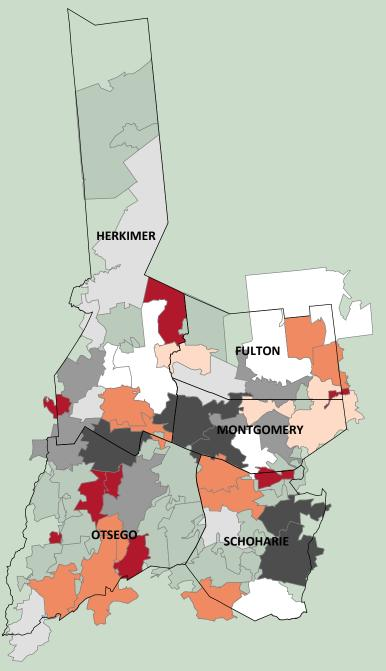


Countywide Rates

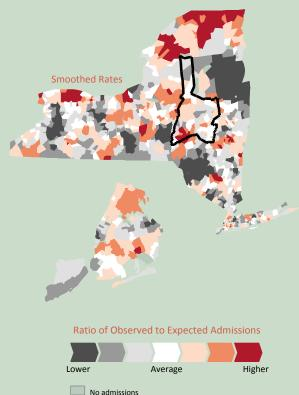
Otsego		1 324 1
Fulton	292	
Montgomery	281	
Herkimer	278	i I
Schoharie	278	! ! !
Statewide	292	
Mohawk Valley	292	
Upstate	264	

Number of avoidable visits

Trainiber of	avolado	ic violes	
Fulton	55	Montgomery	43
Otsego	45	Schoharie	19
Herkimer	44		

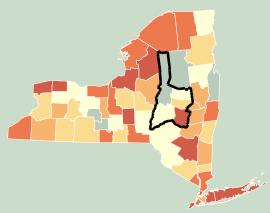


Mohawk Valley
Medicaid Avoidable Hospitalizations
Adult Heart Failure

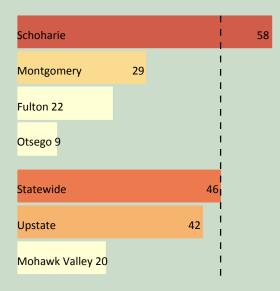


Delivery System Reform Incentive Payment Other Potentially Avoidable Hospitalizations

Prevention Quality Indicators (PQI08) Medicaid Recipients 2011-2012

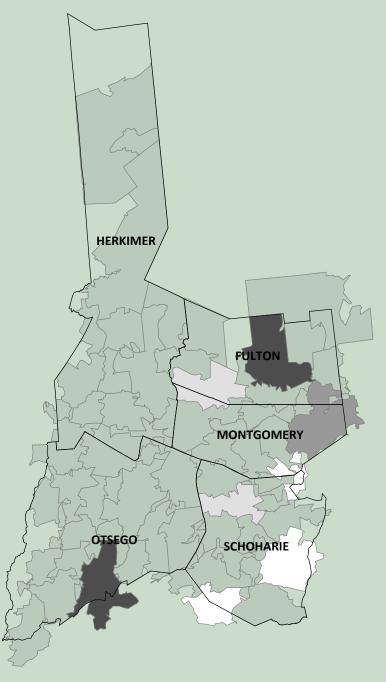


Countywide Rates

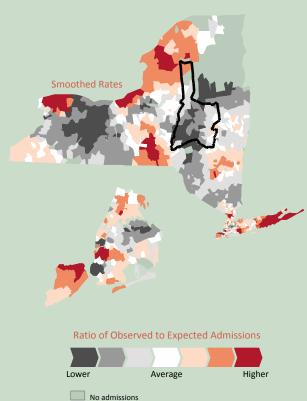


Number of avoidable visits

Montgomery Otsego Fulton 3 Schoharie 3

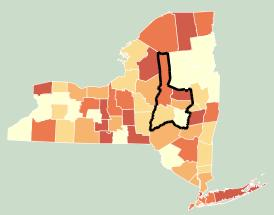


Mohawk Valley
Medicaid Avoidable Hospitalizations
Adult Uncontrolled Diabetes



Delivery System Reform Incentive Payment Other Potentially Avoidable Hospitalizations

Prevention Quality Indicators (PQI14) Medicaid Recipients 2011-2012

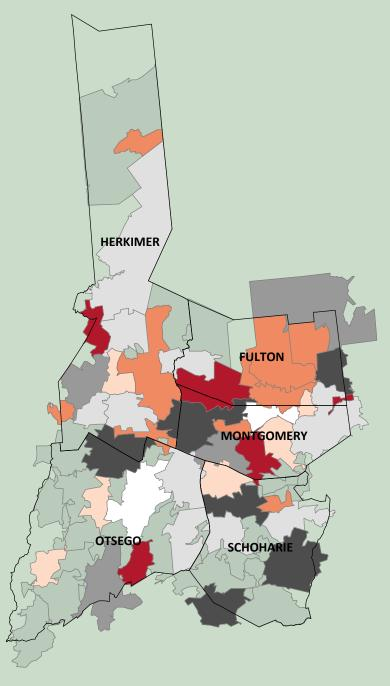


Countywide Rates



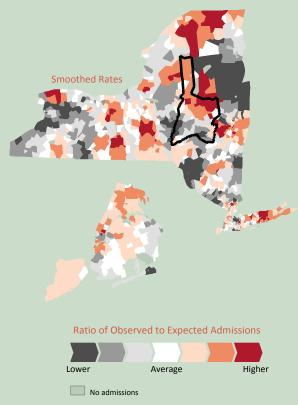
Number of avoidable visits

Fulton	86	Otsego	21
Herkimer	47	Schoharie	8
Montgomery	37		



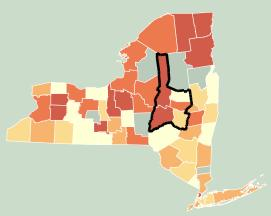
Mohawk Valley

Medicaid Avoidable Hospitalizations Adult Urinary Tract Infection

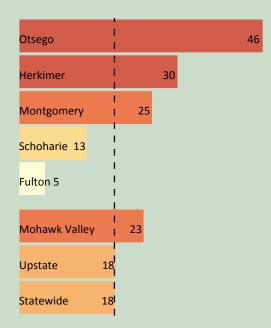


Delivery System Reform Incentive Payment Other Potentially Avoidable Hospitalizations

Prevention Quality Indicators (PQI12) Medicaid Recipients 2011-2012

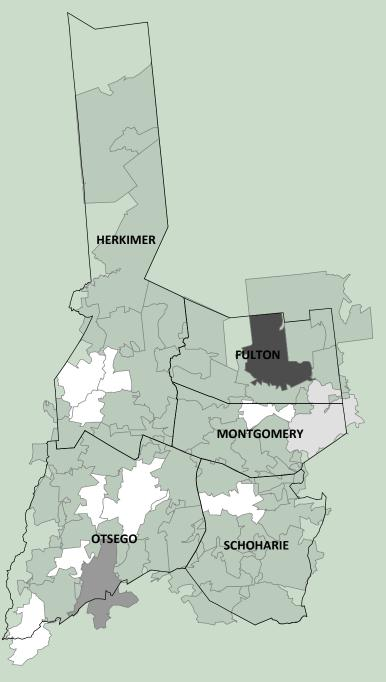


Countywide Rates



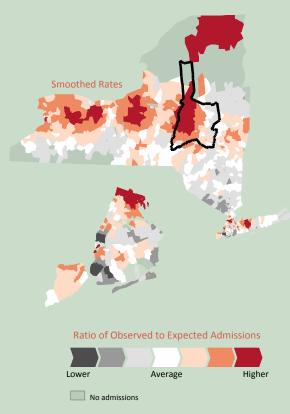
Number of avoidable visits

Trainber of	arolaas	, C 113163	
Otsego	7	Fulton	1
Herkimer	5	Schoharie	1
Montgomery	4		



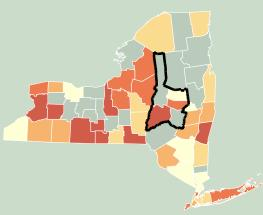
Mohawk Valley

Medicaid Avoidable Hospitalizations Lower Extremity Amputation among Adults with Diabetes




Delivery System Reform Incentive Payment Other Potentially Avoidable Hospitalizations

Prevention Quality Indicators (PQI16) Medicaid Recipients 2011-2012

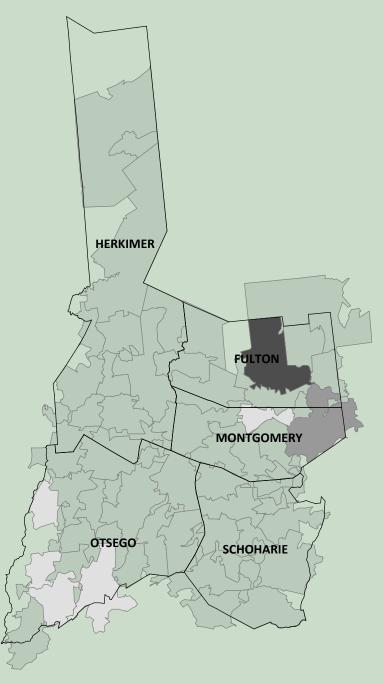


Countywide Rates



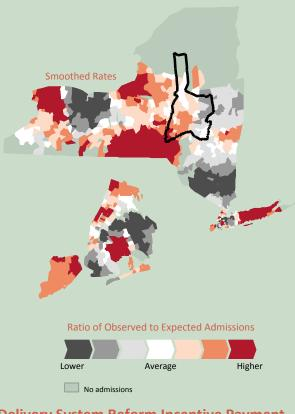
Number of avoidable visits

Otsego 4 Montgomery 3 Fulton 1



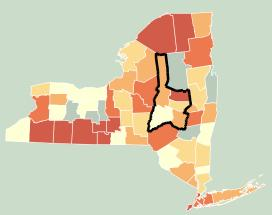
Mohawk Valley

Medicaid Avoidable Hospitalizations
Pediatric Diabetes Short-term
Complications



Delivery System Reform Incentive Payment Other Potentially Avoidable Hospitalizations

Pediatric Quality Indicators (PDI15) Medicaid Recipients 2011-2012

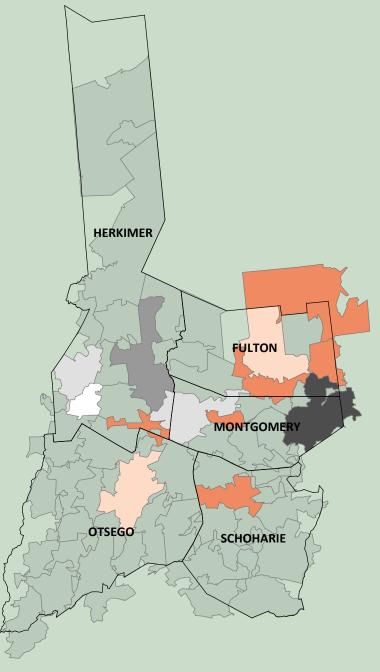


Countywide Rates

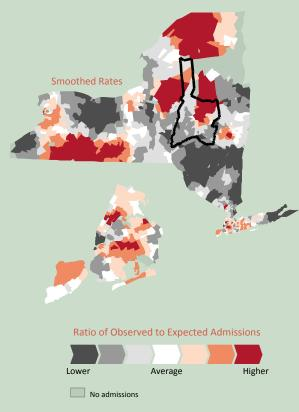
Fulton	
Herkimer 84	
Schoharie 79)
Montgomery	y 54
Otsego 21	
Statewide	120
Mohawk Val	ley 104
Upstate 94	

Number of avoidable visits

Trainiber of t	,,,,,,,,,,,,,,,,,,,,,,,,,,,,,,,,,,,,,,,	10 110100	
Fulton	18	Schoharie	2
Montgomery	5	Otsego	1
Herkimer	5		

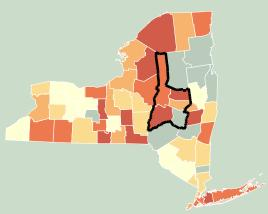


Mohawk Valley
Medicaid Avoidable Hospitalizations
Pediatric Gastroenteritis

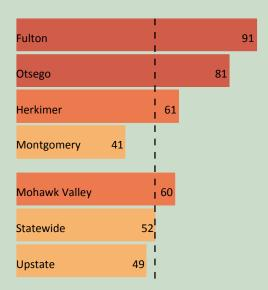


Delivery System Reform Incentive Payment Other Potentially Avoidable Hospitalizations

Pediatric Quality Indicators (PDI16) **Medicaid Recipients** 2011-2012

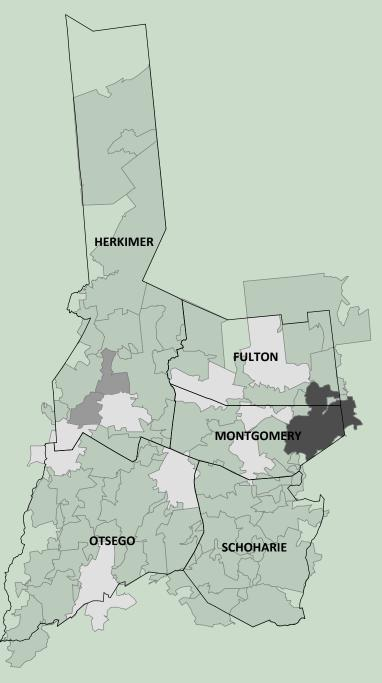


Countywide Rates



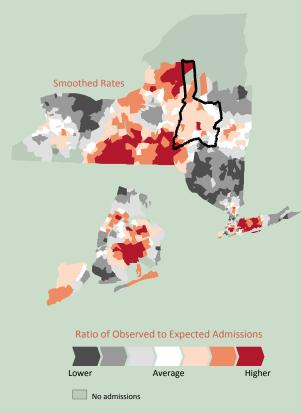
Number of avoidable visits

VOIGGD	ic visits	
7	Otsego	4
4		
4		
		7 Otsego 4 4



Mohawk Valley

Medicaid Avoidable Hospitalizations Pediatric Urinary Tract Infection



Delivery System Reform Incentive Payment Other Potentially Avoidable Hospitalizations

Pediatric Quality Indicators (PDI18) Medicaid Recipients 2011-2012