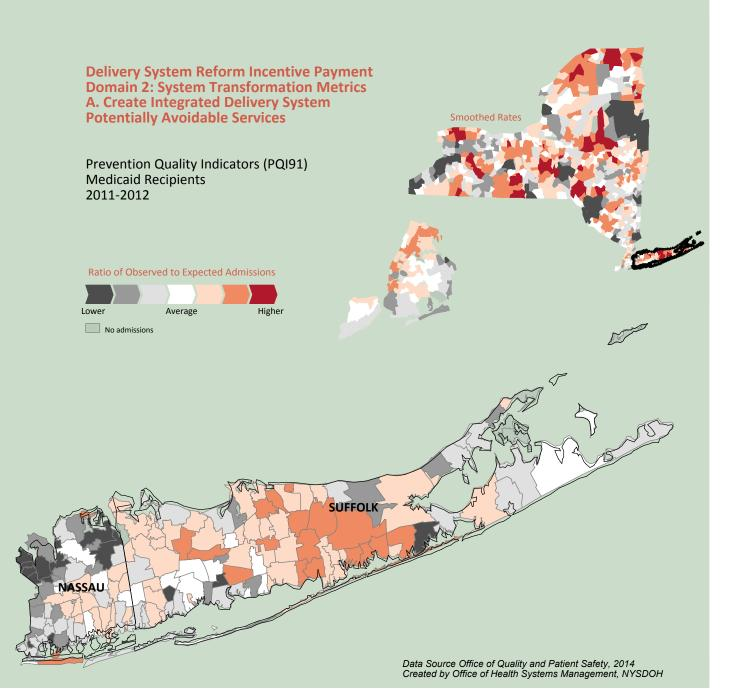
Long Island Medicaid Avoidable Hospitalizations Adult Acute Conditions Composite



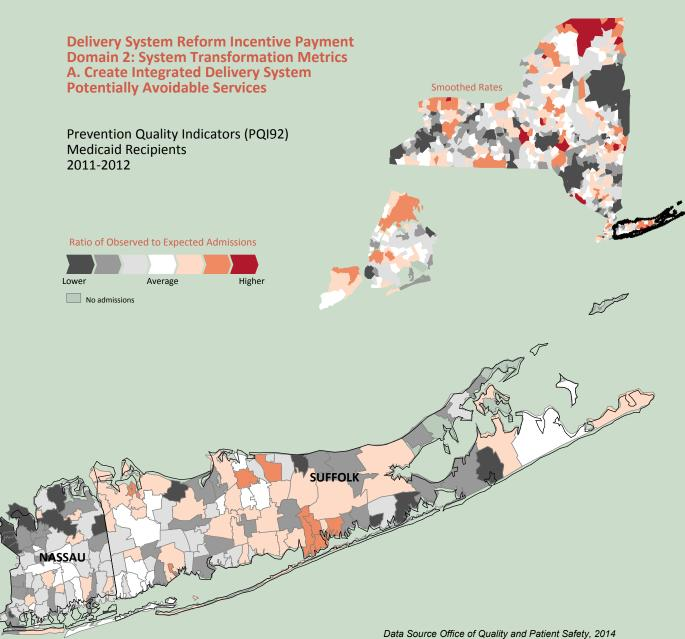
Admission Rate per 100,000 Recipients

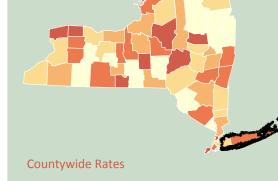
Countywide Rates

Suffolk 676 Nassau 531 606 Long Island 566 Upstate 555I Statewide

Number of avoidable visits Suffolk 2,196 1,586 Nassau

Long Island Medicaid Avoidable Hospitalizations **Adult Chronic Conditions Composite**





Admission Rate per 100,000 Recipients

Suffolk 1416 Nassau 1116 1294 Statewide Long Island 1269 Upstate 1213

Number of avoidable visits Suffolk 4,102 3,116 Nassau

Data Source Office of Quality and Patient Safety, 2014 Created by Office of Health Systems Management, NYSDOH

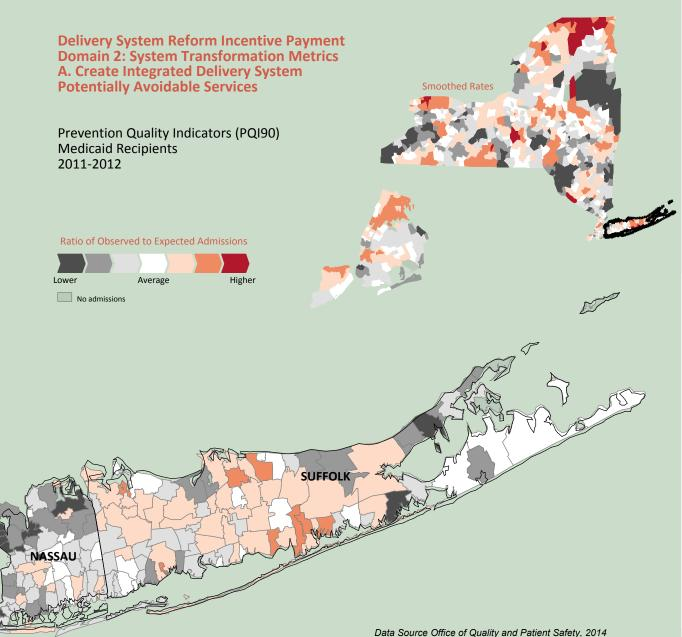
Admission Rate per 100,000 Recipients

Countywide Rates

Suffolk		2098
Nassau	1649	
Long Island	187	9
Statewide	184	8
Upstate	1783	

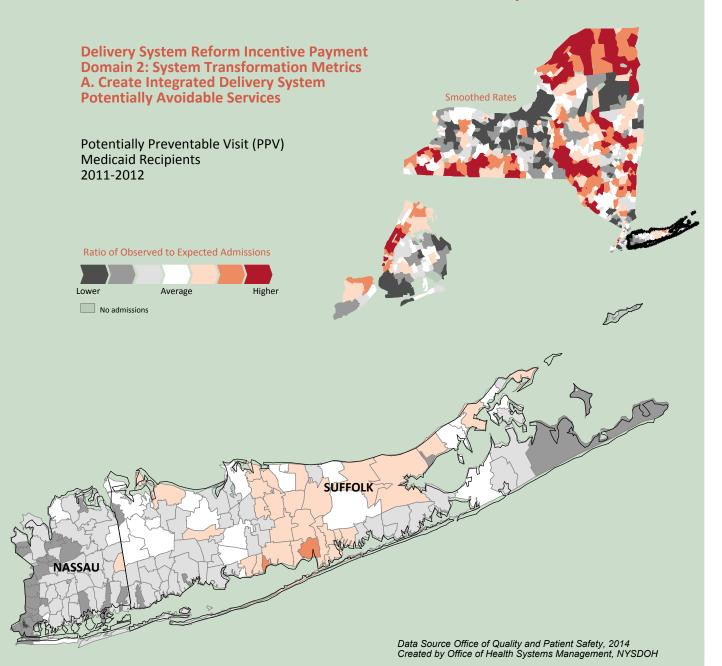
Number of avoidable visits Suffolk 6,298 4,702 Nassau

Long Island Medicaid Avoidable Hospitalizations Adult Overall Composite



Data Source Office of Quality and Patient Safety, 2014 Created by Office of Health Systems Management, NYSDOH

Long Island Medicaid Avoidable Hospitalizations **Emergency Department Visits for Ambulatory Sensitive Conditions**



Countywide Rates Suffolk 35 Nassau 28 Upstate 139 Statewide 36

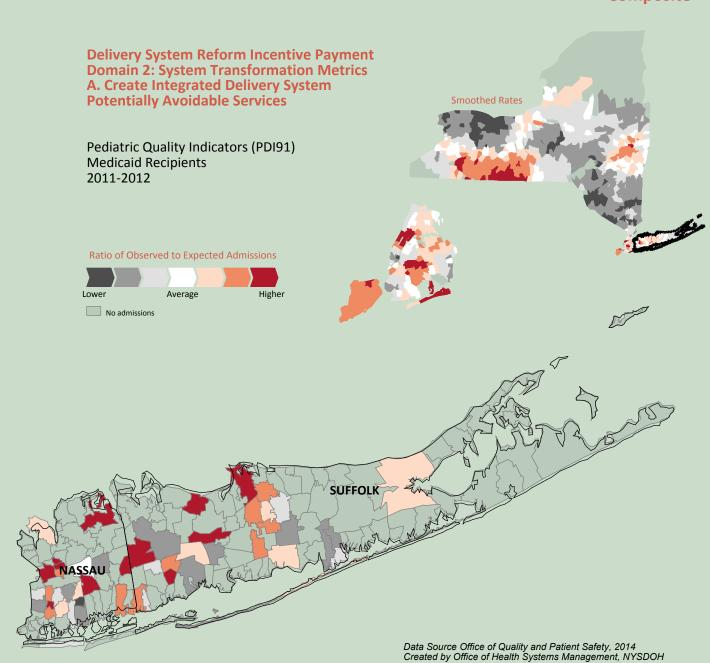
32

Visits per 100 Recipients

Number of avoidable visits Suffolk 169,584 107,487 Nassau

Long Island

Long Island Medicaid Avoidable Hospitalizations **Pediatric Acute Conditions** Composite



Countywide Rates Nassau 66 Suffolk 66 Statewide

75

66

54

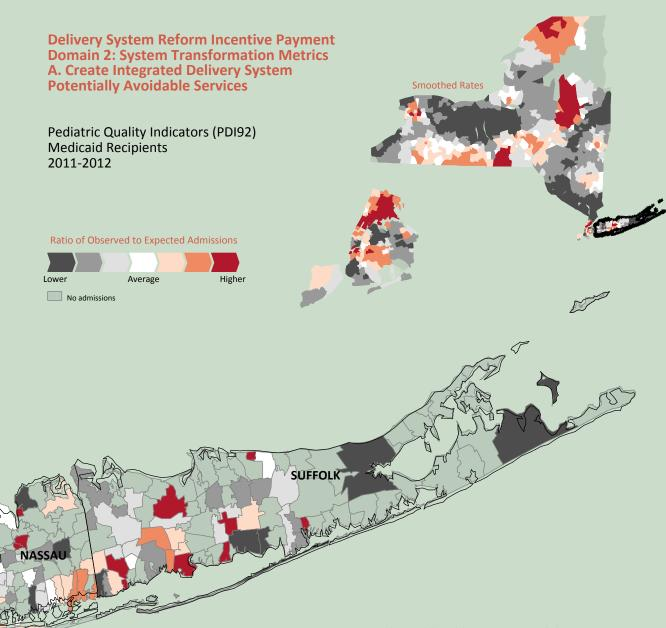
Admission Rate per 100,000 Recipients

Number of avoidable visits Suffolk 59 45 Nassau

Long Island

Upstate

Long Island Medicaid Avoidable Hospitalizations Pediatric Chronic Conditions Composite



Admission Rate per 100,000 Recipients

Countywide Rates

Suffolk		217	
Nassau	180		
Statewide			248
Long Island	:	201	
Upstate	156		

Number of avoidable visits Suffolk 192 127 Nassau

Long Island Medicaid Avoidable Hospitalizations **Pediatric Overall Conditions** Composite



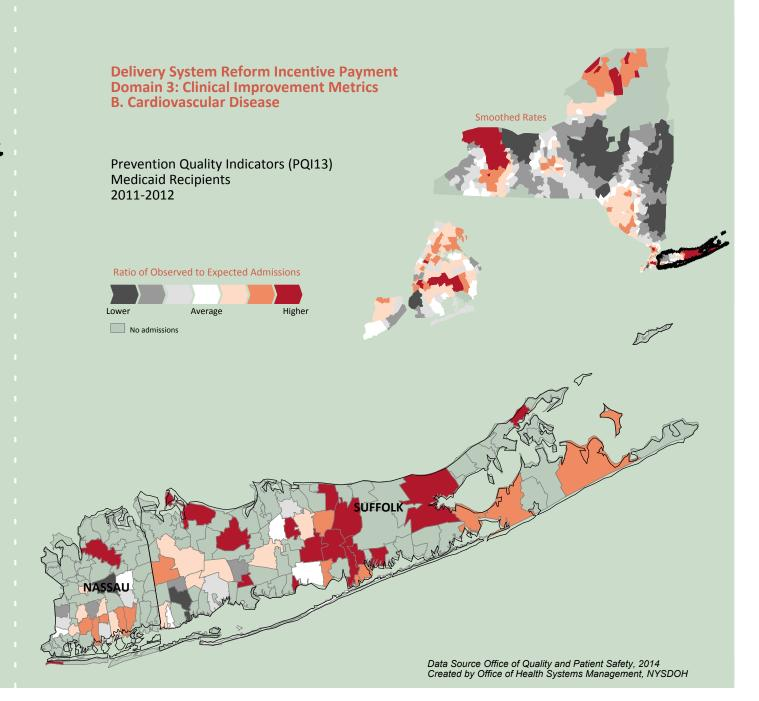
Admission Rate per 100,000 Recipients

Countywide Rates

Suffolk 283 Nassau 245 323 Statewide Long Island 266 Upstate 210

Number of avoidable visits Suffolk 251 172 Nassau

Long Island Medicaid Avoidable Hospitalizations Adult Angina Without Procedure

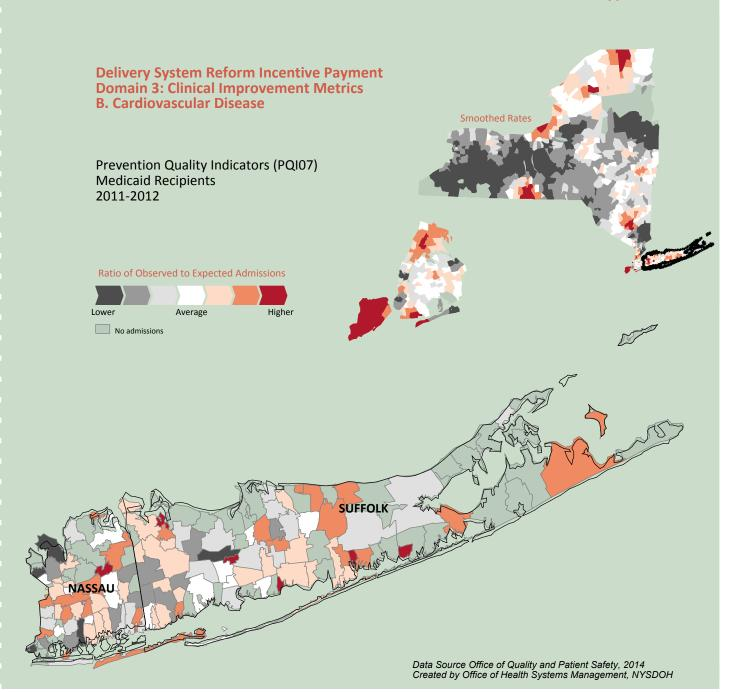


Countywide Rates Suffolk 33 Nassau 18 Statewide 27 Long Island 25 Upstate 22

Admission Rate per 100,000 Recipients

Number of avoidable visits Suffolk 91 46 Nassau

Long Island Medicaid Avoidable Hospitalizations Adult Hypertension



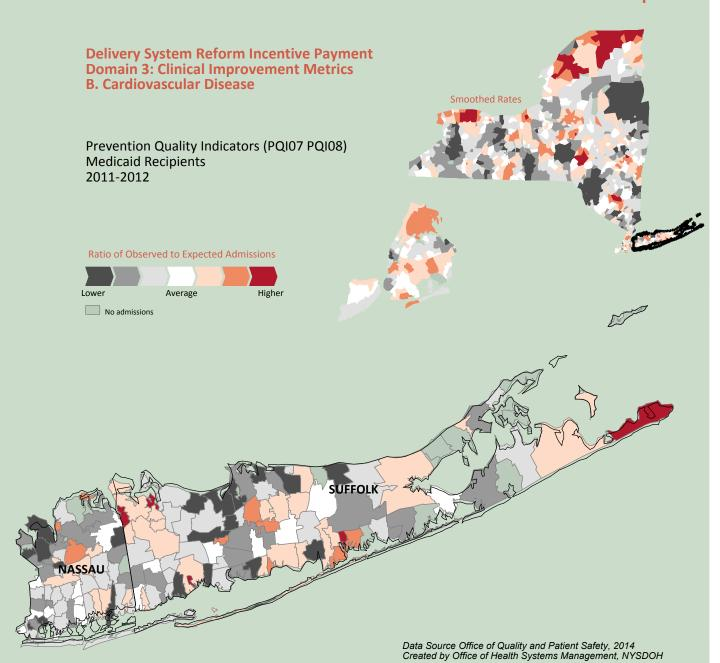
Countywide Rates

Admission Rate per 100,000 Recipients

Nassau		I I 121
Suffolk	1	103
Long Island		1 113
Statewide	:	104
Upstate	80	

Number of avoidable visits Nassau 340 Suffolk 274

Long Island Medicaid Avoidable Hospitalizations **All Adult Circulatory Conditions** Composite



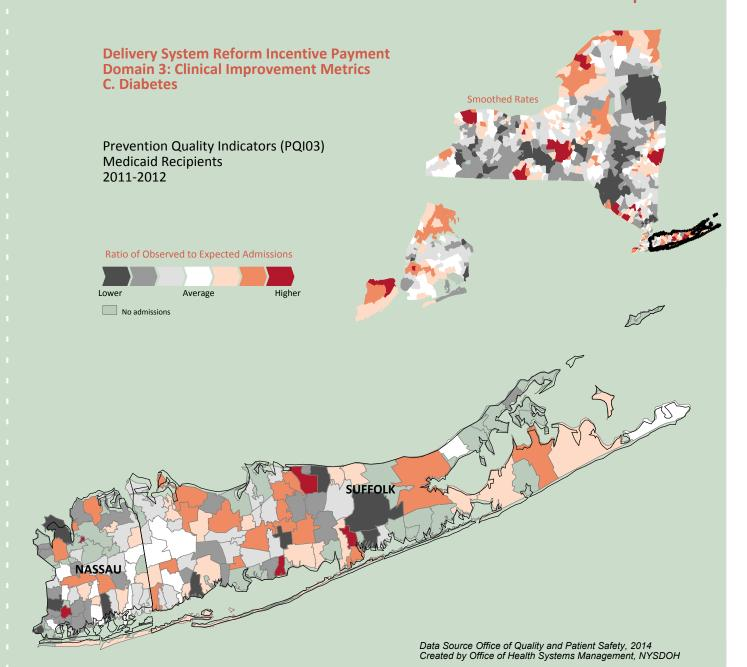
Countywide Rates

Admission Rate per 100,000 Recipients

Suffolk	405
Nassau	349 I
Statewide	422
Long Island	376
Upstate	366

Number of avoidable visits Suffolk 1,143 1,020 Nassau

Long Island Medicaid Avoidable Hospitalizations Adult Diabetes Long-term **Complications**




Countywide Rates

Admission Rate per 100,000 Recipients

Suffolk		241
Nassau	190	
Long Island	2	1 16
Statewide	203	
Upstate	182	

Number of avoidable visits Suffolk 679 517 Nassau

Long Island Medicaid Avoidable Hospitalizations All Adult Diabetes Composite



Countywide Rates Suffolk 429 Nassau 340

386

372

364

Admission Rate per 100,000 Recipients

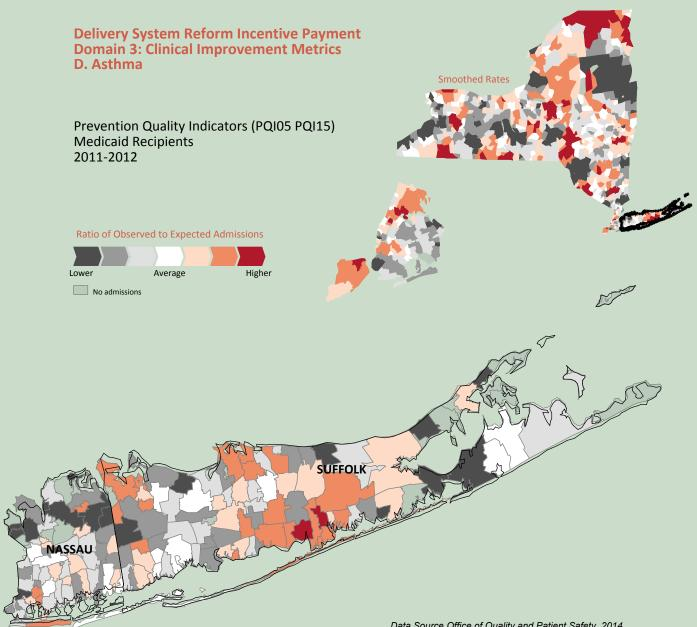
Number of avoidable visits Suffolk 1,232 910 Nassau

Long Island

Statewide

Upstate

Long Island Medicaid Avoidable Hospitalizations **All Adult Respiratory Conditions** Composite



Countywide Rates

Admission Rate per 100,000 Recipients

Suffolk 580 Nassau 428 507j Long Island 500 Statewide 481 I Upstate

Number of avoidable visits Suffolk 1,727 1,186 Nassau

Data Source Office of Quality and Patient Safety, 2014 Created by Office of Health Systems Management, NYSDOH

Long Island Medicaid Avoidable Hospitalizations Asthma in Younger Adults



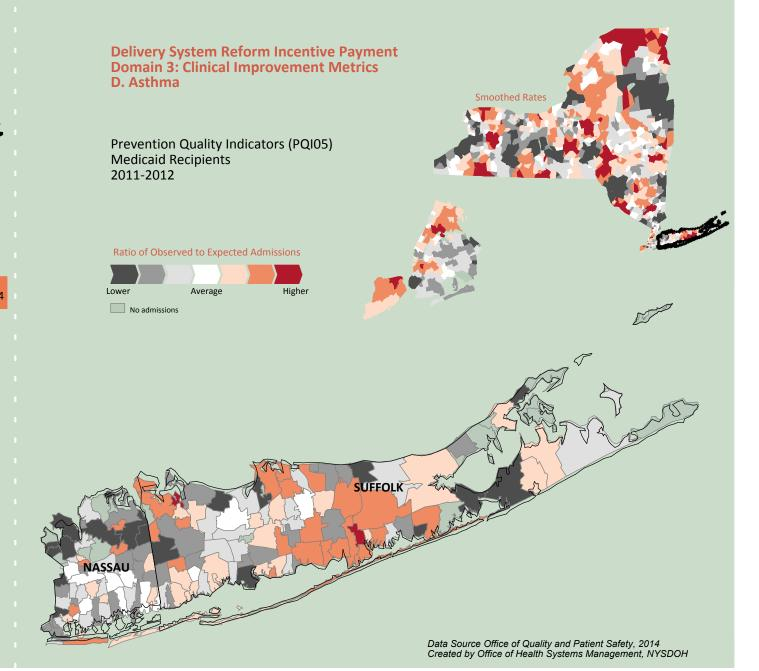
Countywide Rates

Admission Rate per 100,000 Recipients

Suffolk	12	.5
Nassau	111	
Statewide		135
Long Island	118	
Upstate	110	

Number of avoidable visits Suffolk 182 138 Nassau

Long Island Medicaid Avoidable Hospitalizations Chronic Obstructive Pulmonary **Disease and Asthma in Older Adults**



Countywide Rates

Admission Rate per 100,000 Recipients

Suffolk 974 Nassau 701 Long Island 842 814 Statewide 800 I Upstate

Number of avoidable visits Suffolk 1,545 1,048 Nassau

Long Island Medicaid Avoidable Hospitalizations Pediatric Asthma



Countywide Rates Nassau 257 Suffolk 201 319 Statewide Long Island 226

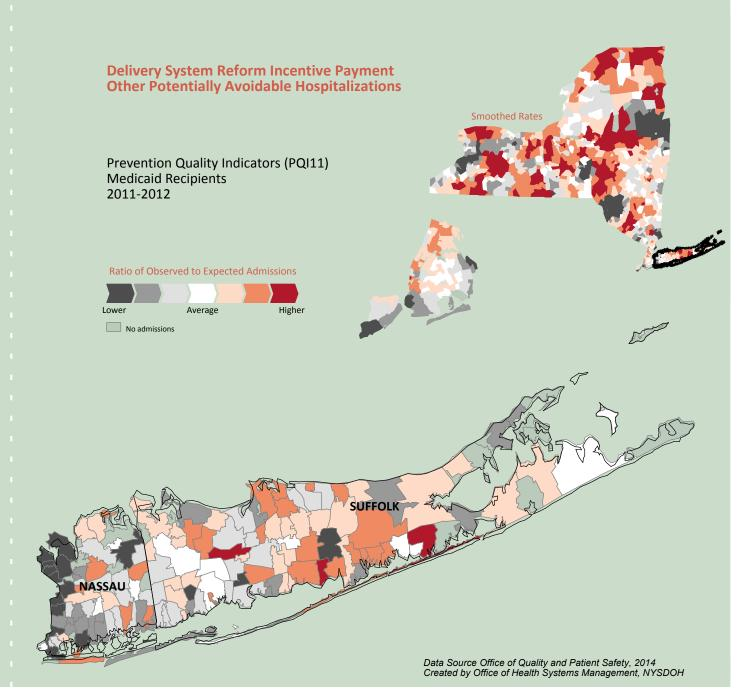
186

Admission Rate per 100,000 Recipients

Number of avoidable visits Nassau 303 Suffolk 294

Upstate

Long Island Medicaid Avoidable Hospitalizations Adult Bacterial Pneumonia



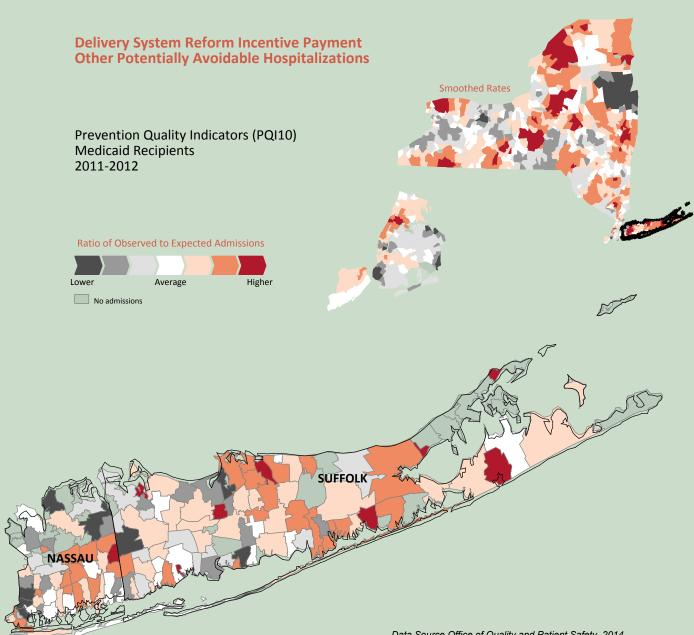
Countywide Rates

Admission Rate per 100,000 Recipients

Suffolk 305 Nassau 207 Upstate 276 Long Island 258 258^I Statewide

Number of avoidable visits Suffolk 987 608 Nassau

Long Island Medicaid Avoidable Hospitalizations Adult Dehydration



Nassau 125 Suffolk 123 Long Island 124 110 Upstate 106 Statewide

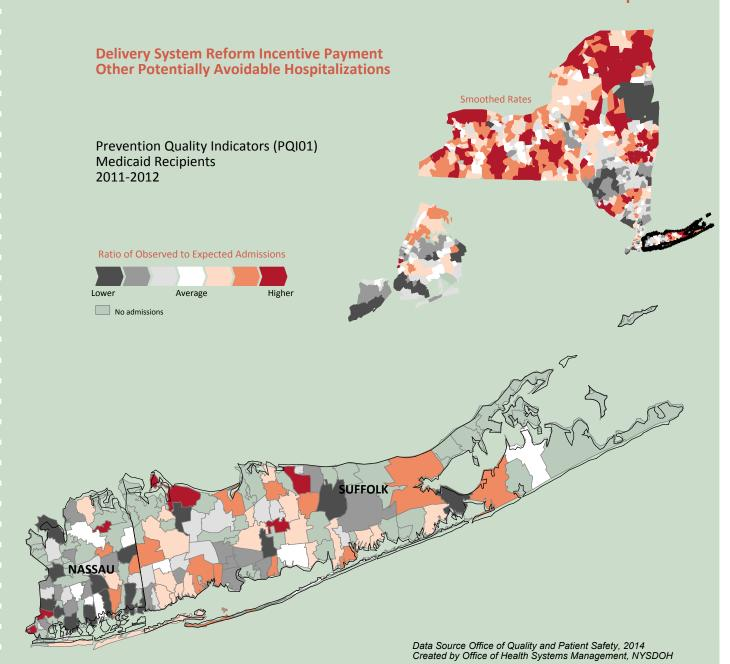
Admission Rate per 100,000 Recipients

Countywide Rates

Number of avoidable visits Suffolk 386 366 Nassau

Data Source Office of Quality and Patient Safety, 2014 Created by Office of Health Systems Management, NYSDOH

Long Island Medicaid Avoidable Hospitalizations Adult Diabetes Short-term **Complications**



Countywide Rates 120 Suffolk Nassau 80

128

113

102

Admission Rate per 100,000 Recipients

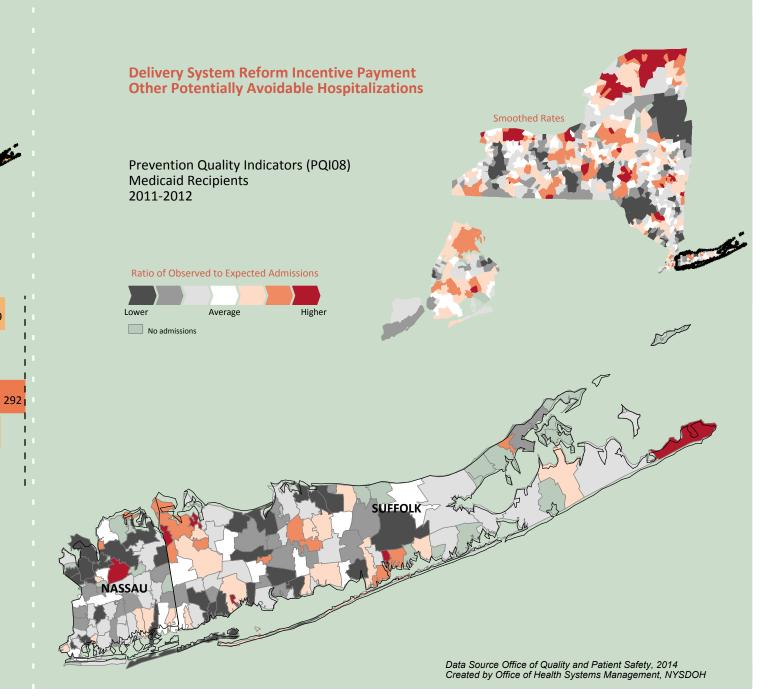
Number of avoidable visits Suffolk 363 205 Nassau

Upstate

Statewide

Long Island

Long Island Medicaid Avoidable Hospitalizations Adult Heart Failure



Countywide Rates Suffolk 269

212

264

240

Admission Rate per 100,000 Recipients

Number of avoidable visits Suffolk 778 634 Nassau

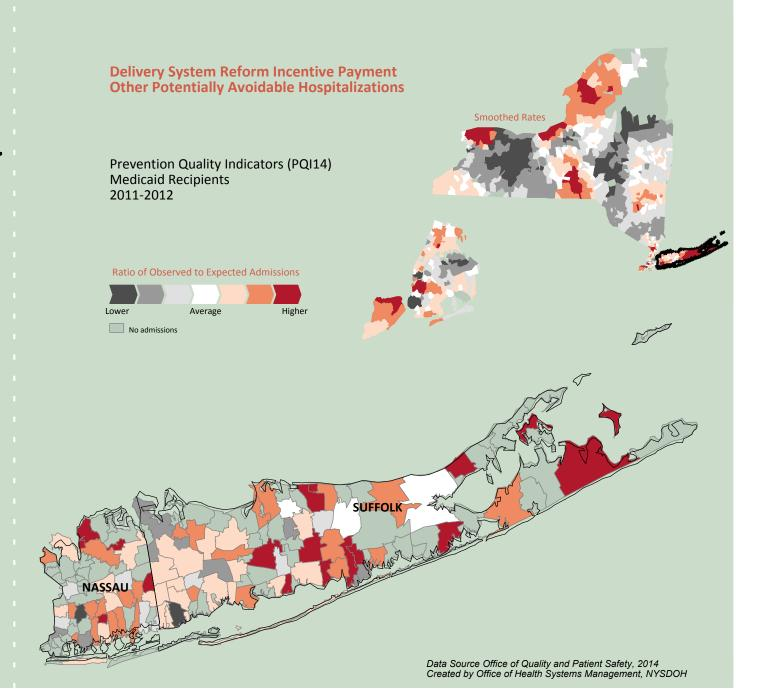
Nassau

Statewide

Upstate

Long Island

Long Island Medicaid Avoidable Hospitalizations Adult Uncontrolled Diabetes



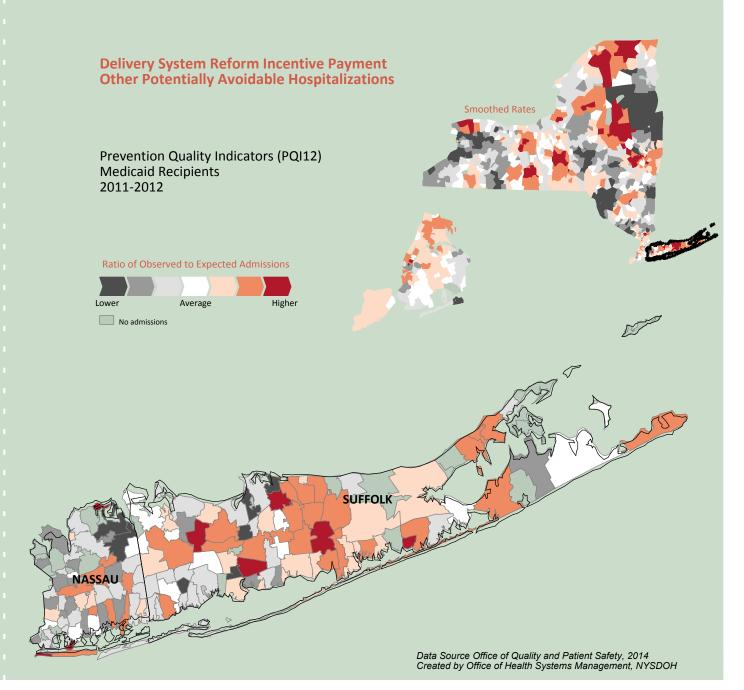
Countywide Rates

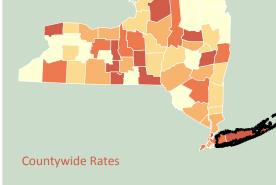
Admission Rate per 100,000 Recipients

Nassau	i.	6
Suffolk		61
	I	
Long Island	1	62
Statewide	46	
Upstate	42 I	

Number of avoidable visits Suffolk 168 167 Nassau

Long Island Medicaid Avoidable Hospitalizations Adult Urinary Tract Infection



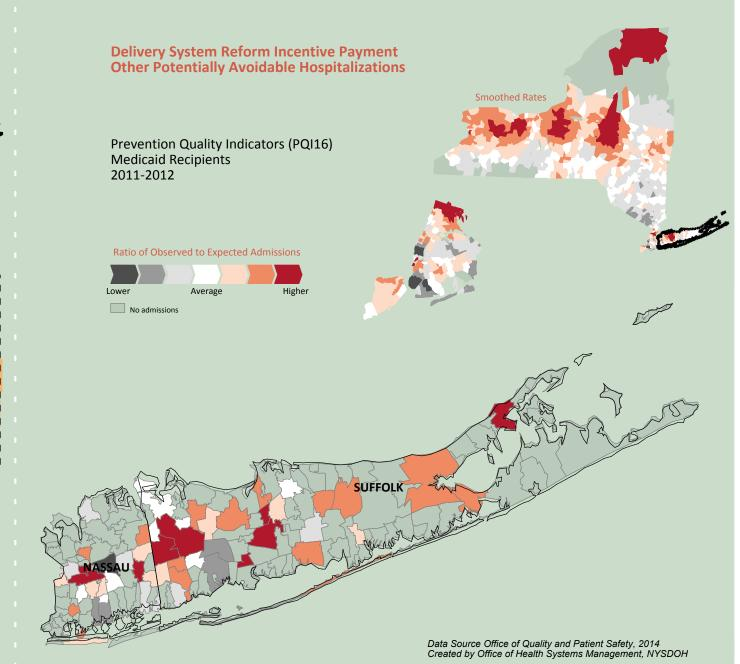


Admission Rate per 100,000 Recipients

Suffolk	i I	:	249
Nassau	197 197	,	
Long Island	1	224	
Statewide	192		
Upstate	179 I		

Number of avoidable visitsSuffolk823Nassau612

Long Island Medicaid Avoidable Hospitalizations Lower Extremity Amputation among **Adults with Diabetes**



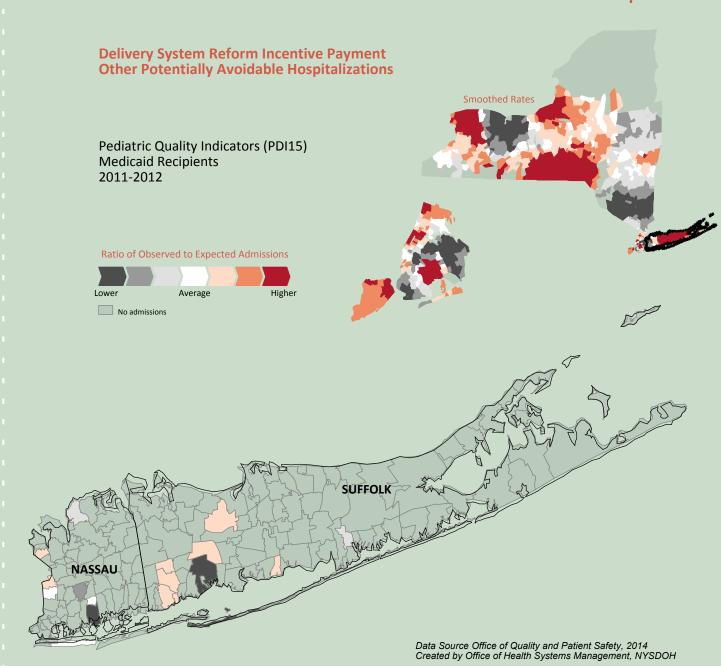
Suffolk 17 Nassau 14 Upstate 18 18 Statewide Long Island 16

Admission Rate per 100,000 Recipients

Countywide Rates

Number of avoidable visits Suffolk 49 40 Nassau

Long Island Medicaid Avoidable Hospitalizations Pediatric Diabetes Short-term **Complications**



Countywide Rates Suffolk 53 Nassau 19

> 39 τ.

33

31 I

Admission Rate per 100,000 Recipients

Number of avoidable visits Suffolk 44 12 Nassau

Long Island

Statewide

Upstate

Long Island Medicaid Avoidable Hospitalizations Pediatric Gastroenteritis



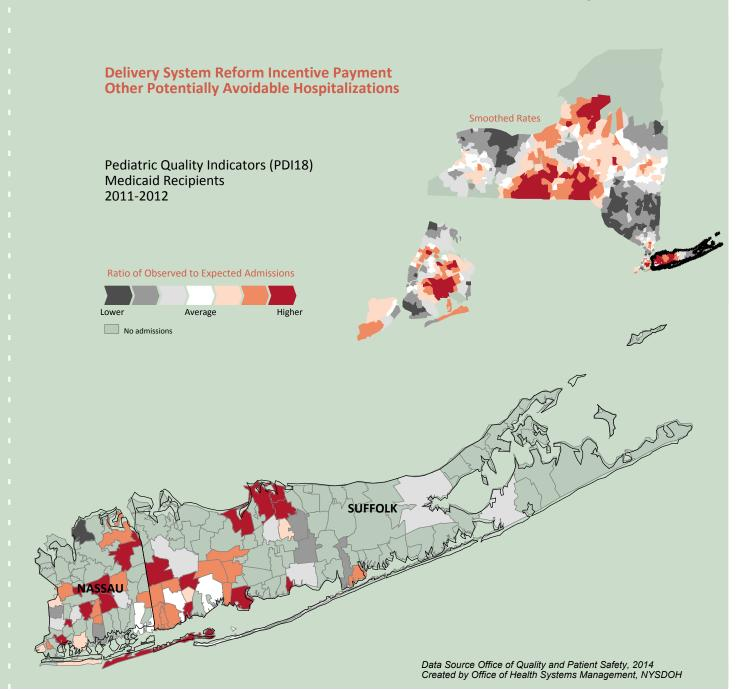
Countywide Rates Nassau 121

Admission Rate per 100,000 Recipients

Suffolk 99 Statewide 120 Long Island 108 Upstate 94

Number of avoidable visits Suffolk 190 176 Nassau

Long Island Medicaid Avoidable Hospitalizations Pediatric Urinary Tract Infection



Countywide Rates

Admission Rate per 100,000 Recipients

Nassau Suffolk 69 Long Island 77 52 Statewide 49 I Upstate

86

Number of avoidable visits Suffolk 137 126 Nassau