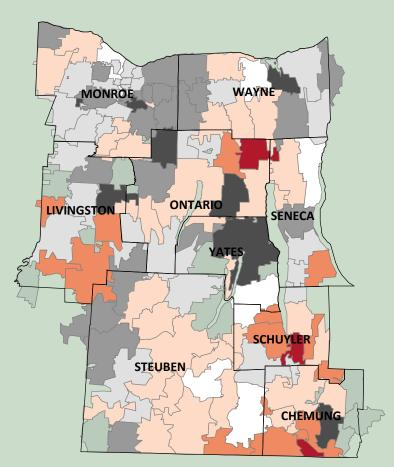


Countywide R	lates					
Schuyler		i				114
Chemung		l I		8	359	
Seneca		ļ	661			
Ontario		6 	14			
Wayne		58i	7			
Steuben		571				
Livingston		554				
Monroe	447	I				
Yates 290		' 				
		!				
Upstate		566				
Statewide		555i				
Finger Lakes		533 ^I				

Number of avoidable visits

Monroe	974	Wayne	141
Chemung	276	Livingston	80
Steuben	181	Schuyler	74
Ontario	156	Seneca	54
		Yates	22

Finger Lakes Medicaid Avoidable Hospitalizations Adult Acute Conditions Composite





Delivery System Reform Incentive Payment Domain 2: System Transformation Metrics A. Create Integrated Delivery System **Potentially Avoidable Services**

Prevention Quality Indicators (PQI91) **Medicaid Recipients** 2011-2012

1586

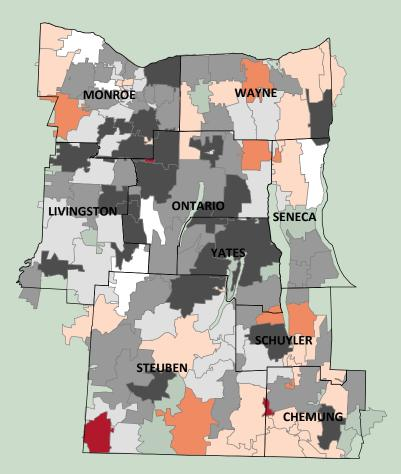
Countywide Rates

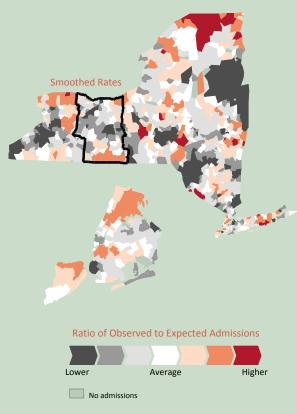
Countywide Rates					
Chemung					l I
Seneca				135	i9
Steuben			1	312	
Wayne			123	34	l I
Schuyler			122	7	
Monroe			1154		'
Ontario		984			
Livingston	849				
Yates 256					'
Statewide			1	294	
Upstate			121	3	
Finger Lakes			1173		

Number of avoidable visits

Number	or avoluab	ic visits	
Monroe	2,585	Ontario	191
Chemung	406	Livingston	91
Steuben	305	Seneca	82
Wayne	233	Schuyler	59
		Vates	1/

Finger Lakes Medicaid Avoidable Hospitalizations Adult Chronic Conditions Composite





Delivery System Reform Incentive Payment Domain 2: System Transformation Metrics A. Create Integrated Delivery System Potentially Avoidable Services

Prevention Quality Indicators (PQI92) Medicaid Recipients 2011-2012

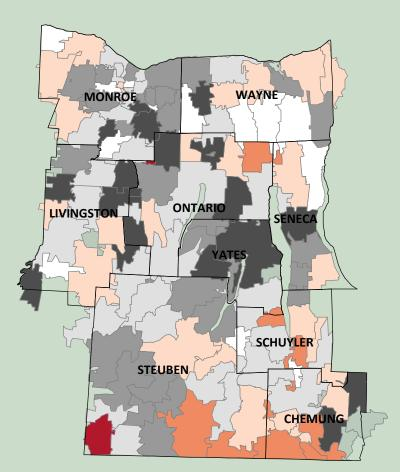
Countywide Rates

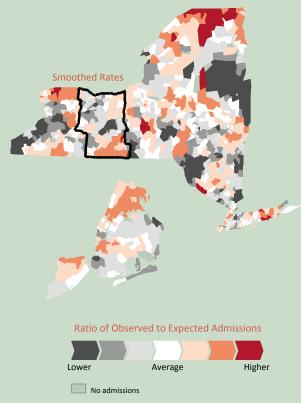
Countywide Rates					
Schuyler				l I	
Chemung				I I	
Seneca			20	1 137	
Steuben		1	1885) }	
Wayne		18	331		
Ontario	16	36		 	
Monroe	160	02]]	
Livingston	1445			 	
Yates 592				I I	
Statewide		1	848		
Upstate		17	83	I I	
Finger Lakes	1	70	8	!	

Number of avoidable visits

TAGITIDE	OI GVOIGGD	ic visits	
Monroe	3,559	Ontario	347
Chemung	682	Livingston	171
Steuben	486	Seneca	136
Wayne	374	Schuyler	133
		Yates	36

Finger Lakes Medicaid Avoidable Hospitalizations Adult Overall Composite



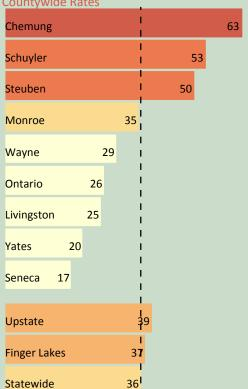


Delivery System Reform Incentive Payment Domain 2: System Transformation Metrics A. Create Integrated Delivery System Potentially Avoidable Services

Prevention Quality Indicators (PQI90) Medicaid Recipients 2011-2012

Visits per 100 Recipients

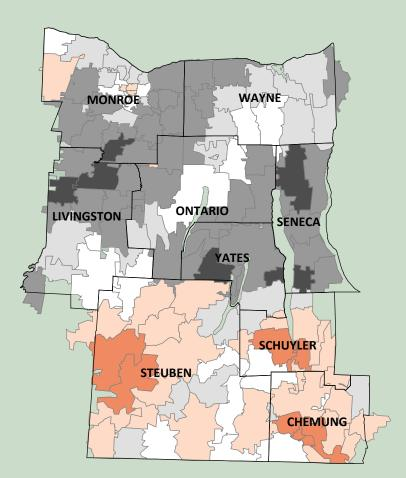
Countywide Rates

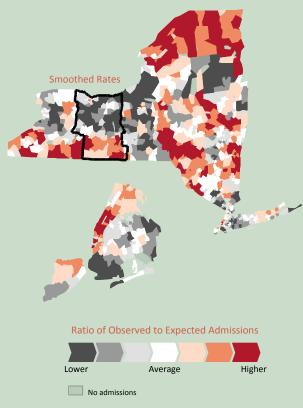


Number of avoidable visits

Monroe	130,672	Ontario	9,701
Chemung	30,056	Livingston	5,423
Steuben	22,005	Schuyler	4,710
Wayne	10,616	Seneca	2,144
		Yates	2 044


Finger Lakes
Medicaid Avoidable Hospitalizations
Emergency Department Visits for **Ambulatory Sensitive Conditions**





Delivery System Reform Incentive Payment Domain 2: System Transformation Metrics A. Create Integrated Delivery System **Potentially Avoidable Services**

Potentially Preventable Visit (PPV) **Medicaid Recipients** 2011-2012

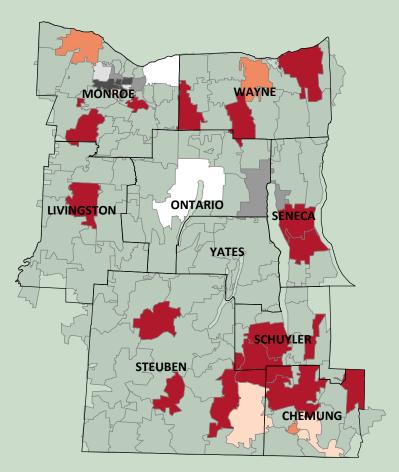


Number of avoidable visits

Finger Lakes 50

Trainber 6	i avolaab	ic visits	
Monroe	23	Schuyler	3
Chemung	9	Ontario	2
Wayne	6	Seneca	2
Steuben	4	Livingston	1

Finger Lakes
Medicaid Avoidable Hospitalizations **Pediatric Acute Conditions Composite**





Delivery System Reform Incentive Payment Domain 2: System Transformation Metrics A. Create Integrated Delivery System **Potentially Avoidable Services**

Pediatric Quality Indicators (PDI91) **Medicaid Recipients** 2011-2012

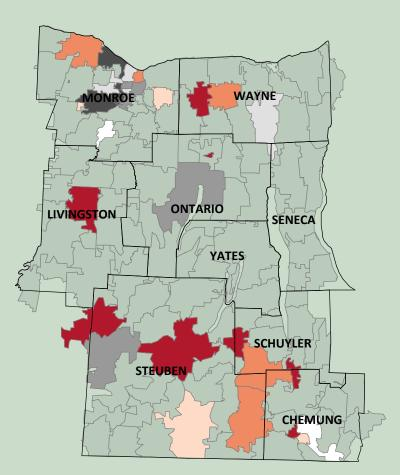
Countywide Rates

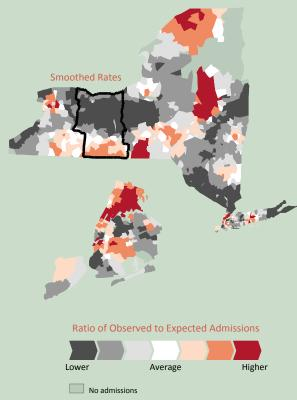
Steuben		1 127: 1
Chemung		1 269
Schuyler		1 269
Monroe 111		
Livingston 96		
Wayne 94		; ;
Ontario 43		
Statewide		248 j
Upstate	156	
Finger Lakes 121		1 1

Number of avoidable visits

	0. 0.0.0.0.0		
Monroe	92	Ontario	2
Chemung	17	Livingston	2
Steuben	11	Schuyler	2
Wayne	4		

Finger Lakes
Medicaid Avoidable Hospitalizations
Pediatric Chronic Conditions Composite

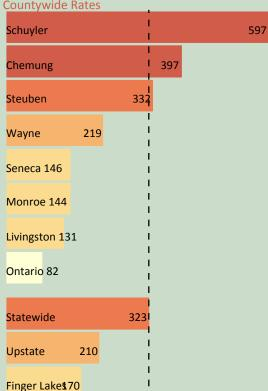




Delivery System Reform Incentive Payment Domain 2: System Transformation Metrics A. Create Integrated Delivery System **Potentially Avoidable Services**

Pediatric Quality Indicators (PDI92) **Medicaid Recipients** 2011-2012

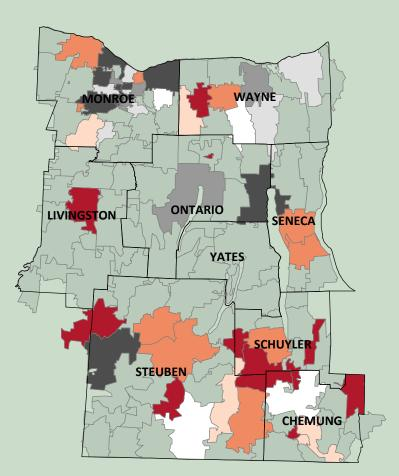


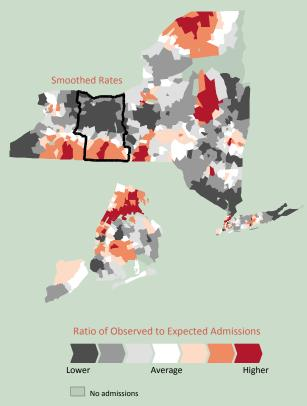


Number of avoidable visits

Monroe	115	Schuyler	5
Chemung	26	Ontario	4
Steuben	15	Livingston	3
Wayne	10	Seneca	2

Finger Lakes Medicaid Avoidable Hospitalizations **Pediatric Overall Conditions** Composite





Delivery System Reform Incentive Payment Domain 2: System Transformation Metrics A. Create Integrated Delivery System **Potentially Avoidable Services**

Pediatric Quality Indicators (PDI90) **Medicaid Recipients** 2011-2012

Countywide Rates

Schuyler 25

Ontario 22

Seneca 20

Steuben 19

Monroe 7

Chemung 5

Statewide 27

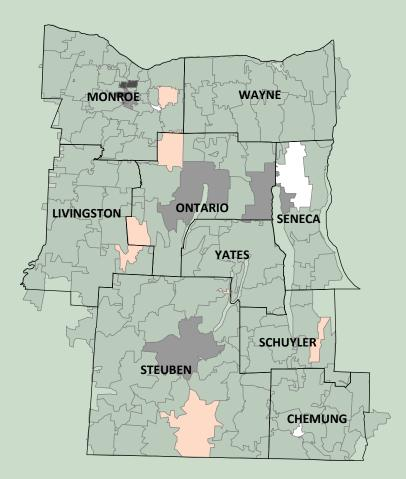
Upstate 22

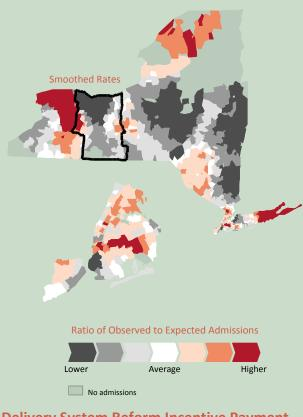
Finger Lakes 8

Number of avoidable visits

Nullibel 0	avoluab	ic visits	
Monroe	15	Chemung	1
Steuben	4	Seneca	1
Ontario	4	Schuyler	1

Finger Lakes Medicaid Avoidable Hospitalizations Adult Angina Without Procedure





Delivery System Reform Incentive Payment Domain 3: Clinical Improvement Metrics B. Cardiovascular Disease

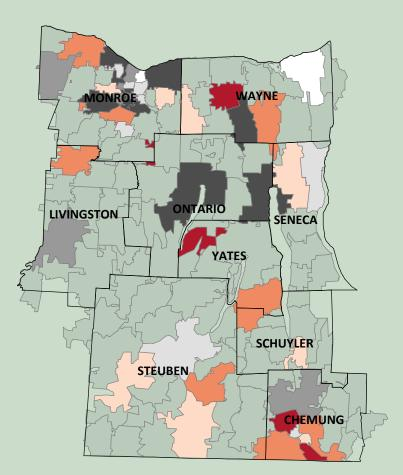
Prevention Quality Indicators (PQI13) Medicaid Recipients 2011-2012

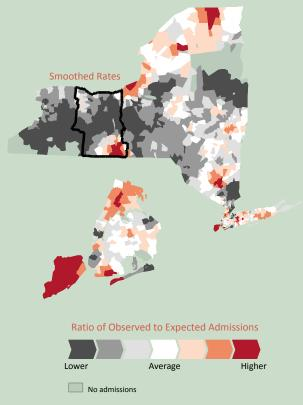
Countywide Ra	ites		
Chemung			
Yates			106
Seneca	7	' 3	
Wayne	65		I I
Monroe	63		
Steuben 38			
Schuyler 30			i I
Livingston 27			
Ontario 21			, ,
Statewide			104
Upstate		80	1
Finger Lakes	65		ı

Number of avoidable visits

Nullibel	oi avoidab	IC VISILS	
Monroe	134	Yates	4
Chemung	30	Ontario	3
Wayne	9	Seneca	3
Steuben	6	Livingston	2
		Schuyler	1

Finger Lakes Medicaid Avoidable Hospitalizations Adult Hypertension





Delivery System Reform Incentive Payment Domain 3: Clinical Improvement Metrics B. Cardiovascular Disease

Prevention Quality Indicators (PQI07) **Medicaid Recipients** 2011-2012

Countywide Rate

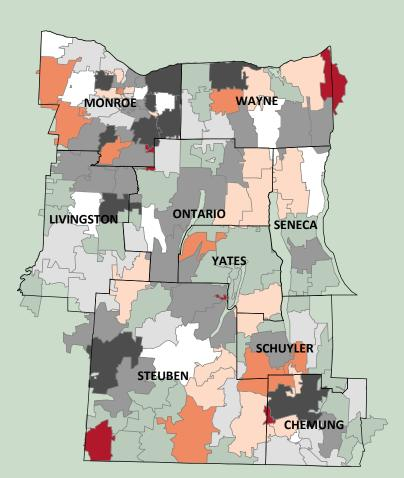
Countywide R	ates	
Schuyler		428
Seneca		1 428
Monroe	3	396 I
Steuben	371	i
Chemung	350	1
Wayne	341	
Ontario	314	i
Livingston	277	
Yates 136		

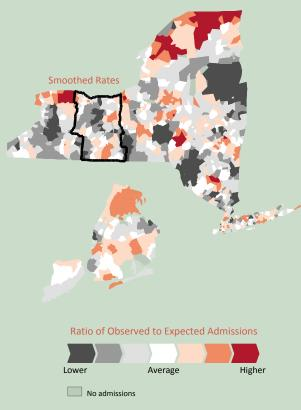
Statewide		422
Finger Lakes	377	
Upstate	366	

Number of avoidable visits

Monroe	856	Ontario	55
Chemung	82	Livingston	26
Steuben	77	Seneca	22
Wayne	58	Schuyler	18
		Yates	7

Finger Lakes
Medicaid Avoidable Hospitalizations
All Adult Circulatory Conditions Composite





Delivery System Reform Incentive Payment Domain 3: Clinical Improvement Metrics B. Cardiovascular Disease

Prevention Quality Indicators (PQI07 PQI08) **Medicaid Recipients** 2011-2012

Data Source Office of Quality and Patient Safety, 2014 Created by Office of Health Systems Management, NYSDOH

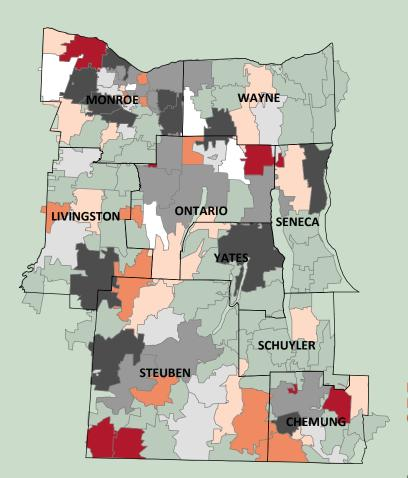
Countywide Rates

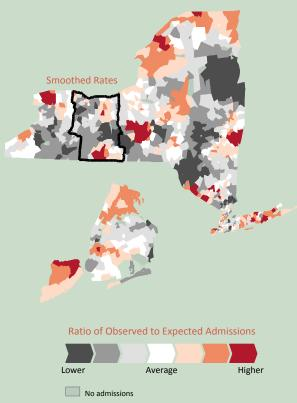
Countywide Kat	.03		
Chemung			208
Steuben		2	1 205 ₁
Ontario		2	00
Monroe		178	i I
Wayne	148		1
Seneca	144		1
Livingston 81			1
Yates 43			1
Schuyler 24			i
Statewide		2	03
Upstate		182	1
Finger Lakes		174	i

Number of avoidable visits

or a colado		
388	Wayne	26
49	Livingston	8
43	Seneca	8
35	Yates	2
	Schuyler	1
	49 43	49 Livingston 43 Seneca 35 Yates

Finger Lakes
Medicaid Avoidable Hospitalizations Adult Diabetes Long-term **Complications**





Delivery System Reform Incentive Payment Domain 3: Clinical Improvement Metrics C. Diabetes

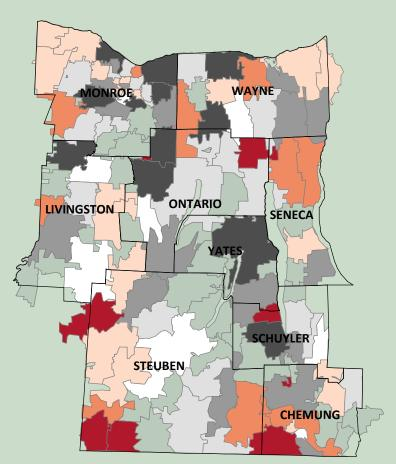
Prevention Quality Indicators (PQI03) **Medicaid Recipients** 2011-2012

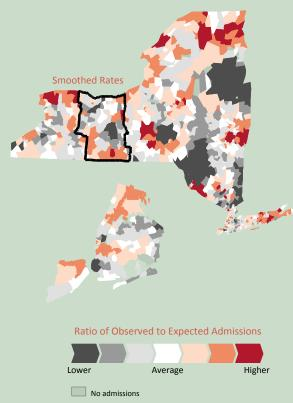
Countywide F	Rates			
Seneca				643
Chemung		l I	488	
Steuben			452	
Wayne		347		
Monroe		345 I		
Ontario		327 I		
Livingston	274	i I		
Schuyler	256			
Yates 79		, 		
Statewide		372		
Upstate		364 I		
Finger Lakes		360		

Number of avoidable visits

140111001	or a colado		
Monroe	802	Ontario	63
Chemung	125	Seneca	40
Steuben	103	Livingston	30
Wayne	66	Schuyler	12
		Yates	4

Finger Lakes Medicaid Avoidable Hospitalizations All Adult Diabetes Composite





Delivery System Reform Incentive Payment Domain 3: Clinical Improvement Metrics C. Diabetes

Prevention Quality Indicators (PQI01 PQI03 PQI16) **Medicaid Recipients** 2011-2012

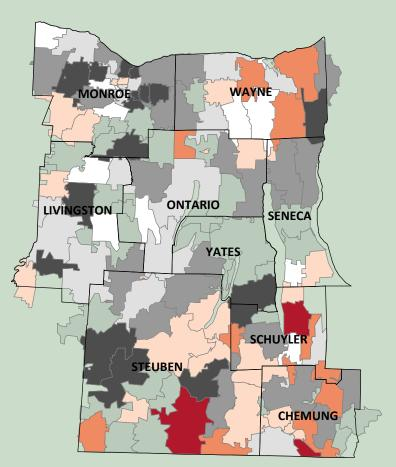
Data Source Office of Quality and Patient Safety, 2014 Created by Office of Health Systems Management, NYSDOH

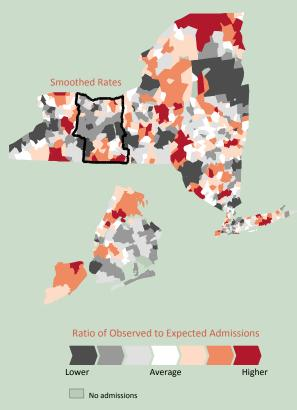
Countywide F	Rates			
Chemung				I I
Schuyler			5	1 37
Wayne			5	34
Steuben			485	- -
Monroe		414		I I
Ontario	34	5		
Seneca	305			i I
Livingston	301			1
Yates 50				
State wilde			F.0.0	
Statewide			500)
Upstate			481	1
Finger Lakes		43	7	!

Number of avoidable visits

TAGITIOCI	OI GVOIGGD	ic visits	
Monroe	927	Ontario	73
Chemung	199	Livingston	35
Steuben	125	Schuyler	29
Wayne	109	Seneca	20
		Yates	3

Finger Lakes
Medicaid Avoidable Hospitalizations **All Adult Respiratory Conditions** Composite

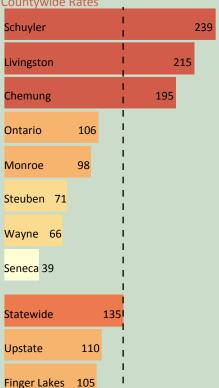




Delivery System Reform Incentive Payment Domain 3: Clinical Improvement Metrics D. Asthma

Prevention Quality Indicators (PQI05 PQI15) **Medicaid Recipients** 2011-2012

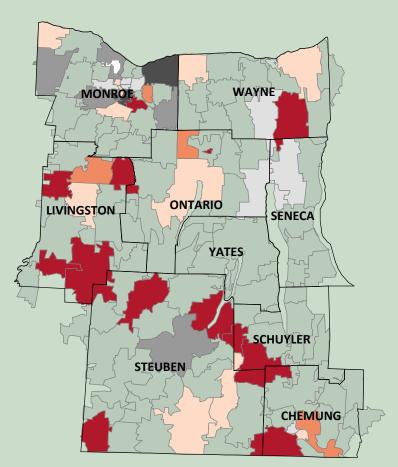


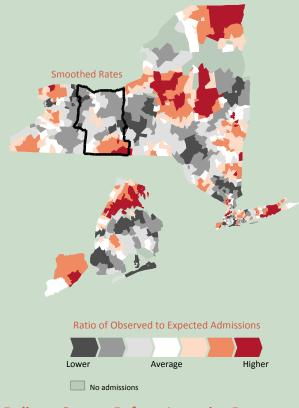


Number of avoidable visits

Nullibel	or avoluab	IC VISICS	
Monroe	116	Steuben	ϵ
Chemung	21	Wayne	5
Livingston	10	Schuyler	4
Ontario	9	Seneca	1

Finger Lakes
Medicaid Avoidable Hospitalizations
Asthma in Younger Adults





Delivery System Reform Incentive Payment Domain 3: Clinical Improvement Metrics D. Asthma

Prevention Quality Indicators (PQI15) **Medicaid Recipients** 2011-2012

1185

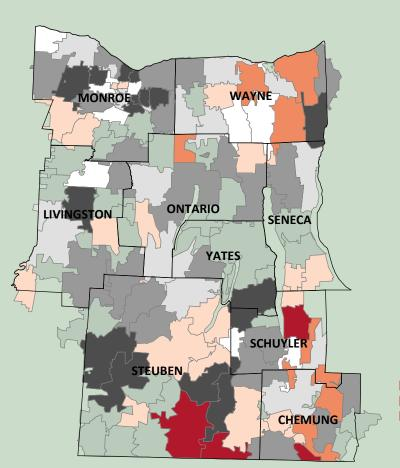
Countywide Rates

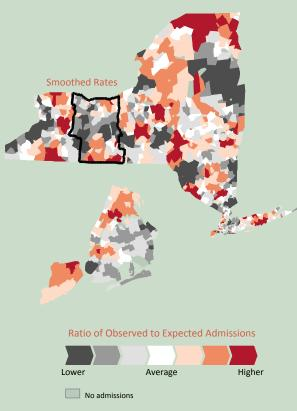
Countywide Rate	S			
Chemung				
Wayne				921
Steuben			825	
Schuyler			823	
Monroe		687	 	
Ontario	551		i	
Seneca	530		 	
Livingston 388				
Yates 90			İ	
Statewide			814	
Upstate			800	
Finger Lakes		722		

Number of avoidable visits

T T C T T T T T T T T T T T T T T T T T	or avoluab	, C V 10100	
Monroe	811	Ontario	64
Chemung	178	Livingston	25
Steuben	119	Schuyler	25
Wayne	104	Seneca	19
		Yates	3

Finger Lakes Medicaid Avoidable Hospitalizations Chronic Obstructive Pulmonary Disease and Asthma in Older Adults





Delivery System Reform Incentive Payment Domain 3: Clinical Improvement Metrics D. Asthma

Prevention Quality Indicators (PQI05) Medicaid Recipients 2011-2012

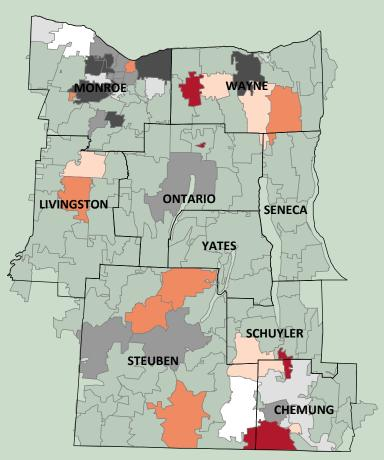
Countywide Rates

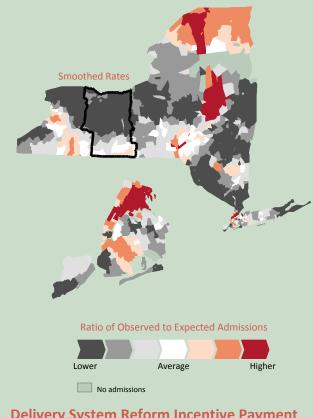
Chemung		1 322 ^l I
Steuben	211	-
Wayne 170		į
Monroe 143		i
Livingston 117		
Schuyler 113		Ì
Ontario 48		;
Statewide		319
Upstate	186	1
Finger Lakes 150		1

Number of avoidable visits

Monroe	166	Ontario	3
Chemung	28	Livingston	3
Wayne	10	Schuyler	:
Steuben	10		

Finger Lakes Medicaid Avoidable Hospitalizations Pediatric Asthma





Delivery System Reform Incentive Payment Domain 3: Clinical Improvement Metrics D. Asthma

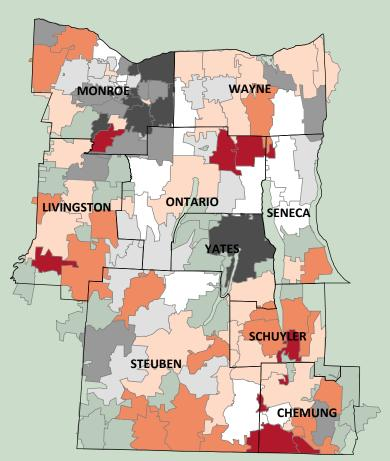
Pediatric Quality Indicators (PDI14) Medicaid Recipients 2011-2012

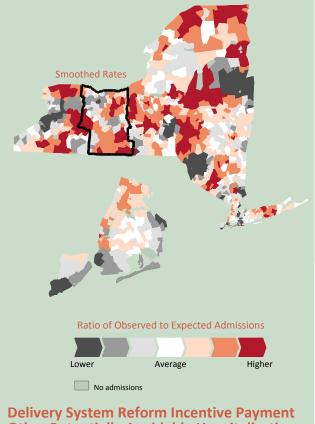
Countywide I	Rates	_			
Schuyler		 			550
Chemung		l 1		508	3
Ontario		I 35	52		
Livingston		I I 34	.7		
Wayne		I I 327			
Steuben	28	80			
Seneca	256	į			
Monroe	211	 			
Yates 144		 			
		L			
Upstate	27	7 <mark>6</mark>			
Finger Lakes	27	1 '2			
Statewide	258				

Number of avoidable visits

T T G T T T T T T T T T T T T T T T T T	or a colado		
Monroe	465	Wayne	82
Chemung	170	Livingston	52
Steuben	93	Schuyler	38
Ontario	92	Seneca	22
		Yates	11

Finger Lakes Medicaid Avoidable Hospitalizations Adult Bacterial Pneumonia

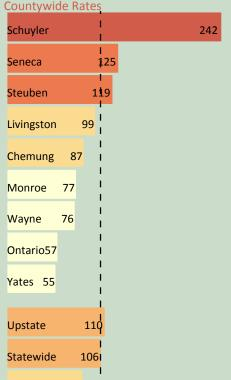




Delivery System Reform Incentive Payment Other Potentially Avoidable Hospitalizations

Prevention Quality Indicators (PQI11) **Medicaid Recipients** 2011-2012



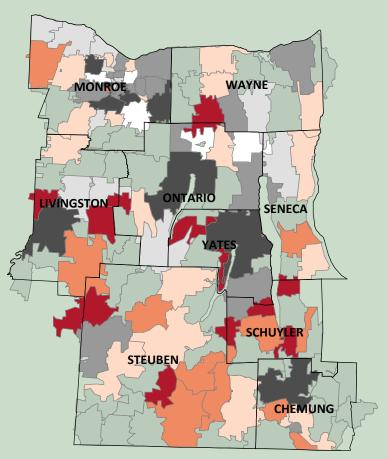


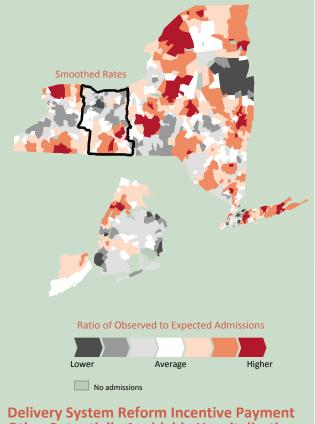
Number of avoidable visits

Finger Lakes 84

Number o	I avoluab	IC VISICS	
Monroe	172	Schuyler	15
Steuben	36	Ontario	14
Chemung	27	Livingston	14
Wayne	18	Seneca	10
		Vates	1

Finger Lakes Medicaid Avoidable Hospitalizations Adult Dehydration





Delivery System Reform Incentive Payment Other Potentially Avoidable Hospitalizations

Prevention Quality Indicators (PQI10) **Medicaid Recipients** 2011-2012



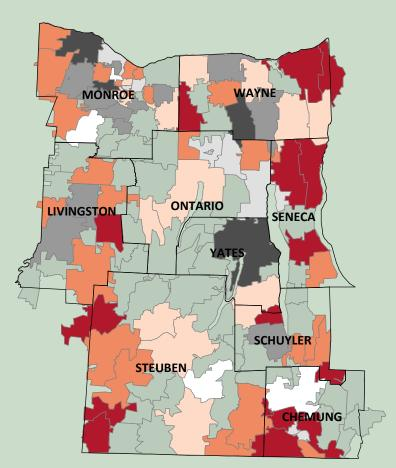
Countywide R	ates			
Seneca	l I			392
Chemung	l I	208		
Steuben		198		
Schuyler	1 1 1 158			
Livingston	1 1145			
Wayne	140			
Monroe 1	1 2 9			
Ontario 111	 			
Yates 31	! !			
Finger Lakes	144			
Upstate 1	1 2 8			

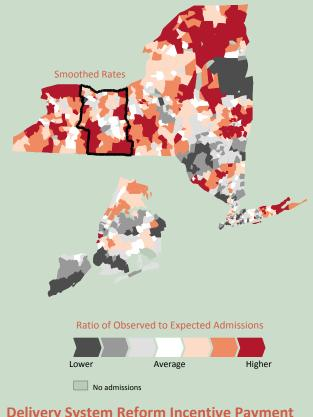
Number of avoidable visits

Statewide 113

Monroe	340	Seneca	30
Chemung	64	Ontario	26
Steuben	55	Livingston	20
Wayne	32	Schuyler	9
		Yates	2

Finger Lakes
Medicaid Avoidable Hospitalizations
Adult Diabetes Short-term **Complications**





Delivery System Reform Incentive Payment Other Potentially Avoidable Hospitalizations

Prevention Quality Indicators (PQI01) **Medicaid Recipients** 2011-2012

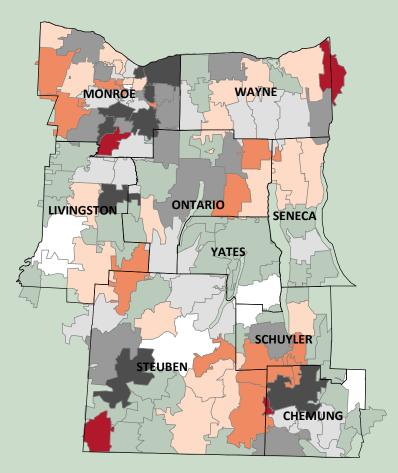
Countywide Rates

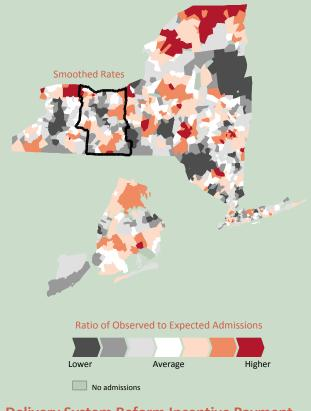
Countywide Rate	S	
Schuyler		I 352
Seneca		1 1327
Monroe		l 1325
Steuben	29	o k
Wayne	271	1
Ontario	258	i I
Livingston	239	1
Chemung	205	1
Yates 53		1 1
Finger Lakes	30	ρφ
Statewide	292	21
Upstate	264	I

Number of avoidable visits

Nullibel	oi avoidab	IC VISILS	
Monroe	707	Ontario	48
Steuben	67	Livingston	24
Chemung	51	Seneca	18
Wayne	49	Schuyler	16
		Yates	3

Finger Lakes Medicaid Avoidable Hospitalizations Adult Heart Failure

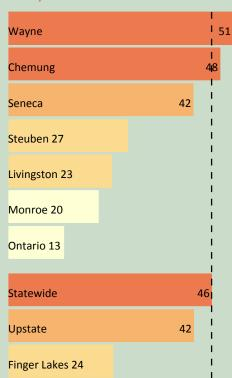




Delivery System Reform Incentive Payment Other Potentially Avoidable Hospitalizations

Prevention Quality Indicators (PQI08) Medicaid Recipients 2011-2012

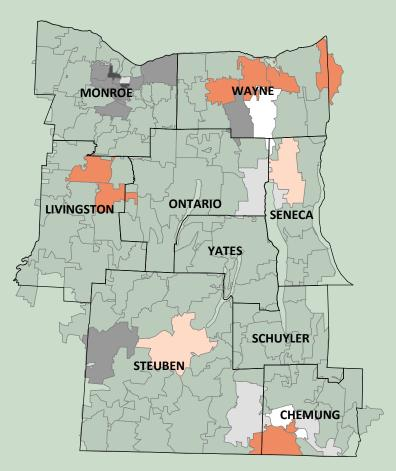
Countywide Rates

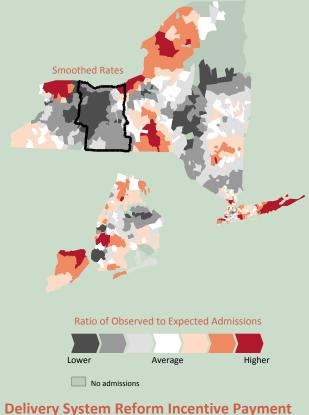


Number of avoidable visits

Trainiber of	avolado	, C 10100	
Monroe	45	Ontario	2
Chemung	10	Livingston	2
Wayne	8	Seneca	2
Stauhan	_		

Finger Lakes Medicaid Avoidable Hospitalizations Adult Uncontrolled Diabetes





Delivery System Reform Incentive Payment Other Potentially Avoidable Hospitalizations

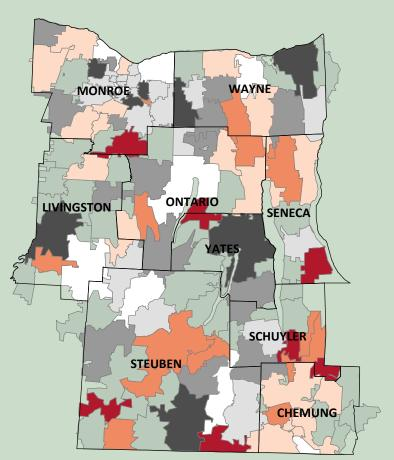
Prevention Quality Indicators (PQI14) **Medicaid Recipients** 2011-2012

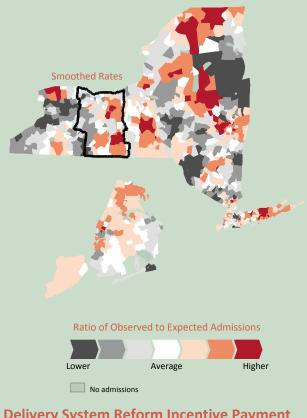
Countywide Ra	ates		
Schuyler	i		343
Seneca	- 1	285	
Chemung	i	256	
Ontario	20 ₁		
Wayne	180		
Steuben	171		
Monroe	160		
Livingston101	!		
Yates 94			
	انـــــــــــــــــــــــــــــــــــــ		
Statewide	192		
Upstate	179 I		
Finger Lakes	176		

Number of avoidable visits

TAGITIOCI	OI GVOIGGD	ic visits	
Monroe	337	Wayne	41
Chemung	79	Seneca	22
Steuben	52	Schuyler	21
Ontario	50	Livingston	14
		Yates	7

Finger Lakes
Medicaid Avoidable Hospitalizations
Adult Urinary Tract Infection





Delivery System Reform Incentive Payment Other Potentially Avoidable Hospitalizations

Prevention Quality Indicators (PQI12) **Medicaid Recipients** 2011-2012



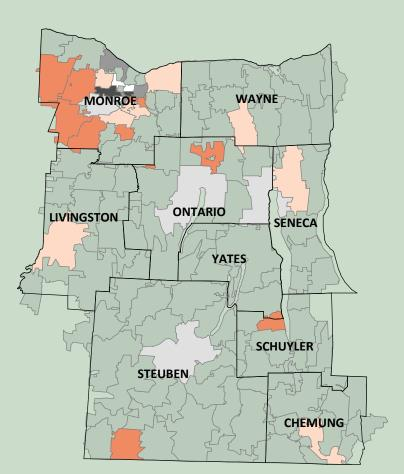
Number of avoidable visits

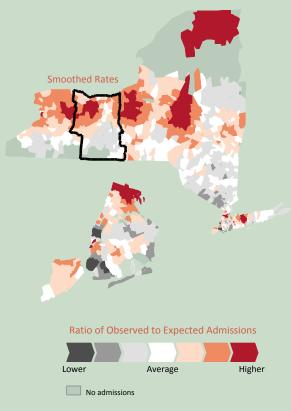
Statewide

Nullibel	or avoluab	IC VISICS	
Monroe	52	Wayne	2
Ontario	4	Schuyler	2
Chemung	3	Livingston	1
Steuhen	2	Seneca	1

18

Finger Lakes
Medicaid Avoidable Hospitalizations **Lower Extremity Amputation among Adults with Diabetes**






Delivery System Reform Incentive Payment Other Potentially Avoidable Hospitalizations

Prevention Quality Indicators (PQI16) **Medicaid Recipients** 2011-2012

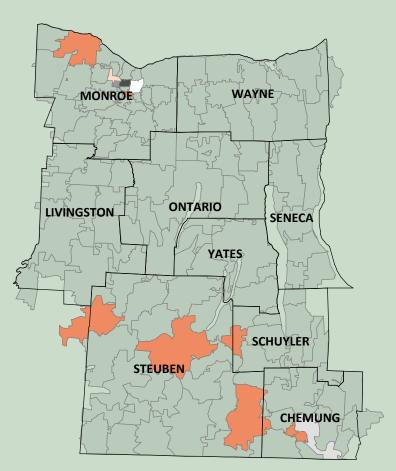
Countywide Rates

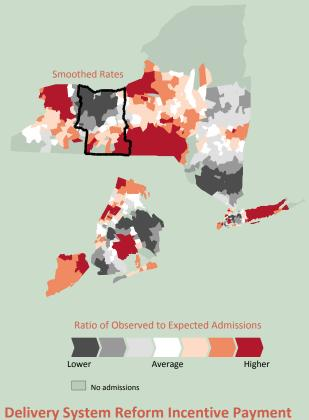


Number of avoidable visits

Monroe	9	Schuyler
Steuben	7	
hemung	6	

Finger Lakes
Medicaid Avoidable Hospitalizations
Pediatric Diabetes Short-term **Complications**

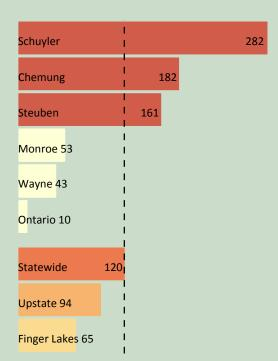




Delivery System Reform Incentive Payment Other Potentially Avoidable Hospitalizations

Pediatric Quality Indicators (PDI15) **Medicaid Recipients** 2011-2012

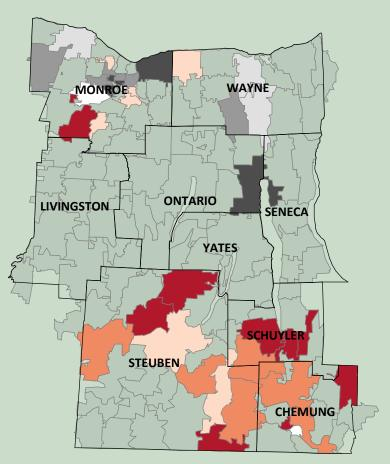
Countywide Rates

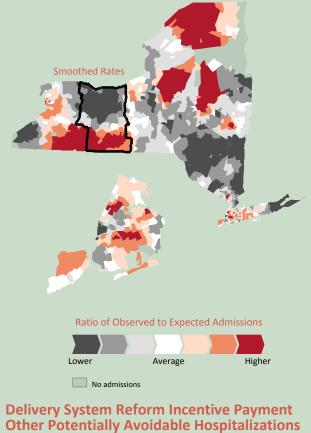


Number of avoidable visits

Monroe	58	Schuyler	5
Chemung	22	Wayne	4
Steuben	15	Ontario	1

Finger Lakes Medicaid Avoidable Hospitalizations Pediatric Gastroenteritis





Pediatric Quality Indicators (PDI16) **Medicaid Recipients** 2011-2012

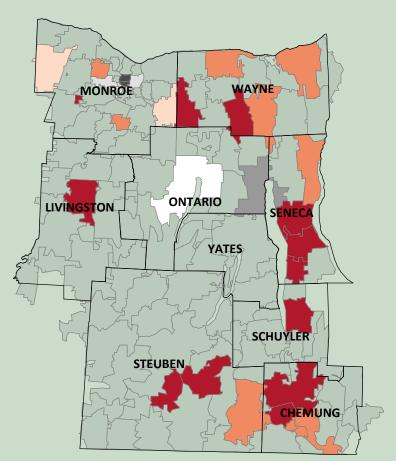


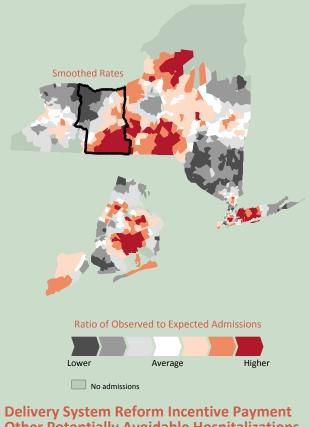


Number of avoidable visits

Monroe	24	Steuben	4
Chemung	14	Ontario	2
Wayne	7	Livingston	1
Seneca	5	Schuyler	1

Finger Lakes
Medicaid Avoidable Hospitalizations
Pediatric Urinary Tract Infection





Other Potentially Avoidable Hospitalizations

Pediatric Quality Indicators (PDI18) **Medicaid Recipients** 2011-2012