Welcome

PAOP Working Session

November 16, 2017

Welcome! Overview of Today

- Working session for PAOP this morning:
 - DSRIP Independent Evaluation School of Public Health, UAlbany
 - Mid-Point Assessment Action Plan Update Independent Assessor, PCG
 - The NYS Prevention Agenda and DSRIP Domain 4 Office of Public Health and DSRIP Team
- Public Comment forum for NYS 1115 Waiver this afternoon:
 - Focused on the overall Waiver that has allowed the implementation of several programs of the Medicaid Redesign Team (MRT), including DSRIP, Health Homes and MLTC Workforce.
 - PAOP members invited to participate as many of the MRT proposals are being implemented through DSRIP.



2018 PAOP Engagements Future Focus

- February 6-8th Statewide DSRIP Learning Symposium
 - Staten Island Hilton Garden Inn
 - PAOP Breakfast February 6th Updated CBO contracting survey results, Overview of PPS Sustainability Plans, PPS Executives invited for informal discussion
 - February 6-8th PAOP invited to attend Pre-Symposium Intensive Workshops and Learning Symposium Event. Registration and additional information available here: http://www.dsriplearning.com/Symposium/index.html
- June 19-20th PAOP Public Meeting Albany, NY
 - Overview of PPS Performance for Measurement Year 3



Progress and Performance Results along DSRIP Timeline



MY1/DY1: Performance Results Final

MY2/DY2: Performance Results Final

MY3/DY3: Performance Results Final by June 2018

DY3, Q1 Progress Report: Final

DY3, Q2 Progress Report: Preliminary (Final Dec 2017)

DY3, Q3-Q4 Progress Report: Final by June 2018



PPS earned 95% of all available funds through DY2

\$2,529,408,899 earned of \$2,640,661,327 available



PPS have distributed over \$1.1B in DSRIP funds to PPS partners through DY3, Q2

PPS have engaged over 530,000 partners in DSRIP projects through DY3, Q2

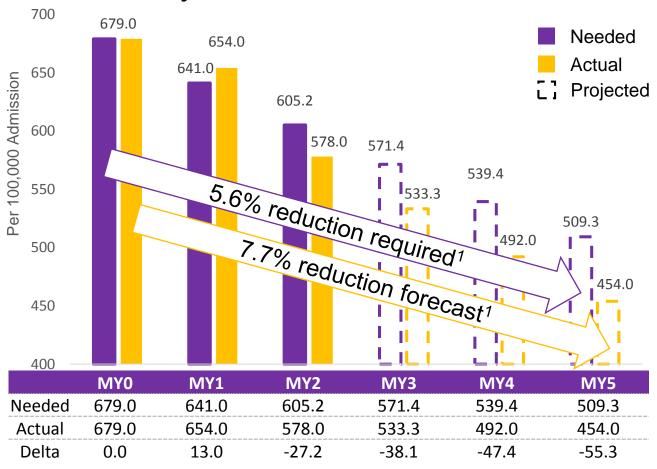
PPS have reduced Potentially Preventable Readmissions by 14.9%

PPS have reduced Potentially Preventable ER Visits by 11.8%



PPR: Current results and performance opportunity

Potentially Preventable Readmission

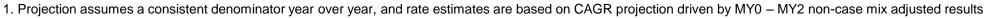


Pursuing the goal of 25% reduction ...

If all PPS maintain current reduction rates, the State **will achieve** a 33.14% reduction over baseline (454.0 per 100,000 members)

MY2 Rates	PPS
-30% to -20%	NYU Lutheran (-29.98%)
-19% to -10%	CCB, CPWNY, Refuah, MCC, SIPPS
-9 to -5%	NCI, Mount Sinai, One City, Bronx Partners, Nassau Queens, Suffolk CC, NYPQ
-4% to 0%	BHA, ACP, CNYCC, NY Presby, FLPPS, WMC, Montefiore, Care Compass, Alliance
1% +	AHI, Leatherstocking, BHNNY

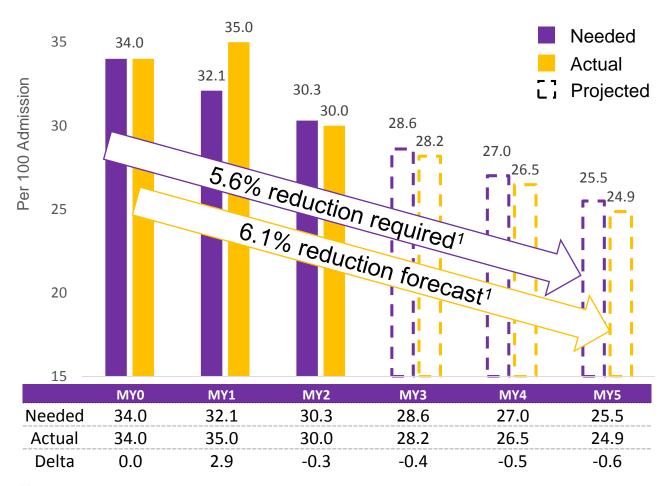
Notes:





PPV: Current results and performance opportunity

Potentially Preventable Emergency Room Visits

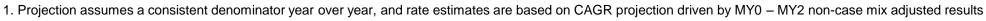


Pursuing the goal of 25% reduction ...

If all PPS maintain current rates, the State will achieve a 26.9% reduction over baseline (24.9 per 100 admission).

MY2 Rates	PPS
-20% to -10%	Refuah (-18.52%), CCB, AHI, Suffolk CC
-9% to -5%	WMC, SIPPS, Care Compass, NYPQ, CNYCC, Leatherstocking, FLPPS, Nassau Queens, NYU Lutheran, Montefiore, One City, Alliance
-4% to 0%	Mount Sinai, ACP, CPWNY, NY Presby, BHNNY, Bronx Partners, NCI
1% +	BHA, MCC

Notes





PPS have successfully met all project requirements for 31 projects through DY2

95% of DY2 project requirements successfully implemented

PPS were scheduled to complete an additional 20 projects by DY3, Q2

What's Trending Among PPS?

Deeper Collaboration with Local Partners

- Local hubs or groupings of partners for performance, sustained work and impact
- Performance-based contracting

Cross Collaboration Across Sectors

- ED Diversion/Crisis Stabilization
- Social Determinants
- Domain 4

VBP Readiness

- State VBP Bootcamps
- PPS VBP needs assessment and trainings for PCPs, BH and CBOs
- Many PPS providing resources for capacity-building and VBP readiness



THANK YOU!

