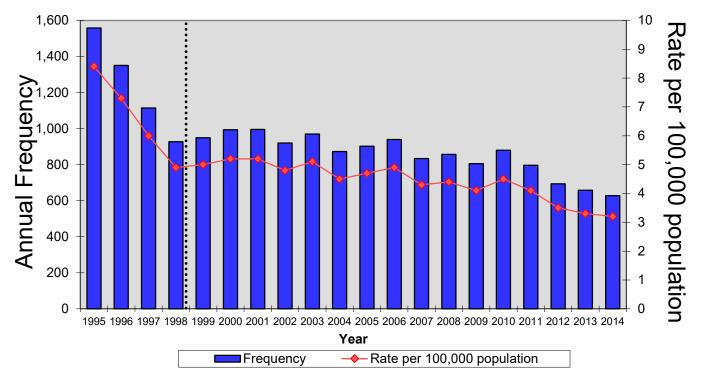


Violence Prevention Data

PHHPC Public Health Committee October 18, 2019

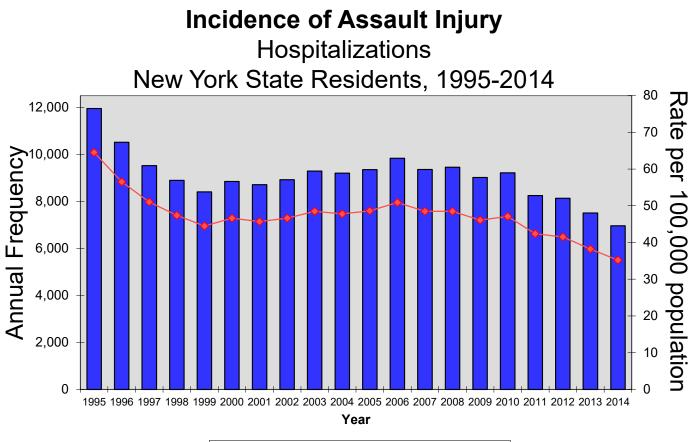
Michael Bauer, MS Director, Bureau of Occupational Health and Injury Prevention Center for Environmental Health

Incidence of Homicide New York State Residents, 1995-2014



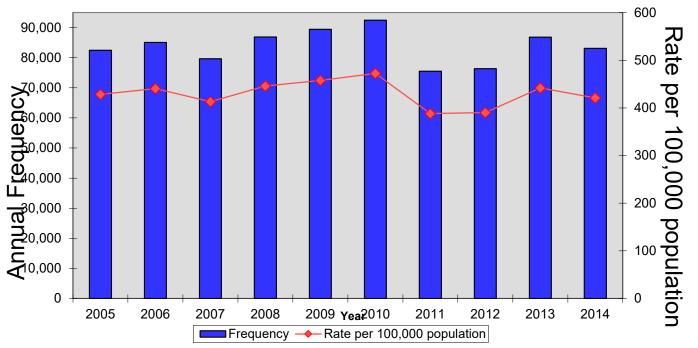
*In 1999 the United States began using the World Health Organization's revised International Classification of Diseases coding book (ICD 10) for mortality data. Differences seen between data coded using the 9th revision (ICD 9) and ICD 10 may be due to coding changes and not actual differences in injury causes.

New York State Department of Health Bureau of Occupational Health & Injury Prevention Vital Statistic Death File



Frequency --- Rate per 100,000 population

Incidence of Assault Injury Emergency Department[†] (ED) Visits New York State Residents, 2005-2014



[†]The incidence of ED visits does not include patients who were subsequently admitted into the hospital.

New York State Department of Health Bureau of Occupational Health & Injury Prevention SPARCS Data

Firearm Injuries and Deaths

United States

- Over 38,658 deaths annually (12.0 per 100,000 total population)¹
 - 22,938 suicides (7.1 per 100,000 total population)
 - 14,415 homicides (4.5 per 100,000 total population)
- An annual societal cost firearm injuries and deaths is over \$45 billion¹

1. Centers for Disease Control and Prevention (CDC). Web-based Injury Statistics Query and Reporting System (WISQARS) [Online]. (2016) National Center for Injury Prevention and Control, CDC (producer). Available from: <u>https://wisqars.cdc.gov:8443/costT/</u>



Firearm Injuries and Deaths

New York State

- 1,433 emergency department (ED) visits in 2016
- 1,181 hospitalizations in 2016
- 852 deaths in 2016
- \$88.7 million in hospital (ED visits and hospitalizations) charges in 2016
- Third lowest death rate nationally (4.4 per 100,000 total population)²



October 21, 2019

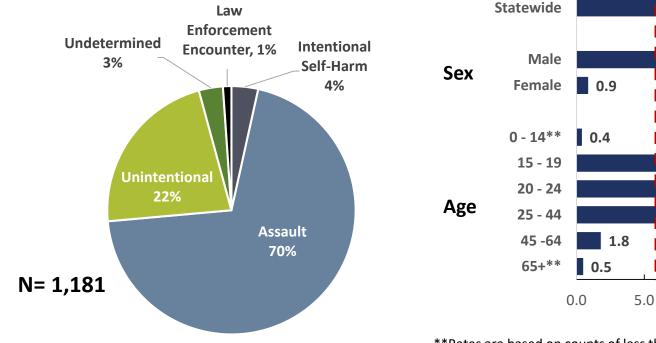
Emergency Department Visits Firearm Injuries, New York State 2016

Law Enforcement **Statewide** 7.3 Encounter Undetermined Intentional 2% 4% Self-Harm Male 13.0 Sex 1% Female 1.8 0 - 14 1.0 15 - 19 16.4 20 - 24 24.1 Unintentional Assault Age 25 - 44 12.2 41% 52% 45 - 64 3.1 65+ 1.3 N=1,433 5.0 0.0 10.0 15.0 20.0 25.0 NEW YORK STATE OF OPPORTUNITY. Department *Emergency department visits do not include those admitted to the hospital of Health

Rate per 100,000 New York Residents

October 21, 2019

Hospitalizations Firearm Injuries, New York State 2016



**Rates are based on counts of less than 20, and therefore may be unreliable estimates.



20.0

15.0

15.0

22.2

25.0

Rate per 100,000 New York Residents

11.4

10.4

10.0

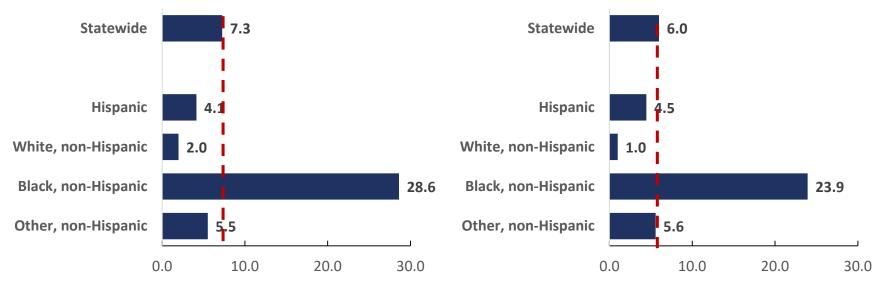
6.0

Firearm Injuries by Race and Ethnicity, New York State 2016

Emergency Department Visit[†] Rates per 100,000 New York Residents

Hospitalizations

Rates per 100,000 New York Residents

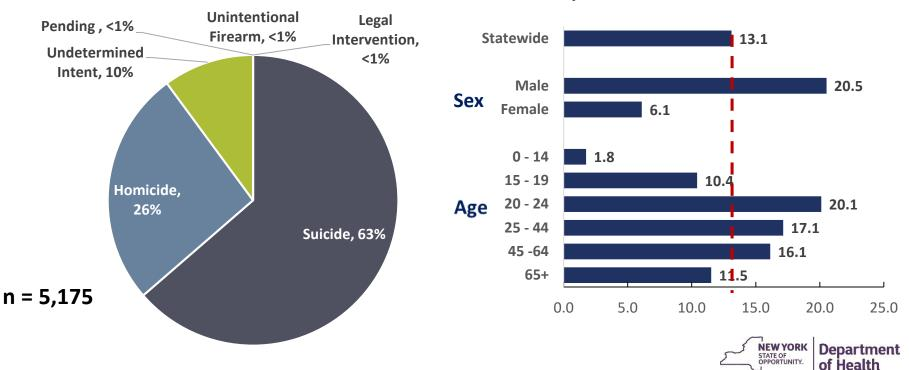


⁺Emergency department visits do not include those admitted to the hospital



Violent Deaths in New York State

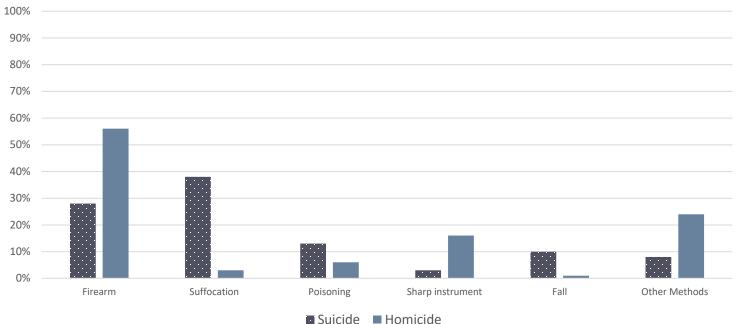
New York Violent Death Reporting System (NYVDRS), 2015-2016



Rate per 100,000 New York Residents

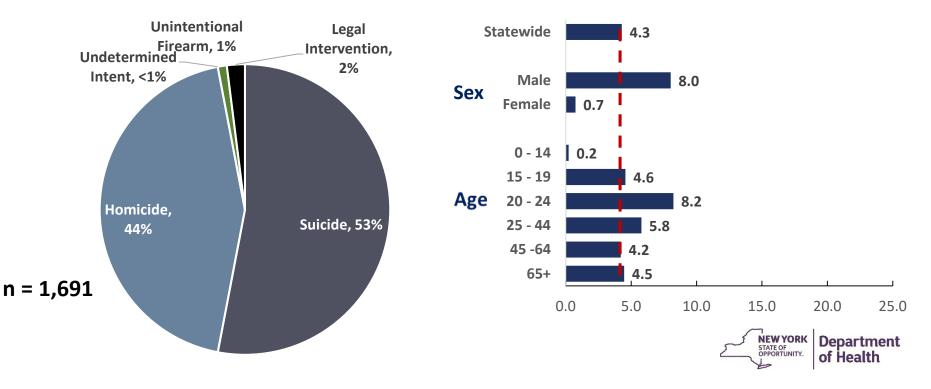
October 21, 2019

Violent Death Mechanisms by Death Manner NYVDRS, 2015-2016



NEW YORK STATE OF OPPORTUNITY. Department of Health

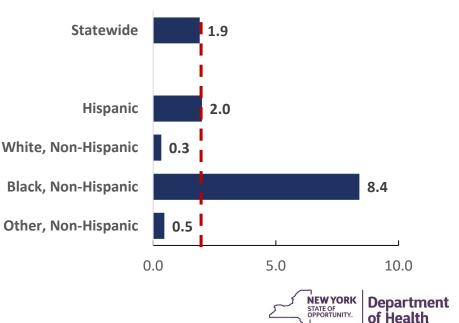
Firearm-Related Violent Deaths in New York State NYVDRS, 2015-2016



Rate per 100,000 New York Residents

Firearm-Related Violent Deaths: Demographic Information NYVDRS, 2015-2016

Suicides Rates per 100,000 New York Residents **Statewide** 2.3 Hispanic 0.5 White, Non-Hispanic 3.5 Black, Non-Hispanic 0.9 Other, Non-Hispanic 0.5 1.0 2.0 3.0 0.0 4.0 Homicides Rates per 100,000 New York Residents



Goals and Objectives

Goal 1.2:

Reduce Violence by targeting prevention programs particularly to highest risk populations

Objectives:

- <u>Objective 1.2.a.</u> Reduce rate of homicide deaths from 0.35 to 0.32 per 10,000.
- <u>Objective 1.2.b.</u> <u>Reduce the rate of assault-related hospitalizations</u> from 3.3 to 3.0 per 10,000. (*Dashboard Measure*)
 - Reduce disparity (Ratio=1 means no disparity) by 10%
- <u>Objective 1.2.c.</u> Reduce the rate of ED visits due to assault from 42.3 to 38.1 per 10,000.
- Objective 1.2.d. Reduce the rate of hospitalization due to assault by firearm from 0.42 to 0.38 per 10,000. (Dashboard Measure)



14

Goals and Objectives (continued)

Objective 1.2.b.:

Reduce the rate of assault-related hospitalizations from 3.3 to 3.0 per 10,000.

- Reduce disparity (Ratio=1 means no disparity) by 10%:
- <u>Ratio of Black non-Hispanic rate of assault-related hospitalizations to</u> <u>White non-Hispanic rate of assault-related hospitalizations</u>
- <u>Ratio of Hispanic rate of assault-related hospitalizations to White non-</u> <u>Hispanic rate of assault-related hospitalizations</u>
- Ratio of assault-related hospitalization rate in low income ZIP codes to assault-related hospitalization rate in non-low income ZIP codes



Prevention Agenda Dashboard

- A visual presentation of the most current indicator data to track progress of the nearly 100 tracking indicators at state and county levels.
- Will be updated November 2019 to reflect the 2019-2024 version release.
- State level historical (trend) data can be easily accessed as well as county data (maps, tables and bar and trend charts) for many indicators.
- Data for many state level indicators are also available by socio-economic status.
- Each county in the state has its own dashboard that includes the most current data available for 68 tracking indicators and with several indicators that have data at the sub-county level.

https://health.ny.gov/preventionagendadashboard

NEW YORK STATE Of Health

Demonstration

Suicide and Self-Harm Dashboard

The New York Suicide and Self-Harm Dashboard has statewide and county level data available for deaths, hospitalizations, and emergency department visits.

https://nyshc.health.ny.gov/web/nyapd/suicides-in-new-york

Demonstration



Questions

Contact Information

Michael Bauer, MS Director, Bureau of Occupational Health and Injury Prevention Center for Environmental Health (518) 402-7900 Michael.Bauer@health.ny.gov

