

Prevention Agenda Update

Office of Public Health Practice, NYSDOH

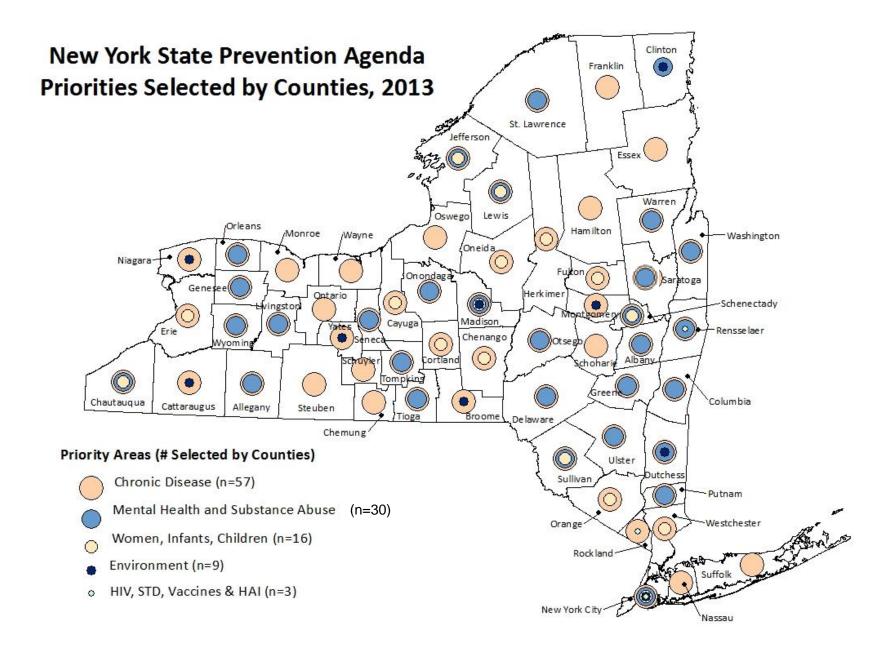
July 24, 2015

Prevention Agenda Update:

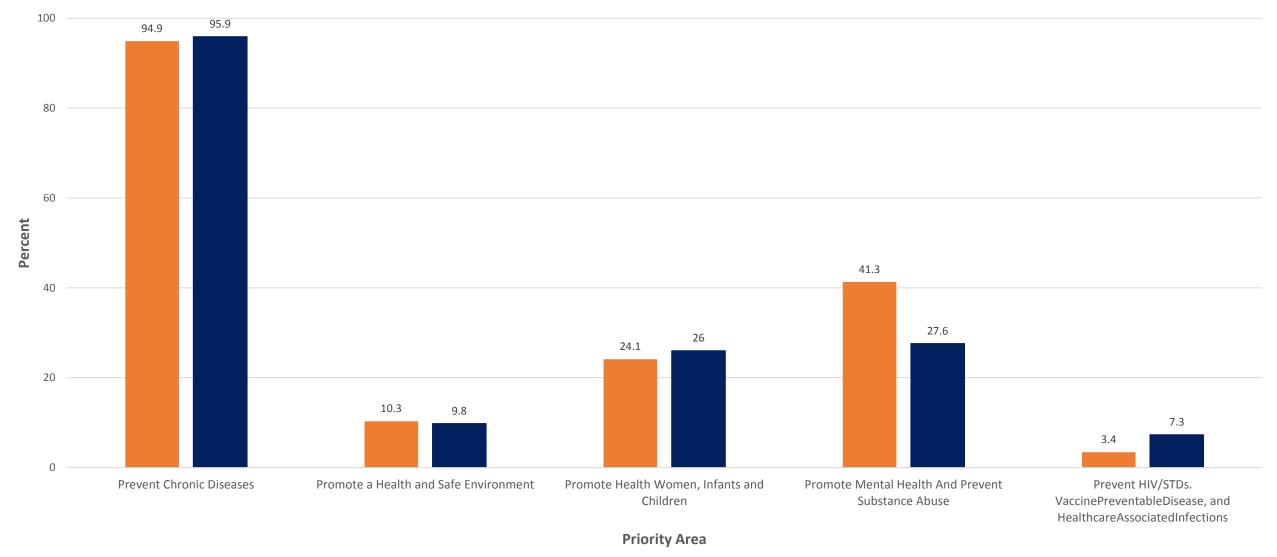
- Summary Findings from First Year Survey
- Progress on Meeting Health Objectives
- Links with Health Reform
- Next Steps, including Next Cycle of Local Planning
- Next Meeting of Ad Hoc Committee: September 24

Lessons Learned, First Year Survey

- LHDs and Hospitals are on track with implementation
- LHDs and hospitals implementing a mix of evidence-based and "other" interventions and strategies
- Identifying and tracking process is challenging
- Collaboration in communities is strong, but some partners remain a challenge to involve, including health insurance plans, faith based organizations, schools, business and media.
- Health Disparities continues to be focus, but hard to measure progress.
- Hospitals are often but not always connecting PA work with other health reform efforts.

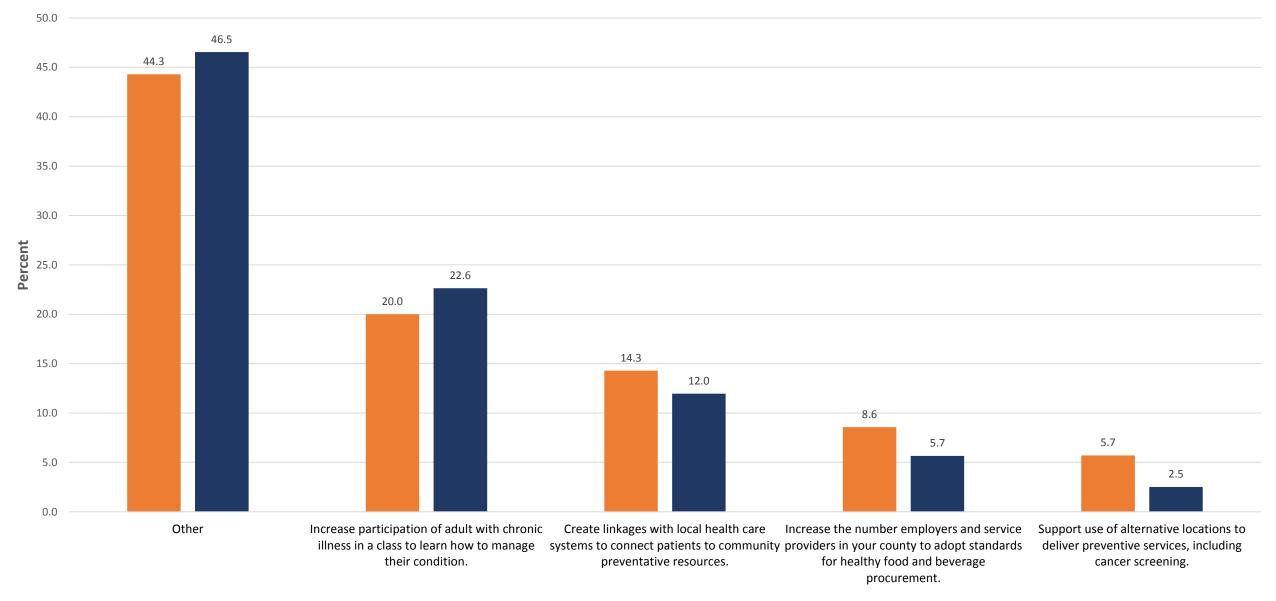


Percentage Of Local Health Departments, Hospitals Reporting On At least One Intervention* By Priority Area, December 2014



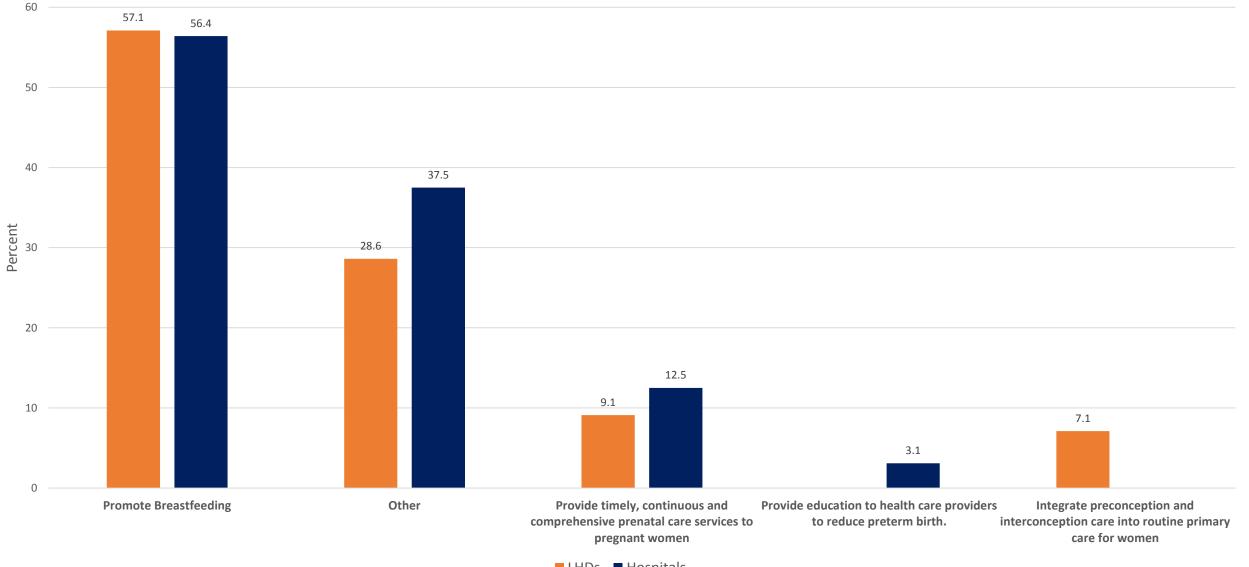
LHD Hospitals

Chronic Disease Interventions Among Local Health Departments, Hospitals, December 2014



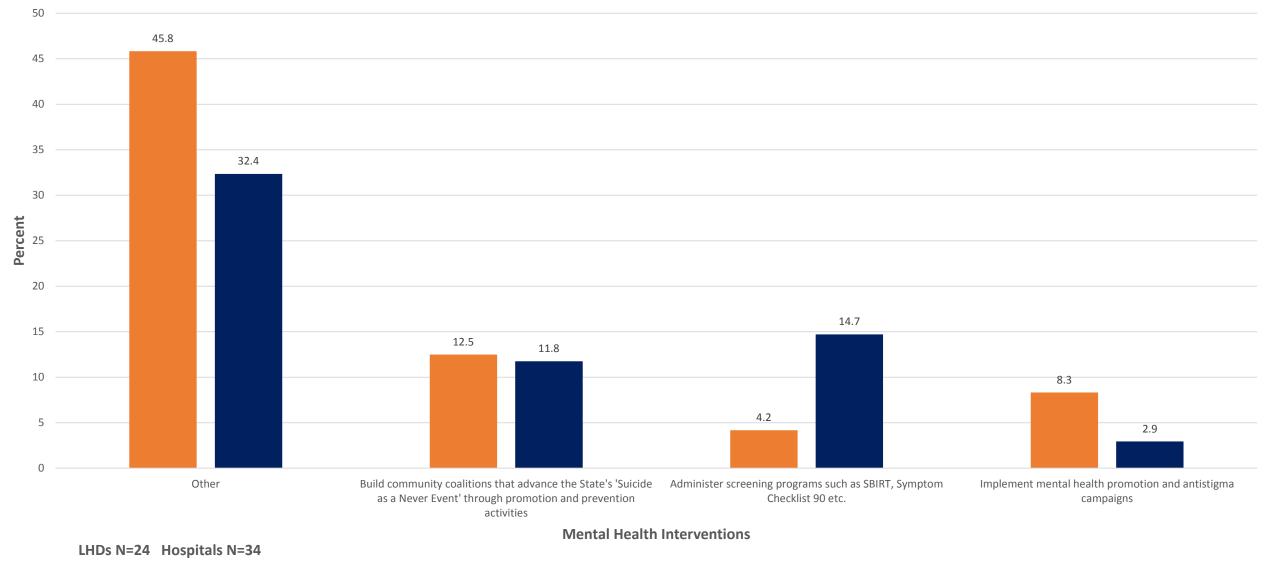
LHDs N=70 Hospitals N=159

Healthy Women, Infants And Children Interventions Among Local Health Departments, Hospitals December 2014



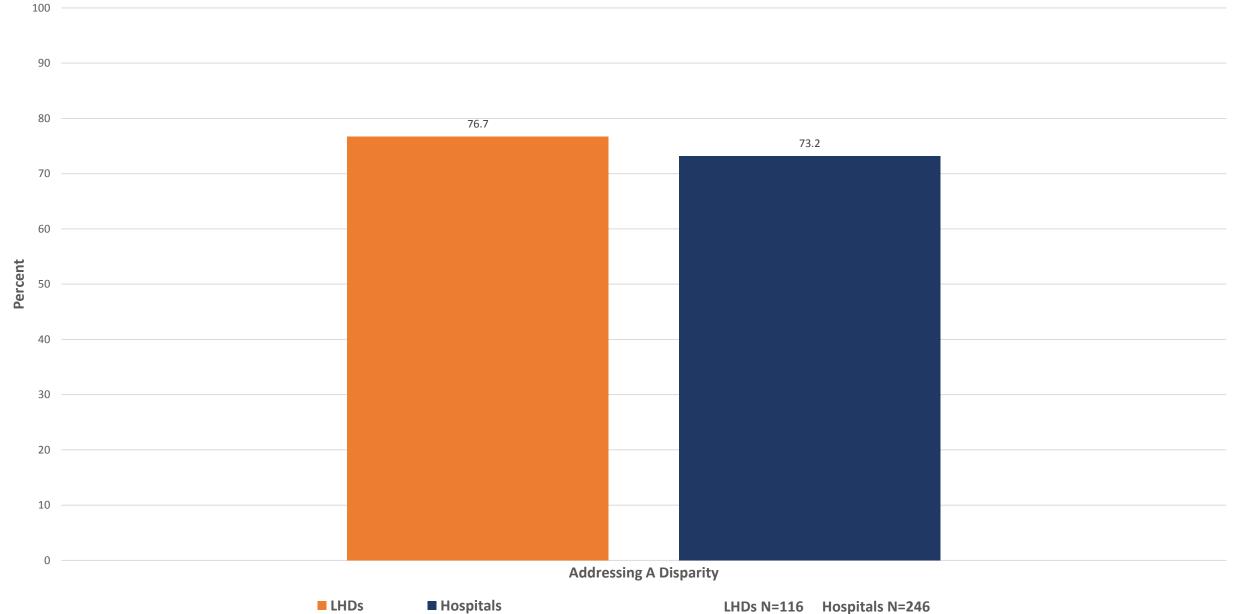
■ LHDs ■ Hospitals

Mental Health And Substance Abuse Interventions Among Local Health Departments, Hospitals, December 2014

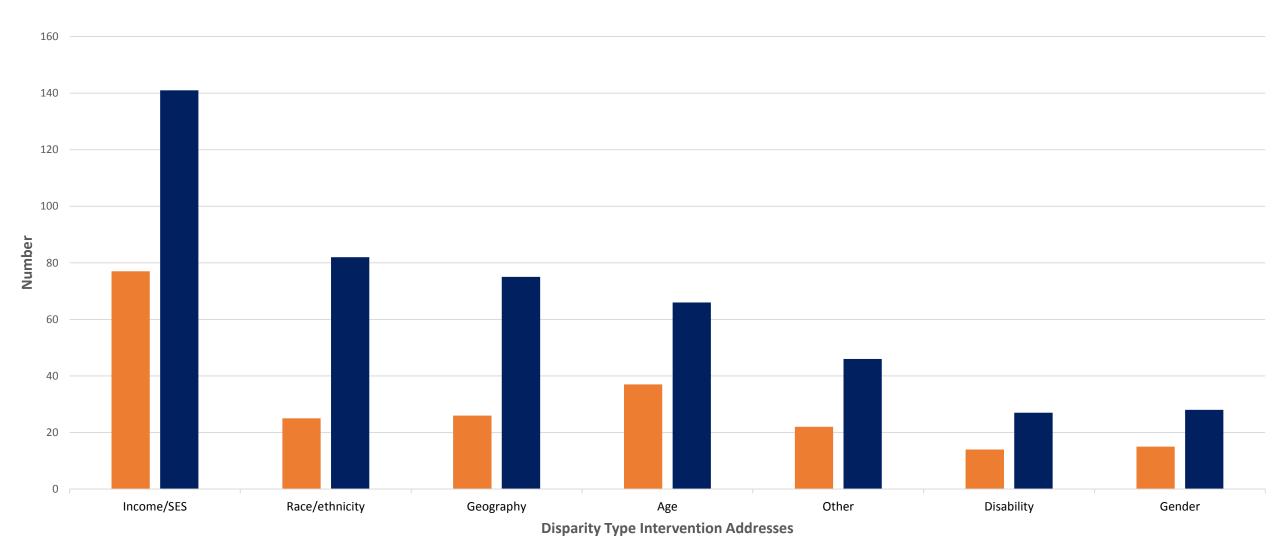


■ LHDs ■ Hospitals

Percent Of Interventions Addressing A Disparity Among Local Health Departments, Hospitals, December 2014



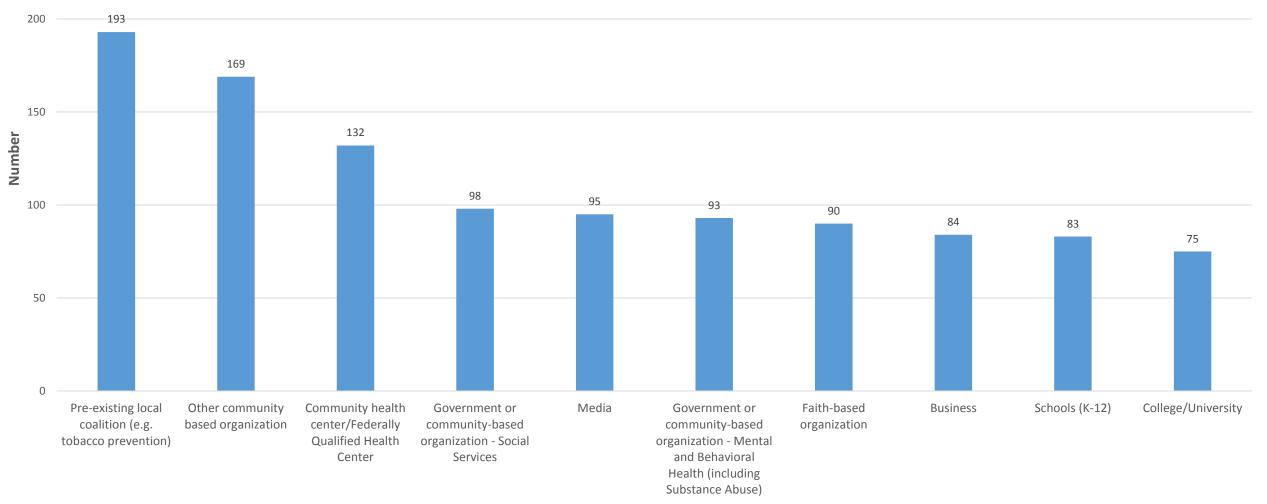
Number Of Interventions Addressing Each Type Of Disparity, By Local Health Departments, Hospitals, December 2014



■ LHDs ■ Hospitals

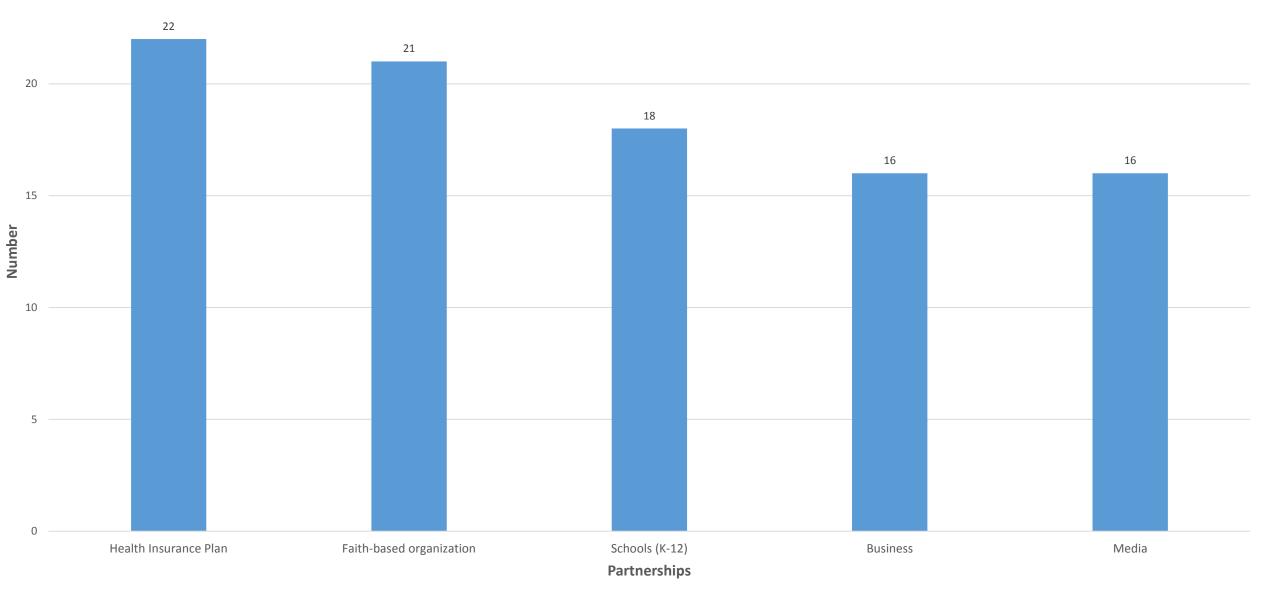
Top Partner Types Among Local Health Departments & Hospitals, December 2014

250



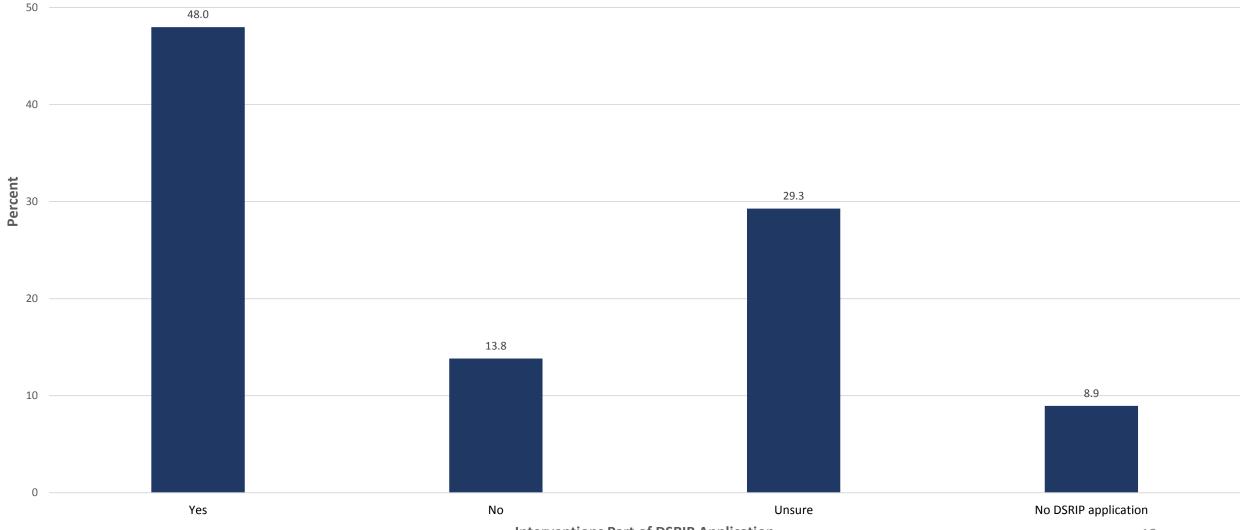
Partners Types

Top Partnerships Local Health Departments And Hospitals Require Help To Develop, December 2014



Hospitals Reporting Interventions Part Of DSRIP Application, December 2014 (N=123 Hospitals/Groups)

60



Schedule H Community Benefit Reporting By New York State Hospitals, 2010

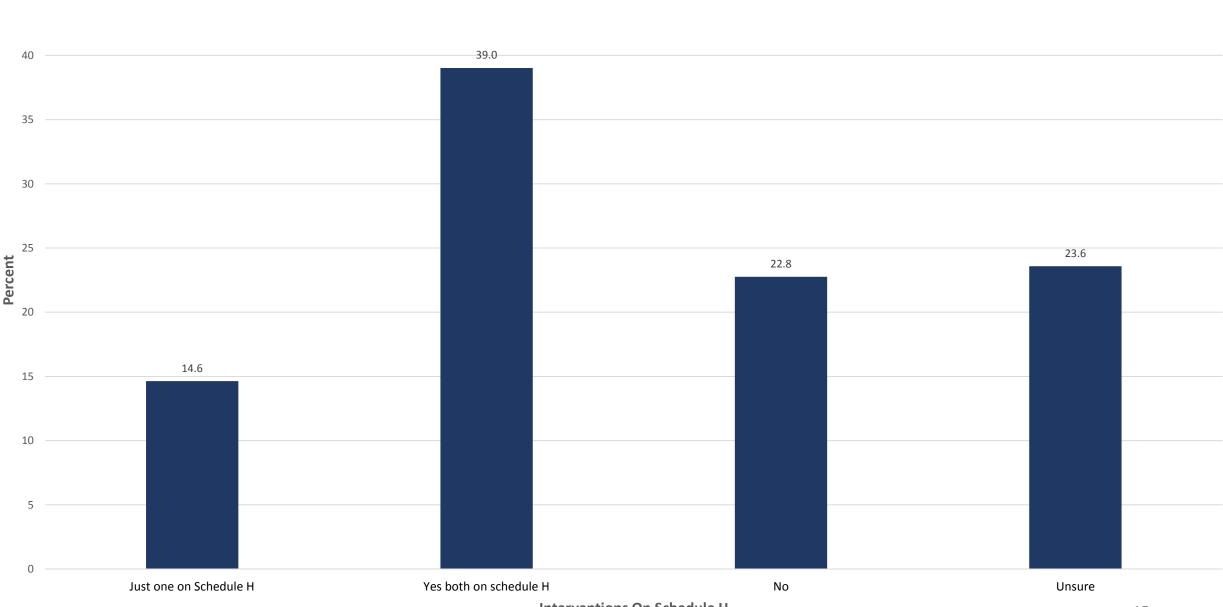
Category	Total (millions of dollars)	Percent (of total expenditures)	Percent Range
Charity care	437	1.09%	(-2.41) - 23.17%
Unreimbursed Medicaid	1,498	3.72%	(-7.80) - 30.35%
Other means-tested government programs	40	0.10%	(-3.25) - 55.0%
Community health improvement services	166	0.41%	0 - 10.62%
Health professionals education	1,245	3.09%	(-2.02) - 8.62%
Subsidized health services	485	1.20%	(-0.09) - 13.98%
Research	89	0.22%	o - 2.96%
Cash and in-kind contributions	14	0.04%	0 - 0.78%
Community benefit total	3,949*	9.81%	0.55 - 46.33%

Table 2. New York 2010 Form 990 H Supplemental Category Reporting

Supplemental categories	Total Expenditures (millions of dollars)	Average Percent of Expenditures	Percent Range
Community building expenses	18	0.04%	0 - 3.22%
Bad debt attributive to charity care	158	0.39%	(-1.38) - 3.29%
Unreimbursed Medicare	414	1.03%	(-34.31) - 53.16%
Supplemental measures total	590	1.46%	(-26.74) - 56.75%

Interventions On Hospital's Schedule H Tax Form, December 2014 (N=123 Hospitals/Groups)

45

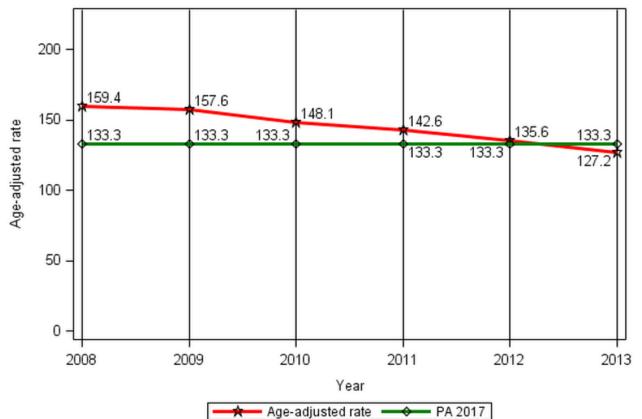


Interventions On Schedule H

New York State Prevention Agenda Dashboard - State Level

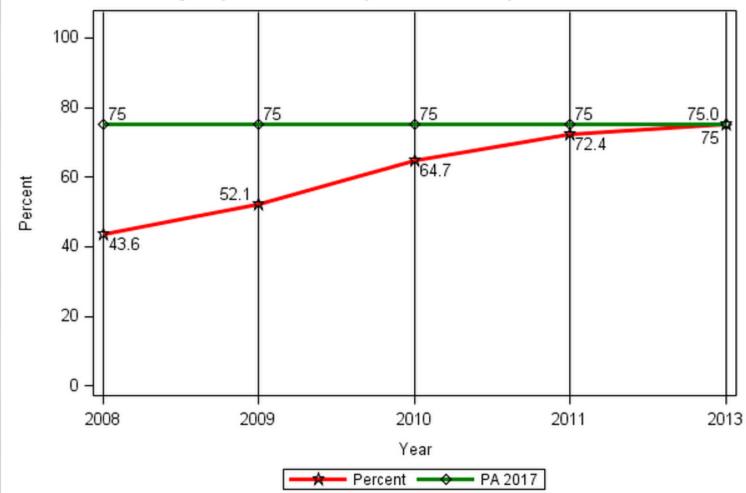


New York State - Age-adjusted preventable hospitalization rate per 10,000 - Aged 18+ years



Data Source: SPARCS data as of December 2014

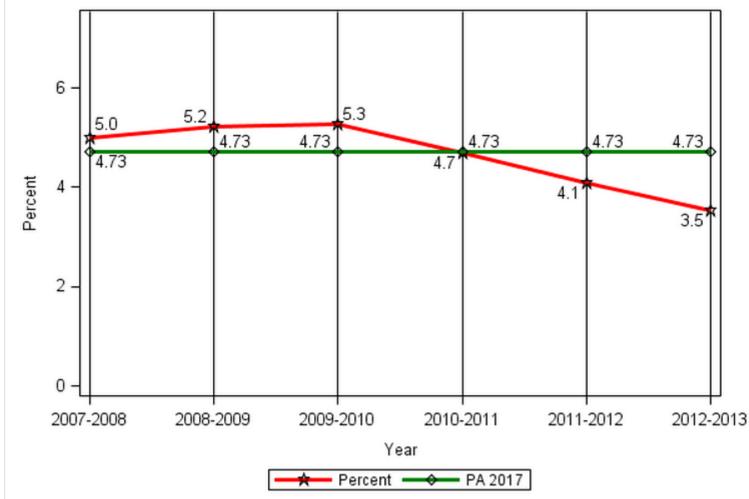
Government Sponsored Insurance Programs - Percentage of children with an outpatient visit, during the measurement year, that includes an assessment for weight status - Aged 3-17 years



Data Source: Office of Quality and Patient Safety data as of January 2015

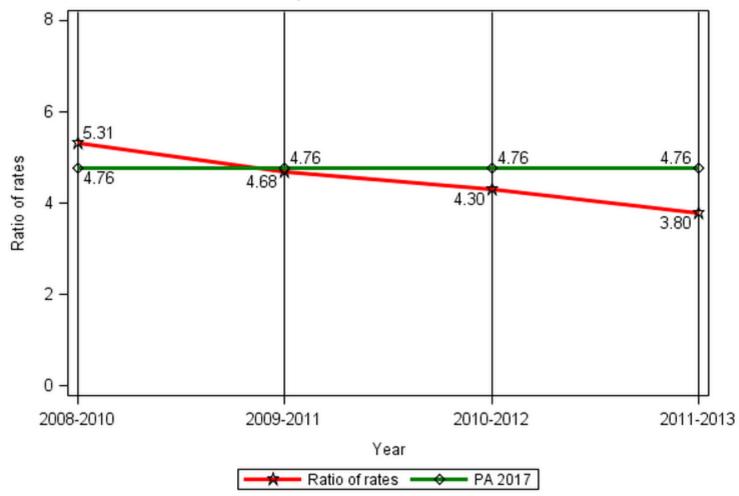
New York State - Percentage of adolescents (youth aged 12-17 years) reporting nonmedical use of painkillers in the past year

Data Source: National Survey on Drug Use and Health data as of March 2015

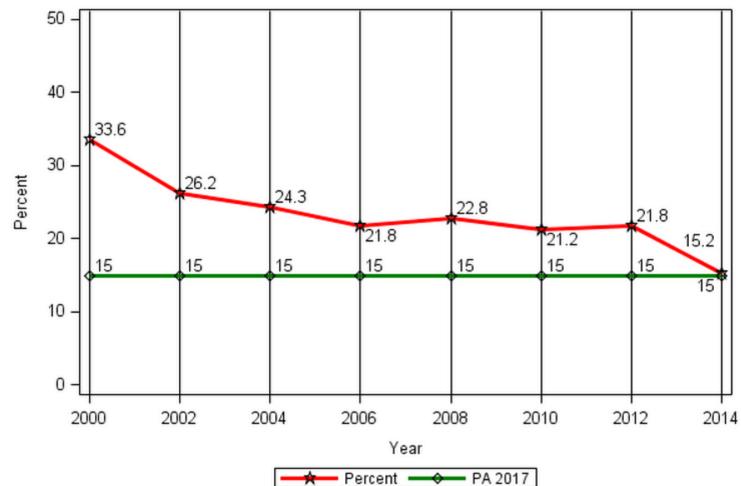


New York State - Ratio of Black non-Hispanics to White non-Hispanics for maternal mortality rate

Data Source: Vital Statistics data as of April 2015

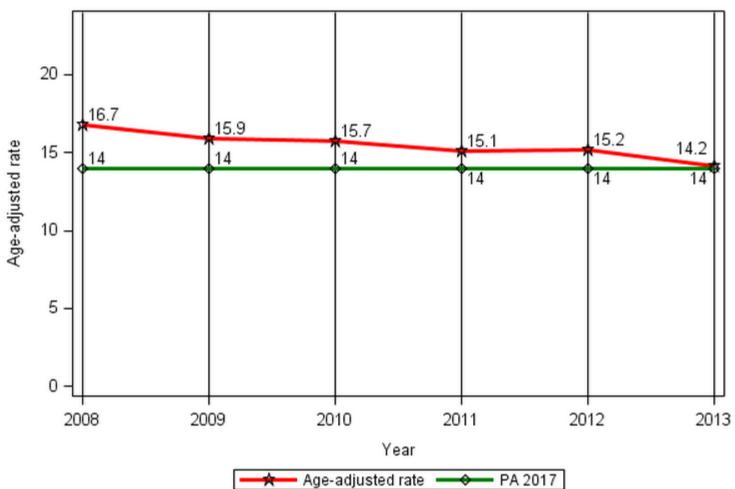


New York State - Prevalence of any tobacco use (cigarettes, cigars, smokeless tobacco) by high school age students



Data Source: NYS Youth Tobacco Survey data as of January 2015

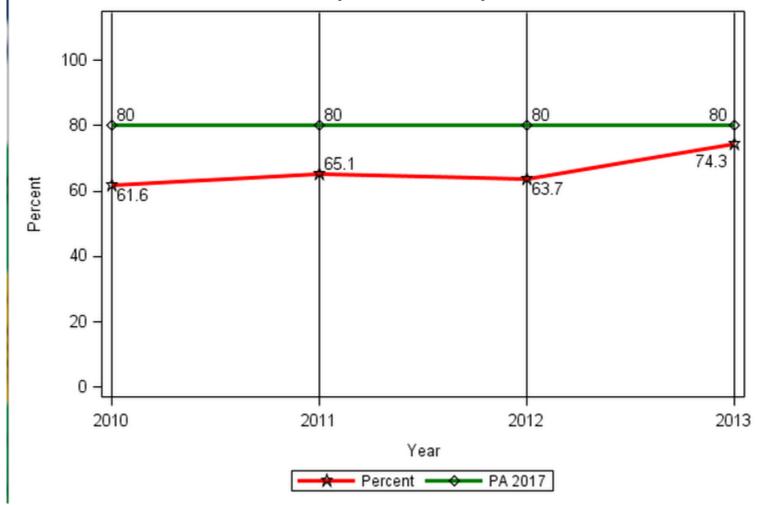
New York State - Age-adjusted heart attack hospitalization rate per 10,000



Data Source: SPARCS data as of December 2014

New York State - Percentage of children with 4:3:1:3:3:1:4 immunization series -Aged 19-35 months

Data Source: National Immunization Survey data as of January 2015



New York State - Percentage of adults who are obese

Data Source: NYS Behavioral Risk Factor Surveillance System data as of January 2015



What's Next?

- Alignment with Health Reform:
 - Reviewing 1st Quarter Reports from DSRIP to assess conformity with PA
 - Participating in SIM to incorporate PA goals into processes to transform primary care
- Minority Health Data Report goal is to stimulate attention to health disparities



What's Next?

- Next Cycle of Community Health Improvement Planning
 - IRS Deadline: December 2016
 - Aligning IRS, PHAB and NYS requirements into one guidance
 - Goal is to ask for one report by county with contributions from LHD and hospitals clearly articulated
 - Can be update from most recent completed CHNA for DSRIP
 - Role for PHIPs
- Next Ad Hoc Committee Meeting: September 24

QUESTIONS

