<u>STATE OF NEW YORK</u> <u>PUBLIC HEALTH AND HEALTH PLANNING COUNCIL</u>

COMMITTEE DAY

AGENDA

July 23, 2015 10:00 a.m.

Empire State Plaza, Concourse Level Meeting Room 6, Albany

I. <u>COMMITTEE ON PUBLIC HEALTH</u>

Dr. Jo Ivey Boufford, Chair

II. COMMITTEE ON ESTABLISHMENT AND PROJECT REVIEW

Dr. Gary Kalkut, Vice Chair

A. <u>Applications for Construction of Health Care Facilities</u>

Acute Care Services - Construction

Applicant/Facility Number 1. 151162 C University Hospital SUNY Health Science Center (Onondaga County) **Ambulatory Surgery Center - Construction** Exhibit # 2 Number **Applicant/Facility** 1. 151107 C New York Presbyterian Hospital - Columbia Presbyterian Center (New York County) Nicholas H Noyes Memorial Hospital 2. 151178 C (Livingston County) **Diagnostic and Treatment Centers- Construction** Number **Applicant/Facility**

Exhibit #1

1.	151121 C	East Side Endoscopy
		(New York County)

B. <u>Applications for Establishment and Construction of Health Care</u> <u>Facilities/Agencies</u>

Acute Care Services – Establish/Construct

Exhibit # 3

	<u>Number</u>	Applicant/Facility	
1.	151205 E	Peconic Bay Medical Center (Suffolk County)	
2.	151221 E	Southampton Hospital (Suffolk County)	
3.	151247 E	Eastern Long Island Hospital (Suffolk County)	
Am	bulatory Surgery Cer	nters - Establish/Construct	Exhibit # 4
	<u>Number</u>	Applicant/Facility	
1.	151186 B	Premier Ambulatory Services Development Company, d/b/a Premier Ambulatory Surgery Center (Erie County)	LLC
Dia	gnostic and Treatmen	t Services - Establish/Construct	Exhibit # 5
Dia	gnostic and Treatmen <u>Number</u>	nt Services - Establish/Construct <u>Applicant/Facility</u>	Exhibit # 5
Dia ; 1.	_		Exhibit # 5
	Number	Applicant/Facility SMC Manhattan Center	Exhibit # 5
1.	<u>Number</u> 132131 B	Applicant/Facility SMC Manhattan Center (New York County) Bethany Village Primary Care Network, Inc.	Exhibit # 5
1. 2.	<u>Number</u> 132131 B 142069 B	Applicant/Facility SMC Manhattan Center (New York County) Bethany Village Primary Care Network, Inc. (Chemung County) Healthquest Health Center, LLC	Exhibit # 5
1. 2. 3. 4.	Number 132131 B 142069 B 142222 B	Applicant/FacilitySMC Manhattan Center (New York County)Bethany Village Primary Care Network, Inc. (Chemung County)Healthquest Health Center, LLC (New York County)The Birthing Center of NY (Kings County)	Exhibit # 5 Exhibit #6

1.151169 EWestchester Center for Renal Care
(Westchester County)

Residential Health Care Facilities - Establish/Construct

	<u>Number</u>	Applicant/Facility		
1.	142278 E	Nesconset ZJ 1 LLC d/b/a Nesconset Center for Nursing and Rehabilitation (Suffolk County)		
2.	142279 E	Huntington Acquisition 1, LLC d/b/a Hilaire Rehab & (Suffolk County)	Nursing	
4.	151014 E	PRNC Operating, LLC d/b/a Plattsburgh Rehabilitation and Nursing Center (Clinton County)		
5.	151085 E	AURNC Operating, LLC d/b/a Auburn Rehabilitation & Nursing Center (Cayuga County)		
6.	151087 E	BVRNC Operating, LLC d/b/a Blossom View Rehabil Nursing Center (Wayne County)	itation &	
7.	151182 E	1 Bethesda Drive Operating Company, LLC d/b/a Elderwood at Hornell (Steuben County)		
Certified Home Health Agency - Establish/Construct		Exhibit # 8		
	<u>Number</u>	Applicant/Facility		
1	151110 5	11711		

- 1.151118 EWillcare
(Orange County)
- 2. 151119 E Willcare (Erie County)

C. Home Health Agency Licensures

Home Health Agency Licensures

NumberApplicant/Facility1968 LFinecare Homecare, Inc.
(New York, Kings, Queens and Bronx Counties)1972 LBeth Israel Homecare Inc., d/b/a American Homecare
in NY
(New York, Kings, Queens, Bronx, Richmond and Nassau
Counties)

Exhibit # 9

2217 L	Savi's Homecare Services, Inc. (Bronx, Kings, Queens, Richmond, New York and Westchester Counties)
2251 L	Samaritan Services, Inc. (Kings, Queens, Bronx, Richmond, New York and Westchester Counties)
2258 L	Epic Home Care, LLC (Westchester, Putnam, Rockland, Sullivan, Dutchess, Ulster and Orange Counties)
2265 L	Curatio Health Care Systems, LLC d/b/a Curatio Home Care Services (Bronx, Kings, Queens, Richmond, New York and Westchester Counties)
2273 L	Caresense Health, LLC (Kings, Queens, New York, Bronx and Nassau Counties)
2298 L	Brarr Inc. d/b/a Home Helpers & Direct Link of Staten Island 58669 (Richmond County)
2376 L	Warm Touch Home Care, LLC (Queens, Kings, Bronx, New York, Richmond and Nassau Counties)
2382 L	Amazing Grace Home Care Solutions, LLC (Albany, Schenectady and Rensselaer Counties)
2386 L	Reliable Home Care Service Corp. (Bronx, Kings, Queens, Richmond and New York Counties)
2390 L	Long Island Licensed Home Health Care Agency, LLC (Queens County)
2398 L	Mason & Bugayeva Home Care Services, Inc. (Kings, Bronx, Queens and New York Counties)
2408 L	Inspired Inhouse Health Care, Inc. (Queens, Bronx, Kings, Richmond, New York and Nassau Counties)

2420 L	Care for Seniors, LLC d/b/a Home Instead Senior Care (Richmond, Kings and New York Counties)
2421 L	Accolade Care, Inc. (New York, Kings, Queens, Bronx and Richmond Counties)
2422 L	JJ Wells Company, LLC d/b/a Nurse Next Door Manhattan (New York County)
2426 L	Bantam Enterprises, Inc. d/b/a Right at Home (Westchester, Rockland, Orange, Putnam, Sullivan, Ulster, Dutchess, Nassau, Suffolk and Bronx Counties)
2428 L	Golden Promises Home Care LLC (Westchester, Rockland, Orange, Putnam, Sullivan, Ulster, Dutchess, Nassau, Suffolk and Greene Counties)
2431 L	KB HomeCare, Inc. d/b/a Visiting Angels (Westchester and Putnam Counties)
2439 L	Thelus Specialty Care Agency, LLC (Suffolk, Nassau, Westchester, Rockland and Queens Counties)
2453 L	Caring Connections, LLC (Rockland County)
2470 L	Centercare Home Care Agency, LLC (Queens, New York, Bronx, Kings, Richmond and Nassau Counties)
2476 L	Infinite Care, Inc. (Kings, Queens, Richmond, New York, Bronx and Nassau Counties)
2486 L	Jefferson's Ferry Home Care, Inc. (Suffolk and Nassau Counties)
2648 L	Columbia County Department of Health (Columbia County)
2598L	Wavecrest HFA, Inc. d/b/a Wavecrest Home Care (Queens County)

2599L	Parkview HFA, Inc. d/b/a Parkview Home Care (Bronx County)
2613L	Woodland Village, LLC d/b/a Fawn Ridge Home Care (Albany, Columbia, Fulton, Rensselaer, Saratoga, Schenectady, Schoharie, Warren, Washington and Dutchess Counties)
2286L	Attentive Home Care Agency, Inc. d/b/a Always Home Care (Bronx, Kings, Nassau, New York, Richmond and Queens Counties)
2313L	AHS Criticare, LLC (Bronx, Kings, Nassau, New York, Queens and Richmond Counties)
2315L	Universal Health Care, LLC d/b/a At Your Side Home Care Services (Bronx, Kings, New York, Queens, Richmond and Nassau Counties)
2373L	Platinum Home Health Care, Inc. (Nassau, Bronx, Kings, New York, Queens and Richmond Counties)
2506L	Effective Home Care, L.L.C. (Bronx, Kings, New York, Queens, Richmond and Westchester Counties)
2530L	Angel Care, Inc. (Bronx, Kings, New York, Queens, Richmond and Nassau Counties)
2567L	HCS Home Care of Westchester, Inc. d/b/a A&J Home Care (Putnam and Westchester Counties)
2616L	Willcare, Inc. d/b/a Willcare (See exhibit for list of Counties served)
2617L	Litson Health Care, Inc. d/b/a Willcare (See exhibit for list of Counties served)
2288L	Morningside Acquisition III, LLC d/b/a Morningside at Home (Bronx County)

III. <u>AD HOC COMMITTEE ON FREESTANDING AMBULATORY SURGERY CENTERS</u> <u>AND CHARITY CARE</u>

Dr. Howard Berliner, Member

Exhibit # 10

IV. COMMITTEE ON CODES, REGULATIONS AND LEGISLATION

Dr. Angel Gutiérrez

Exhibit # 11

For Emergency Adoption

13-08 Amendment of Subpart 7-2 of Title 10 NYCRR (Children's Camps)

For Adoption

12-23 Amendment of Section 16.25 and Addition of Section 16.59 of Title 10 NYCRR (Computed Tomography (CT) Quality Assurance)

For Information

14-13 Amendment of Parts 58 and 34 of title 10 NYCRR (Patient Access of Laboratory Test Results)

12-02 Amendment of Part 757 of Title 10 NYCRR (Chronic Renal Dialysis Services)

UNIVERSITY HOSPITAL OF THE STATE UNIVERSITY OF NEW YORK UPSTATE MEDICAL UNIVERSITY

Balance Sheets

December 31, 2014 and 2013

2013	2014		Assets
			Current assets:
5 \$ 70,969,949	84,908,465 \$	\$	Cash and cash held by the State
			Patient accounts receivable, net of allowance for uncollectible accounts
91,371,366	72,786,728		of approximately \$113,700,000 and \$95,600,000, respectively
	25,759,563		Other receivables, net
	7,349,433		Inventories
	49,288,758		Due from third-party payors, net
	2,897,354		Prepaid expenses and other
	6,200,000		Due from affiliates
		1	
209,283,284	249,190,301		Total current assets
	5,800,000		Other long-term receivables, net
	15,594,117		Limited use assets
2,989,994	1,482,094		Unexpended bond proceeds
33 59,178,846	72,457,933		Due from affiliates, net of current portion
36 390,837,242	420,947,536		Capital assets, net
	4,361,987		Other assets, net
68 \$ 696,843,773		S	Total assets
and an and a statement		•	
			Liabilities and Deferred Inflows of Resources and Net Position
			Current liabilities:
	31,390,033		Current long-term debt and capital lease maturities
95 57,478,083	64,492,195		Accounts payable and accrued expenses
01 19,098,682	20,068,401		Accrued wages
39 33,333,317	31,766,639		Accrued compensated absences
	4,031,950		Accrued employee benefits
	4,563,002		Accrued interest
	6,200,000		Estimated professional liability
	5,558,000		Advances from third-party payors
	23,603,503		Due to affiliates
23 183,913,071	191,673,723		Total current liabilities
			Long-term obligations, net of current maturities:
33 50 179 946	72,457,933		
			Estimated professional liability
72 22,764,234			
			Capital lease obligations
80 267,670,825	299,403,880		Long-term debt
63 618,272,161	677,511,363		Total liabilities
90 2,899,747	3,096,690		Deferred inflows of resources
621,171,908	680,608,053		Total liabilities and deferred inflows of resources
			Net position:
(16,843,658)	10 743 075		
	and a constant of the		
75,671,865	89,225,915		
			Commitments and contingencies
68 \$ 696,843,773	769,833,968	\$	Total liabilities, deferred inflows of resources and net position
58 5,522 72 22,764 40 37,913 57 41,309 80 267,670 63 618,272 990 2,899 953 621,171 975 (16,843 940 92,515 915 75,671	12,027,258 22,482,872 37,619,540 41,846,157 299,403,880 677,511,363 3,096,690 680,608,053 10,743,975 78,481,940 89,225,915	5	Due to affiliates Accrued compensated absences Accrued employee benefits Capital lease obligations Long-term debt Total liabilities Deferred inflows of resources Total liabilities and deferred inflows of resources Net position: Unrestricted Net investment in capital assets Total net position Commitments and contingencies

UNIVERSITY HOSPITAL OF THE STATE UNIVERSITY OF NEW YORK UPSTATE MEDICAL UNIVERSITY

Statements of Revenues, Expenses and Changes in Net Position

Years ended December 31, 2014 and 2013

	2014	2013
Operating revenue:		
Net patient service revenue (net of provision for bad debts of		
approximately \$97,400,000 and \$76,900,000,		
••	616,667,526	\$ 609,705,898
Federal Social Security Act Disproportionate Share Hospital	,	• • • • • • • • • • • • • • • • • • • •
Revenue	139,604,863	107,409,436
Other revenue		
Outer revenue	51,230,357	30,561,430
Total operating revenue	807,502,746	747,676,764
Operating expenses:		
Salaries	301,413,298	293,117,296
Employee benefits	125,478,031	130,754,586
Supplies and other	345,342,996	315,510,051
Malpractice	21,449,529	(3,593,677)
Depreciation and amortization	40,940,310	33,595,705
Cash receipts assessment tax	2,725,738	3,003,478
Total operating expenses	837,349,902	772,387,439
Operating loss	(29,847,156)	(24,710,675)
Non-operating revenue (expense):		
Appropriations from the State of New York	37,353,464	38,370,983
Malpractice appropriation from the State of New York		
	21,449,529	(3,593,677)
Gain on acquisition		2,524,074
Interest expense on capital-related debt	(11,991,095)	(11,658,665)
Interest income	96,686	180,133
Total non-operating revenue, net	46,908,584	25,822,848
Excess of revenues over expenses	17,061,428	1,112,173
Net capital transfers from (to) the State University of New York	(3,507,378)	12,988,862
Increase in net position	13,554,050	14,101,035
Net position		
Beginning of year	75,671,865	61,570,830
End of year \$	80 225 015	\$ 75.671.865
Dire of Year	89,225,915	\$ 75,671,865

The New York and Presbyterian Hospital

Consolidated Statements of Financial Position

x	December 31			
	2014	2013		
	(In Thousands)			
Assets				
Current assets:				
Cash, cash equivalents and short-term investments:				
Cash and cash equivalents	\$ 210,271	\$ 152,982		
Short-term investments	1,068,740	882,499		
Total cash, cash equivalents and short-term investments	1,279,011	1,035,481		
Patient accounts receivable, less allowance for				
uncollectibles (2014 - \$190,039; 2013 - \$181,945)	526,380	559,638		
Other current assets	85,469	71,252		
Assets limited as to use - current portion	32,788	28,390		
Professional liabilities insurance recoveries receivable -				
current portion	63,462	60,812		
Beneficial interest in net assets held by related				
organizations - current portion	78,699	68,420		
Total current assets	2,065,809	1,823,993		
Assets limited as to use - noncurrent	1,638,685	1,490,430		
Property, buildings, and equipment - net	2,404,688	2,169,218		
Other noncurrent assets - net	31,698	36,941		
Professional liabilities insurance recoveries receivable -				
noncurrent	178,449	165,350		
Beneficial interest in net assets held by related				
organizations - noncurrent	1,698,169	1,684,944		
		14.		

Total assets

\$ 8,017,498 \$ 7,370,876

Project #151107 BFA Attachment A (cont.)

	Decem	ber 31
	2014 2013	
	(In Thousands)	
Liabilities and net assets		
Current liabilities:		
Long-term debt - current portion	\$ 80,512	\$ 113,411
Accounts payable and accrued expenses	414,289	334,479
Accrued salaries and related liabilities	212,191	175,823
Due to related organizations - net	2,412	4,671
Pension and postretirement benefit liabilities -		
current portion	12,075	12,112
Professional liabilities and other - current portion	64,092	60,812
Other current liabilities	163,857	120,879
Total current liabilities	949,428	822,187
Long-term debt	1,021,092	1,063,385
Professional liabilities and other	337,775	331,170
Pension liability	264,807	38,633
Postretirement benefit nability	31,781	24,823
Deferred revenue	2,985	3,770
Other noncurrent liabutues	314,207	291,595
Total liabilities	2,922,075	2.575,563
Commitments and contingencies		
Net assets:		
Unrestricted	3,295,196	3,041,949
Temporarily restricted:		
NYP/Lawrence Hospital	18,675	
Held by related organizations	1,527,247	1,507,968
Total temporarily restricted	1,545,922	1,507,968
Permanently restricted:		
NYP/Lawrence Hospital	4,684	
Held by related organizations	249,621	245,396
Total permanently restricted	254,305	245,396
Total net assets	5,095,423	4,795,313
Total liabilities and net assets	\$ 8,017,498	\$ 7,370,876

The New York and Presbyterian Hospital

Consolidated Statements of Operations

	Year Ended December 31 2014 2013		
		(In Thouse	
Operating revenues			
Net patient service revenue	\$ 4,3	373,531 S	4,050,632
Provision for bad debts		(59,465)	(54,081
Net patient service revenue, less provision for bad debts	the second se	314,066	3,996,551
Other revenue (262,517	267,959
Total operating revenues	4,:	576,583	4,264,510
Operating expenses			
Salaries and wages	2,	091,118	1,945,813
Employee benefits		584,473	551,330
Supplies and other expenses	1,	374,425	1.270,885
Interest and amortization of deferred financing fees		46,264	39,022
Depreciation and amortization		259,938	255,297
Total operating expenses	4,	356,218	4,062,347
Operating income		220,365	202,163
Investment return		62,885	153,945
Excess of revenues over expenses before inherent contribution of unrestricted net assets received in the acquisition of NYP/Lawrence Hospital and net medical resident tax refund		283,250	356,108
Inherent contribution of unrestricted net assets received in the acquisition of NYP/Lawrence Hospital		82,218	
Net medical resident tax refund		02,210	214
Excess of revenues over expenses		365;468	356,32
Other changes in unrestricted net assets:			
Transfer of fixed assets from Royal Charter Properties, Inc.		-	3,19
Deed of property, building and equipment to Royal Charter Properties, Inc. ((16,160)	
Distributions from New York-Presbyterian Fund, Inc.			
for the purchase of fixed assets (83,186	77,78
Change in pension and postretirement benefit liabilities to			
be recognized in future periods		(179,247)	157,78
Change in unrestricted net assets	\$	253,247	\$ 595,085

BFA - Attachment A - Financial Summary of Nicholas H Noyes Memorial Hospital

2014	2013	2012
\$18,675,920	\$19,274,515	\$17,770,497
33,506,041	32,464,405	28,309,411
\$52,181,961	\$51,738,920	\$46,079,908
7,711,716	9,198,253	6,903,470
19,453,573	17,652,059	17,815,532
27,165,289	26,850,312	24,719,002
\$25,016,672	\$24,888,608	\$21,360,906
\$10,964,204	\$10,076,262	\$10,867,027
\$47,599,614	\$45,340,845	\$45,906,213
47,471,550	41,813,143	46,180,935
\$128,064	\$3,527,702	(\$274,722)
	\$18,675,920 <u>33,506,041</u> \$52,181,961 7,711,716 <u>19,453,573</u> 27,165,289 \$25,016,672 \$10,964,204 \$47,599,614 <u>47,471,550</u>	\$18,675,920 \$19,274,515 33,506,041 32,464,405 \$52,181,961 \$51,738,920 7,711,716 9,198,253 19,453,573 17,652,059 27,165,289 26,850,312 \$25,016,672 \$24,888,608 \$10,964,204 \$10,076,262 \$47,599,614 \$45,340,845 47,471,550 41,813,143

East Side Endoscopy , LLC			
	2014	2013	2012
ASSETS - CURRENT	\$3,068,657	\$2,703,960	\$2,919,073
ASSETS - FIXED AND OTHER	\$1,891,414	\$2,258,678	\$2,595,720
TOTAL ASSETS	\$4,960,071	\$4,962,638	\$5,514,793
LIABILITIES - CURRENT	\$2,527,353	\$3,368,220	\$3,529,352
LIABILITIES - LONG-TERM	\$629,211	\$1,894,533	\$4,157,217
TOTAL LIABILITIES	\$3,156,564	\$5,262,753	\$7,686,569
WORKING CAPITAL	\$541,304	(\$664,260)	(\$610,279)
INCOME	\$13,275,846	\$12,839,002	\$13,058,664
EXPENSE	\$5,759,650	\$5,403,935	\$5,552,166
NET INCOME	\$7,516,196	\$7,435,067	\$7,506,498
NET ASSET POSITION	\$1,803,507	(\$300,115)	(\$2,171,776

EAST SIDE ENDOSCOPY, L.L.C.

BALANCE SHEETS

DECEMBER 31, 2014 AND 2013

ASSETS

	MODELO		
		2014	2013
Current assets:			
Cash		\$ 621,855	\$ 1,259,913
Accounts receivable, net		1,405,999	1,129,891
Other receivables		726,169	207,273
Prepaid expenses		314,634	106,883
Total current assets		3,068,657	2,703,960
Property and equipment, net		1,741,414	2,108,678
Other assets		150,000	150,000
Totai assets		\$ 4,960,071	\$ 4,982,638

LIABILITIES AND MEMBERS' EQUITY (DEFICIENCY)

Current liabilities: Accounts payable and accrued expenses:		
Due to related party	\$ 44,116	\$ 44,940
Other	1,079,697	1,060,595
Current portion of capital leases payable	-	201,910
Current portion of long-term debt	1,403,540	2,060,775
Total current liabilities	2,527,353	3,368,220
Long-term debt, net of current portion	629,211	1,894,533
Total liabilities	3,156,564	5,262,753
Members' equity (deficiency):		
Class A members	1,407,758	(234,260)
Class B members	90,174	(15,007)
Class C member	305,575	(50,848)
Total members' equity (deficiency)	1,803,507	(300,115)
Total liabilities and members' equity (deficiency)	\$ 4,960,071	\$ 4,962,638

EAST SIDE ENDOSCOPY, L.L.C.

STATEMENTS OF INCOME

YEARS ENDED DECEMBER 31, 2014 AND 2013

	2014	2013
Revenue:		
Net patient revonue	\$ 10,854,285	\$ 10,918,206
Servico fees and other revenue	2,420,062	1,908,467
Net revenue	13,274,347	12,826,673
Operating expenses:		
Salaries and benefits	1,832,412	1,717,464
Modical supplies and medications	772,508	651,310
Billing and administrative fees	601,249	586,148
Rent	529,989	539,486
Depreciation	434,333	428,742
Taxes and licenses	338,755	328,082
Repairs and maintenance	286,819	214,697
Medical director fees	212,504	200,004
Professional fees	205,963	113,174
Bank and collection charges	80,648	72,846
Telephone and utilities	80,188	73,693
Insurance	67,134	62,185
Office supplics	64,647	54,165
Travel and entertainment	42,875	34,325
Laundry and linens	32,695	41,312
Other	31,342	19,644
Operating expenses	5,614,061	5,137,277
Income from operations	7,660,286	7,689,396
Other income (expenses):		
Net gain (loss) on disposal of property and equipment	(1,353)	10,796
Interest income	1,499	1,533
Interest expense	(144,236)	(266,658)
Net Income	\$ 7,516,196	\$ 7,435,067

EAST SIDE ENDOSCOPY, L.L.C.

BALANCE SHEETS

DECEMBER 31, 2013 AND 2012

ASSETS

2013	8848
2010	2012
Provide and a second second	Care and the second second
\$ 1,259,913	\$ 1,391,096
1,129,891	1,243,611
207,273	225,218
108,883	59,148
2,703,960	2,919,073
2,108,678	2,445,720
150,000	150,000
\$ 4,982,838	\$ 5,514,793
	1,129,691 207,273 106,883 2,703,960 2,108,678 150,000

LIABILITIES AND MEMBERS' EQUITY (DEFICIENCY)

Current liabilities:		
Accounts payable and accrued expenses:		0 000 000
Due to related parties	\$ 44,940	\$ 333,063
Other	1,060,595	1,008,414
Distributions payable	-	39,544
Current portion of capital leases payable	201,910	189,708
Current portion of long-term debt	2,060,775	1,960,623
Total current liabilities	3,388,220	3,529,352
Capital leases payable, net of current portion		201,910
Long-term debt, net of current portion	1,894,533	3,955,307
Total liabilities	5,282,753	7,688,589
Members' equity (deficiency):		
Class A members	(234,280)	(1,686,292)
Class B member	(15,007)	(108,590)
Class C member	(50,848)	(376,894)
Total members' equity (deficiency)	(300,115)	(2,171,776)
Total liabilities and members' equity (deficiency)	\$ 4,962,638	\$ 5,514,793
	the second s	

1

EAST SIDE ENDOSCOPY, LL.C.

STATEMENTS OF INCOME

YEARS ENDED DECEMBER 31, 2013 AND 2012

	2013	2012
Revenue:		
Net patient revenue	\$ 10,918,205	\$ 11,153,370
Service fees and other revenue	1,908,467	1,903,442
Net revenue	12,828,673	13,056,812
Operating expenses:		
Salariss and benefits	1,717,464	1,754,683
Medical supplies and medications	651,310	532,865 -
Billing and administrative fees	586,148	577,205
Rent	639,486	526,086
Depreciation	428,742	484,628
Taxes and licenses	328,082	379,935
Repairs and maintenance	214,897	208,289
Medical director fees	200.004	197,502
Professional fees	113.174	254,061
Telephone and utilities	73.693	68,901
Bank and collection charges	72,846	48,906
Insurance	62,185	55,495
Office supplies	54,165	48,376
Laundry and linens	41,312	45,543
Travel and entertainment	34.325	38,058
Other	19,644	13,062
Printing	and the second second	1,086
Operating expenses	5,137,277	6,232,661
Income from operations	7,689,396	7,824,151
Other Income (expenses):	(A)	
Net gain on disposal of property and equipment	10,798	-
Interest income	1,533	1,852
Interest expense	(265,658)	(319,605)
Net income	\$ 7,435,067	\$ 7,506,498

	<u>2014</u>	2013	2012
Current Assets	\$47,714,919	\$48,361,728	\$46,205,349
Non-Current Assets	77,446,698	76,269,435	72,844,452
Total Assets	125,161,617	124,631,163	119,049,801
Current Liabilities	33,827,106	33,747,306	30,815,818
Long Term Liabilities	67,733,104	66,953,475	73,670,067
Total Liabilities	101,560,210	100,700,781	104,485,885
Net Assets	\$23,601,407	\$23,930,382	\$14,563,916
Working Capital Position	\$13,887,813	\$14,614,422	\$15,389,531
Operating Revenues	\$152,845,205	\$150,435,093	\$140,094,342
Operating Expenses	149,452,252	147,145,724	138,316,983
Operating Net Income	\$3,392,953	\$3,289,369	\$1,777,359

1 . .

BFA - Attachment A - Financial Summary of Southampton Hospital- #151221

	2014	2013	2012
Current Assets	\$41,516,176	\$47,473,322	\$42,812,617
Non-Current Assets	68,482,860	62,843,367	60,010,603
Total Assets	109,999,036	110,316,689	102,823,220
Current Liabilities	34,610,099	42,633,158	40,114,758
Long Term Liabilities	48,342,268	41,580,151	49,965,530
Total Liabilities	82,952,367	84,213,309	90,080,288
Net Assets	\$27,046,669	\$26,103,380	\$12,742,932
Working Capital Position	\$6,906,077	\$4,840,164	\$2,697,859
Operating Revenues	\$150,942,924	\$147,359,245	\$129,691,603
Operating Expenses	145,949,396	129,232,585	125,762,542
Operating Net Income	\$4,993,528	\$18,126,660	\$3,929,061

BFA - Attachment A - Financial Summary of Eastern Long Island Hospital- #151247

	2014	2013	2012
Current Assets	\$17,839,187	\$18,091,210	\$19,593,357
Non-Current Assets	16,962,788	17,542,454	16,970,513
Total Assets	34,801,975	35,633,664	36,563,870
Current Liabilities	11,359,504	10,749,764	11,193,028
Long Term Liabilities	14,930,841	16,249,662	17,091,202
Total Liabilities	26,290,345	26,999,426	28,284,230
Net Assets	\$8,511,630	\$8,634,238	\$8,279,640
Working Capital Position	\$6,479,683	\$7,341,446	\$8,400,329
Operating Revenues	\$49,121,604	\$47,900,134	\$45,915,541
Operating Expenses	49,244,212	47,545,536	45,629,207
Operating Net Income	(\$122,608)	\$354,598	\$286,334

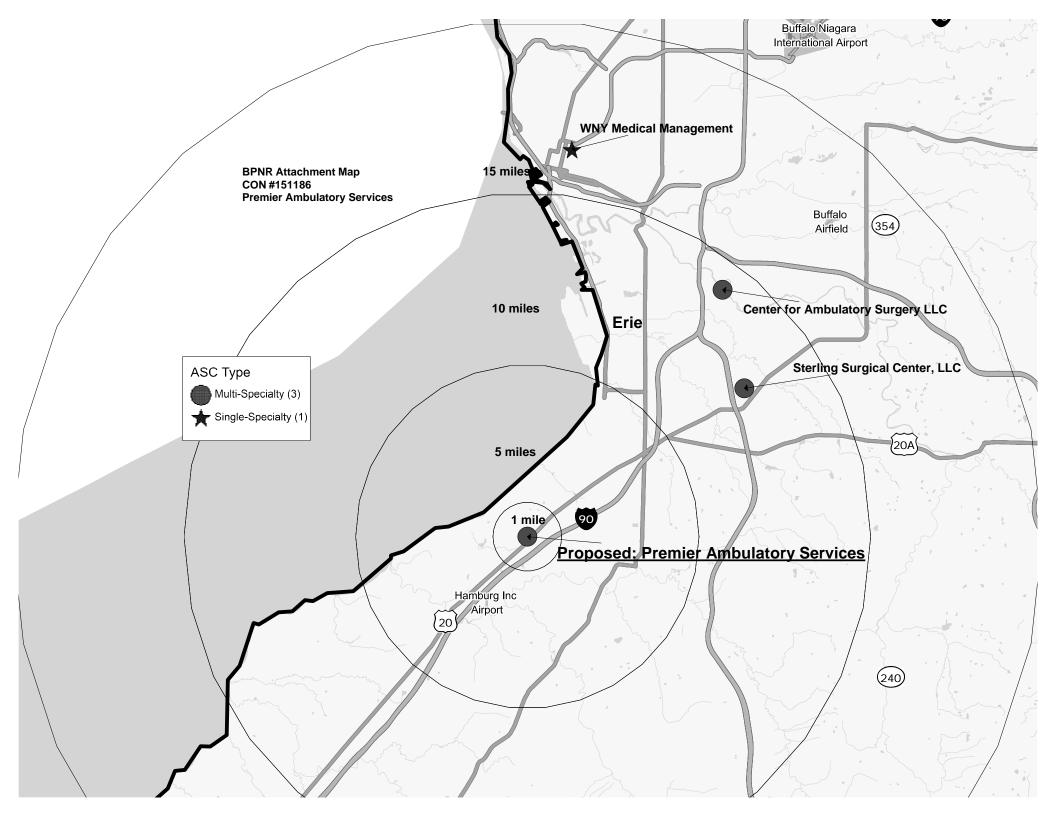
PREMIER AMBULATORY SERVICES DEVELOPMENT COMPANY LLC D/B/A PREMIER AMBULATORY SURGERY CENTER

OPENING DAY PROFORMA BALANCE SHEET

ASSETS

CURRENT ASSETS

Cash Balances Accounts Receivable – Net Total Current Assets	\$204,147 <u>\$-0-</u> \$204,147
PROPERTY	φ204,147
Facility Improvements Equipment (net of depreciation) Total Property	\$-0- <u>\$ 470,520</u> \$ 470,520
INTANGIBLE ASSETS	
Project Start-Up Costs and Application Fees	\$ 30,000
TOTAL ASSETS	\$ 704,667
LIABILITIES AND NET ASSETS	
CURRENT LIABILITIES	\$ -0-
LONG-TERM LIABILITES	
Equipment Loan Working Capital Loan	\$ 435,000 \$ 100,000
Total Long-Term Liabilities	\$ 535,000
TOTAL LIABILITIES	\$ 535,000
LLC CAPITAL	\$ 169,667
TOTAL LIABILITIES AND LLC CAPITAL	\$ 704,667



Project # 132131 BFA Attachment A

٦

termina (St.Mary's Center, Ind			
Balance Sheet and Income Statements				
For	the period 1/1/12-12/	31/14		
	2014	2013	2012	
na ar an	Balance Sheet			
Assets				
Cash, cash equivalents and				
short-term investments	\$2,222,903	\$2,138,965	\$2,047,871	
Total Accounts Receivable & Other Current Assets	\$1,044,916	\$1,029,229	\$1,023,581	
Total Fixed Assets	\$6,093,371	\$6,143,871	\$6,514,502	
Total Other Restrticted Assets	\$908,692	\$1,013,675	\$1,008,888	
Total Assets	\$10,269,882	\$10,325,740	\$10,594,842	
Liabilities and Equity	······			
Total Accounts Payable	\$483,374	\$496,808	\$601,188	
Total Other Current Liabilities	\$927,516	\$876,736	\$892,587	
Total Current Liabilities	\$1,410,890	\$1,373,544	\$1,493,775	
Total Long Term Liabilities	\$2,001,226	\$2,280,000	\$2,640,837	
Total Liabilities	\$3,412,116	\$3,653,544	\$4,134,612	
Equity				
Total Equity	<u>\$6,857,766</u>	<u>\$6,672,196</u>	\$6,460,230	
Total Liabilities and Equity	<u>\$10.269.882</u>	<u>\$10.325.740</u>	\$10.594.842	
	Income Statement			
Revenues	\$9,320,481	\$9,026,409	\$9,273,283	
Expenses	\$8,660,719	\$8,298,388	\$8,140,937	
Total Other Income/(Expense)	(\$474,192)	(\$516,055)	(\$579,889	
Total Net Income	\$185.570	\$211.966	\$552,457	

Г

sc. - s

Project # 132131 BFA Attachment B

				ce Sheet of Center, Inc	9. K	÷	2	
1	ASSETS		•					5 9 1
	Cash/Working Capital Diagnostic and Trestmer Total Assets	nt Center/Lease I	Hold Impro	, estnente	•	•	\$162,848 <u>558,802</u> \$721,850	•
	LIABILITIES	÷		•.			*	
	Loan (Leese Hold Impro Long Term Debt/Workin Long Term Debt/Project Total Liabilities	g capital Loans/(Subvention	n Agreemeni)	÷	:	\$501,747 162,848 <u>57,055</u> \$721,650	
	Equity	-		•			\$0	

• •

.

•

.

CON#142069	Bethany Nursing Home &	Health Related Facility				
BFA Attachment A						
	2013	2012	2011			
CURRENT ASSETS	\$2,942,714	\$2,364,591	\$2,348,966			
FIXED ASSETS	4,311,390	4,576,400	4,933,732			
TOTAL ASSETS	\$7,254,104	\$6,940,991	\$7,282,698			
CURRENT LIABILITIES	992,529	1,233,710	1,197,172			
LONG TERM LIABILITIES	4,610,086	4,358,066	4,644,510			
TOTAL LIABILITIES	\$5,602,615	\$5,591,776	\$5,841,682			
WORKING CAPITAL POSITION	\$1,950,185	\$1,130,881	\$1,151,794			
NET ASSET POSITION	\$1,651,489	\$1,349,215	\$1,441,016			
REVENUES	\$10,419,005	\$9,612,722	\$8,969,020			
EXPENSES	10,200,955	9,721,549	9,103,168			
EXCESS OF REVENUES OVER	EXPENSES \$218,050	(\$108,827)	(\$134,148)			
NUMBER OF BEDS	120	122	122			
OCCUPANCY	96.90%	91.82%	94.41%			
MEDICAID	61.60%	65.04%	59.42%			
MEDICARE	15.90%	17.54%	15.95%			
PRIVATE PAY	22.50%	17.42%	24.63%			

CON# 142069 BFA Attachment B

Pro Forma Balance Sheet

ASSETS	
2 M M M ()	
Cash	\$279,826
Moveable Equipment	27,207
Leasehold Improvements	54,838
TOTAL ASSETS	\$361,871
LIABILITIES	\$0
NET ASSETS	\$361,871

Bethany Nursing Home & Health Related Facility, Inc. Balance Sheet - Unaudited

2014

	Ma	nor
	12.31.2014	12.31.2013
CURRENT ASSETS		<u>*</u>
Cash and cash equivalents - operating	\$ 710,786	\$ 902,353
Reserve Cash - savings (unrestricted)	71,726	121,726
Resident accounts receivable	1,731,652	1,539,421
Prepaid expenses and other current assets	86,195	379,214
Assets limited as to use: Mortgage escrows		-
TOTAL CURRENT ASSETS	\$ 2,600,359	2,942,714
a.		
Assets limited as to use		
Cash held in trust for residents	14,031	11,604
Due from affiliated entity	1,182,012	1,182,012
Endowment	-	-
Net investment in direct financing lease		-
Property and equipment	2,895,747	3,117,774
Deferred financing costs, net		-
TOTAL ASSETS	\$ 6,692,149	\$ 7,254,104
	10100 ALC: 10100 ALC: 10100	
LIABILITIES AND NET ASSETS (DEFICIT)		
ERDENIES AND NET ASSETS (DEFICIT)		
CURRENT LIABILITIES		
Accounts payable & accrued expenses	\$ 422,201	\$ 602,238
Accounts payable & accrued expenses Accrued payroll & related expenses	\$ 422,201 400,680	
	•	373,435
Accrued payroll & related expenses	•	373,435
Accrued payroll & related expenses Due to third party payor	•	373,435 9,046 -
Accrued payroll & related expenses Due to third party payor Accrued interest	400,680	373,435 9,046 - 7,810
Accrued payroll & related expenses Due to third party payor Accrued interest Cash held in trust for residents TOTAL CURRENT LIABILITIES	400,680	\$ 602,238 373,435 9,046 - 7,810 992,529
Accrued payroll & related expenses Due to third party payor Accrued interest Cash held in trust for residents TOTAL CURRENT LIABILITIES	400,680 	373,435 9,046 - 7,810 992,529
Accrued payroll & related expenses Due to third party payor Accrued interest Cash held in trust for residents TOTAL CURRENT LIABILITIES LONG TERM LIABILITIES Mortgage / Capital Lease	400,680 	373,435 9,046 - 7,810 992,529 4,346,799
Accrued payroll & related expenses Due to third party payor Accrued interest Cash held in trust for residents TOTAL CURRENT LIABILITIES	400,680 	373,435 9,046 - 7,810 992,529 4,346,799
Accrued payroll & related expenses Due to third party payor Accrued interest Cash held in trust for residents TOTAL CURRENT LIABILITIES LONG TERM LIABILITIES Mortgage / Capital Lease Notes Payable	400,680 	373,435 9,046 - 7,810
Accrued payroll & related expenses Due to third party payor Accrued interest Cash held in trust for residents TOTAL CURRENT LIABILITIES LONG TERM LIABILITIES Mortgage / Capital Lease Notes Payable Refundable fees	400,680 	373,435 9,046 - 7,810 992,529 4,346,799 263,287 -
Accrued payroll & related expenses Due to third party payor Accrued interest Cash held in trust for residents TOTAL CURRENT LIABILITIES LONG TERM LIABILITIES Mortgage / Capital Lease Notes Payable Refundable fees Due to affiliated entities TOTAL LIABILITIES	400,680 	373,435 9,046 - 7,810 992,529 4,346,799
Accrued payroll & related expenses Due to third party payor Accrued interest Cash held in trust for residents TOTAL CURRENT LIABILITIES LONG TERM LIABILITIES Mortgage / Capital Lease Notes Payable Refundable fees Due to affiliated entities	400,680 <u>12,813</u> 835,694 4,040,415 225,680 <u>5,101,789</u>	373,435 9,046 - 7,810 992,529 4,346,799 263,287 - 5,602,615
Accrued payroll & related expenses Due to third party payor Accrued interest Cash held in trust for residents TOTAL CURRENT LIABILITIES LONG TERM LIABILITIES Mortgage / Capital Lease Notes Payable Refundable fees Due to affiliated entities TOTAL LIABILITIES Net assets (Deficit):	400,680 	373,435 9,046 - 7,810 992,529 4,346,799 263,287 -

Project #142069 BFA Attachment C (cont.)

Bethany Nursing Home & Health Related Facility, Inc. Statement of Operations and Changes in Net Assets (Deficit) - unaudited 2014

YTD

Revenu	es:		
	Operating Revenue	\$	10,436,710
	Ancillary Revenue		173,075
	Total revenue	\$	10,609,785
Expense	es:		
	Salaries & Wages - Manor	\$	4,346,981
	Salaries & Wages - Shared Service	1870	1,636,737
	Employee Benefits		1,620,818
	Professional Fees		1,093,371
	Food		342,862
	General Supplies		885,953
	Purchased Services		342,974
	Bad Debt		179,950
	Interest		360,260
	Depreciation		399,195
	Utilities		164,301
	Insurances		95,452
	Sewer Tax		7,868
	Advertising		87,786
	Miscellaneous		321,442
	S.S. Allocations		(1,306,428)
	Total expenses	\$	10,579,522
	Income (Loss) from Operations	\$	30,263

CON#142222

BFA Attachment B

ASSETS:	
Cash	\$805,836
Moveable Equipment	188,154
leasehold Improvements	1.389.990
TOTAL ASSETS	\$2,383,980
LIABILITIES: Working Capital Loan Bank Loan TOTAL LIABILITIES	\$402,918 1.420.330 \$1,823,248
NET ASSETS	\$560,732

The Birthing Center of NY Inc.

Project# 151166 BFA Attachment-B

Establish and Construct a Freestanding Birthing Center

Pro Forma Balance Sheet

ASSETS

Cash	\$186,986
Leasehold Improvements	\$32,452
Equipment	\$103,328
TOTAL ASSETS	\$322,766

MEMBER EQUITY

Member Equity

\$322,766

TOTAL MEMBER EQUITY \$322,766

Note: As a recently-formed entity, The Birthing Center of NY Inc. has no assets and liabilities.

Project #151169 BFA Attachment B

MS ACQUISITION III, LLC d/b/a Westchester Center for Renal Care BALANCE SHEET January 1, 2016

ASSETS

CURRENT ASSETS

3

Cash	\$	350,000
TOTAL CURRENT ASSETS	-	350,000
PROPERTY, PLANT, & EQUIPMENT		400,000
TOTAL ASSETS	\$	750,000
LIABILITIES AND NET ASSETS		
CURRENT LIABILITIES		
Accounts Payable	\$	22,085
TOTAL CURRENT LIABILITIES		22,085
LONG-TERM LIABILITIES		
Due to Related Party: Westchester Center	-	175,000
TOTAL LIABILITIES		197,085
EQUITY		
Members' Equity		552,915
TOTAL NET ASSETS		552,915
TOTAL LIABILITIES AND NET ASSETS	\$	750,000
.114.		

PARKVIEW OPERATING CO., LLC d\b\a WESTCHESTER CENTER FOR REHABILITATION & NURSING

BALANCE SHEET December 31, 2014 and 2013

ASSETS

		2014		2013
CURRENT ASSETS			1000000000	
Cash & Cash Equivalents	\$	186,297	\$	124,564
Accounts Receivable, net of allowance for doubtful				
accounts of \$700,000 in 2014 and \$750,000 in 2013.		3,885,202		5,537,863
Prepaid expenses		151,712		137,309
TOTAL CURRENT ASSETS		4,223,211		5,799,736
PROPERTY AND EQUIPMENT, at cost less				
accumulated depreciation		4,241,164		4,326,229
DUE FROM RELATED PARTY		408,922		408,922
EXCHANGES		244,990		-
RESIDENT FUNDS		89,301		108,447
TOTAL ASSETS	\$	9,207,588	\$	10,643,334
LIABILITIES AND MEMBER	S' EQUITY			
CURRENT LIABILITIES				
Accounts Payable	\$	3,111,390	\$	3,903,711
Equipment Obligations, Current Portion		417,157		521,959
Accrued Payroll and Payroll Taxes Payable		624,863		616,183
Accrued Expenses & Taxes		46,056		22,968
HITNY Payable, Current Portion		8,256		8,256
Due to Third Party and Private Payors		15,441		93,391
TOTAL CURRENT LIABILITIES		4,223,163		5,166,468
LONG TERM LIABILITIES		4		
DUE TO RELATED PARTY		1,460,190		1,792,940
EXCHANGES		-		15,073
HITNY PAYABLE, NET OF CURRENT PORTION		63,984		72,240
NOTES PAYABLE - PRIOR OWNER		836,249		1,086,249
EQUIPMENT OBLIGATIONS, NET OF CURRENT PORTION		1,131,351		1,457,618
RESIDENT FUNDS PAYABLE		128,251		143,502
TOTAL LIABILITIES		7,843,188		9,734,090
EQUITY				
MEMBERS' EQUITY		1,364,400		909,244
TOTAL MEMBERS' EQUITY		1,364,400		909,244
TOTAL LIABILITIES AND MEMBERS' EQUITY	\$	9,207,588	\$	10,643,334

PARKVIEW OPERATING CO., LLC d\b\a WESTCHESTER CENTER FOR REHABILITATION & NURSING

÷.

Sample Contraction and the

STATEMENT OF OPERATIONS Year Ended December 31, 2014 and the 245 Days Ended December 31, 2013

	proprietation and	2014	pre-sound states	2013
Total Revenue from Patients	\$	21,980,379	\$	13,734,485
Operating Expenses:				
Nursing & Medical		7,776,089	35	5,113,169
Therapy & Ancillaries		2,219,390		1,372,674
Social Services		493,680		227,495
Leisure Time Activities		474,479		243,942
Cleanliness & Safety		1,381,518		918,943
Food & Nutrition		1,862,605		1,167,682
General & Administrative		3,231,066		1,922,792
Property		2,680,937		1,604,748
Non Comparable		520,775		312,026
Total Operating Expenses		20,640,539		12,883,471
Income from Operations	1	1,339,840		851,014
Other Income		757,566		6
Net Income	\$	2,097,406	\$	851,020

ISLAND REHABILITATIVE SERVICES CORP. AND AFFILIATES CONSOLIDATED BALANCE SHEETS DECEMBER 31, 2014 AND 2013

4 0612/10	2014	2013
ASSETS		
Current assets: Cash	\$ 1,379,367	\$ 102,048
Patient services receivable, net Due from Shareholder	3,994,195 648,927	4,120,308
Medical and pharmacy supplies Deferred tax asset, current	357,894 82,997	420,634
Prepaid expenses and other current assets	498,724	612,769
Total current assets	6,962,104	5,255,759
Property and equipment, net	2,878,125	3.376.594
Other assets: Due from affiliates Note receivable	- 559,292	35,318 594,292
Cash surrender value of life insurance policies Deferred tax asset Other assets	1,987,910 723,816 123,050	2,427,968
Total other assets	3,394,068	3,194,278
TOTAL ASSETS	\$ 13,234,297	\$ 11,826,631
LIABILITIES AND DEF		* Pressed in the local division in the local
Current liabilities:	0.000	•
Notes payable to bank, current Current portion of capital lease obligations Accounts payable and accrued expenses Deferred rent - current portion	\$ 200,500 43,588 4,822,289 123,029	\$ 420,500 71,462 4,583,614
Total current liabilities	5,189,406	5.215.202
Long-term liabilities:		
Note payable to bank, less current portion Capital lease obligations, net of current portion	498,336 -	680,000 43,588
Due to affiliates	1,399,186 600,000	998,025 600,000
Promissory note - member Subordinated loans payable - related parties	8,769,963	9,218,805
Due to members	177,223	177,223
Deferred rent - net of current portion	500,177	558,346
Total long-term liabilities	11,944,885	12,275,987
Total liabilities	17.134.291	17,491,189
Commitments and contingencies .		
Equity (deficit): Controlling interest: Common stock - 200 shares authorized; 133.326 shares issued	30,000	30,000
Accumulated deficit	(3,913,883)	(5,520,217)
Total controlling interest	(3,883,883)	(5,490,217)
Non-controlling interest	(16,111)	(174,341)
Total deficit	(3.899.994)	(5.664.558)
TOTAL LIABILITIES AND DEFICIT	\$ <u>13,234,297</u>	\$11.826.631

Project #151169 BFA Attachment D (cont.)

	2014	2013
Patient service revenue Less: provision for uncollectible accounts	\$ 37,058,594 1 (174.804)	36,234,370 (<u>379,955</u>)
Net patient service revenue	36.883.790	35,854,415
Operating expenses: Patient care costs General and administrative expenses Depreciation and amortization	23,427,909 9,739,364 697,475	23,534,723 9,228,834 693,466
Total operating expenses	33,864,748	33,457,023
Operating income	3.019.042	2,397,392
Other income (expense): Other income Interest expense	221,189 (582.676)	164,544 (165,917)
Other expense, net	(361.487)	(1.373)
Income before provision for (benefit from) income taxes	2,657,555	2,396,019
Provision for (benefit from) income taxes	(747,009)	41,955
Net income	3,404,564	2,354,064
Less: income attributable to non-controlling interest	1,798,230	1.363,864
NET INCOME ATTRIBUTABLE TO CONTROLLING INTEREST	\$ <u>1,606,334</u> \$	990,200

CON 142278 Nesconset ZJ 1 LLC d/b/a Nesconset Center for Nursing and Rehabilitation

	Pre and F	Post Ow	nership of Realty		
Current Owners			Proposed Owners		
Nesconset NC Realty, LLC		100%	Nesconset ZJ Realty 1 LLC		100%
Robert Heppenheimer	33.34%		RL Nesconset Investors LLC	50%	
Anupadevi Lamba	33.33%		Jonah Jay Lobell-50%		
Smita Lodha	33.33%		Leslie Rieder-50%		
			100 Southern Boulevard, LLC	50%	
			Zev Farkas-50%		
	•		Joseph Schlanger-50%		
Islip DC Realty, LLC		100%	Central Island Realty 1 LLC		100%
Robert Heppenheimer	33.34%		RL Nesconset Investors LLC	50%	
Anupadevi Lamba	33.33%		Jonah Jay Lobell-50%		
Smita Lodha	33.33%		Leslie Rieder-50%		
			575 Clayton Street LLC	50%	
			Zev Farkas-50%		
	1. C		Joseph Schlanger-50%		
MDDC Realty, LLC		100%	Middle Island Realty1 LLC		100%
Robert Heppenheimer	33.34%		RL Nesconset Investors LLC	50%	
Anupadevi Lamba	33.33%		Jonah Jay Lobell-50%		
Smita Lodha	33.33%		Leslie Rieder-50%		
			45 Rocky Point Road LLC	50%	
			Zev Farkas-50%		
			Joseph Schlanger-50%		
			Construction of the second		

BFA Attachment C CON #142278

NESCONSET ZJ 1 LLC (a limited liability company) BALANCE SHEET JANUARY 1, 2016

ASSETS

Current assets		
Cash and cash equivalents		\$ 6,200,000
Supplies on hand	2	 10,000
Total current assets		 6,210,000
Property and equipment - net		1,050,000
Intangible assets - net		 100,000
TOTAL ASSETS		\$ 7,360,000

LIABILITIES AND MEMBERS' EQUITY

Current liabilities Working capital loan Total liabilities

Members' equity

TOTAL LIABILITIES AND MEMBERS' EQUITY

\$	3,100,000
1	3,100,000
	4,260,000

\$ 7,360,000

See summary of significant assumptions and accounting policies and accountants' report.

2

BFA Attachment D CON # 142278

Nesconset Acquisition LLC d/b/a Nesconset Center for Nursing and Rehabilitation	<u>2014</u>	<u>2013</u>	<u>2012</u>
Current Assets	\$6,050,193	\$7,156,978	\$7,637,524
Fixed Assets	\$5,868,765	\$5,636,222	\$4,799,322
Total Assets	\$11,918,958	\$12,793,200	\$12,436,846
Current Liabilities	\$7,495,082	\$7,865,165	\$7,740,031
Long Term Liabilities	\$1,446,660	\$1,472,749	\$1,370,864
Total Liabilities	\$8,941,742	\$9,337,914	\$9,110,895
Net Assets	\$2,977,216	\$3,455,286	\$3,325,951
Working Capital Position	-\$1,444,889	-\$708,187	-\$102,507
Operating Revenues	\$33,837,555	\$35,319,292	\$35,367,559
Operating Expenses	\$35,521,485	\$35,183,203	\$34,932,122
Operating Net Income	-\$1,683,930	\$136,089	\$435,437

Nesconset Center for Nursing and Rehabilitation

The following table shows how this nursing home performs in key quality measure areas.

Percentage of residents who	Performance Ranking
Self-report moderate to severe pain (short stay) Reporting period: January to December 2014	***
6.7% This Facility 13.7% State average 18.3% National average	4 out of 5 stars
Whave pressure sores that are new or worsened Reporting period: January to December 2014	***
0.8% This Facility 1.0% State average 0.9% National average	3 out of 5 stars
Were given, appropriately, the seasonal influenza vaccine (short stay)	***
Reporting period: January to December 2014	3 out of 5 stars
85.7% This Facility 84.7% State average 82.8% National average	
Were given, appropriately, the pneumococcal vaccine Reporting period: January to December 2014	**
84.2% This Facility 83.3% State average 81.9% National average	2 out of 5 stars
Wewly received an antipsychotic medication Reporting period: January to December 2014	***
1.0% This Facility2.3% State average2.4% National average	4 out of 5 stars
Weeded increased help with daily activities (long stay) Reporting period: April to December 2014	***
	3 out of 5 stars

14.7% This Facility	
14.4% State average	
15.6% National average	
Self-report moderate to severe pain (long stay) Reporting period: April to December 2014	**
Reporting period. April to December 2014	
2.9% This Facility	3 out of 5 stars
4.9% State average 7.4% National average	
Have pressure sores (long stay)	
Reporting period: April to December 2014	
8.9% This Facility	2 out of 5 stars
7.5% State average	
5.9% National average	
QLose too much weight (long stay)	
Reporting period: April to December 2014	
2.8% This Facility	5 out of 5 stars
6.1% State average	
7.0% National average	
Observation Control of their bowels or bladder (long stay, low risk)	
Reporting period: April to December 2014	
57.4% This Facility	2 out of 5 stars
45.8% State average	
45.0% National average	
W Had a catheter inserted and left in their bladder (long stay)	
Reporting period: April to December 2014	
2.1% This Facility	3 out of 5 stars
2.6% State average	
3.1% National average	
Pad a urinary tract infection (long stay)	
Reporting period: April to December 2014	
2.9% This Facility	4 out of 5 stars
5.5% State average	
5.7% National average	
QHave depressive symptoms (long stav)	
Whave depressive symptoms (long stay) Reporting period: April to December 2014	\Rightarrow
	5 out of 5 stars

0.4% This Facility 11.4% State average	
6.0% National average	
Were physically restrained (long stay)	☆
Reporting period: April to December 2014	
3.1% This Facility	1 out of 5 stars
1.5% State average 1.1% National average	
@Experienced one or more falls with major injury (long stay)	
Reporting period: April to December 2014	
2.9% This Facility	3 out of 5 stars
2.7% State average	
3.2% National average	
Were given, appropriately, the seasonal influenza vaccine (long	
stay)	222
Reporting period: April to December 2014	3 out of 5 stars
96.6% This Facility	
94.8% State average	
92.6% National average	
Were given, appropriately, the pneumococcal vaccine (long	
stay)	
Reporting period: April to December 2014	2 out of 5 stars
96.4% This Facility	
96.7% State average	
93.8% National average	
Provide an antipsychotic medication (long stay)	
Reporting period: April to December 2014	
22.1% This Facility	2 out of 5 stars
17.6% State average	
19.3% National average	

Nesconset Center for Nursing and Rehabilitation

Inspection Report Report Period: June 2011 to May 2015

This report displays citations for Certification Surveys and Complaint Surveys during the reporting period.

Summary

This table summarizes the citations in the details section of this report and compares them against the statewide average.

Measure	This Facility	Statewide Average
Standard Health Deficiencies	23	23
Life Safety Code Deficiencies	6	12
Total Deficiencies	29	35
Deficiencies Related to Actual Harm or Immediate Jeopardy	0	1
% of Deficiencies Related to Actual Harm or Immediate Jeopardy	0%	3%

Project # 142279 BFA Attachment-A

CON- 142279

Huntington Acquisition 1, LLC DBA- Hilaire Rehab & Nursing

Pre and Post Ownership of Realty

Current Owners

Proposed Owners

Leslie Rieder-50%

Skillaire LLC	100%	Huntington Realty 1, LLC	100%
Ajay Lodha	33.33%	9 Hillaire Drive, LLC	50%
Robert Heppenheimer	33.34%	Zev Farkas-50%	
Anupadevi Lamba	33.33%	Joseph Schlanger-50%	
		RL Nesconset Investors, LLC	50%
		Jonah Lobell-50%	

Project#142279 Attachment# D

Financial Summary

Hilaire Farm Skilled Living & Rehabilitation Center, LLC d/b/a Hilaire Rehab & Nursing

FISCAL PERIOD ENDED	12/31/2013	12/31/2012	12/31/2011
ASSETS - CURRENT ASSETS - FIXED AND OTHER	\$2,721,000 1,409,000	\$2,916,000 1,412,000	\$2,471,000 1,405,000
LIABILITIES - LONG-TERM EQUITY	4,340,000 <u>315,000</u> (\$525,000)	4,103,000 400,000 (\$175,000)	3,463,000 479,000 (\$66,000)
INCOME EXPENSE	\$8,349,000 8,698,000	\$8,811,000 <u>8,920,000</u>	\$8,935,000 9,090,000
NET INCOME	(\$349,000)	(\$109,000)	(\$155,000)
NUMBER OF BEDS	76	76	76
PERCENT OF OCCUPANCY (DAYS)	85.11%	89.69%	84.80%
PERCENT OCCUPANCY (DAYS):			
MEDICAID	64.87%	64.28%	64.02%
MEDICARE	24.43%	19.34%	22.34%
PRIVATE/OTHER	10.70%	16.38%	13.64%
Average Working Capital Average Net Assets Average Net Income (Loss) Average Occupancy	(\$1,266,000) (\$255,333) (\$204,333) 86.53%		

Hilaire Farm Skilled Living & Rehabilitation Center, LLC d/b/a Hilaire Rehab & Nursing and Skillaire, LLC

CONSOLIDATED BALANCE SHEET December 31, 2014 and 2013

ASSETS

		2014		2013
CURRENT ASSETS				
Cash and cash equivalents	в	17,887	67	29 901
Cash - escrow account	•	99 318	•	08 170
Accounts receivable, net of an allowance for		0		02.00
doubtful accounts of \$503,167 and \$504,928 for				
December, 31, 2014 and 2013, respectively.		2.442.337		2 351 116
Due from Medicaid		177 066		267 838
Security deposits		502		12,008
Prepaid expenses and other current assets		152,201		106.322
TOTAL CURRENT ASSETS		2,889,311		2.856.435
Patient fung		25,364		24.149
Unamortized costs, net of amortization		63,045		81,062
Goodwill		795.250		795 250
Property and equipment, at cost, less				004'00
accumulated depreciation		4.004.209		4 077 665
TOTAL ASSETS	ଜ	7,777,179	\$	7,834,561
TAPILITIES AND STUDIES				

LIABILITIES AND EQUITY

CURRENT LIABILITIES				
Accounts payable and accrued expenses	69	835.265	69	884.0
Accrued payroll and payroll taxes payable		184 304		0 800
Payable to third party and private payors		173,335		180.4
Security deposits				40.00
Current portion of long - term debt		183,659		278,50
TOTAL CURRENT LIABILITIES		1,376,563		1.611.0
Patient Fund		21.942		22.6:
Due to related parties		2.173,610		1 421 6
Long term debt - less current portion above		3.092.243		3 568 7
Contingencies				5.000.0
TOTAL LIABILITIES		6 664 358		6 624 O
EQUITY		2001-0010		011000
Members' Deficit		(637.770)		(524.8)
Noncontrolling Interest		1,750,591		1,735.34
TOTAL EQUITY		1,112,821		1.210.52
TOTAL LIABILITIES AND EQUITY	ക	7.777.179	G	7,834,56

Hilaire Farm Skilled Living & Rehabilitation Center, LLC BFA Attachment-E Cont d/b/a Hilaire Rehab & Nursing and Skillaire, LLC

CONSOLIDATED STATEMENT OF INCOME Years Ended December 31, 2014 and 2013

	2014	2013
REVENUE		
Total patient service income	\$ 8,084,154	\$ 8,269,198
Other operating income	22,325	79,603
TOTAL REVENUE	8,106,479	 8,348,801
OPERATING EXPENSES		
Administrative services	884,959	1,101,275
Fiscal services	170,473	171,768
Plant, operations and maintenance	888,342	804,531
Patient food services	827,451	795,359
Housekeeping services	332,837	328,746
Laundry services	122,403	131,105
Nursing administration	887,705	801,125
Medical care services	132,192	184,972
Leisure time activities	218,122	217,680
Social services and admitting	124,355	220,035
Ancillary service centers	769,155	968,956
Program service centers	2,575,199	2,594,929
Medicaid assessment	360,991	311,665
TOTAL OPERATING EXPENSES	 8,294,184	 8,632,146
NET LOSS	(187,705)	(283,345)
Net Income attributable to Noncontrolling		
Interest (Skillaire, LLC)	 (15,244)	(66,066)
NET LOSS - attributable to		
Hilaire Farm Skilled Living & Rehabilitation Center, LLC	\$ (202,949)	\$ (349,411)

Hilaire Farm Skilled Living & Rehabilitation Center, LLC d/b/a Hilaire Rehab & Nursing and Skillaire, LLC

CONSOLIDATED STATEMENT OF CHANGES IN EQUITY

For the Years Ending December 31, 2014 and 2013

	•	Members' Equity	No	ncontrolling Interest	 Total
Balance at December, 31, 2012	\$	(175,410)	\$	1,329,281	\$ 1,153,871
Contributions - net of distributions		-		340,000	340,000
Net (Loss) / Income		(349,411)		66,066	 (283,345)
Balance at December, 31, 2013		(524,821)		1,735,347	1,210,526
Contributions - net of distributions		90,000			90,000
Net (Loss) / Income		(202,949)	Total Contraction	15,244	 (187,705)
Balance at December, 31, 2014	\$	(637,770)	\$	1,750,591	\$ 1,112,821

HUNTINGTON ACQUISITION 1 LLC (a limited liability company) BALANCE SHEET JANUARY 1, 2016

Project# 142279 BFA Attachment-E

ASSETS

Current assets Cash and cash equivalents Supplies on hand Total current assets

Property and equipment - net Inrangible assets - net

TOTAL ASSETS

LIABILITIES AND MEMBERS' EQUITY

Current liabilities Working capital loan Total liabilities

Members' equity

TOTAL LIABILITIES AND MEMBERS' EQUITY

\$ 1	1,620,000
	10,000
1	1,630,000
	500,000
	100,000
\$	2,230,000

\$ 810,000
 810,000
1,420,000

\$

2,230,000

Hilaire Rehab & Nursing

The following table shows how this nursing home performs in key quality measure areas.

Percentage of residents who	Performance Ranking
Self-report moderate to severe pain (short stay) Reporting period: January to December 2014	★
24.8% This Facility 13.7% State average 18.3% National average	1 out of 5 stars
Whave pressure sores that are new or worsened Reporting period: January to December 2014	☆☆☆
0.6% This Facility 1.0% State average 0.9% National average	3 out of 5 stars
Were given, appropriately, the seasonal influenza vaccine (short stay)	☆☆☆
Reporting period: January to December 2014	3 out of 5 stars
88.3% This Facility 84.7% State average 82.8% National average	
Were given, appropriately, the pneumococcal vaccine Reporting period: January to December 2014	***
86.9% This Facility 83.3% State average 81.9% National average	3 out of 5 stars
Wewly received an antipsychotic medication Reporting period: January to December 2014	☆☆☆
1.6% This Facility2.3% State average2.4% National average	3 out of 5 stars
Needed increased help with daily activities (long stay) Reporting period: April to December 2014	***
	4 out of 5 stars

9.3% This Facility 14.4% State average	
15.6% National average	
@Self-report moderate to severe pain (long stay) Reporting period: April to December 2014	**
6.0% This Facility 4.9% State average 7.4% National average	2 out of 5 stars
Whave pressure sores (long stay) Reporting period: April to December 2014	***
6.8% This Facility7.5% State average5.9% National average	3 out of 5 stars
Observation Constant Consta	***
3.6% This Facility6.1% State average7.0% National average	5 out of 5 stars
Observation Control of their bowels or bladder (long stay, low risk) Reporting period: April to December 2014	***
40.9% This Facility 45.8% State average 45.0% National average	3 out of 5 stars
Whad a catheter inserted and left in their bladder (long stay) Reporting period: April to December 2014	***
0.0% This Facility 2.6% State average 3.1% National average	5 out of 5 stars
Whad a urinary tract infection (long stay) Reporting period: April to December 2014	***
4.7% This Facility5.5% State average5.7% National average	3 out of 5 stars
Whave depressive symptoms (long stay) Reporting period: April to December 2014	***
	4 out of 5 stars

1.8% This Facility 11.4% State average6.0% National average	
Were physically restrained (long stay) Reporting period: April to December 2014	☆☆
2.3% This Facility	2 out of 5 stars
1.5% State average 1.1% National average	
Experienced one or more falls with major injury (long stay) Reporting period: April to December 2014	**
3.5% This Facility 2.7% State average	2 out of 5 stars
3.2% National average	
Were given, appropriately, the seasonal influenza vaccine (long stay)	☆
Reporting period: April to December 2014	1 out of 5 stars
81.8% This Facility 94.8% State average 92.6% National average	
Were given, appropriately, the pneumococcal vaccine (long stay)	\Rightarrow
Reporting period: April to December 2014	4 out of 5 stars
99.4% This Facility 96.7% State average	
93.8% National average	
Received an antipsychotic medication (long stay) Reporting period: April to December 2014	☆☆☆
15.9% This Facility	3 out of 5 stars
17.6% State average 19.3% National average	

Hilaire Rehab & Nursing

Inspection Report Report Period: June 2011 to May 2015

This report displays citations for Certification Surveys and Complaint Surveys during the reporting period.

Summary

This table summarizes the citations in the details section of this report and compares them against the statewide average.

Measure	This Facility	Statewide Average
Standard Health Deficiencies	42	23
Life Safety Code Deficiencies	29	12
Total Deficiencies	71	35
Deficiencies Related to Actual Harm or Immediate Jeopardy	0	1
% of Deficiencies Related to Actual Harm or Immediate Jeopardy	0%	3%

Evergreen Valley Nursing Home & Affiliate, Eight Mickel Street Corporation Financial Summary - Consolidating

	Internal	Audited	Audited	Audited
Financial Summary	12/30/2014	12/31/2013	12/31/2012	12/31/2011
Current Assets		\$824,073	\$776,070	\$750,383
Non-Current Assets		\$548,790	\$538,706	\$619,352
Total Assets		\$1,372,863	\$1,314,776	\$1,369,735
Current Liabilities		\$2,643,218	\$2,674,622	\$2,174,292
Long Term Liabilities		\$1,283,338	\$285,173	\$410,747
Total Liabilities		\$3,926,556	\$2,959,795	\$2,585,039
Net Assets		(\$2,553,693)	(\$1,645,019)	(\$1,215,304)
Working Capital Position		(\$1,819,145)	(\$1,898,552)	(\$1,423,909)
Operating Revenues	\$5,255,358	\$4,781,847	\$5,177,290	\$4,760,074
Operating Expenses	\$5,345,281	\$6,195,388	\$6,056,255	\$5,738,691
Operating Net Income	(\$89,923)	(\$1,413,541)	(\$878,965)	(\$978,617)

Evergreen Valley Nursing Home

Financial Summary - Facility

	Internal	Audited	Audited
Financial Summary	12/30/2014	12/31/2013	12/31/2012
Current Assets	\$2,023,926	\$819,241	\$770,965
Non-Current Assets	\$2,386,186	\$245,838	\$186,303
Total Assets	\$4,410,112	\$1,065,079	\$957,268
Current Liabilities	\$2,024,186	\$2,402,699	\$2,431,017
Long Term Liabilities	\$5,006,410	\$2,630,824	\$1,406,637
Total Liabilities	\$7,030,596	\$5,033,523	\$3,837,654
Net Assets	(\$2,620,484)	(\$3,968,444)	(\$2,880,386)
Working Capital Position	(\$260)	(\$1,583,458)	(\$1,660,052)
Operating Revenues	\$5,255,358	\$4,781,847	\$5,177,290
Operating Expenses	\$5,345,281	\$6,374,772	\$6,227,621
Operating Net Income	(\$89,923)	(\$1,592,925)	(\$1,050,331)

PRNC Operating, LLC d/b/a Plattsburgh Rehabilitation & Nursing Center (Formerly Evergreen Valley Nursing Home) 89-Bed Residential Health Care Facility

PRO FORMA BALANCE SHEET - OPERATIONS

ASSETS

Operations		\$1,090,000
Working Capital	10	\$996,438
TOTAL ASSETS		\$2,086,438

LIABILITIES AND EQUITY

LIABILITIES	
Acquisition Loan	\$0
Working Capital Loan	\$0
TOTAL LIABILITIES	\$0
MEMBER EQUITY	\$2,086,438
TOTAL LIABILITIES AND MEMBER EQUITY	\$2,086,438

PRNC Operating, LLC d/b/a Plattsburgh Rehabilitation & Nursing Center (Formerly Evergreen Valley Nursing Home) 89-Bed Residential Health Care Facility

PRO FORMA BALANCE SHEET - REALTY

ASSETS

Property Acquisition	· ·	\$1,610,000
TOTAL ASSETS		\$1,610,000

LIABILITIES AND EQUITY

Acquisition Loan	\$1,610,000
TOTAL LIABILITIES	\$1,610,000
MEMBER EQUITY	\$0
TOTAL LIABILITIES AND MEMBER EQUITY	\$1,610,000

PRNC Operating, LLC d/b/a Plattsburgh Rehabilitation & Nursing Center (Formerly Evergreen Valley Nursing Home) 89-Bed Residential Health Care Facility

PRO FORMA BALANCE SHEET - OPERATIONS + REALTY

ASSETS

Operations + Property Acquisition	\$2,700,000
Working Capital	\$996,438
TOTAL ASSETS	\$3,696,438

LIABILITIES AND EQUITY

MEMBER EQUITY

LIABILITIES Acquisition Loan Working Capital Loan	\$1,610,000 \$0
TOTAL LIABILITIES	\$1,610,000
MEMBER EQUITY	\$2,086,438
TOTAL LIABILITIES AND	

\$3,696,438

151014 PRNC Operating, LLC d/b/a Plattsburgh Rehabilitation & Nursing Center

Combined Financials for Facility Operating LLC & Realty LLC as indicated:

Palffy Group LLC d/b/a

Alpine Rehabilitation & Nursing Center	Internal	Audited	Audited	Audited
and YEY Group, LLC (Realty)	FY 12/31/2014	2013	2012	2011
Current Assets	\$1,208,685	\$1,062,423	\$995,997	\$896,867
Fixed Assets	\$4,422,099	\$4,603,467	\$4,847,809	\$3,908,542
Other Assets	\$356,758	\$389,795	\$600,600	\$445,189
Total Assets	\$5,987,542	\$6,055,685	\$6,444,406	\$5,250,598
Current Liabilities	\$1,109,778	\$1,472,369	\$1,585,400	\$1,917,655
Long Term Liabilities	\$3,799,054	\$4,022,242	\$4,544,443	\$3,220,063
Total Liabilities	\$4,908,832	\$5,494,611	\$6,129,843	\$5,137,718
Net Assets	\$1,078,710	\$561,074	\$314,563	\$112,880
Working Capital Position	\$98,907	(\$409,946)	(\$589,403)	(\$1,020,788)
Operating Revenues	\$6,835,172	\$7,066,847	\$5,899,989	\$5,986,666
Operating Expenses	\$5,729,856	\$5,790,512	\$5,554,658	\$5,169,959
Operating Net Income	\$1,105,316	\$1,276,335	\$345,331	\$816,707

Norwich Operating Co. LLC d/b/a

Norwich Rehabilitation & Nursing Center	Internal	Audited	Audited	Audited
and Norwich Realty Associates, LLC	FY 12/31/2014	2013	2012	2011
Current Assets	\$1,180,619	\$1,028,776	\$1,006,886	\$773,275
Fixed Assets	\$2,571,483	\$2,709,956	\$2,785,249	\$2,523,803
Other Assets	\$183,113	\$175,938	\$209,756	\$230,390
Total Assets	\$3,935,215	\$3,914,670	\$4,001,891	\$3,527,468
Current Liabilities	\$863,506	\$1,786,635	\$2,088,908	\$1,591,068
Long Term Liabilities	\$2,486,792	\$2,195,273	\$2,059,511	\$2,159,597
Total Liabilities	\$3,350,298	\$3,981,908	\$4,148,419	\$3,750,665
Net Assets	\$584,917	(\$67,238)	(\$146,528)	(\$223,197)
Working Capital Position	\$317,113	(\$757,859)	(\$1,082,022)	(\$817,793)
Operating Revenues	\$7,502,769	\$6,858,036	\$5,895,365	\$5,679,845
Operating Expenses	\$5,846,942	\$5,660,888	\$5,469,613	\$5,640,713
Operating Net Income	\$1,655,827	\$1,197,148	\$425,752	\$39,132

Pharney Group LLC d/b/a

Tarrytown Hall Care Center	Internal	Audited	Audited	Audited
and Pharney Group Realty, LLC	FY 12/31/2014	2013	2012	2011
Current Assets	\$2,790,410	\$3,419,617	\$3,621,754	\$2,148,101
Fixed Assets	\$2,540,591	\$1,980,509	\$1,901,358	\$2,010,035
Other Assets	\$918,207	\$1,548,891	\$1,501,872	\$1,498,627
Total Assets	\$6,249,208	\$6,949,017	\$7,024,984	\$5,656,763
Current Liabilities	\$2,107,033	\$3,862,792	\$4,548,317	\$3,958,946
Long Term Liabilities	\$2,625,343	\$1,991,523	\$1,318,821	\$1,967,936
Total Liabilities	\$4,732,376	\$5,854,315	\$5,867,138	\$5,926,882
Net Assets	\$1,516,832	\$1,094,702	\$1,157,846	(\$270,119)
Working Capital Position	\$683,377	(\$443,175)	(\$926,563)	(\$1,810,845)
Operating Revenues	\$13,441,605	\$13,226,817	\$12,797,986	\$12,138,139
Operating Expenses	\$11,523,976	\$11,601,628	\$11,061,833	\$10,344,093
Operating Net Income	\$1,917,629	\$1,625,189	\$1,736,153	\$1,794,046

HRNC Operating LLC d/b/a

Highland Rehabilitation & Nursing Center	Internal	Audited
HRNC Realty, LLC	FY 12/31/2014	FY 2/1/2013-12/31/2013
Current Assets	\$1,598,536	\$1,743,375
Fixed Assets	\$6,334,376	\$6,078,372
Other Assets	\$336,792	\$273,842
Total Assets	\$8,269,704	\$8,095,589
Current Liabilities	\$1,953,883	\$2,478,053
Long Term Liabilities	\$5,586,486	\$4,681,055
Total Liabilities	\$7,540,369	\$7,159,108
Net Assets	\$729,335	\$936,481
Working Capital Position	(\$355,347)	(\$734,678)
Operating Revenues	\$9,212,064	\$8,137,283
Operating Expenses	\$8,668,544	\$7,169,762
Operating Net Income	\$543,520	\$967,521

Utica Rehabilitation & Nursing Center Sale on CON 132357 completed on November 6, 2014 - no current financials available

151014 PRNC Operating, LLC d/b/a Plattsburgh Rehabilitation & Nursing Center

Facility only Financial Summaries

Paiffy Group LLC d/b/a	Internal	Audited	Audited	Audited
Alpine Rehabilitation & Nursing Center	FY 12/31/2014	2013	2012	2011
Current Assets		\$992,011	\$947,235	\$873,523
Fixed Assets		\$1,637,592	\$1,807,684	\$794,167
Other Assets		\$341,695	\$521,654	\$379,598
Total Assets	\$0	\$2,971,298	\$3,276,573	\$2,047,288
Current Liabilities		\$1,330,282	\$1,449,175	\$1,263,462
Long Term Liabilities		\$1,066,317	\$1,465,786	\$568,139
Total Liabilities	\$0	\$2,396,599	\$2,914,961	\$1,831,601
Net Assets	\$0	\$574,699	\$361,612	\$215,687
Working Capital Position	\$0	(\$338,271)	(\$501,940)	(\$389,939)
Operating Revenues		\$7,066,847	\$5,899,989	\$5,986,666
Operating Expenses		\$6,923,887	\$5,760,415	\$6,082,101
Operating Net Income	\$0	\$142,960	\$139,574	(\$95,435)

Norwich Operating Co. LLC d/b/a	Internal	Audited	Audited	Audited
Norwich Rehabilitation & Nursing Center	FY 12/31/2014	2013	2012	2011
Current Assets		\$1,300,807	\$1,278,742	\$946,281
Fixed Assets		\$560,355	\$584,725	\$272,356
Other Assets		\$87,072	\$85,344	\$70,431
Total Assets	\$0	\$1,948,234	\$1,948,811	\$1,289,068
Current Liabilities		\$1,665,260	\$1,967,074	\$1,468,814
Long Term Liabilities		\$336,106	\$85,344	\$70,431
Total Liabilities	\$0	\$2,001,366	\$2,052,418	\$1,539,245
Net Assets	\$0	(\$53,132)	(\$103,607)	(\$250,177)
Working Capital Position	\$0	(\$364,453)	(\$688,332)	(\$522,533)
Operating Revenues		\$6,858,036	\$5,895,365	\$5,679,845
Operating Expenses		\$6,864,703	\$5,749,421	\$5,917,693
Operating Net Income	\$0	(\$6,667)	\$145,944	(\$237,848)

Pharney Group LLC d/b/a	Internal	Audited	Audited	Audited
Tarrytown Hall Care Center	FY 12/31/2014	2013	2012	2011
Current Assets		\$2,873,733	\$3,526,220	\$1,915,300
Fixed Assets		\$1,980,509	\$1,901,358	\$2,010,035
Other Assets		\$1,548,891	\$1,501,872	\$1,498,627
Total Assets	\$0	\$6,403,133	\$6,929,450	\$5,423,962
Current Liabilities		\$3,575,620	\$4,460,145	\$3,967,179
Long Term Liabilities		\$1,991,523	\$1,318,821	\$1,967,936
Total Liabilities	\$0	\$5,567,143	\$5,778,966	\$5,935,115
Net Assets	\$0	\$835,990	\$1,150,484	(\$511,153)
Working Capital Position	\$0	(\$701,887)	(\$933,925)	(\$2,051,879)
Operating Revenues		\$13,226,817	\$12,797,986	\$12,138,139
Operating Expenses		\$13,450,978	\$11,123,161	\$13,799,078
Operating Net Income	\$0	(\$224,161)	\$1,674,825	(\$1,660,939)

HRNC Operating LLC d/b/a	Internal	Audited
Highland Rehabilitation & Nursing Center	FY 12/31/2014	FY 2/1/2013-12/31/2013
Current Assets		\$1,642,375
Fixed Assets		\$458,997
Other Assets		\$136,090
Total Assets	\$0	\$2,237,462
Current Liabilities		\$2,260,759
Long Term Liabilities		\$47,721
Total Liabilities	\$0	\$2,308,480
Net Assets	\$0	(\$71,018)
Working Capital Position	\$0	(\$618,384)
Operating Revenues		\$8,137,283
Operating Expenses		\$8,227,261
Operating Net Income	\$0	(\$89,978)

Utica Rehabilitation & Nursing Center Sale closed November 2014 - no current financials available

Evergreen Valley Nursing Home

The following table shows how this nursing home performs in key quality measure areas.

Percentage of residents who	Performance Ranking
Self-report moderate to severe pain (short stay) Reporting period: January to December 2014	
12.4% This Facility 13.7% State average 18.3% National average	3 out of 5 stars
Whave pressure sores that are new or worsened Reporting period: January to December 2014	☆
1.9% This Facility 1.0% State average 0.9% National average	1 out of 5 stars
Were given, appropriately, the seasonal influenza vaccine (short stay)	☆
Reporting period: January to December 2014 72.8% This Facility 84.7% State average 82.8% National average	1 out of 5 stars
Were given, appropriately, the pneumococcal vaccine Reporting period: January to December 2014	**
75.2% This Facility 83.3% State average 81.9% National average	2 out of 5 stars
Wewly received an antipsychotic medication Reporting period: January to December 2014	** *
2.2% This Facility 2.3% State average 2.4% National average	3 out of 5 stars

Weeded increased help with daily activities (long stay) Reporting period: April to December 2014	1
	1 out of 5 stars
26.8% This Facility 14.4% State average	
15.6% National average	
<u> </u>	
Self-report moderate to severe pain (long stay)	
Reporting period: April to December 2014	
13.0% This Facility	1 out of 5 stars
4.9% State average	
7.4% National average	
Weight and the second state of the second s	
Reporting period: April to December 2014	
10.10/ This Facility	2 out of 5 stars
10.1% This Facility 7.5% State average	
5.9% National average	
Observation Contemporation Contemporatio Contemporation Contemporation Contemporation Contemp	
Reporting period: April to December 2014	
11.1% This Facility	1 out of 5 stars
6.1% State average	
7.0% National average	
QLose control of their bowels or bladder (long stay, low risk)	
Reporting period: April to December 2014	
	3 out of 5 stars
47.7% This Facility 45.8% State average	
45.0% National average	
Whad a catheter inserted and left in their bladder (long stay)	
Reporting period: April to December 2014	
6.4% This Facility	1 out of 5 stars
2.6% State average	
3.1% National average	
Weight a urinary tract infection (long stay)	
Reporting period: April to December 2014	
6 8% This Facility	2 out of 5 stars
6.8% This Facility	
5.5% State average	

QHave depressive symptoms (long stay) Reporting period: April to December 2014 30.0% This Facility 11.4% State average QWere physically restrained (long stay) Reporting period: April to December 2014 0.0% This Facility 1.5% State average 1.1% National average QWere physically restrained (long stay) Reporting period: April to December 2014 0.0% This Facility 1.5% State average 1.1% National average QWere given, appropriately, the seasonal influenza vaccine (long stay) Reporting period: April to December 2014 0.0% This Facility 2.7% National average QWere given, appropriately, the seasonal influenza vaccine (long stay) Reporting period: April to December 2014 100.0% This Facility 9.4% National average QWere given, appropriately, the pneumococcal vaccine (long stay) Reporting period: April to December 2014 100.0% This Facility 9.4% National average QUere given, appropriately, the pneumococcal vaccine (long stay) Reporting period: April to December 2014 100.0% This Facility 9.3.% National a	Reporting period: April to December 2014 1 of 30.0% This Facility 1 of 11.4% State average 2 of ©Were physically restrained (long stay) 5 of Reporting period: April to December 2014 5 of 0.0% This Facility 1.5% State average 1.1% National average 2 of ©Experienced one or more falls with major injury (long stay) 2 of Reporting period: April to December 2014 2 of 3.4% This Facility 2 of 2.7% State average 2 of 3.4% This Facility 2 of 2.7% State average 2 of ?Were given, appropriately, the seasonal influenza vaccine (long stay) 5 of Reporting period: April to December 2014 0 of this Facility 92.6% National average 5 of OWere given, appropriately, the pneumococcal vaccine (long stay) 5 of Reporting period: April to December 2014 5 of 100.0% This Facility 5 of 92.6% National average 5 of 93.8% Nati	
30.0% This Facility 11.4% State average 6.0% National average 1 out of 5 stars @Were physically restrained (long stay) Reporting period: April to December 2014 0.0% This Facility 1.5% State average 1.1% National average 5 out of 5 stars ©Experienced one or more falls with major injury (long stay) Reporting period: April to December 2014 3.4% This Facility 2.7% State average 3.2% National average 1 out of 5 stars @Were given, appropriately, the seasonal influenza vaccine (long stay) Reporting period: April to December 2014 100.0% This Facility 94.8% State average 92.6% National average 1 out of 5 stars @Were given, appropriately, the pneumococcal vaccine (long stay) Reporting period: April to December 2014 100.0% This Facility 94.8% State average 92.6% National average 1 out of 5 stars @Were given, appropriately, the pneumococcal vaccine (long stay) Reporting period: April to December 2014 100.0% This Facility 94.8% State average 93.8% National average 1 out of 5 stars	30.0% This Facility 1 of 1.1.4% State average 0 6.0% National average 1 of 0.0% National average 1 of 0.0% This Facility 5 of 1.5% State average 1.1% National average 0.0% This Facility 5 of 1.5% State average 1.1% National average 0.0% This Facility 2 of 3.4% This Facility 2 of 2.7% State average 2 of 3.4% This Facility 2 of 2.7% State average 2 of 3.4% This Facility 2 of 2.7% State average 2 of 3.2% National average 5 of 00.0% This Facility 5 of 94.8% State average 5 of 92.6% National average 5 of 00.0% This Facility 5 of 94.8% State average 5 of 92.6% National average 5 of 00.0% This Facility 5 of 94.8% State average 5 of 92.6% National average 5 of 00.0% This Facility 5 of 94.8% State average 5 of	☆
30.0% This Facility 11.4% State average 6.0% National average @Were physically restrained (long stay) Reporting period: April to December 2014 0.0% This Facility 1.5% State average 1.1% National average @Experienced one or more falls with major injury (long stay) Reporting period: April to December 2014 3.4% This Facility 2.7% State average 3.2% National average @Were given, appropriately, the seasonal influenza vaccine (long stay) Reporting period: April to December 2014 0.0% This Facility 2.7% State average 3.2% National average @Were given, appropriately, the seasonal influenza vaccine (long stay) Reporting period: April to December 2014 100.0% This Facility 94.8% State average 92.6% National average 92.6% National average 93.8% National average 93.8% National average	30.0% This Facility 11.4% State average 6.0% National average Image: State average 1.1% National average Image: State average 2.7% State average 3.2% National average Image: State average 92.6% National average Image: State average 92.6% National average Image: State average 92.6% National average Image: State average 93.8% National average Image: State av	
11.4% State average 0.0% National average 0.0% National average 0.0% This Facility 1.5% State average 1.1% National average 1.1% National average 2 out of 5 stars 0.0% This Facility 2.7% State average 3.2% National average 2.7% State average 3.2% National average 2 out of 5 stars 5 out of 5 stars	11.4% State average 6.0% National average Were physically restrained (long stay) Reporting period: April to December 2014 0.0% This Facility 1.5% State average 1.1% National average Peporting period: April to December 2014 2.5% State average 1.1% National average 2.7% State average 3.4% This Facility 2.7% State average 3.2% National average Were given, appropriately, the seasonal influenza vaccine (long stay) Reporting period: April to December 2014 100.0% This Facility 94.8% State average 92.6% National average 92.6% National average 92.6% National average 92.6% National average 93.8% National average	out of 5 stars
6.0% National average @Were physically restrained (long stay) Reporting period: April to December 2014 0.0% This Facility 1.5% State average 1.1% National average @Experienced one or more falls with major injury (long stay) Reporting period: April to December 2014 2.7% State average 3.2% National average 3.2% National average 3.2% National average 2.7% State average 3.2% National average 3.2% National average 2.00% This Facility 94.8% State average 92.6% National average 93.8% National average 93.8% National average	6.0% National average Were physically restrained (long stay) Reporting period: April to December 2014 0.0% This Facility 1.5% State average 1.1% National average Peporting period: April to December 2014 2.0% 2.1% This Facility 2.7% State average 3.2% National average 2.0% Were given, appropriately, the seasonal influenza vaccine (long stay) Reporting period: April to December 2014 100.0% This Facility 92.6% National average 92.6% National average 92.6% National average 92.6% National average 93.8% National average	
Image: Constraint of the second of the se	^o Were physically restrained (long stay) Reporting period: April to December 2014 ^o ^o .0% This Facility 1.5% State average 1.1% National average ^f ^o Experienced one or more falls with major injury (long stay) Reporting period: April to December 2014 ^f ^{s.4%} This Facility 2.7% State average 3.2% National average ^f ^o Were given, appropriately, the seasonal influenza vaccine (long stay) Reporting period: April to December 2014 ^f ^o Were given, appropriately, the pneumococcal vaccine (long stay) ^{stay} ^f ^o Were given, appropriately, the pneumococcal vaccine (long stay) ^{stay} ^f ^o Were given, appropriately, the pneumococcal vaccine (long stay) ^{stay} ^f ^o Were given, appropriately, the pneumococcal vaccine (long stay) ^{stay} ^f ^o Were given, appropriately, the pneumococcal vaccine (long stay) ^{stay} ^f ^{so} ^o Were given, appropriately, the pneumococcal vaccine (long stay) ^{so} ^{so} ^o Were given antipsychotic medication (long stay) Reporti	
Reporting period: April to December 2014 5 out of 5 stars 0.0% This Facility 1.5% State average 1.1% National average 2 out of 5 stars @Experienced one or more falls with major injury (long stay) 2 out of 5 stars Reporting period: April to December 2014 2 out of 5 stars 3.4% This Facility 2 out of 5 stars 2.7% State average 3.2% National average 3.2% National average 5 out of 5 stars 0.00.0% This Facility 5 out of 5 stars 9.2.6% National average 5 out of 5 stars 0.00% This Facility 5 out of 5 stars 9.2.6% National average 5 out of 5 stars	Reporting period: April to December 2014 5 of 0.0% This Facility 1.5% State average 1.1% National average 2 of @Experienced one or more falls with major injury (long stay) 2 of Reporting period: April to December 2014 2 of 3.4% This Facility 2.7% State average 3.2% National average 2 of @Were given, appropriately, the seasonal influenza vaccine (long stay) Reporting period: April to December 2014 100.0% This Facility 92.6% National average @Were given, appropriately, the pneumococcal vaccine (long stay) Reporting period: April to December 2014 100.0% This Facility 94.8% State average 92.6% National average @Were given, appropriately, the pneumococcal vaccine (long stay) Reporting period: April to December 2014 100.0% This Facility 96.7% State average 93.8% National average 94.8% National average 93.8% National average 93.8% Nationa	
Reporting period: April to December 2014 5 out of 5 stars 0.0% This Facility 1.5% State average 1.1% National average 2 out of 5 stars ©Experienced one or more falls with major injury (long stay) 2 out of 5 stars Reporting period: April to December 2014 2 out of 5 stars 3.4% This Facility 2 out of 5 stars 2.7% State average 2 out of 5 stars 3.2% National average 5 out of 5 stars 0Were given, appropriately, the seasonal influenza vaccine (long stay) 5 out of 5 stars Reporting period: April to December 2014 5 out of 5 stars 100.0% This Facility 94.8% State average 92.6% National average 5 out of 5 stars Sout of 5 stars 5 out of 5 stars 0.00% This Facility 94.8% State average 92.6% National average 5 out of 5 stars 90.7% State average 93.8% National average	Reporting period: April to December 2014 5 of 0.0% This Facility 1.5% State average 1.1% National average 2 of @Experienced one or more falls with major injury (long stay) 2 of Reporting period: April to December 2014 2 of 3.4% This Facility 2.7% State average 3.2% National average 2 of @Were given, appropriately, the seasonal influenza vaccine (long stay) Reporting period: April to December 2014 100.0% This Facility 92.6% National average @Were given, appropriately, the pneumococcal vaccine (long stay) Reporting period: April to December 2014 100.0% This Facility 94.8% State average 92.6% National average @Were given, appropriately, the pneumococcal vaccine (long stay) Reporting period: April to December 2014 100.0% This Facility 96.7% State average 93.8% National average 94.8% National average 93.8% National average 93.8% Nationa	~~~
0.0% This Facility 1.5% State average 1.1% National average5 out of 5 stars©Experienced one or more falls with major injury (long stay) Reporting period: April to December 2014 3.4% This Facility 2.7% State average 3.2% National average2 out of 5 stars@Were given, appropriately, the seasonal influenza vaccine (long stay) Reporting period: April to December 2014 100.0% This Facility 94.8% State average 92.6% National average5 out of 5 stars@Were given, appropriately, the pneumococcal vaccine (long stay) Reporting period: April to December 2014 100.0% This Facility 94.8% State average 92.6% National average5 out of 5 stars@Were given, appropriately, the pneumococcal vaccine (long stay) Reporting period: April to December 2014 100.0% This Facility 96.7% State average 93.8% National average5 out of 5 stars	0.0% This Facility 5 or 1.1% National average 5 or ©Experienced one or more falls with major injury (long stay) 2 or Reporting period: April to December 2014 2 or 3.4% This Facility 2 or 2.7% State average 2 or @Were given, appropriately, the seasonal influenza vaccine (long stay) \$ or Reporting period: April to December 2014 \$ or 100.0% This Facility 94.8% State average 92.6% National average \$ or @Were given, appropriately, the pneumococcal vaccine (long stay) \$ or Reporting period: April to December 2014 \$ or 100.0% This Facility \$ or 94.8% State average \$ or 92.6% National average \$ or @Were given, appropriately, the pneumococcal vaccine (long stay) \$ or Reporting period: April to December 2014 \$ or 100.0% This Facility \$ or 96.7% State average \$ or 93.8% National average \$ or 93.8% National average \$ or @Received an antipsychotic medication (long stay) \$ or Reporting period: April to December 2014 \$ or </td <td></td>	
0.0% This Facility 1.5% State average 1.1% National average ©Experienced one or more falls with major injury (long stay) Reporting period: April to December 2014 3.4% This Facility 2.7% State average 3.2% National average @Were given, appropriately, the seasonal influenza vaccine (long stay) Reporting period: April to December 2014 100.0% This Facility 92.6% National average @Were given, appropriately, the pneumococcal vaccine (long stay) Reporting period: April to December 2014 100.0% This Facility 92.6% National average @Were given, appropriately, the pneumococcal vaccine (long stay) Reporting period: April to December 2014 100.0% This Facility 96.7% State average 93.8% National average 93.8% National average	0.0% This Facility 1.5% State average 1.1% National average Image: State average 1.1% National average Image: State average 3.4% This Facility 2.7% State average 3.2% National average Image: State average 3.2% National average Image: State average 3.2% National average Image: State average	
1.5% State average 1.1% National average ©Experienced one or more falls with major injury (long stay) Reporting period: April to December 2014 3.4% This Facility 2.7% State average 3.2% National average @Were given, appropriately, the seasonal influenza vaccine (long stay) Reporting period: April to December 2014 100.0% This Facility 94.8% State average 92.6% National average @Were given, appropriately, the pneumococcal vaccine (long stay) @Were given, appropriately, the pneumococcal vaccine (long stay) @Were given, appropriately, the pneumococcal vaccine (long stay) @Were given, appropriately, the pneumococcal vaccine (long stay) Reporting period: April to December 2014 100.0% This Facility 96.7% State average 93.8% National average 93.8% National average	1.5% State average 1.1% National average ©Experienced one or more falls with major injury (long stay) Reporting period: April to December 2014 3.4% This Facility 2.7% State average 3.2% National average @Were given, appropriately, the seasonal influenza vaccine (long stay) Reporting period: April to December 2014 100.0% This Facility 94.8% State average 92.6% National average @Were given, appropriately, the pneumococcal vaccine (long stay) Reporting period: April to December 2014 100.0% This Facility 94.8% State average 92.6% National average @Were given, appropriately, the pneumococcal vaccine (long stay) Reporting period: April to December 2014 100.0% This Facility 96.7% State average 93.8% National aver	5 out of 5 stars
1.1% National average •••••••••••••••••••••••••••••	1.1% National average • Experienced one or more falls with major injury (long stay) Reporting period: April to December 2014 3.4% This Facility 2.7% State average 3.2% National average 3.2% National average 3.2% National average 4.8% State average 92.6% National average 2014 100.0% This Facility 94.8% State average 92.6% National average 3.2% National average 2014 100.0% This Facility 94.8% State average 92.6% National average 2014 100.0% This Facility 94.8% State average 92.6% National average 2014 100.0% This Facility 96.7% State average 93.8% National average 3.8% National average	
Reporting period: April to December 2014 2 out of 5 stars 2.7% State average 2 out of 5 stars 3.2% National average 2 out of 5 stars Were given, appropriately, the seasonal influenza vaccine (long stay) 5 out of 5 stars Reporting period: April to December 2014 5 out of 5 stars 100.0% This Facility 92.6% National average 92.6% National average 5 out of 5 stars OWere given, appropriately, the pneumococcal vaccine (long stay) 5 out of 5 stars Reporting period: April to December 2014 5 out of 5 stars Image: the period: April to December 2014 5 out of 5 stars Image: the period: April to December 2014 5 out of 5 stars Image: the period: April to December 2014 5 out of 5 stars Image: the period: April to December 2014 5 out of 5 stars Image: the period: April to December 2014 5 out of 5 stars Image: the period: April to December 2014 5 out of 5 stars Image: the period: April to December 2014 5 out of 5 stars	Reporting period: April to December 2014 2 out 3.4% This Facility 2 out 2.7% State average 2 out 3.2% National average 2 out Were given, appropriately, the seasonal influenza vaccine (long stay) 4 Reporting period: April to December 2014 5 out 100.0% This Facility 94.8% State average 92.6% National average 5 out Were given, appropriately, the pneumococcal vaccine (long stay) 5 out Reporting period: April to December 2014 5 out 0Were given, appropriately, the pneumococcal vaccine (long stay) 5 out Reporting period: April to December 2014 5 out 100.0% This Facility 96.7% State average 93.8% National average 5 out 93.8% National average 5 out Period an antipsychotic medication (long stay) 5 out Reporting period: April to December 2014 2 out	
Reporting period: April to December 2014 2 out of 5 stars 2.7% State average 2 out of 5 stars 3.2% National average 2 out of 5 stars Were given, appropriately, the seasonal influenza vaccine (long stay) 5 out of 5 stars Reporting period: April to December 2014 5 out of 5 stars 100.0% This Facility 92.6% National average 92.6% National average 5 out of 5 stars OWere given, appropriately, the pneumococcal vaccine (long stay) 5 out of 5 stars Reporting period: April to December 2014 5 out of 5 stars Image: the period: April to December 2014 5 out of 5 stars Image: the period: April to December 2014 5 out of 5 stars Image: the period: April to December 2014 5 out of 5 stars Image: the period: April to December 2014 5 out of 5 stars Image: the period: April to December 2014 5 out of 5 stars Image: the period: April to December 2014 5 out of 5 stars	Reporting period: April to December 2014 2 out 3.4% This Facility 2 out 2.7% State average 2 out 3.2% National average 2 out Were given, appropriately, the seasonal influenza vaccine (long stay) 4 Reporting period: April to December 2014 5 out 100.0% This Facility 94.8% State average 92.6% National average 5 out Were given, appropriately, the pneumococcal vaccine (long stay) 5 out Reporting period: April to December 2014 5 out 0Were given, appropriately, the pneumococcal vaccine (long stay) 5 out Reporting period: April to December 2014 5 out 100.0% This Facility 96.7% State average 93.8% National average 5 out 93.8% National average 5 out Period an antipsychotic medication (long stay) 5 out Reporting period: April to December 2014 2 out	
Reporting period: April to December 2014 2 out of 5 stars 2.7% State average 2 out of 5 stars 3.2% National average 2 out of 5 stars Were given, appropriately, the seasonal influenza vaccine (long stay) 5 out of 5 stars Reporting period: April to December 2014 5 out of 5 stars 100.0% This Facility 92.6% National average 92.6% National average 5 out of 5 stars OWere given, appropriately, the pneumococcal vaccine (long stay) 5 out of 5 stars Reporting period: April to December 2014 5 out of 5 stars Image: the period: April to December 2014 5 out of 5 stars Image: the period: April to December 2014 5 out of 5 stars Image: the period: April to December 2014 5 out of 5 stars Image: the period: April to December 2014 5 out of 5 stars Image: the period: April to December 2014 5 out of 5 stars Image: the period: April to December 2014 5 out of 5 stars Image: the period: April to December 2014 5 out of 5 stars	Reporting period: April to December 2014 2 out 3.4% This Facility 2 out 2.7% State average 2 out 3.2% National average 2 out Were given, appropriately, the seasonal influenza vaccine (long stay) 4 Reporting period: April to December 2014 5 out 100.0% This Facility 94.8% State average 92.6% National average 5 out Were given, appropriately, the pneumococcal vaccine (long stay) 5 out Reporting period: April to December 2014 5 out 0Were given, appropriately, the pneumococcal vaccine (long stay) 5 out Reporting period: April to December 2014 5 out 100.0% This Facility 96.7% State average 93.8% National average 5 out 93.8% National average 5 out Period an antipsychotic medication (long stay) 5 out Reporting period: April to December 2014 2 out	<u> </u>
3.4% This Facility 2.7% State average 3.2% National average Were given, appropriately, the seasonal influenza vaccine (long stay) Reporting period: April to December 2014 100.0% This Facility 94.8% State average 92.6% National average Were given, appropriately, the pneumococcal vaccine (long stay) Reporting period: April to December 2014 Image: the seasonal influenza vaccine (long stay) Reporting period: April to December 2014 100.0% This Facility %6.7% State average 93.8% National average 93.8% National average	3.4% This Facility 2.7% State average 3.2% National average @Were given, appropriately, the seasonal influenza vaccine (long stay) Reporting period: April to December 2014 100.0% This Facility 94.8% State average 92.6% National average 93.8% National average 94.8%	
3.4% This Facility 2.7% State average 3.2% National average Were given, appropriately, the seasonal influenza vaccine (long stay) Reporting period: April to December 2014 100.0% This Facility 94.8% State average 92.6% National average Were given, appropriately, the pneumococcal vaccine (long stay) Reporting period: April to December 2014 Image: the seasonal influenza vaccine (long stay) Reporting period: April to December 2014 100.0% This Facility %6.7% State average 93.8% National average 93.8% National average	3.4% This Facility 2.7% State average 3.2% National average @Were given, appropriately, the seasonal influenza vaccine (long stay) Reporting period: April to December 2014 100.0% This Facility 94.8% State average 92.6% National average 93.8% National average 94.8%	2 out of 5 stars
3.2% National average Were given, appropriately, the seasonal influenza vaccine (long stay) Reporting period: April to December 2014 100.0% This Facility 94.8% State average 92.6% National average 93.8% National average 93.8% National average	3.2% National average Image: Were given, appropriately, the seasonal influenza vaccine (long stay) Reporting period: April to December 2014 100.0% This Facility 94.8% State average 92.6% National average 93.8% National average 92.6% National average 93.8% Natio	
Were given, appropriately, the seasonal influenza vaccine (long stay) Reporting period: April to December 2014 100.0% This Facility 94.8% State average 92.6% National average Were given, appropriately, the pneumococcal vaccine (long stay) Reporting period: April to December 2014 Image: Stay (State average 93.8% National average 93.8% National average 93.8% National average	Were given, appropriately, the seasonal influenza vaccine (long stay) Reporting period: April to December 2014 100.0% This Facility 94.8% State average 92.6% National average 93.8% National average 93.8% National average 93.8% National average 93.8% National average 92.6% April to December 2014	
stay) Source of Sour	stay) Reporting period: April to December 2014 5 or 100.0% This Facility 94.8% State average 92.6% National average 92.6% National average 92.6% National average 100 Were given, appropriately, the pneumococcal vaccine (long stay) \$ or Reporting period: April to December 2014 \$ or 100.0% This Facility \$ or 96.7% State average \$ or 93.8% National average \$ or ©Received an antipsychotic medication (long stay) \$ or Reporting period: April to December 2014 \$ or	
100.0% This Facility 94.8% State average 92.6% National average 92.6% National average 92.6% National average 92.6% National average Stay) Reporting period: April to December 2014 100.0% This Facility 96.7% State average 93.8% National average	100.0% This Facility 94.8% State average 92.6% National average 92.6% National average Were given, appropriately, the pneumococcal vaccine (long stay) Reporting period: April to December 2014 100.0% This Facility 96.7% State average 93.8% National average 93.8% National average Peporting period: April to December 2014 Image: Comparison of the problem of the proble	
94.8% State average 92.6% National average Were given, appropriately, the pneumococcal vaccine (long stay) Reporting period: April to December 2014 100.0% This Facility 96.7% State average 93.8% National average	94.8% State average 92.6% National average Were given, appropriately, the pneumococcal vaccine (long stay) Reporting period: April to December 2014 100.0% This Facility 96.7% State average 93.8% National average 93.8% National average Peporting period: April to December 2014 Image: Comparison of the problem of th	5 out of 5 stars
94.8% State average 92.6% National average Were given, appropriately, the pneumococcal vaccine (long stay) Reporting period: April to December 2014 100.0% This Facility 96.7% State average 93.8% National average	94.8% State average 92.6% National average Were given, appropriately, the pneumococcal vaccine (long stay) Reporting period: April to December 2014 100.0% This Facility 96.7% State average 93.8% National average 93.8% National average Peporting period: April to December 2014 Image: Comparison of the problem of th	
Were given, appropriately, the pneumococcal vaccine (long stay) Reporting period: April to December 2014 100.0% This Facility 96.7% State average 93.8% National average	Image: Constraint of the second stap Image: Constraint of the se	
stay) Reporting period: April to December 2014 5 out of 5 stars 100.0% This Facility 96.7% State average 93.8% National average	stay) Reporting period: April to December 2014 5 or 100.0% This Facility 96.7% State average 93.8% National average 93.8% National average 93.8% National average 100 State average Image: Control of the state average 100 State average 100 State average Image: Control of the state average 100 State average 100 State average Image: Control of the state average 100 State average 100 State average Image: Control of the state average 100 State average 100 State average Image: Control of the state average 100 State average 100 State average Image: Control of the state average 100 State average 100 State average Image: Control of the state average 100 State average 100 State average Image: Control of the state average 100 State average 100 State average Image: Control of the state average 100 State average 100 State average Image: Control of the state average 100 State average 100 State average Image: Control of the state average 100 State average 100 State average Image: Control of the state average 100 State average 100 State average Image: Cont	
stay) Reporting period: April to December 2014 5 out of 5 stars 100.0% This Facility 96.7% State average 93.8% National average	stay) Reporting period: April to December 2014 5 or 100.0% This Facility 96.7% State average 93.8% National average 93.8% National average 93.8% National average 100 State average Image: Control of the state average 100 State average 100 State average Image: Control of the state average 100 State average 100 State average Image: Control of the state average 100 State average 100 State average Image: Control of the state average 100 State average 100 State average Image: Control of the state average 100 State average 100 State average Image: Control of the state average 100 State average 100 State average Image: Control of the state average 100 State average 100 State average Image: Control of the state average 100 State average 100 State average Image: Control of the state average 100 State average 100 State average Image: Control of the state average 100 State average 100 State average Image: Control of the state average 100 State average 100 State average Image: Control of the state average 100 State average 100 State average Image: Cont	
Reporting period: April to December 2014 5 out of 5 stars 100.0% This Facility 96.7% State average 93.8% National average 93.8% National average	Reporting period: April to December 2014 5 or 100.0% This Facility 96.7% State average 93.8% National average 93.8% National average Image: Comparison of the period: April to December 2014 5 or Image: Comparison of the period: April to December 2014 5 or Image: Comparison of the period: April to December 2014 5 or	
100.0% This Facility 96.7% State average 93.8% National average	100.0% This Facility 96.7% State average 93.8% National average @Received an antipsychotic medication (long stay) Reporting period: April to December 2014	
96.7% State average 93.8% National average	96.7% State average 93.8% National average @Received an antipsychotic medication (long stay) Reporting period: April to December 2014	5 out of 5 stars
96.7% State average 93.8% National average	96.7% State average 93.8% National average @Received an antipsychotic medication (long stay) Reporting period: April to December 2014	
	Reporting period: April to December 2014	
	Reporting period: April to December 2014	
WRECEIVED an antipsychotic medication (long stav)	Reporting period: April to December 2014	<u> </u>
	2 01	
	19.4% This Facility	
19.4% This Facility 2 out of 5 stars		2 out of 5 stars
17.6% State average		
10.20/ National everage	19.3% National average	
19.3% National average		

Evergreen Valley Nursing Home

Inspection Report Report Period: June 2011 to May 2015

This report displays citations for Certification Surveys and Complaint Surveys during the reporting period.

Summary

This table summarizes the citations in the details section of this report and compares them against the statewide average.

Measure	This Facility	Statewide Average
Standard Health Deficiencies	19	23
Life Safety Code Deficiencies	8	12
Total Deficiencies	27	35
Deficiencies Related to Actual Harm or Immediate Jeopardy	2	1
% of Deficiencies Related to Actual Harm or Immediate Jeopardy	7%	3%

Tarrytown Hall Care Center

The following table shows how this nursing home performs in key quality measure areas.

Percentage of residents who	Performance Ranking
Self-report moderate to severe pain (short stay) Reporting period: January to December 2014	***
10.2% This Facility 13.7% State average 18.3% National average	3 out of 5 stars
Whave pressure sores that are new or worsened Reporting period: January to December 2014	***
0.2% This Facility 1.0% State average 0.9% National average	4 out of 5 stars
Were given, appropriately, the seasonal influenza vaccine (short stay)	***
Reporting period: January to December 2014	4 out of 5 stars
95.5% This Facility 84.7% State average 82.8% National average	
Were given, appropriately, the pneumococcal vaccine Reporting period: January to December 2014	****
99.2% This Facility 83.3% State average 81.9% National average	5 out of 5 stars
Wewly received an antipsychotic medication Reporting period: January to December 2014	**
3.7% This Facility 2.3% State average 2.4% National average	2 out of 5 stars
Weeded increased help with daily activities (long stay) Reporting period: April to December 2014	**
	3 out of 5 stars

13.1% This Facility 14.4% State average15.6% National average	
 Self-report moderate to severe pain (long stay) Reporting period: April to December 2014 1.0% This Facility 	4 out of 5 stars
4.9% State average 7.4% National average	
Whave pressure sores (long stay) Reporting period: April to December 2014	***
4.2% This Facility 7.5% State average 5.9% National average	4 out of 5 stars
Cose too much weight (long stay) Reporting period: April to December 2014	☆☆
6.8% This Facility6.1% State average7.0% National average	2 out of 5 stars
Cose control of their bowels or bladder (long stay, low risk) Reporting period: April to December 2014	**
36.9% This Facility 45.8% State average 45.0% National average	4 out of 5 stars
Had a catheter inserted and left in their bladder (long stay) Reporting period: April to December 2014	***
1.0% This Facility2.6% State average3.1% National average	5 out of 5 stars
Had a urinary tract infection (long stay) Reporting period: April to December 2014	**
7.5% This Facility5.5% State average5.7% National average	2 out of 5 stars
Have depressive symptoms (long stay) Reporting period: April to December 2014	☆
	1 out of 5 stars

23.3% This Facility 11.4% State average	
6.0% National average	
Were physically restrained (long stay) Reporting period: April to December 2014	***
0.0% This Facility 1.5% State average 1.1% National average	5 out of 5 stars
WExperienced one or more falls with major injury (long stay) Reporting period: April to December 2014	☆
5.4% This Facility 2.7% State average 3.2% National average	1 out of 5 stars
Were given, appropriately, the seasonal influenza vaccine (long stay)	*
Reporting period: April to December 2014	1 out of 5 stars
89.8% This Facility 94.8% State average 92.6% National average	
Were given, appropriately, the pneumococcal vaccine (long stay)	
Reporting period: April to December 2014	4 out of 5 stars
99.7% This Facility 96.7% State average 93.8% National average	
Received an antipsychotic medication (long stay) Reporting period: April to December 2014	**
17.7% This Facility17.6% State average19.3% National average	3 out of 5 stars

Tarrytown Hall Care Center

Inspection Report Report Period: June 2011 to May 2015

This report displays citations for Certification Surveys and Complaint Surveys during the reporting period.

Summary

This table summarizes the citations in the details section of this report and compares them against the statewide average.

Measure	This Facility	Statewide Average
Standard Health Deficiencies	20	23
Life Safety Code Deficiencies	11	12
Total Deficiencies	31	35
Deficiencies Related to Actual Harm or Immediate Jeopardy	0	1
% of Deficiencies Related to Actual Harm or Immediate Jeopardy	0%	3%

Alpine Rehabilitation and Nursing Center

The following table shows how this nursing home performs in key quality measure areas.

Percentage of residents who	Performance Ranking
 Self-report moderate to severe pain (short stay) Reporting period: January to December 2014 16.7% This Facility 13.7% State average 18.3% National average 	2 out of 5 stars
 Whave pressure sores that are new or worsened Reporting period: January to December 2014 0.0% This Facility 1.0% State average 0.9% National average 	5 out of 5 stars
Were given, appropriately, the seasonal influenza vaccine (short stay) Reporting period: January to December 2014 94.7% This Facility 84.7% State average 82.8% National average	4 out of 5 stars
Were given, appropriately, the pneumococcal vaccine Reporting period: January to December 2014 93.3% This Facility 83.3% State average 81.9% National average	4 out of 5 stars
 Newly received an antipsychotic medication Reporting period: January to December 2014 1.7% This Facility 2.3% State average 2.4% National average 	3 out of 5 stars
 Needed increased help with daily activities (long stay) Reporting period: April to December 2014 19.0% This Facility 14.4% State average 15.6% National average 	2 out of 5 stars
 Self-report moderate to severe pain (long stay) Reporting period: April to December 2014 3.5% This Facility 4.9% State average 7.4% National average 	3 out of 5 stars
 Whave pressure sores (long stay) Reporting period: April to December 2014 3.7% This Facility 7.5% State average 5.9% National average 	5 out of 5 stars
Cose too much weight (long stay) Reporting period: April to December 2014	4 out of 5 stars

	1
5.0% This Facility 6.1% State average 7.0% National average	
 Cose control of their bowels or bladder (long stay, low risk) Reporting period: April to December 2014 44.4% This Facility 45.8% State average 45.0% National average 	3 out of 5 stars
 Whad a catheter inserted and left in their bladder (long stay) Reporting period: April to December 2014 8.8% This Facility 2.6% State average 3.1% National average 	1 out of 5 stars
 Whad a urinary tract infection (long stay) Reporting period: April to December 2014 9.5% This Facility 5.5% State average 5.7% National average 	1 out of 5 stars
Whave depressive symptoms (long stay) Reporting period: April to December 2014 5.9% This Facility 11.4% State average 6.0% National average	3 out of 5 stars
 Were physically restrained (long stay) Reporting period: April to December 2014 0.5% This Facility 1.5% State average 1.1% National average 	3 out of 5 stars
Experienced one or more falls with major injury (long stay) Reporting period: April to December 2014 4.1% This Facility 2.7% State average 3.2% National average	2 out of 5 stars
Were given, appropriately, the seasonal influenza vaccine (long stay) Reporting period: April to December 2014 100.0% This Facility 94.8% State average 92.6% National average	5 out of 5 stars
Were given, appropriately, the pneumococcal vaccine (long stay) Reporting period: April to December 2014 100.0% This Facility 96.7% State average 93.8% National average	5 out of 5 stars
Received an antipsychotic medication (long stay) Reporting period: April to December 2014 32.4% This Facility 17.6% State average 19.3% National average	1 out of 5 stars

Alpine Rehabilitation and Nursing Center

Inspection Report Report Period: June 2011 to May 2015

This report displays citations for Certification Surveys and Complaint Surveys during the reporting period.

Summary

This table summarizes the citations in the details section of this report and compares them against the statewide average.

Measure	This Facility	Statewide Average
Standard Health Deficiencies	17	23
Life Safety Code Deficiencies	3	11
Total Deficiencies	20	35
Deficiencies Related to Actual Harm or Immediate Jeopardy	2	1
% of Deficiencies Related to Actual Harm or Immediate Jeopardy	10%	3%

Norwich Rehabilitation & Nursing Center

The following table shows how this nursing home performs in key quality measure areas.

Percentage of residents who	Performance Ranking
 Self-report moderate to severe pain (short stay) Reporting period: January to December 2014 3.2% This Facility 13.7% State average 18.3% National average 	5 out of 5 stars
 Have pressure sores that are new or worsened Reporting period: January to December 2014 0.0% This Facility 1.0% State average 0.9% National average 	5 out of 5 stars
Were given, appropriately, the seasonal influenza vaccine (short stay) Reporting period: January to December 2014 88.4% This Facility 84.7% State average 82.8% National average	3 out of 5 stars
Were given, appropriately, the pneumococcal vaccine Reporting period: January to December 2014 92.0% This Facility 83.3% State average 81.9% National average	3 out of 5 stars
 Newly received an antipsychotic medication Reporting period: January to December 2014 0.0% This Facility 2.3% State average 2.4% National average 	5 out of 5 stars
 Needed increased help with daily activities (long stay) Reporting period: April to December 2014 10.1% This Facility 14.4% State average 15.6% National average 	4 out of 5 stars
 Self-report moderate to severe pain (long stay) Reporting period: April to December 2014 0.5% This Facility 4.9% State average 7.4% National average 	5 out of 5 stars
 Whave pressure sores (long stay) Reporting period: April to December 2014 1.8% This Facility 7.5% State average 5.9% National average 	5 out of 5 stars
Obsention Constant Weight (long stay) Reporting period: April to December 2014	3 out of 5 stars

6.1% This Facility 6.1% State average 7.0% National average	
 Cose control of their bowels or bladder (long stay, low risk) Reporting period: April to December 2014 57.4% This Facility 45.8% State average 45.0% National average 	2 out of 5 stars
 Whad a catheter inserted and left in their bladder (long stay) Reporting period: April to December 2014 2.0% This Facility 2.6% State average 3.1% National average 	3 out of 5 stars
 Whad a urinary tract infection (long stay) Reporting period: April to December 2014 2.0% This Facility 5.5% State average 5.7% National average 	5 out of 5 stars
Whave depressive symptoms (long stay) Reporting period: April to December 2014 15.9% This Facility 11.4% State average 6.0% National average	2 out of 5 stars
 Were physically restrained (long stay) Reporting period: April to December 2014 1.0% This Facility 1.5% State average 1.1% National average 	2 out of 5 stars
Experienced one or more falls with major injury (long stay) Reporting period: April to December 2014 3.5% This Facility 2.7% State average 3.2% National average	2 out of 5 stars
Were given, appropriately, the seasonal influenza vaccine (long stay) Reporting period: April to December 2014 92.7% This Facility 94.8% State average 92.6% National average	2 out of 5 stars
Were given, appropriately, the pneumococcal vaccine (long stay) Reporting period: April to December 2014 97.0% This Facility 96.7% State average 93.8% National average	2 out of 5 stars
Received an antipsychotic medication (long stay) Reporting period: April to December 2014 11.1% This Facility 17.6% State average 19.3% National average	

Norwich Rehabilitation & Nursing Center

Inspection Report Report Period: June 2011 to May 2015

This report displays citations for Certification Surveys and Complaint Surveys during the reporting period.

Measure	This Facility	Statewide Average
Standard Health Deficiencies	21	23
Life Safety Code Deficiencies	8	12
Total Deficiencies	29	35
Deficiencies Related to Actual Harm or Immediate Jeopardy	0	1
% of Deficiencies Related to Actual Harm or Immediate Jeopardy	0%	3%

Highland Rehabilitation and Nursing Center

Percentage of residents who	Performance Ranking
 Self-report moderate to severe pain (short stay) Reporting period: January to December 2014 36.1% This Facility 13.7% State average 18.3% National average 	1 out of 5 stars
 Have pressure sores that are new or worsened Reporting period: January to December 2014 0.7% This Facility 1.0% State average 0.9% National average 	3 out of 5 stars
Were given, appropriately, the seasonal influenza vaccine (short stay) Reporting period: January to December 2014 88.3% This Facility 84.7% State average 82.8% National average	3 out of 5 stars
 Were given, appropriately, the pneumococcal vaccine Reporting period: January to December 2014 89.0% This Facility 83.3% State average 81.9% National average 	3 out of 5 stars
 Newly received an antipsychotic medication Reporting period: January to December 2014 2.5% This Facility 2.3% State average 2.4% National average 	2 out of 5 stars
 Needed increased help with daily activities (long stay) Reporting period: April to December 2014 13.5% This Facility 14.4% State average 15.6% National average 	3 out of 5 stars
 Self-report moderate to severe pain (long stay) Reporting period: April to December 2014 9.4% This Facility 4.9% State average 7.4% National average 	1 out of 5 stars
 Whave pressure sores (long stay) Reporting period: April to December 2014 15.9% This Facility 7.5% State average 5.9% National average 	1 out of 5 stars
Cose too much weight (long stay) Reporting period: April to December 2014	3 out of 5 stars

6.2% This Facility 6.1% State average 7.0% National average	
 Cose control of their bowels or bladder (long stay, low risk) Reporting period: April to December 2014 45.5% This Facility 45.8% State average 45.0% National average 	3 out of 5 stars
 Whad a catheter inserted and left in their bladder (long stay) Reporting period: April to December 2014 2.6% This Facility 2.6% State average 3.1% National average 	3 out of 5 stars
 Whad a urinary tract infection (long stay) Reporting period: April to December 2014 10.8% This Facility 5.5% State average 5.7% National average 	1 out of 5 stars
 Whave depressive symptoms (long stay) Reporting period: April to December 2014 26.7% This Facility 11.4% State average 6.0% National average 	1 out of 5 stars
 Were physically restrained (long stay) Reporting period: April to December 2014 0.0% This Facility 1.5% State average 1.1% National average 	5 out of 5 stars
Experienced one or more falls with major injury (long stay) Reporting period: April to December 2014 3.0% This Facility 2.7% State average 3.2% National average	2 out of 5 stars
Were given, appropriately, the seasonal influenza vaccine (long stay) Reporting period: April to December 2014 97.3% This Facility 94.8% State average 92.6% National average	3 out of 5 stars
Were given, appropriately, the pneumococcal vaccine (long stay) Reporting period: April to December 2014 99.5% This Facility 96.7% State average 93.8% National average	4 out of 5 stars
 Received an antipsychotic medication (long stay) Reporting period: April to December 2014 14.9% This Facility 17.6% State average 19.3% National average 	3 out of 5 stars

Highland Rehabilitation and Nursing Center

Inspection Report Report Period: June 2011 to May 2015

This report displays citations for Certification Surveys and Complaint Surveys during the reporting period.

Summary

Measure	This Facility	Statewide Average
Standard Health Deficiencies	27	23
Life Safety Code Deficiencies	13	12
Total Deficiencies	40	35
Deficiencies Related to Actual Harm or Immediate Jeopardy	0	1
% of Deficiencies Related to Actual Harm or Immediate Jeopardy	0%	3%

Utica Rehabilitation & Nursing Center

Percentage of residents who	Performance Ranking
Self-report moderate to severe pain (short stay) Reporting period: January to December 2014	**
12.5% This Facility 13.7% State average 18.3% National average	3 out of 5 stars
Whave pressure sores that are new or worsened Reporting period: January to December 2014	
0.0% This Facility 1.0% State average 0.9% National average	5 out of 5 stars
Were given, appropriately, the seasonal influenza vaccine (short stay)	*
Reporting period: January to December 2014	1 out of 5 stars
71.6% This Facility 84.7% State average 82.8% National average	
Were given, appropriately, the pneumococcal vaccine Reporting period: January to December 2014	*
54.4% This Facility83.3% State average81.9% National average	1 out of 5 stars
Wewly received an antipsychotic medication Reporting period: January to December 2014	\$
6.0% This Facility2.3% State average2.4% National average	1 out of 5 stars
Weeded increased help with daily activities (long stay) Reporting period: April to December 2014	
	1 out of 5 stars

23.4% This Facility 14.4% State average 15.6% National average	
Self-report moderate to severe pain (long stay) Reporting period: April to December 2014	*
15.2% This Facility4.9% State average7.4% National average	1 out of 5 stars
Whave pressure sores (long stay) Reporting period: April to December 2014	***
5.3% This Facility7.5% State average5.9% National average	4 out of 5 stars
Observation Constant Consta	***
6.0% This Facility6.1% State average7.0% National average	3 out of 5 stars
Observation Control of their bowels or bladder (long stay, low risk) Reporting period: April to December 2014	**
52.1% This Facility45.8% State average45.0% National average	2 out of 5 stars
Plad a catheter inserted and left in their bladder (long stay) Reporting period: April to December 2014	
2.6% This Facility2.6% State average3.1% National average	3 out of 5 stars
Whad a urinary tract infection (long stay) Reporting period: April to December 2014	\$
13.3% This Facility5.5% State average5.7% National average	1 out of 5 stars
Pave depressive symptoms (long stay) Reporting period: April to December 2014	***
	3 out of 5 stars

☆☆
2 out of 5 stars
*
1 out of 5 stars
\$\$
2 out of 5 stars
☆☆
2 out of 5 stars
**
3 out of 5 stars

Utica Rehabilitation & Nursing Center

Inspection Report Report Period: June 2011 to May 2015

This report displays citations for Certification Surveys and Complaint Surveys during the reporting period.

Summary

Measure	This Facility	Statewide Average
Standard Health Deficiencies	45	23
Life Safety Code Deficiencies	9	12
Total Deficiencies	54	35
Deficiencies Related to Actual Harm or Immediate Jeopardy	7	1
% of Deficiencies Related to Actual Harm or Immediate Jeopardy	13%	3%

AURNC OPERATING LLC Doing Business As AUBURN REHABILITATION & NURSING CENTER

ORGANIZATIONAL CHART

DOING BUSINESS AS AUBURN REHABILITATION & NURSING CENTER

RHCF Administrator Director of Nursing Direct Care Staff Support Staff Clerical Staff

.ease	AURNC Reality, LLC		
	MORING Really, LLC	(RHCF Real Estate)	
	Members:	7.24	
	Ephraim Zagelbaum	Managing Member	50.00%
	Alexander Barth	Member	30.00%
	Yehudah J. Walden	Member	20.00%

AURNC OPERATING LLC Doing Business As AUBURN REHABILITATION & NURSING CENTER

Pro Forma Balance Sheet

	Or	perating Co.	l	Realty Co.	9	Combined
Cash and Cash Equivalents Accounts Receivable Prepaid Expenses and Other	\$	1,148,587			\$	1,148,587
Property, Plant & Equipment			\$	6,250,000	\$	6,250,000
Other Assets: Due from Related Party Goodwill Patient Funds	\$	650,000			\$	650,000
TOTAL ASSETS:	\$	1,798,587	\$	6,250,000	\$	8,048,587
Accounts Payable Accrued Expenses						
Due to Related Party	\$	650,000			\$	650,000
Capital Lease Payable Less Current Portion Working Capital Loan Long Term Debt Patient Funds Liability	\$	574,294	\$	6,250,000	\$ \$	574,293 6,250,000
TOTAL LIABILITIES	\$	1,224,294	\$	6,250,000	\$	7,474,293
MEMBERS' EQUITY	\$	574,293			\$	574,293
TOTAL LIABILITIES AND MEMBERS' EQUITY	\$	1,798,587	\$	6,250,000	\$	8,048,586

151085 AURNC Operating, LLC d/b/a Auburn Rehabilitation & Nursing Center

Combined Financials for Facility Operating LLC & Realty LLC as indicated:

Palffy Group LLC d/b/a				
Alpine Rehabilitation & Nursing Center	Internal	Audited	Audited	Audited
and YEY Group, LLC (Realty)	FY 12/31/2014	2013	2012	2011
Current Assets	\$1,208,685	\$1,062,423	\$995,997	\$896,867
Fixed Assets	\$4,422,099	\$4,603,467	\$4,847,809	\$3,908,542
Other Assets	\$356,758	\$389,795	\$600,600	\$445,189
Total Assets	\$5,987,542	\$6,055,685	\$6,444,406	\$5,250,598
Current Liabilities	\$1,109,778	\$1,472,369	\$1,585,400	\$1,917,655
Long Term Liabilities	\$3,799,054	\$4,022,242	\$4,544,443	\$3,220,063
Total Liabilities	\$4,908,832	\$5,494,611	\$6,129,843	\$5,137,718
Net Assets	\$1,078,710	\$561,074	\$314,563	\$112,880
Working Capital Position	\$98,907	(\$409,946)	(\$589,403)	(\$1,020,788)
Operating Revenues	\$6,835,172	\$7,066,847	\$5,899,989	\$5,986,666
Operating Expenses	\$5,729,856	\$5,790,512	\$5,554,658	\$5,169,959
Operating Net Income	\$1,105,316	\$1,276,335	\$345,331	\$816,707

Norwich Operating Co. LLC d/b/a

Norwich Rehabilitation & Nursing Center	Internal	Audited	Audited	Audited
and Norwich Realty Associates, LLC	FY 12/31/2014	2013	2012	2011
Current Assets	\$1,180,619	\$1,028,776	\$1,006,886	\$773,275
Fixed Assets	\$2,571,483	\$2,709,956	\$2,785,249	\$2,523,803
Other Assets	\$183,113	\$175,938	\$209,756	\$230,390
Total Assets	\$3,935,215	\$3,914,670	\$4,001,891	\$3,527,468
Current Liabilities	\$863,506	\$1,786,635	\$2,088,908	\$1,591,068
Long Term Liabilities	\$2,486,792	\$2,195,273	\$2,059,511	\$2,159,597
Total Liabilities	\$3,350,298	\$3,981,908	\$4,148,419	\$3,750,665
Net Assets	\$584,917	(\$67,238)	(\$146,528)	(\$223,197)
Working Capital Position	\$317,113	(\$757,859)	(\$1,082,022)	(\$817,793)
Operating Revenues	\$7,502,769	\$6,858,036	\$5,895,365	\$5,679,845
Operating Expenses	\$5,846,942	\$5,660,888	\$5,469,613	\$5,640,713
Operating Net Income	\$1,655,827	\$1,197,148	\$425,752	\$39,132

Pharney Group LLC d/b/a

Tarrytown Hall Care Center	Internal	Audited	Audited	Audited
and Pharney Group Realty, LLC	FY 12/31/2014	2013	2012	2011
Current Assets	\$2,790,410	\$3,419,617	\$3,621,754	\$2,148,101
Fixed Assets	\$2,540,591	\$1,980,509	\$1,901,358	\$2,010,035
Other Assets	\$918,207	\$1,548,891	\$1,501,872	\$1,498,627
Total Assets	\$6,249,208	\$6,949,017	\$7,024,984	\$5,656,763
Current Liabilities	\$2,107,033	\$3,862,792	\$4,548,317	\$3,958,946
Long Term Liabilities	\$2,625,343	\$1,991,523	\$1,318,821	\$1,967,936
Total Liabilities	\$4,732,376	\$5,854,315	\$5,867,138	\$5,926,882
Net Assets	\$1,516,832	\$1,094,702	\$1,157,846	(\$270,119)
Working Capital Position	\$683,377	(\$443,175)	(\$926,563)	(\$1,810,845)
Operating Revenues	\$13,441,605	\$13,226,817	\$12,797,986	\$12,138,139
Operating Expenses	\$11,523,976	\$11,601,628	\$11,061,833	\$10,344,093
Operating Net Income	\$1,917,629	\$1,625,189	\$1,736,153	\$1,794,046

Audited

HRNC Operating LLC d/b/a

Highland Rehabilitation & Nursing Center	Internal
HRNC Realty, LLC	FY 12/31/2
Current Assets	\$1,598
Eived Accete	SE 234

HRNC Realty, LLC	FY 12/31/2014	FY 2/1/2013-12/31/2013
Current Assets	\$1,598,536	\$1,743,375
Fixed Assets	\$6,334,376	\$6,078,372
Other Assets	\$336,792	\$273,842
Total Assets	\$8,269,704	\$8,095,589
Current Liabilities	\$1,953,883	\$2,478,053
Long Term Liabilities	\$5,586,486	\$4,681,055
Total Liabilities	\$7,540,369	\$7,159,108
Net Assets	\$729,335	\$936,481
Working Capital Position	(\$355,347)	(\$734,678)
Operating Revenues	\$9,212,064	\$8,137,283
Operating Expenses	\$8,668,544	\$7,169,762
Operating Net Income	\$543,520	\$967,521

Utica Rehabilitation & Nursing Center

Sale on CON 132357 completed on November 6, 2014 - no current financials available

151085 AURNC Operating, LLC d/b/a Auburn Rehabilitation & Nursing Center

Facility only Financial Summaries

Palffy Group LLC d/b/a	Internal	Audited	Audited	Audited
Alpine Rehabilitation & Nursing Center	FY 12/31/2014	2013	2012	2011
Current Assets		\$992,011	\$947,235	\$873,523
Fixed Assets		\$1,637,592	\$1,807,684	\$794,167
Other Assets		\$341,695	\$521,654	\$379,598
Total Assets	\$0	\$2,971,298	\$3,276,573	\$2,047,288
Current Liabilities		\$1,330,282	\$1,449,175	\$1,263,462
Long Term Liabilities		\$1,066,317	\$1,465,786	\$568,139
Total Liabilities	\$0	\$2,396,599	\$2,914,961	\$1,831,601
Net Assets	\$0	\$574,699	\$361,612	\$215,687
Working Capital Position	\$0	(\$338,271)	(\$501,940)	(\$389,939)
Operating Revenues		\$7,066,847	\$5,899,989	\$5,986,666
Operating Expenses		\$6,923,887	\$5,760,415	\$6,082,101
Operating Net Income	\$0	\$142,960	\$139,574	(\$95,435)

Norwich Operating Co. LLC d/b/a	Internal	Audited	Audited	Audited
Norwich Rehabilitation & Nursing Center	FY 12/31/2014	2013	2012	2011
Current Assets	and the second second	\$1,300,807	\$1,278,742	\$946,281
Fixed Assets		\$560,355	\$584,725	\$272,356
Other Assets		\$87,072	\$85,344	\$70,431
Total Assets	\$0	\$1,948,234	\$1,948,811	\$1,289,068
Current Liabilities		\$1,665,260	\$1,967,074	\$1,468,814
Long Term Liabilities		\$336,106	\$85,344	\$70,431
Total Liabilities	\$0	\$2,001,366	\$2,052,418	\$1,539,245
Net Assets	\$0	(\$53,132)	(\$103,607)	(\$250,177)
Working Capital Position	\$0	(\$364,453)	(\$688,332)	(\$522,533)
Operating Revenues		\$6,858,036	\$5,895,365	\$5,679,845
Operating Expenses		\$6,864,703	\$5,749,421	\$5,917,693
Operating Net Income	\$0	(\$6,667)	\$145,944	(\$237,848)

Pharney Group LLC d/b/a	Internal	Audited	Audited	Audited
Tarrytown Hall Care Center	FY 12/31/2014	2013	2012	2011
Current Assets		\$2,873,733	\$3,526,220	\$1,915,300
Fixed Assets		\$1,980,509	\$1,901,358	\$2,010,035
Other Assets		\$1,548,891	\$1,501,872	\$1,498,627
Total Assets	\$0	\$6,403,133	\$6,929,450	\$5,423,962
Current Liabilities		\$3,575,620	\$4,460,145	\$3,967,179
Long Term Liabilities		\$1,991,523	\$1,318,821	\$1,967,936
Total Liabilities	\$0	\$5,567,143	\$5,778,966	\$5,935,115
Net Assets	\$0	\$835,990	\$1,150,484	(\$511,153)
Working Capital Position	\$0	(\$701,887)	(\$933,925)	(\$2,051,879)
Operating Revenues		\$13,226,817	\$12,797,986	\$12,138,139
Operating Expenses		\$13,450,978	\$11,123,161	\$13,799,078
Operating Net Income	\$0	(\$224,161)	\$1,674,825	(\$1,660,939)

HRNC Operating LLC d/b/a	Internal	Audited
Highland Rehabilitation & Nursing Center	FY 12/31/2014	FY 2/1/2013-12/31/2013
Current Assets		\$1,642,375
Fixed Assets		\$458,997
Other Assets		\$136,090
Total Assets	\$0	\$2,237,462
Current Liabilities		\$2,260,759
Long Term Liabilities		\$47,721
Total Liabilities	\$0	\$2,308,480
Net Assets	\$0	(\$71,018)
Working Capital Position	\$0	(\$618,384)
Operating Revenues		\$8,137,283
Operating Expenses		\$8,227,261
Operating Net Income	\$0	(\$89,978)

Utica Rehabilitation & Nursing Center

Sale closed November 2014 - no current financials available

CON - 151085

Auburn Nursing Home

Auburn Agt, LLC and Auburn Holdings, LLC Consolidated and Combining Balance Sheets

00	Audited	Audited	Audited	Audited
	2014	2013	2012	2011
Current Assets	\$1,131,750	\$864,238	\$1,203,639	\$1,249,865
Non-Current Assets	1,788,272	1,790,657	1,604,882	1,773,343
Total Assets	\$2,920,022	\$2,654,895	\$2,808,521	\$3,023,208
Current Liabilities	2,121,364	1,529,354	1,745,724	1,675,731
Long Term Liabilities	302,207	437,850	363,016	673,280
Total Liabilities	2,423,571	1,967,204	2,108,740	2,349,011
Net Assets	\$496,451	\$687,691	\$699,781	\$674,197
Working Capital Position	(\$989,614)	(\$665,116)	(\$542,085)	(\$425,866)
Operating Revenues	\$6,370,281	\$6,765,025	\$6,751,878	\$6,298,610
Operating Expenses	6,358,313	6,560,015	6,528,737	6,124,493
Operating Net Income	\$11,968	\$205,010	\$223,141	\$174,117

Auburn Nursing Home

Percentage of residents who	Performance Ranking
 Self-report moderate to severe pain (short stay) Reporting period: January to December 2014 14.9% This Facility 13.7% State average 18.3% National average 	2 out of 5 stars
 Have pressure sores that are new or worsened Reporting period: January to December 2014 2.0% This Facility 1.0% State average 0.9% National average 	1 out of 5 stars
Were given, appropriately, the seasonal influenza vaccine (short stay) Reporting period: January to December 2014 65.0% This Facility 84.7% State average 82.8% National average	1 out of 5 stars
 Were given, appropriately, the pneumococcal vaccine Reporting period: January to December 2014 65.0% This Facility 83.3% State average 81.9% National average 	1 out of 5 stars
 Newly received an antipsychotic medication Reporting period: January to December 2014 5.1% This Facility 2.3% State average 2.4% National average 	1 out of 5 stars
 Needed increased help with daily activities (long stay) Reporting period: April to December 2014 19.9% This Facility 14.4% State average 15.6% National average 	1 out of 5 stars
 Self-report moderate to severe pain (long stay) Reporting period: April to December 2014 8.8% This Facility 4.9% State average 7.4% National average 	1 out of 5 stars
Whave pressure sores (long stay) Reporting period: April to December 2014 12.3% This Facility 7.5% State average 5.9% National average	1 out of 5 stars
Cose too much weight (long stay) Reporting period: April to December 2014	1 out of 5 stars

9.8% This Facility6.1% State average7.0% National average	
 Cose control of their bowels or bladder (long stay, low risk) Reporting period: April to December 2014 83.6% This Facility 45.8% State average 45.0% National average 	1 out of 5 stars
 Whad a catheter inserted and left in their bladder (long stay) Reporting period: April to December 2014 6.3% This Facility 2.6% State average 3.1% National average 	1 out of 5 stars
 Whad a urinary tract infection (long stay) Reporting period: April to December 2014 12.4% This Facility 5.5% State average 5.7% National average 	1 out of 5 stars
Whave depressive symptoms (long stay) Reporting period: April to December 2014 2.3% This Facility 11.4% State average 6.0% National average	4 out of 5 stars
 Were physically restrained (long stay) Reporting period: April to December 2014 0.9% This Facility 1.5% State average 1.1% National average 	3 out of 5 stars
Experienced one or more falls with major injury (long stay) Reporting period: April to December 2014 1.3% This Facility 2.7% State average 3.2% National average	4 out of 5 stars
Were given, appropriately, the seasonal influenza vaccine (long stay) Reporting period: April to December 2014 80.0% This Facility 94.8% State average 92.6% National average	1 out of 5 stars
Were given, appropriately, the pneumococcal vaccine (long stay) Reporting period: April to December 2014 94.7% This Facility 96.7% State average 93.8% National average	1 out of 5 stars
Received an antipsychotic medication (long stay) Reporting period: April to December 2014 14.2% This Facility 17.6% State average 19.3% National average	4 out of 5 stars

Auburn Nursing Home

Inspection Report Report Period: June 2011 to May 2015

This report displays citations for Certification Surveys and Complaint Surveys during the reporting period.

Summary

Measure	This Facility	Statewide Average
Standard Health Deficiencies	31	23
Life Safety Code Deficiencies	6	12
Total Deficiencies	37	35
Deficiencies Related to Actual Harm or Immediate Jeopardy	1	1
% of Deficiencies Related to Actual Harm or Immediate Jeopardy	3%	3%

Tarrytown Hall Care Center

Percentage of residents who	Performance Ranking
Self-report moderate to severe pain (short stay) Reporting period: January to December 2014	***
10.2% This Facility 13.7% State average 18.3% National average	3 out of 5 stars
Whave pressure sores that are new or worsened Reporting period: January to December 2014	***
0.2% This Facility 1.0% State average 0.9% National average	4 out of 5 stars
Were given, appropriately, the seasonal influenza vaccine (short stay)	***
Reporting period: January to December 2014	4 out of 5 stars
95.5% This Facility 84.7% State average 82.8% National average	
Were given, appropriately, the pneumococcal vaccine Reporting period: January to December 2014	***
99.2% This Facility 83.3% State average 81.9% National average	5 out of 5 stars
Newly received an antipsychotic medication Reporting period: January to December 2014	*
3.7% This Facility2.3% State average2.4% National average	2 out of 5 stars
Needed increased help with daily activities (long stay) Reporting period: April to December 2014	* *
	3 out of 5 stars

13.1% This Facility 14.4% State average	
15.6% National average	
Self-report moderate to severe pain (long stay)	
Reporting period: April to December 2014	
	4 out of 5 stars
1.0% This Facility 4.9% State average	
7.4% National average	
Weight and the second state of the second s	
Reporting period: April to December 2014	
4.2% This Facility	4 out of 5 stars
7.5% State average	
5.9% National average	
Cose too much weight (long stay)	
Reporting period: April to December 2014	
6.8% This Facility	2 out of 5 stars
6.1% State average	
7.0% National average	
Quese control of their bowels or bladder (long stay, low risk)	
Weightson Control of their bowels or bladder (long stay, low risk) Reporting period: April to December 2014	**
Reporting period. April to December 2014	
36.9% This Facility	4 out of 5 stars
45.8% State average 45.0% National average	
45.0% National average	
We a catheter inserted and left in their bladder (long stay)	
Reporting period: April to December 2014	
1 09/ This Facility	5 out of 5 stars
1.0% This Facility 2.6% State average	
3.1% National average	
Whad a urinary tract infection (long stay)	
Reporting period: April to December 2014	
7.5% This Facility	2 out of 5 stars
5.5% State average	
5.7% National average	
We depressive symptoms (long stay)	
Reporting period: April to December 2014	
	1 out of 5 stars

23.3% This Facility 11.4% State average 6.0% National average	
Were physically restrained (long stay) Reporting period: April to December 2014	***
0.0% This Facility 1.5% State average 1.1% National average	5 out of 5 stars
Experienced one or more falls with major injury (long stay) Reporting period: April to December 2014	☆
5.4% This Facility 2.7% State average 3.2% National average	1 out of 5 stars
Were given, appropriately, the seasonal influenza vaccine (long stay)	*
Reporting period: April to December 2014	1 out of 5 stars
89.8% This Facility 94.8% State average 92.6% National average	
Were given, appropriately, the pneumococcal vaccine (long stay)	***
Reporting period: April to December 2014	4 out of 5 stars
99.7% This Facility 96.7% State average 93.8% National average	
Received an antipsychotic medication (long stay) Reporting period: April to December 2014	**
17.7% This Facility 17.6% State average 19.3% National average	3 out of 5 stars

Tarrytown Hall Care Center

Inspection Report Report Period: June 2011 to May 2015

This report displays citations for Certification Surveys and Complaint Surveys during the reporting period.

Summary

Measure	This Facility	Statewide Average
Standard Health Deficiencies	20	23
Life Safety Code Deficiencies	11	12
Total Deficiencies	31	35
Deficiencies Related to Actual Harm or Immediate Jeopardy	0	1
% of Deficiencies Related to Actual Harm or Immediate Jeopardy	0%	3%

Alpine Rehabilitation and Nursing Center

Percentage of residents who	Performance Ranking
 Self-report moderate to severe pain (short stay) Reporting period: January to December 2014 16.7% This Facility 13.7% State average 18.3% National average 	2 out of 5 stars
 Whave pressure sores that are new or worsened Reporting period: January to December 2014 0.0% This Facility 1.0% State average 0.9% National average 	5 out of 5 stars
Were given, appropriately, the seasonal influenza vaccine (short stay) Reporting period: January to December 2014 94.7% This Facility 84.7% State average 82.8% National average	4 out of 5 stars
Were given, appropriately, the pneumococcal vaccine Reporting period: January to December 2014 93.3% This Facility 83.3% State average 81.9% National average	4 out of 5 stars
 Newly received an antipsychotic medication Reporting period: January to December 2014 1.7% This Facility 2.3% State average 2.4% National average 	3 out of 5 stars
 Needed increased help with daily activities (long stay) Reporting period: April to December 2014 19.0% This Facility 14.4% State average 15.6% National average 	2 out of 5 stars
 Self-report moderate to severe pain (long stay) Reporting period: April to December 2014 3.5% This Facility 4.9% State average 7.4% National average 	3 out of 5 stars
 Whave pressure sores (long stay) Reporting period: April to December 2014 3.7% This Facility 7.5% State average 5.9% National average 	5 out of 5 stars
Cose too much weight (long stay) Reporting period: April to December 2014	4 out of 5 stars

5.0% This Facility 6.1% State average 7.0% National average	
 Cose control of their bowels or bladder (long stay, low risk) Reporting period: April to December 2014 44.4% This Facility 45.8% State average 45.0% National average 	3 out of 5 stars
 Whad a catheter inserted and left in their bladder (long stay) Reporting period: April to December 2014 8.8% This Facility 2.6% State average 3.1% National average 	1 out of 5 stars
 Whad a urinary tract infection (long stay) Reporting period: April to December 2014 9.5% This Facility 5.5% State average 5.7% National average 	1 out of 5 stars
Whave depressive symptoms (long stay) Reporting period: April to December 2014 5.9% This Facility 11.4% State average 6.0% National average	3 out of 5 stars
 Were physically restrained (long stay) Reporting period: April to December 2014 0.5% This Facility 1.5% State average 1.1% National average 	3 out of 5 stars
Experienced one or more falls with major injury (long stay) Reporting period: April to December 2014 4.1% This Facility 2.7% State average 3.2% National average	2 out of 5 stars
Were given, appropriately, the seasonal influenza vaccine (long stay) Reporting period: April to December 2014 100.0% This Facility 94.8% State average 92.6% National average	5 out of 5 stars
Were given, appropriately, the pneumococcal vaccine (long stay) Reporting period: April to December 2014 100.0% This Facility 96.7% State average 93.8% National average	5 out of 5 stars
Received an antipsychotic medication (long stay) Reporting period: April to December 2014 32.4% This Facility 17.6% State average 19.3% National average	1 out of 5 stars

Alpine Rehabilitation and Nursing Center

Inspection Report Report Period: June 2011 to May 2015

This report displays citations for Certification Surveys and Complaint Surveys during the reporting period.

Summary

Measure	This Facility	Statewide Average
Standard Health Deficiencies	17	23
Life Safety Code Deficiencies	3	11
Total Deficiencies	20	35
Deficiencies Related to Actual Harm or Immediate Jeopardy	2	1
% of Deficiencies Related to Actual Harm or Immediate Jeopardy	10%	3%

Norwich Rehabilitation & Nursing Center

Percentage of residents who	Performance Ranking
 Self-report moderate to severe pain (short stay) Reporting period: January to December 2014 3.2% This Facility 13.7% State average 18.3% National average 	5 out of 5 stars
 Have pressure sores that are new or worsened Reporting period: January to December 2014 0.0% This Facility 1.0% State average 0.9% National average 	5 out of 5 stars
Were given, appropriately, the seasonal influenza vaccine (short stay) Reporting period: January to December 2014 88.4% This Facility 84.7% State average 82.8% National average	3 out of 5 stars
Were given, appropriately, the pneumococcal vaccine Reporting period: January to December 2014 92.0% This Facility 83.3% State average 81.9% National average	3 out of 5 stars
 Newly received an antipsychotic medication Reporting period: January to December 2014 0.0% This Facility 2.3% State average 2.4% National average 	5 out of 5 stars
 Needed increased help with daily activities (long stay) Reporting period: April to December 2014 10.1% This Facility 14.4% State average 15.6% National average 	4 out of 5 stars
 Self-report moderate to severe pain (long stay) Reporting period: April to December 2014 0.5% This Facility 4.9% State average 7.4% National average 	5 out of 5 stars
 Whave pressure sores (long stay) Reporting period: April to December 2014 1.8% This Facility 7.5% State average 5.9% National average 	5 out of 5 stars
Lose too much weight (long stay) Reporting period: April to December 2014	3 out of 5 stars

6.1% This Facility 6.1% State average 7.0% National average	
 Cose control of their bowels or bladder (long stay, low risk) Reporting period: April to December 2014 57.4% This Facility 45.8% State average 45.0% National average 	2 out of 5 stars
 Whad a catheter inserted and left in their bladder (long stay) Reporting period: April to December 2014 2.0% This Facility 2.6% State average 3.1% National average 	3 out of 5 stars
 Whad a urinary tract infection (long stay) Reporting period: April to December 2014 2.0% This Facility 5.5% State average 5.7% National average 	5 out of 5 stars
Whave depressive symptoms (long stay) Reporting period: April to December 2014 15.9% This Facility 11.4% State average 6.0% National average	2 out of 5 stars
 Were physically restrained (long stay) Reporting period: April to December 2014 1.0% This Facility 1.5% State average 1.1% National average 	2 out of 5 stars
 Experienced one or more falls with major injury (long stay) Reporting period: April to December 2014 3.5% This Facility 2.7% State average 3.2% National average 	2 out of 5 stars
Were given, appropriately, the seasonal influenza vaccine (long stay) Reporting period: April to December 2014 92.7% This Facility 94.8% State average 92.6% National average	2 out of 5 stars
Were given, appropriately, the pneumococcal vaccine (long stay) Reporting period: April to December 2014 97.0% This Facility 96.7% State average 93.8% National average	2 out of 5 stars
Received an antipsychotic medication (long stay) Reporting period: April to December 2014 11.1% This Facility 17.6% State average 19.3% National average	

Norwich Rehabilitation & Nursing Center

Inspection Report Report Period: June 2011 to May 2015

This report displays citations for Certification Surveys and Complaint Surveys during the reporting period.

Measure	This Facility	Statewide Average
Standard Health Deficiencies	21	23
Life Safety Code Deficiencies	8	12
Total Deficiencies	29	35
Deficiencies Related to Actual Harm or Immediate Jeopardy	0	1
% of Deficiencies Related to Actual Harm or Immediate Jeopardy	0%	3%

Highland Rehabilitation and Nursing Center

Percentage of residents who	Performance Ranking
 Self-report moderate to severe pain (short stay) Reporting period: January to December 2014 36.1% This Facility 13.7% State average 18.3% National average 	1 out of 5 stars
 Have pressure sores that are new or worsened Reporting period: January to December 2014 0.7% This Facility 1.0% State average 0.9% National average 	3 out of 5 stars
Were given, appropriately, the seasonal influenza vaccine (short stay) Reporting period: January to December 2014 88.3% This Facility 84.7% State average 82.8% National average	3 out of 5 stars
 Were given, appropriately, the pneumococcal vaccine Reporting period: January to December 2014 89.0% This Facility 83.3% State average 81.9% National average 	3 out of 5 stars
 Newly received an antipsychotic medication Reporting period: January to December 2014 2.5% This Facility 2.3% State average 2.4% National average 	2 out of 5 stars
Weeded increased help with daily activities (long stay) Reporting period: April to December 2014 13.5% This Facility 14.4% State average 15.6% National average	3 out of 5 stars
 Self-report moderate to severe pain (long stay) Reporting period: April to December 2014 9.4% This Facility 4.9% State average 7.4% National average 	1 out of 5 stars
 Whave pressure sores (long stay) Reporting period: April to December 2014 15.9% This Facility 7.5% State average 5.9% National average 	1 out of 5 stars
Weight (long stay) Reporting period: April to December 2014	3 out of 5 stars

	1
6.2% This Facility 6.1% State average 7.0% National average	
 Cose control of their bowels or bladder (long stay, low risk) Reporting period: April to December 2014 45.5% This Facility 45.8% State average 45.0% National average 	3 out of 5 stars
 Whad a catheter inserted and left in their bladder (long stay) Reporting period: April to December 2014 2.6% This Facility 2.6% State average 3.1% National average 	3 out of 5 stars
 Whad a urinary tract infection (long stay) Reporting period: April to December 2014 10.8% This Facility 5.5% State average 5.7% National average 	1 out of 5 stars
Whave depressive symptoms (long stay) Reporting period: April to December 2014 26.7% This Facility 11.4% State average 6.0% National average	1 out of 5 stars
Were physically restrained (long stay) Reporting period: April to December 2014 0.0% This Facility 1.5% State average 1.1% National average	5 out of 5 stars
Experienced one or more falls with major injury (long stay) Reporting period: April to December 2014 3.0% This Facility 2.7% State average 3.2% National average	2 out of 5 stars
Were given, appropriately, the seasonal influenza vaccine (long stay) Reporting period: April to December 2014 97.3% This Facility 94.8% State average 92.6% National average	3 out of 5 stars
Were given, appropriately, the pneumococcal vaccine (long stay) Reporting period: April to December 2014 99.5% This Facility 96.7% State average 93.8% National average	4 out of 5 stars
Received an antipsychotic medication (long stay) Reporting period: April to December 2014 14.9% This Facility 17.6% State average 19.3% National average	3 out of 5 stars

Highland Rehabilitation and Nursing Center

Inspection Report Report Period: June 2011 to May 2015

This report displays citations for Certification Surveys and Complaint Surveys during the reporting period.

Summary

Measure	This Facility	Statewide Average
Standard Health Deficiencies	27	23
Life Safety Code Deficiencies	13	12
Total Deficiencies	40	35
Deficiencies Related to Actual Harm or Immediate Jeopardy	0	1
% of Deficiencies Related to Actual Harm or Immediate Jeopardy	0%	3%

Utica Rehabilitation & Nursing Center

Percentage of residents who	Performance Ranking
Weighter Self-report moderate to severe pain (short stay) Reporting period: January to December 2014	**
12.5% This Facility 13.7% State average 18.3% National average	3 out of 5 stars
Whave pressure sores that are new or worsened Reporting period: January to December 2014	
0.0% This Facility 1.0% State average 0.9% National average	5 out of 5 stars
Were given, appropriately, the seasonal influenza vaccine (short stay)	2
Reporting period: January to December 2014	1 out of 5 stars
71.6% This Facility 84.7% State average 82.8% National average	
Were given, appropriately, the pneumococcal vaccine Reporting period: January to December 2014	
54.4% This Facility 83.3% State average 81.9% National average	1 out of 5 stars
Wewly received an antipsychotic medication Reporting period: January to December 2014	
6.0% This Facility2.3% State average2.4% National average	1 out of 5 stars
Weeded increased help with daily activities (long stay) Reporting period: April to December 2014	
	1 out of 5 stars

23.4% This Facility	
14.4% State average	
15.6% National average	
Self-report moderate to severe pain (long stay)	
Reporting period: April to December 2014	
15.2% This Facility	1 out of 5 stars
4.9% State average	
7.4% National average	
Weight and the second state of the second s	
Reporting period: April to December 2014	
5.3% This Facility	4 out of 5 stars
7.5% State average	
5.9% National average	
Reporting period: April to December 2014	
6.0% This Facility	3 out of 5 stars
6.1% State average	
7.0% National average	
Output to the second	
Reporting period: April to December 2014	
52.1% This Facility	2 out of 5 stars
45.8% State average	
45.0% National average	
Output the second se	
Reporting period: April to December 2014	
2.6% This Facility	3 out of 5 stars
2.6% State average	
3.1% National average	
Weight a university of the state of the s	
Reporting period: April to December 2014	
13.3% This Facility	1 out of 5 stars
5.5% State average	
5.7% National average	
Weight and the symptoms (long stay)	
Reporting period: April to December 2014	
	3 out of 5 stars
	11

F	D
4.2% This Facility11.4% State average6.0% National average	
Were physically restrained (long stay) Reporting period: April to December 2014	**
1.3% This Facility1.5% State average1.1% National average	2 out of 5 stars
Experienced one or more falls with major injury (long stay) Reporting period: April to December 2014	*
 4.9% This Facility 2.7% State average 3.2% National average 	1 out of 5 stars
Were given, appropriately, the seasonal influenza vaccine (long stay)	**
Reporting period: April to December 2014 94.7% This Facility 94.8% State average 92.6% National average	2 out of 5 stars
Were given, appropriately, the pneumococcal vaccine (long stay)	☆☆
Reporting period: April to December 2014 95.1% This Facility 96.7% State average 93.8% National average	2 out of 5 stars
Received an antipsychotic medication (long stay) Reporting period: April to December 2014	**
15.9% This Facility 17.6% State average 19.3% National average	3 out of 5 stars
	1

Utica Rehabilitation & Nursing Center

Inspection Report Report Period: June 2011 to May 2015

This report displays citations for Certification Surveys and Complaint Surveys during the reporting period.

Summary

Measure	This Facility	Statewide Average
Standard Health Deficiencies	45	23
Life Safety Code Deficiencies	9	12
Total Deficiencies	54	35
Deficiencies Related to Actual Harm or Immediate Jeopardy	7	1
% of Deficiencies Related to Actual Harm or Immediate Jeopardy	13%	3%

BVRNC OPERATING LLC Doing Business As BLOSSOM VIEW REHABILITATION & NURSING CENTER

ORGANIZATIONAL CHART

BVRNC O	PERATING, LLC	
<u>Members:</u> Ephraim Zagelbaum	Member/Manager	50.00%
Alexander Barth	Member /Manager	30.00%
Yehudah J. Walden	Member /Manager	20.00%

DOING BUSINESS AS BLOSSOM VIEW REHABILITATION & NURSING CENTER

RHCF Administrator Director of Nursing Direct Care Staff Support Staff Clerical Staff

ease	BVRNC Realty, LLC		
	byruto ricary, LLo	(RHCF Real Estate)	
	Members:	4	
	Ephraim Zagelbaum	Managing Member	50.00%
	Alexander Barth	Member	30.00%
	Yehudah J. Walden	Member	20.00%

BVRNC OPERATING LLC Doing Business As BLOSSOM VIEW REHABILITATION & NURSING CENTER

Pro Forma Balance Sheet

2	perating Co.	1	Realty Co.	-	combined
\$	1,896,838	\$	-	\$	1,896,838
	-		-		-
			•		-
			9,100,000		9,100,000
	1,300,000		-		1,300,000
	-		-		-
\$	3,196,838	\$	9,100,000	\$	12,296,838
			-		_
			-		-
	1 300 000				1,300,000
	10001000		÷.		-
	948.419				948,419
\$		\$	9,100,000	\$	9,100,000
			-		•
\$	2,248,419	\$	9,100,000	\$	11,348,419
\$	948,419		-	\$	948,419
\$	3,196,838	\$	9,100,000	\$	12,296,838
	\$	\$ 1,896,838 1,300,000 <u>\$ 3,196,838</u> 1,300,000 948,419 \$ - <u>\$ 2,248,419</u> \$ 948,419	\$ 1,896,838 \$ 1,300,000 <u>\$ 3,196,838 \$</u> 1,300,000 <u>948,419</u> <u>\$ 2,248,419 \$</u> <u>\$ 948,419</u> <u>\$ 948,419</u>	\$ 1,896,838 \$ - 9,100,000 1,300,000 - - \$ 3,196,838 \$ 9,100,000 \$ 948,419 \$ - \$ 9,100,000 \$ 948,419 \$ 9,100,000 \$ 948,419 \$ 9,100,000 \$ 948,419 -	\$ 1,896,838 \$ - \$ 9,100,000 1,300,000 - - <u>\$ 3,196,838 \$ 9,100,000 \$</u> 1,300,000 948,419 \$ - \$ 9,100,000 \$ <u>\$ 2,248,419 \$ 9,100,000 \$</u> \$ 948,419 - \$

151087 BVRNC Operating, LLC d/b/a Blossom View Rehabilitation & Nursing Center

Combined Financials for Facility Operating LLC & Realty LLC as indicated:

Palffy Group LLC d/b/a				
Alpine Rehabilitation & Nursing Center	Internal	Audited	Audited	Audited
and YEY Group, LLC (Realty)	FY 12/31/2014	2013	2012	2011
Current Assets	\$1,208,685	\$1,062,423	\$995,997	\$896,867
Fixed Assets	\$4,422,099	\$4,603,467	\$4,847,809	\$3,908,542
Other Assets	\$356,758	\$389,795	\$600,600	\$445,189
Total Assets	\$5,987,542	\$6,055,685	\$6,444,406	\$5,250,598
Current Liabilities	\$1,109,778	\$1,472,369	\$1,585,400	\$1,917,655
Long Term Liabilities	\$3,799,054	\$4,022,242	\$4,544,443	\$3,220,063
Total Liabilities	\$4,908,832	\$5,494,611	\$6,129,843	\$5,137,718
Net Assets	\$1,078,710	\$561,074	\$314,563	\$112,880
Working Capital Position	\$98,907	(\$409,946)	(\$589,403)	(\$1,020,788)
Operating Revenues	\$6,835,172	\$7,066,847	\$5,899,989	\$5,986,666
Operating Expenses	\$5,729,856	\$5,790,512	\$5,554,658	\$5,169,959
Operating Net Income	\$1,105,316	\$1,276,335	\$345,331	\$816,707

Norwich Operating Co. LLC d/b/a

Norwich Rehabilitation & Nursing Center	Internal	Audited	Audited	Audited
and Norwich Realty Associates, LLC	FY 12/31/2014	2013	2012	2011
Current Assets	\$1,180,619	\$1,028,776	\$1,006,886	\$773,275
Fixed Assets	\$2,571,483	\$2,709,956	\$2,785,249	\$2,523,803
Other Assets	\$183,113	\$175,938	\$209,756	\$230,390
Total Assets	\$3,935,215	\$3,914,670	\$4,001,891	\$3,527,468
Current Liabilities	\$863,506	\$1,786,635	\$2,088,908	\$1,591,068
Long Term Liabilities	\$2,486,792	\$2,195,273	\$2,059,511	\$2,159,597
Total Liabilities	\$3,350,298	\$3,981,908	\$4,148,419	\$3,750,665
Net Assets	\$584,917	(\$67,238)	(\$146,528)	(\$223,197)
Working Capital Position	\$317,113	(\$757,859)	(\$1,082,022)	(\$817,793)
Operating Revenues	\$7,502,769	\$6,858,036	\$5,895,365	\$5,679,845
Operating Expenses	\$5,846,942	\$5,660,888	\$5,469,613	\$5,640,713
Operating Net Income	\$1,655,827	\$1,197,148	\$425,752	\$39,132

Pharney Group LLC d/b/a

Tarrytown Hall Care Center	Internal	Audited	Audited	Audited
and Pharney Group Realty, LLC	FY 12/31/2014	2013	2012	2011
Current Assets	\$2,790,410	\$3,419,617	\$3,621,754	\$2,148,101
Fixed Assets	\$2,540,591	\$1,980,509	\$1,901,358	\$2,010,035
Other Assets	\$918,207	\$1,548,891	\$1,501,872	\$1,498,627
Total Assets	\$6,249,208	\$6,949,017	\$7,024,984	\$5,656,763
Current Liabilities	\$2,107,033	\$3,862,792	\$4,548,317	\$3,958,946
Long Term Liabilities	\$2,625,343	\$1,991,523	\$1,318,821	\$1,967,936
Total Liabilities	\$4,732,376	\$5,854,315	\$5,867,138	\$5,926,882
Net Assets	\$1,516,832	\$1,094,702	\$1,157,846	(\$270,119)
Working Capital Position	\$683,377	(\$443,175)	(\$926,563)	(\$1,810,845)
Operating Revenues	\$13,441,605	\$13,226,817	\$12,797,986	\$12,138,139
Operating Expenses	\$11,523,976	\$11,601,628	\$11,061,833	\$10,344,093
Operating Net Income	\$1,917,629	\$1,625,189	\$1,736,153	\$1,794,046

HRNC Operating LLC d/b/a

Highland Rehabilitation & Nursing Center	Internal	Audited
HRNC Realty, LLC	FY 12/31/2014	FY 2/1/2013-12/31/2013
Current Assets	\$1,598,536	\$1,743,375
Fixed Assets	\$6,334,376	\$6,078,372
Other Assets	\$336,792	\$273,842
Total Assets	\$8,269,704	\$8,095,589
Current Liabilities	\$1,953,883	\$2,478,053
Long Term Liabilities	\$5,586,486	\$4,681,055
Total Liabilities	\$7,540,369	\$7,159,108
Net Åssets	\$729,335	\$936,481
Working Capital Position	(\$355,347)	(\$734,678)
Operating Revenues	\$9,212,064	\$8,137,283
Operating Expenses	\$8,668,544	\$7,169,762
Operating Net Income	\$543,520	\$967,521

Utica Rehabilitation & Nursing Center Sale on CON 132357 completed on November 6, 2014 - no current financials available

151087 BVRNC Operating, LLC d/b/a Blossom View Rehabilitation & Nursing Center

Facility only Financial Summaries

.

Palffy Group LLC d/b/a	Internal	Audited	Audited	Audited
Alpine Rehabilitation & Nursing Center	FY 12/31/2014	2013	2012	2011
Current Assets		\$992,011	\$947,235	\$873,523
Fixed Assets		\$1,637,592	\$1,807,684	\$794,167
Other Assets		\$341,695	\$521,654	\$379,598
Total Assets	\$0	\$2,971,298	\$3,276,573	\$2,047,288
Current Liabilities		\$1,330,282	\$1,449,175	\$1,263,462
Long Term Liabilities		\$1,066,317	\$1,465,786	\$568,139
Total Liabilities	\$0	\$2,396,599	\$2,914,961	\$1,831,601
Net Assets	\$0	\$574,699	\$361,612	\$215,687
Working Capital Position	\$0	(\$338,271)	(\$501,940)	(\$389,939)
Operating Revenues		\$7,066,847	\$5,899,989	\$5,986,666
Operating Expenses		\$6,923,887	\$5,760,415	\$6,082,101
Operating Net Income	\$0	\$142,960	\$139,574	(\$95,435)

Norwich Operating Co. LLC d/b/a	Internal	Audited	Audited	Audited
Norwich Rehabilitation & Nursing Center	FY 12/31/2014	2013	2012	2011
Current Assets		\$1,300,807	\$1,278,742	\$946,281
Fixed Assets		\$560,355	\$584,725	\$272,356
Other Assets		\$87,072	\$85,344	\$70,431
Total Assets	\$0	\$1,948,234	\$1,948,811	\$1,289,068
Current Liabilities		\$1,665,260	\$1,967,074	\$1,468,814
Long Term Liabilities		\$336,106	\$85,344	\$70,431
Total Liabilities	\$0	\$2,001,366	\$2,052,418	\$1,539,245
Net Assets	\$0	(\$53,132)	(\$103,607)	(\$250,177)
Working Capital Position	\$0	(\$364,453)	(\$688,332)	(\$522,533)
Operating Revenues		\$6,858,036	\$5,895,365	\$5,679,845
Operating Expenses		\$6,864,703	\$5,749,421	\$5,917,693
Operating Net Income	\$0	(\$6,667)	\$145,944	(\$237,848)

Pharney Group LLC d/b/a	Internal	Audited	Audited	Audited
Tarrytown Hall Care Center	FY 12/31/2014	2013	2012	2011
Current Assets		\$2,873,733	\$3,526,220	\$1,915,300
Fixed Assets		\$1,980,509	\$1,901,358	\$2,010,035
Other Assets		\$1,548,891	\$1,501,872	\$1,498,627
Total Assets	\$0	\$6,403,133	\$6,929,450	\$5,423,962
Current Liabilities		\$3,575,620	\$4,460,145	\$3,967,179
Long Term Liabilities		\$1,991,523	\$1,318,821	\$1,967,936
Total Liabilities	\$0	\$5,567,143	\$5,778,966	\$5,935,115
Net Assets	\$0	\$835,990	\$1,150,484	(\$511,153)
Working Capital Position	\$0	(\$701,887)	(\$933,925)	(\$2,051,879)
Operating Revenues		\$13,226,817	\$12,797,986	\$12,138,139
Operating Expenses	descent to the second s	\$13,450,978	\$11,123,161	\$13,799,078
Operating Net Income	\$0	(\$224,161)	\$1,674,825	(\$1,660,939)

HRNC Operating LLC d/b/a	Internal	Audited
Highland Rehabilitation & Nursing Center	FY 12/31/2014	FY 2/1/2013-12/31/2013
Current Assets		\$1,642,375
Fixed Assets		\$458,997
Other Assets		\$136,090
Total Assets	\$0	\$2,237,462
Current Liabilities		\$2,260,759
Long Term Liabilities	4	\$47,721
Total Liabilities	\$0	\$2,308,480
Net Assets	\$0	(\$71,018)
Working Capital Position	\$0	(\$618,384)
Operating Revenues		\$8,137,283
Operating Expenses		\$8,227,261
Operating Net Income	\$0	(\$89,978)

Utica Rehabilitation & Nursing Center Sale closed November 2014 - no current financials available

CON - 151087

Blossom View Nursing Home, Inc.

	Audited	Audited	Audited	Audited
	2014	2013	2012	2011
Current Assets	\$1,474,381	\$1,735,525	\$1,696,157	\$1,199,380
Non-Current Assets	820,450	935,778	1,036,615	1,130,848
Total Assets	\$2,294,831	\$2,671,303	\$2,732,772	\$2,330,228
Current Liabilities	2,513,257	2,299,131	1,579,249	1,021,457
Long Term Liabilities	115,716	125,698	133,103	114,681
Total Liabilities	2,628,973	2,424,829	1,712,352	1,136,138
Net Assets	(\$334,142)	\$246,474	\$1,020,420	\$1,194,090
Working Capital Position	(\$1,038,876)	(\$563,606)	\$116,908	\$177,923
Operating Revenues	\$10,747,215	\$10,251,927	\$10,875,670	\$12,147,256
Operating Expenses	11,400,468	11,081,630	11,294,999	13,018,569
Operating Net Income	(\$653,253)	(\$829,703)	(\$419,329)	(\$871,313)

Blossom View Nursing Home

The following table shows how this nursing home performs in key quality measure areas.

Percentage of residents who	Performance Ranking
 Self-report moderate to severe pain (short stay) Reporting period: January to December 2014 4.7% This Facility 13.7% State average 18.3% National average 	4 out of 5 stars
 Have pressure sores that are new or worsened Reporting period: January to December 2014 1.7% This Facility 1.0% State average 0.9% National average 	1 out of 5 stars
Were given, appropriately, the seasonal influenza vaccine (short stay) Reporting period: January to December 2014 99.5% This Facility 84.7% State average 82.8% National average	5 out of 5 stars
Were given, appropriately, the pneumococcal vaccine Reporting period: January to December 2014 98.8% This Facility 83.3% State average 81.9% National average	5 out of 5 stars
 Newly received an antipsychotic medication Reporting period: January to December 2014 3.1% This Facility 2.3% State average 2.4% National average 	2 out of 5 stars
 Needed increased help with daily activities (long stay) Reporting period: April to December 2014 14.4% This Facility 14.4% State average 15.6% National average 	3 out of 5 stars
 Self-report moderate to severe pain (long stay) Reporting period: April to December 2014 1.1% This Facility 4.9% State average 7.4% National average 	4 out of 5 stars
 Whave pressure sores (long stay) Reporting period: April to December 2014 8.0% This Facility 7.5% State average 5.9% National average 	2 out of 5 stars
Obsention weight (long stay) Reporting period: April to December 2014	1 out of 5 stars

11.2% This Facility 6.1% State average 7.0% National average	
 Cose control of their bowels or bladder (long stay, low risk) Reporting period: April to December 2014 38.4% This Facility 45.8% State average 45.0% National average 	4 out of 5 stars
 Had a catheter inserted and left in their bladder (long stay) Reporting period: April to December 2014 1.6% This Facility 2.6% State average 3.1% National average 	4 out of 5 stars
 Whad a urinary tract infection (long stay) Reporting period: April to December 2014 10.9% This Facility 5.5% State average 5.7% National average 	1 out of 5 stars
 Whave depressive symptoms (long stay) Reporting period: April to December 2014 3.1% This Facility 11.4% State average 6.0% National average 	3 out of 5 stars
Were physically restrained (long stay) Reporting period: April to December 2014 0.0% This Facility 1.5% State average 1.1% National average	5 out of 5 stars
Experienced one or more falls with major injury (long stay) Reporting period: April to December 2014 3.5% This Facility 2.7% State average 3.2% National average	2 out of 5 stars
Were given, appropriately, the seasonal influenza vaccine (long stay) Reporting period: April to December 2014 99.7% This Facility 94.8% State average 92.6% National average	5 out of 5 stars
Were given, appropriately, the pneumococcal vaccine (long stay) Reporting period: April to December 2014 98.7% This Facility 96.7% State average 93.8% National average	3 out of 5 stars
 Received an antipsychotic medication (long stay) Reporting period: April to December 2014 16.2% This Facility 17.6% State average 19.3% National average 	3 out of 5 stars

Blossom View Nursing Home

Inspection Report Report Period: June 2011 to May 2015

This report displays citations for Certification Surveys and Complaint Surveys during the reporting period.

Summary

This table summarizes the citations in the details section of this report and compares them against the statewide average.

Measure	This Facility	Statewide Average
Standard Health Deficiencies	15	23
Life Safety Code Deficiencies	6	12
Total Deficiencies	21	35
Deficiencies Related to Actual Harm or Immediate Jeopardy	0	1
% of Deficiencies Related to Actual Harm or Immediate Jeopardy	0%	3%

Tarrytown Hall Care Center

The following table shows how this nursing home performs in key quality measure areas.

Percentage of residents who	Performance Ranking
Self-report moderate to severe pain (short stay) Reporting period: January to December 2014	***
10.2% This Facility 13.7% State average 18.3% National average	3 out of 5 stars
Whave pressure sores that are new or worsened Reporting period: January to December 2014	***
0.2% This Facility 1.0% State average 0.9% National average	4 out of 5 stars
Were given, appropriately, the seasonal influenza vaccine (short stay)	***
Reporting period: January to December 2014	4 out of 5 stars
95.5% This Facility 84.7% State average 82.8% National average	
Were given, appropriately, the pneumococcal vaccine Reporting period: January to December 2014	****
99.2% This Facility 83.3% State average 81.9% National average	5 out of 5 stars
Wewly received an antipsychotic medication Reporting period: January to December 2014	
3.7% This Facility 2.3% State average 2.4% National average	2 out of 5 stars
Weeded increased help with daily activities (long stay) Reporting period: April to December 2014	***
	3 out of 5 stars

13.1% This Facility 14.4% State average15.6% National average	
 Self-report moderate to severe pain (long stay) Reporting period: April to December 2014 1.0% This Facility 	4 out of 5 stars
4.9% State average 7.4% National average	
Whave pressure sores (long stay) Reporting period: April to December 2014	***
4.2% This Facility 7.5% State average 5.9% National average	4 out of 5 stars
Cose too much weight (long stay) Reporting period: April to December 2014	☆☆
6.8% This Facility6.1% State average7.0% National average	2 out of 5 stars
Cose control of their bowels or bladder (long stay, low risk) Reporting period: April to December 2014	**
36.9% This Facility 45.8% State average 45.0% National average	4 out of 5 stars
Had a catheter inserted and left in their bladder (long stay) Reporting period: April to December 2014	***
1.0% This Facility2.6% State average3.1% National average	5 out of 5 stars
Had a urinary tract infection (long stay) Reporting period: April to December 2014	**
7.5% This Facility5.5% State average5.7% National average	2 out of 5 stars
Have depressive symptoms (long stay) Reporting period: April to December 2014	☆
	1 out of 5 stars

23.3% This Facility 11.4% State average 6.0% National average	
Were physically restrained (long stay) Reporting period: April to December 2014	***
0.0% This Facility 1.5% State average 1.1% National average	5 out of 5 stars
Experienced one or more falls with major injury (long stay) Reporting period: April to December 2014	*
5.4% This Facility 2.7% State average 3.2% National average	1 out of 5 stars
Were given, appropriately, the seasonal influenza vaccine (long stay)	*
Reporting period: April to December 2014	1 out of 5 stars
89.8% This Facility 94.8% State average 92.6% National average	
Were given, appropriately, the pneumococcal vaccine (long stay)	***
Reporting period: April to December 2014	4 out of 5 stars
99.7% This Facility 96.7% State average 93.8% National average	
Received an antipsychotic medication (long stay) Reporting period: April to December 2014	***
17.7% This Facility 17.6% State average 19.3% National average	3 out of 5 stars

Tarrytown Hall Care Center

Inspection Report Report Period: June 2011 to May 2015

This report displays citations for Certification Surveys and Complaint Surveys during the reporting period.

Summary

This table summarizes the citations in the details section of this report and compares them against the statewide average.

Measure	This Facility	Statewide Average
Standard Health Deficiencies	20	23
Life Safety Code Deficiencies	11	12
Total Deficiencies	31	35
Deficiencies Related to Actual Harm or Immediate Jeopardy	0	1
% of Deficiencies Related to Actual Harm or Immediate Jeopardy	0%	3%

Alpine Rehabilitation and Nursing Center

The following table shows how this nursing home performs in key quality measure areas.

Percentage of residents who	Performance Ranking
 Self-report moderate to severe pain (short stay) Reporting period: January to December 2014 16.7% This Facility 13.7% State average 18.3% National average 	2 out of 5 stars
 Whave pressure sores that are new or worsened Reporting period: January to December 2014 0.0% This Facility 1.0% State average 0.9% National average 	5 out of 5 stars
Were given, appropriately, the seasonal influenza vaccine (short stay) Reporting period: January to December 2014 94.7% This Facility 84.7% State average 82.8% National average	4 out of 5 stars
Were given, appropriately, the pneumococcal vaccine Reporting period: January to December 2014 93.3% This Facility 83.3% State average 81.9% National average	4 out of 5 stars
 Newly received an antipsychotic medication Reporting period: January to December 2014 1.7% This Facility 2.3% State average 2.4% National average 	3 out of 5 stars
 Needed increased help with daily activities (long stay) Reporting period: April to December 2014 19.0% This Facility 14.4% State average 15.6% National average 	2 out of 5 stars
 Self-report moderate to severe pain (long stay) Reporting period: April to December 2014 3.5% This Facility 4.9% State average 7.4% National average 	3 out of 5 stars
 Whave pressure sores (long stay) Reporting period: April to December 2014 3.7% This Facility 7.5% State average 5.9% National average 	5 out of 5 stars
Cose too much weight (long stay) Reporting period: April to December 2014	4 out of 5 stars

5.0% This Facility 6.1% State average 7.0% National average	
 Cose control of their bowels or bladder (long stay, low risk) Reporting period: April to December 2014 44.4% This Facility 45.8% State average 45.0% National average 	3 out of 5 stars
 Whad a catheter inserted and left in their bladder (long stay) Reporting period: April to December 2014 8.8% This Facility 2.6% State average 3.1% National average 	1 out of 5 stars
 Whad a urinary tract infection (long stay) Reporting period: April to December 2014 9.5% This Facility 5.5% State average 5.7% National average 	1 out of 5 stars
Whave depressive symptoms (long stay) Reporting period: April to December 2014 5.9% This Facility 11.4% State average 6.0% National average	3 out of 5 stars
 Were physically restrained (long stay) Reporting period: April to December 2014 0.5% This Facility 1.5% State average 1.1% National average 	3 out of 5 stars
Experienced one or more falls with major injury (long stay) Reporting period: April to December 2014 4.1% This Facility 2.7% State average 3.2% National average	2 out of 5 stars
Were given, appropriately, the seasonal influenza vaccine (long stay) Reporting period: April to December 2014 100.0% This Facility 94.8% State average 92.6% National average	5 out of 5 stars
Were given, appropriately, the pneumococcal vaccine (long stay) Reporting period: April to December 2014 100.0% This Facility 96.7% State average 93.8% National average	5 out of 5 stars
Received an antipsychotic medication (long stay) Reporting period: April to December 2014 32.4% This Facility 17.6% State average 19.3% National average	1 out of 5 stars

Alpine Rehabilitation and Nursing Center

Inspection Report Report Period: June 2011 to May 2015

This report displays citations for Certification Surveys and Complaint Surveys during the reporting period.

Summary

This table summarizes the citations in the details section of this report and compares them against the statewide average.

Measure	This Facility	Statewide Average
Standard Health Deficiencies	17	23
Life Safety Code Deficiencies	3	11
Total Deficiencies	20	35
Deficiencies Related to Actual Harm or Immediate Jeopardy	2	1
% of Deficiencies Related to Actual Harm or Immediate Jeopardy	10%	3%

Norwich Rehabilitation & Nursing Center

The following table shows how this nursing home performs in key quality measure areas.

Percentage of residents who	Performance Ranking
 Self-report moderate to severe pain (short stay) Reporting period: January to December 2014 3.2% This Facility 13.7% State average 18.3% National average 	5 out of 5 stars
 Have pressure sores that are new or worsened Reporting period: January to December 2014 0.0% This Facility 1.0% State average 0.9% National average 	5 out of 5 stars
Were given, appropriately, the seasonal influenza vaccine (short stay) Reporting period: January to December 2014 88.4% This Facility 84.7% State average 82.8% National average	3 out of 5 stars
Were given, appropriately, the pneumococcal vaccine Reporting period: January to December 2014 92.0% This Facility 83.3% State average 81.9% National average	3 out of 5 stars
 Newly received an antipsychotic medication Reporting period: January to December 2014 0.0% This Facility 2.3% State average 2.4% National average 	5 out of 5 stars
 Needed increased help with daily activities (long stay) Reporting period: April to December 2014 10.1% This Facility 14.4% State average 15.6% National average 	4 out of 5 stars
 Self-report moderate to severe pain (long stay) Reporting period: April to December 2014 0.5% This Facility 4.9% State average 7.4% National average 	5 out of 5 stars
 Whave pressure sores (long stay) Reporting period: April to December 2014 1.8% This Facility 7.5% State average 5.9% National average 	5 out of 5 stars
Lose too much weight (long stay) Reporting period: April to December 2014	3 out of 5 stars

	1
6.1% This Facility 6.1% State average 7.0% National average	
 Cose control of their bowels or bladder (long stay, low risk) Reporting period: April to December 2014 57.4% This Facility 45.8% State average 45.0% National average 	2 out of 5 stars
 Whad a catheter inserted and left in their bladder (long stay) Reporting period: April to December 2014 2.0% This Facility 2.6% State average 3.1% National average 	3 out of 5 stars
 Whad a urinary tract infection (long stay) Reporting period: April to December 2014 2.0% This Facility 5.5% State average 5.7% National average 	5 out of 5 stars
Whave depressive symptoms (long stay) Reporting period: April to December 2014 15.9% This Facility 11.4% State average 6.0% National average	2 out of 5 stars
Were physically restrained (long stay) Reporting period: April to December 2014 1.0% This Facility 1.5% State average 1.1% National average	2 out of 5 stars
 Experienced one or more falls with major injury (long stay) Reporting period: April to December 2014 3.5% This Facility 2.7% State average 3.2% National average 	2 out of 5 stars
Were given, appropriately, the seasonal influenza vaccine (long stay) Reporting period: April to December 2014 92.7% This Facility 94.8% State average 92.6% National average	2 out of 5 stars
Were given, appropriately, the pneumococcal vaccine (long stay) Reporting period: April to December 2014 97.0% This Facility 96.7% State average 93.8% National average	2 out of 5 stars
Received an antipsychotic medication (long stay) Reporting period: April to December 2014 11.1% This Facility 17.6% State average 19.3% National average	

Norwich Rehabilitation & Nursing Center

Inspection Report Report Period: June 2011 to May 2015

This report displays citations for Certification Surveys and Complaint Surveys during the reporting period.

This table summarizes the citations in the details section of this report and compares them against the statewide average.

Measure	This Facility	Statewide Average
Standard Health Deficiencies	21	23
Life Safety Code Deficiencies	8	12
Total Deficiencies	29	35
Deficiencies Related to Actual Harm or Immediate Jeopardy	0	1
% of Deficiencies Related to Actual Harm or Immediate Jeopardy	0%	3%

Highland Rehabilitation and Nursing Center

The following table shows how this nursing home performs in key quality measure areas.

Percentage of residents who	Performance Ranking
 Self-report moderate to severe pain (short stay) Reporting period: January to December 2014 36.1% This Facility 13.7% State average 18.3% National average 	1 out of 5 stars
 Have pressure sores that are new or worsened Reporting period: January to December 2014 0.7% This Facility 1.0% State average 0.9% National average 	3 out of 5 stars
Were given, appropriately, the seasonal influenza vaccine (short stay) Reporting period: January to December 2014 88.3% This Facility 84.7% State average 82.8% National average	3 out of 5 stars
 Were given, appropriately, the pneumococcal vaccine Reporting period: January to December 2014 89.0% This Facility 83.3% State average 81.9% National average 	3 out of 5 stars
 Newly received an antipsychotic medication Reporting period: January to December 2014 2.5% This Facility 2.3% State average 2.4% National average 	2 out of 5 stars
Weeded increased help with daily activities (long stay) Reporting period: April to December 2014 13.5% This Facility 14.4% State average 15.6% National average	3 out of 5 stars
 Self-report moderate to severe pain (long stay) Reporting period: April to December 2014 9.4% This Facility 4.9% State average 7.4% National average 	1 out of 5 stars
 Whave pressure sores (long stay) Reporting period: April to December 2014 15.9% This Facility 7.5% State average 5.9% National average 	1 out of 5 stars
Weight (long stay) Reporting period: April to December 2014	3 out of 5 stars

6.2% This Facility6.1% State average7.0% National average	
 Cose control of their bowels or bladder (long stay, low risk) Reporting period: April to December 2014 45.5% This Facility 45.8% State average 45.0% National average 	3 out of 5 stars
 Whad a catheter inserted and left in their bladder (long stay) Reporting period: April to December 2014 2.6% This Facility 2.6% State average 3.1% National average 	3 out of 5 stars
 Had a urinary tract infection (long stay) Reporting period: April to December 2014 10.8% This Facility 5.5% State average 5.7% National average 	1 out of 5 stars
 Have depressive symptoms (long stay) Reporting period: April to December 2014 26.7% This Facility 11.4% State average 6.0% National average 	1 out of 5 stars
 Were physically restrained (long stay) Reporting period: April to December 2014 0.0% This Facility 1.5% State average 1.1% National average 	5 out of 5 stars
Experienced one or more falls with major injury (long stay) Reporting period: April to December 2014 3.0% This Facility 2.7% State average 3.2% National average	2 out of 5 stars
Were given, appropriately, the seasonal influenza vaccine (long stay) Reporting period: April to December 2014 97.3% This Facility 94.8% State average 92.6% National average	3 out of 5 stars
Were given, appropriately, the pneumococcal vaccine (long stay) Reporting period: April to December 2014 99.5% This Facility 96.7% State average 93.8% National average	4 out of 5 stars
 Received an antipsychotic medication (long stay) Reporting period: April to December 2014 14.9% This Facility 17.6% State average 19.3% National average 	3 out of 5 stars

Highland Rehabilitation and Nursing Center

Inspection Report Report Period: June 2011 to May 2015

This report displays citations for Certification Surveys and Complaint Surveys during the reporting period.

Summary

This table summarizes the citations in the details section of this report and compares them against the statewide average.

Measure	This Facility	Statewide Average
Standard Health Deficiencies	27	23
Life Safety Code Deficiencies	13	12
Total Deficiencies	40	35
Deficiencies Related to Actual Harm or Immediate Jeopardy	0	1
% of Deficiencies Related to Actual Harm or Immediate Jeopardy	0%	3%

Utica Rehabilitation & Nursing Center

The following table shows how this nursing home performs in key quality measure areas.

Percentage of residents who	Performance Ranking
Self-report moderate to severe pain (short stay) Reporting period: January to December 2014	**
12.5% This Facility 13.7% State average 18.3% National average	3 out of 5 stars
Whave pressure sores that are new or worsened Reporting period: January to December 2014	
0.0% This Facility 1.0% State average 0.9% National average	5 out of 5 stars
Were given, appropriately, the seasonal influenza vaccine (short stay)	*
Reporting period: January to December 2014	1 out of 5 stars
71.6% This Facility 84.7% State average 82.8% National average	
Were given, appropriately, the pneumococcal vaccine Reporting period: January to December 2014	*
54.4% This Facility83.3% State average81.9% National average	1 out of 5 stars
Wewly received an antipsychotic medication Reporting period: January to December 2014	\$
6.0% This Facility2.3% State average2.4% National average	1 out of 5 stars
Weeded increased help with daily activities (long stay) Reporting period: April to December 2014	
	1 out of 5 stars

23.4% This Facility 14.4% State average 15.6% National average	
 Self-report moderate to severe pain (long stay) Reporting period: April to December 2014 15.2% This Facility 4.9% State average 7.4% National average 	1 out of 5 stars
 Have pressure sores (long stay) Reporting period: April to December 2014 5.3% This Facility 7.5% State average 	4 out of 5 stars
 5.9% National average Cose too much weight (long stay) Reporting period: April to December 2014 6.0% This Facility 6.1% State average 	3 out of 5 stars
 7.0% National average Cose control of their bowels or bladder (long stay, low risk) Reporting period: April to December 2014 52.1% This Facility 45.8% State average 	2 out of 5 stars
 45.0% National average Whad a catheter inserted and left in their bladder (long stay) Reporting period: April to December 2014 2.6% This Facility 	3 out of 5 stars
 2.6% State average 3.1% National average Whad a urinary tract infection (long stay) Reporting period: April to December 2014 	☆
 13.3% This Facility 5.5% State average 5.7% National average Whave depressive symptoms (long stay) Paparting pariod: April to December 2014 	1 out of 5 stars
Reporting period: April to December 2014	3 out of 5 stars

☆☆
2 out of 5 stars
*
1 out of 5 stars
\$\$
2 out of 5 stars
☆☆
2 out of 5 stars
**
3 out of 5 stars

Utica Rehabilitation & Nursing Center

Inspection Report Report Period: June 2011 to May 2015

This report displays citations for Certification Surveys and Complaint Surveys during the reporting period.

Summary

This table summarizes the citations in the details section of this report and compares them against the statewide average.

Measure	This Facility	Statewide Average
Standard Health Deficiencies	45	23
Life Safety Code Deficiencies	9	12
Total Deficiencies	54	35
Deficiencies Related to Actual Harm or Immediate Jeopardy	7	1
% of Deficiencies Related to Actual Harm or Immediate Jeopardy	13%	3%

CON#151182 **BFA Attachment B**

Pro Forma Balance Sheet

ASSETS:	
Cash	\$1,509,564
Goodwill	275,000
Intangible Assets	825,000
TOTAL ASSETS	\$2,609,564
LIABILITIES:	
Working Capital Loan	\$754,782
Long Term Debt	1,079,569
TOTAL LIABILITIES	\$1,834,351
NET ASSETS	\$775,213

St. James Mercy Hospital, Inc. Balance Sheets December 31, 2014 and 2013

(in thousands of dollars)	2014	2013
Assets		
Current assets		
Cash and cash equivalents	\$ 1,072	\$ 52
Investments	38	
Patient accounts receivable, net of estimated uncollectibles of		
\$2,128 and \$2,212 for 2014 and 2013, respectively	4,027	3,795
Estimated third party payor settlements	223	364
Prepaid expenses and inventories	1,470	1,653
Assets held for sale	-	27
Total current assets	6,830	5,891
Marketable securities and investments whose use is limited	271	3,596
Property and equipment, net	7,584	9,245
Assets held for sale	3,079	3,240
Other assets	4,120	7,180
Total assets	\$ 21,884	\$ 29,152
Liabilities and Net Assets		
Current liabilities		
Current portion of long-term debt	\$ 149	\$ 200
Accounts payable and accrued expenses	5,467	7,488
Estimated third party payor settlements	2,967	2,657
Other liabilites	1,000	614
Total current liabilities	9,583	10,959
Long-term debt	6,867	7,008
Insurance liabilities	5,612	9,085
Other liabilities	1,012	1,051
Total liabilities	23,074	28,101
Net assets		
Unrestricted	(1,468)	822
Temporarily restricted	278	229
Total net assets	(1,190)	1,05
Total liabilities and net assets	\$ 21,884	\$ 29,152

St. James Mercy Hospital, Inc. Statements of Operations and Changes in Net Assets Years Ended December 31, 2014 and 2013

(in thousands of dollars)		2014		2013
Unrestricted revenues, gains and other support				
Net patient service revenue, net of provision for bad debts of \$1,257 and \$1,799 for				
2014 and 2013, respectively	\$	27,080	\$	29,897
Other operating revenue		4,700		847
	-	31,780	-	30,744
Expenses	-			
Salaries, wages and benefits		18,718		20,509
Medical supplies		3,700		3,981
Purchased services, professional fees and other expenses		10,504		9,575
Depreciation		1,091		1,334
Interest (includes vendor finance charges)		114		66
Insurance		238		439
		34,365		35,904
Operating loss		(2,585)		(5,160)
Non-operating gains (losses)				
Investment returns, net		16		622
Other		8	_	(97)
Excess of expenses over revenues	\$	(2,561)	\$	(4,635)
	-	and the second se	_	

CON#151182

BFA Attachment D

•

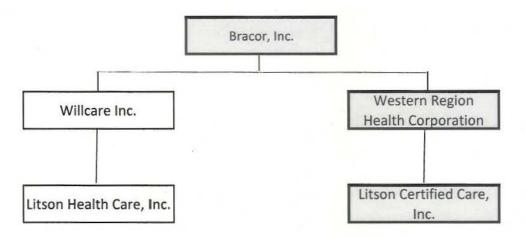
Elderwood at Hamburg (2014)	Elderwood at Liverpool (2014)	Elderwood at Amherst (2014)	Elderwood at Grand Island (2014)	Elderwood at Wheatfield (2014)
\$2,516,435	\$3,297,252	\$1,809,390	\$1,043,315	\$2,286,348
13,920,133	6,432,647	11,204,589	7,446,473	9,793,919
\$16,436,568	\$9,729,899	\$13,013,979	\$8,489,788	\$12,080,267
3,001,472	1,530,769	1,251,030	1,668,770	1,441,412
12,570,987	2,907,528	8,990,731	6,693,165	9,188,205
\$15,572,459	\$4,438,297	\$10,241,761	\$8,361,935	\$10,629,617
(\$485,037)	\$1,766,483	\$558,360	(\$625,455)	\$844,936
\$864,109	\$5,291,602	\$2,772,218	\$127,853	\$1,450,650
\$16,834,792	\$18,554,624	\$9,744,015	\$8,103,002	\$12,467,830
16,461,230	16,539,033	8,989,327	8,364,901	11,596,132
\$373,562	\$2,015,591	\$754,688	(\$261,899)	\$871,698
Elderwood at	Elderwood at	Elderwood at	Elderwood at	
Lancaster (2014)	Cheektowaga (2014)	Williamsville (2014)	Waverly (2014)	
\$1,704,219	\$2,449,098	\$2,691,597	\$2,871,119	
3,389,541	24,612,848	19,193,103	8,552,617	
\$5,093,760	\$27,061,946	\$21,884,700	\$11,423,736	
1,031,406	2,620,166	2,852,427	3,254,890	
2,949,398	20,661,505	16,266,124	7,871,595	
\$3,980,804	\$23,281,671	\$19,118,551	\$11,126,485	
\$672,813	(\$171,068)	(\$160,830)	(\$383,771)	
\$1,112,956	\$3,780,275	\$2,766,149	\$297,251	
\$9,156,614	\$16,916,595	\$21,004,369	\$18,058,330	
8,231,594	16,747,450	20,142,635	17,526,569	77
\$925,020	\$169,145	\$861,734	\$531,761	
	Hamburg (2014) \$2,516,435 13,920,133 \$16,436,568 3,001,472 12,570,987 \$15,572,459 (\$485,037) \$864,109 \$16,834,792 16,461,230 \$373,562 Elderwood at Lancaster (2014) \$1,704,219 3,389,541 \$5,093,760 1,031,406 2,949,398 \$3,980,804 \$672,813 \$1,112,956 \$9,156,614 8,231,594	Hamburg (2014)Liverpool (2014)\$2,516,435\$3,297,25213,920,1336,432,647\$16,436,568\$9,729,8993,001,4721,530,76912,570,9872,907,528\$15,572,459\$4,438,297\$15,572,459\$4,438,297\$15,572,459\$4,438,297\$15,572,459\$4,438,297\$16,834,792\$18,554,62416,461,23016,539,033\$373,562\$2,015,591Elderwood at Lancaster (2014)Elderwood at Cheektowaga (2014)\$1,704,219\$2,449,0983,389,54124,612,848\$5,093,760\$27,061,9461,031,4062,620,1662,949,39820,661,505\$3,980,804\$23,281,671\$672,813\$171,068)\$1,112,956\$3,780,275\$9,156,614\$16,916,595\$2,31,59416,747,450	Hamburg (2014)Liverpool (2014)Amherst (2014)\$2,516,435\$3,297,252\$1,809,39013,920,1336,432,64711,204,589\$16,436,568\$9,729,899\$13,013,9793,001,4721,530,7691,251,03012,570,9872,907,5288,990,731\$15,572,459\$4,438,297\$10,241,761(\$485,037)\$1,766,483\$558,360\$864,109\$5,291,602\$2,772,218\$16,834,792\$18,554,624\$9,744,01516,461,23016,539,0338,989,327\$373,562\$2,015,591\$754,688Elderwood at Lancaster (2014)Elderwood at Cheektowaga (2014)Elderwood at Williamsville (2014)\$1,704,219\$2,449,098\$2,691,5973,389,54124,612,84819,193,103\$5,093,760\$27,061,946\$21,884,7001,031,4062,620,1662,852,4272,949,39820,661,50516,266,124\$3,980,804\$23,281,671\$19,118,551\$672,813(\$171,068)(\$160,830)\$1,112,956\$3,780,275\$2,766,149\$9,156,614\$16,916,595\$21,004,369\$2,31,59416,747,45020,142,635	Hamburg (2014)Liverpool (2014)Amherst (2014)Grand Island (2014)

Warren Cole and Jeffrey Rubin each own 50% of these facilities.

Transaction Structure

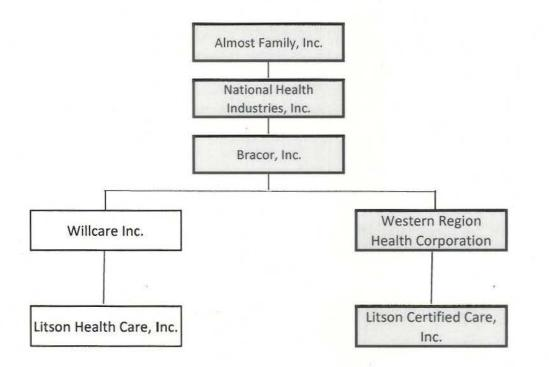
CHHA APPLICATION - Litson Certified Care, Inc.

Current



Shareholders of Bracor, Inc. will sell their stock to National Health Industries. National Health Industries will then own Bracor, Inc. and its interest in Willcare, Inc. Western Region Health Corporation. Willcare Inc. will continue to own its interest in Litson Health Care, Inc. and Western Region Health Corporation will continue to own its interest in Litson Certified Care, Inc. Almost Family, Inc. is the Parent Public Company of National Health Industries.

Proposed



Stock Ownership Table

		Current Co	orporate Struc	cture	The second s	Po	ost Transaction
		Authorized	Issued				
Corporation	Capitalization	Shares	Shares	Shares	Owner	Shares	Owner
Bracor, Inc.	Series A Common	90,000	11,970.44	5,758.07 Summer S	treet Capital II, L.P.	11,970.44 Natio	onal Health Industries, Inc.
				2,879.03 Summer S	treet Capital NYS Fund II, L.P.		
				1,666.67 Todd W. E	Irason		
			194	1,666.67 David W.	Brason		
				11,970.44	Total	_	
	Series B Common	90,000	0.00				
	Series A Preferred	1,200,000	474,029.55	228,019.70 Summer S	treet Capital II, L.P.	474,029.55 Natio	onal Health Industries, Inc.
				114,009.85 Summer S	treet Capital NYS Fund II, L.P.		
	<i>i</i> .			66,000.00 Todd W. E	Irason		
				66,000.00 David W.	Brason Multi-Generational		
				Irrevocabl	e Trust		
43			-	474,029.55	Total	_	
	Series B Preferred	120,000	110,000.00	79,369.00 Summer S	treet Capital II, L.P.	110,000.00 Natio	onal Health Industries
				15,315.50 Todd W. E	irason		
				15,315.50 David W.	Brason		
				110,000.00	Total		
Western Region Health Corporation	Common	200	200	200 Bracor, In	с,	200 Braco	or, Inc.
WillCare, Inc.	Common	200	197	197 Bracor, In	C.	197 Brace	or, Inc.
Litson Certified Care, Inc.	Common	200	200	200 Western F	Region Health Corporation	ALCONTRACT TRADUCTOR	ern Region Health
						Corp	oration
Litson Health Care, Inc.	Common	200	100	100 Willcare, I	nc.	100 Willc	are, Inc.

BFA - Attachment C - Financial Summary of Almost Family, Inc.- #151118 National Health Industries, Inc.

Almost Family, Inc. and		
Subsidiaries	2014	2013
Current Assets	\$104,430,000	\$94,226,000
Non-Current Assets	253,058,000	254,558,000
Total Assets	\$357,488,000	\$348,784,000
Current Liabilities	51,634,000	55,255,000
Long Term Liabilities	72,662,000	75,819,000
Total Liabilities	124,296,000	131,074,000
Net Assets	\$233,192,000	\$217,710,000
Working Capital Position	\$52,796,000	\$38,971,000
Operating Revenues	\$495,829,000	\$356,912,000
Operating Expenses	482,066,000	348,686,000
Operating Net Income	\$13,763,000	\$8,226,000

** National Health Industries, Inc. does not produce stand-alone financial statements. As a subsidiary company of Almost Family, Inc., National Health Industries is included in the consolidated financial statement of Almost Family, Inc.

BFA - Attachment D - Financial Summary of Bracor, Inc and Litson Certified Care, Inc - #151118 National Health Industries, Inc.

Bracor Inc.	2014	2013	2012
Current Assets	\$12,895,169	\$14,186,949	\$16,464,819
Non-Current Assets	33,797,141	38,245,673	43,927,865
Total Assets	\$46,692,310	\$52,432,622	\$60,392,684
Current Liabilities	24,687,826	19,285,082	20,705,644
Long Term Liabilities	4,070,670	10,388,295	14,727,958
Total Liabilities	28,758,496	29,673,377	35,433,602
Net Assets	\$17,933,814	\$22,759,245	\$24,959,082
Working Capital Position	(\$11,792,657)	(\$5,098,133)	(\$4,240,825)
Operating Revenues	\$71,466,134	\$75,258,880	\$74,304,322
Operating Expenses	75,327,338	77,458,717	73,841,716
Operating Net Income	(\$3,861,204)	(\$2,199,837)	\$462,606
Litson Certified Care, Inc.	2014	2013	2012
Current Assets	\$30,276,587	\$27,691,105	\$25,387,216
Non-Current Assets	449,812	388,101	460,184
Total Assets	\$30,726,399	\$28,079,206	\$25,847,400
Current Liabilities	2,832,121	2,382,613	2,252,620
Long Term Liabilities	<u>0</u>	<u>0</u>	<u>0</u>
Total Liabilities	2,832,121	2,382,613	2,252,620
Net Assets	\$27,894,278	\$25,696,593	\$23,594,780
Working Capital Position	\$27,444,466	\$25,308,492	\$23,134,596
Operating Revenues	\$18,333,623	\$19,130,058	\$19,733,050
Operating Expenses	16,135,939	17,028,247	16,988,221
Operating Net Income	\$2,197,684	\$2,101,811	\$2,744,829

Transaction Structure

Current



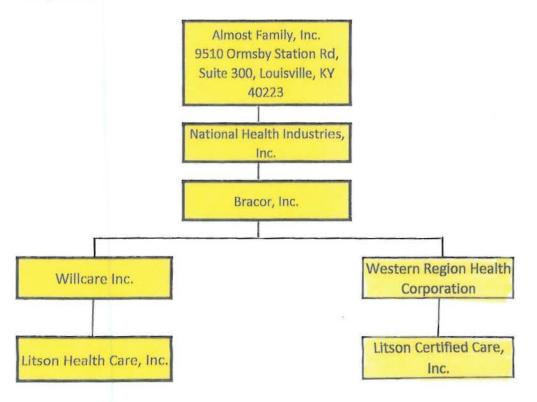
Shareholders of Bracor, Inc. will sell their stock to National Health Industries.

National Health Industries will then own Bracor, Inc. and its interest in Willcare, Inc., and Western Region Health Corporation.

Willcare Inc. will continue to own its interest in Litson Health Care and

Western Region Health Corporation will continue to own its interest in Litson Certified Care. Almost Family, Inc. is the Parent Public Company of National Health Industries, Inc.

Proposed



CON Projects: #151118-E & #151119-E LHCSA Applications: #2616-L & #2617-L Programmatic Attachment B – Page 1 of 5 Almost Family – Providers/Facilities

Attachment 1.2 Schedule 1 List of Facilities Outside NY State

Almost Family, Inc. Home Health Care Facilities

Legal Name	DBA Name	Address	City	57	Zip	Country
SunCrest Home Health of AL, Inc.	SunCrest Home Health	222-224 7th Street South	Clanton	AL	35045-3704	USA
Priority Care, Inc.	Patient Care	1344 Silas Deane Hwy	Rocky Hill	CT	06057-1342	USA
Priority Care, Inc.	Patient Care	185 Silas Deane Highway, 3rd Floor	Wethersfield		6109	USA
Priority Care, Inc.	Patient Care	11 Lake Ave Ext., Suite 2W	Danbury		06811-5258	USA
Priority Care, Inc.	Patient Cara	3074 Whitney Ave	Hamden		06518-2391	USA
Priority Care, Inc.	Patient Care	1 Long Wharf Drive, Suite 102	New Haven		06511-5991	USA
Priority Care, Inc.	Patient Care	120 East Ave, Ste 2E	Norwalk		06851-5703	USA
Carelendem of Jacksonville, LLC	Anex Home Healthcare	155 Blanding Blvd., Suite 1	Orange Park		32073-2624	USA
Caretenders of Jacksonville, LLC	Apex Home Healthcare	6769 Southpoint Pkwy, Suite 200	Jacksonville		32218-8206	USA
Caretenders of Jacksonville, LLC	Apex Home Healthcare	2237 Riverside Avenue	Jacksonville		32204-4619	USA
Carelenders of Jacksonville, LLC	Apex Home Healthcare	1425 Hand Ave, Suite 1	Ormond Beach		32174-1138	USA
Caretenders of Jacksonville, LLC	Apex Homs Healthcare	775 Harley Strickland Blvd, Suite 108	Orange City		32763-7963	USA
Caretenders of Jacksonville, LLC	Apex Home Healthcare	3890 Dunn Avanue, Suite 103	Jacksonville		32218-6428	USA
Caretenders of Jacksonville, LLC	Apex Home Healthcare	6789 Southpoint Pkwy, Suile 200	Jacksonville		32216-8206	USA
Caretenders Visiting Services of District 6, LLC	Mederi Caretenders	18501 Murdock Cir Ste 308	Port Charlotte		33948-1039	
Carelenders Visiting Services of District 6, LLC	Florida Home Health	201 2nd St East	Bradenton		34205-1030	
Caretenders Visiting Services of District 6, LLC	Florida Home Health	2155 US 27	Sebring		33870-4933	USA
Caretenders Visiting Services of District 6, LLC	Mederi Carelenders	3806 Manatee Ave W. Ste 100	Bradenton		34205-1714	
Caretenders Visiting Services of District 6, LLC	Mederi Caretenders	306 6. 10th Street, Ste 340	Haines City		33844-5602	
Caretenders Visiting Services of District 7, LLC	Mederi Caretenders	3800 West Eau Gallie Blvd, Ste 103	Melbourne		32934-3285	
Caretenders Visiting Services of Gainesville, LLC	Mederl Caretenders	4923 NW 43rd Street, Suite A	Gainesville		32608-4450	
Caretenders Visiting Services of Gainesville, LLC	Mederi Caretenders	3593 NW Devane St	Lake City		32055-4841	USA
Caretenders Visiting Services of Gainesville, LLC	Mederi Caretenders	95 NW 253rd St	Newberry		32669	USA
Caretenders Visiting Services of Gainesville, LLC	Better @ Home	210 South Lake Street, Suite 10	Leesburg		34748-7370	USA
Caretenders Visiling Services of Hernando County, LLC	Mederi Carelendera	12106 Cortez Blvd	Brooksville		34613-5514	
Caretenders Visiting Services of Hernando County, LLC	Mederi Carelenders	3900 Crill Avenue	Palatka		32177-9171	
Caretenders Visiting Services of Hernando County, LLC	Mederi Caretenders	1980 Prevatt Street	Euste		32726	USA
Caretenders Visiting Services of Hernando County, LLC	Moderi Carelenders	2212 Highway 44 West	Inverness		34453-3860	USA
Caretenders Visiting Services of Hernando County, LLC	Better @ Home	1554 Bella Cruz Dr	Lady Lake		32159-8969	
Caretenders Visiting Services of Ocala, LLC	Better @ Home	6960 SW Highway 200, Unit 5	Ocala		34481-1700	
Caretenders Visiling Services of Ocala, LLC	Better @ Home	1333 SE 25th Loop, Suite 102	Ocala		34471-1072	
Caretenders Visiting Services of Orlando, LLC	Mederi Caretenders	474 S. Northlake Blvd.	Altamonte Springs		32701-5245	
Caretenders Visiting Services of Orlando, LLC	Mederi Caretenders	1167 Miranda Lane	Kissimmee		34741-0763	
Caretenders Visiting Services of Pinellas County, LLC	Mederi Carelenders	6445 102nd Avenue North	Pineltas Park		33782-3027	USA
Caretenders Visiting Services of Pinelias County, LLC	Mederl Caretenders	2430 Estancia Blvd, Sulte 201	Clearwater		33761-2644	
Caretenders Visiting Services of St. Augustine, LLC	Community Home Health	301 Health Park Bird., Suile 110	St. Augustine		32086-5794	
Mederi Caretenders VS of Broward, LLC	Mederi Caretenders	4901 NW 17th Way, Suite 104	FL Lauderdaie		33309-3770	
Mederi Caretenders VS of Broward, LLC	Mederi Caretendera	4 Harvard Circle, Ste 950	West Palm Beach		33409-1990	
Mederi Caretenders VS of SE FL, LLC	Mederi Caretendera	1285 36th Street, Suite 201	Vero Beach		32960-6588	USA
Mederi Caretenders VS of SE FL, LLC	Mederi Carelenders	1800 SE Port St. Lucle Blvd.	Port St. Lucie		34952-7575	USA
Meden Carelenders vo or be FL, LLC	Interiori Carcienders	Morningside Professional Plaza	POIL OL LAND	110	anaok-raro	uun
Mederi Carelenders VS of SW FL, LLC	Mederi Carelanders	6150 Diamond Center Court, Suite A	FL Myers	6	33912-7147	USA
Mederi Carelenders VS of SW FL, LLC	Mederi Caretenders	3459 Pine Ridge Rd. #801	Naples		34109-3838	
Mederi Caretenders VS of Tampa, LLC	Quality of Life Home Care Services	3500 E. Fletcher Ave Suite 100	Tampa		33613-4701	
Mederi Caretenders VS of Tampa, LLC Mederi Caretenders VS of Tampa, LLC	Quality of Life Home Care Services	1476 Town Center Dr Suite 211	Lakeland		33802-7971	
OMNI Home Health- District 1, LLC	SunCrest OMNI	8800 University Parkway, Ste C-3	Pensacola		32514-4928	
	SunCrest OMNI	1617 Tennessee Ave	Lynn Haven		32444-3852	
OMNI Home Health- District 2, LLC	SunCrest OMNI	2343 Hansen Ln	Tallahassee		32301-4888	
OMNI Home Health- District 2, LLC	SunCrest OMNI	4359 South Suncoast Boulevard	Homasassa		34446-1181	
DMNI Home Health- Hernando, LLC			Lake City		32055-3740	
OMNI Home Health- Hernando, LLC	SunCrest OMNI	1037 US Hwy 90 W, Suite140	Gainesville		32606-4608	
OMNI Home Health- Hernando, LLC	SunCrest OMNI	4045 NW 43rd Street, Suite B	Ocata		34474-7463	
OMNI Home Health- Hernando, LLC	SunCrest OMNI	3200 SW 34th Avenue, Suite 301			344/4-/463	
OMNI Home Health- Hernando, LLC	SunCrest OMNI	700 Zeagler Dr. Suite 6	Patatka			
OMNI Home Health- Jacksonville, LLC	SunCrest OMNI	9143 Phillips Highway, Suite 170	Jacksonville		32256-1361 32204-4519	
OMNI Home Health- District 4, LLC	St. Vincent's Home Health	2651 Park Street	Jacksonville		34654-5525	
Home Health Agency- Pinellas, LLC	Mederi Caretenders	7615 Little Road	New Port Richey			
Home Health Agency- Hillaborough, LLC	Florida Home Health	139 South Pebble Beach Blvd. Suite 201	Sun City Center		33573-4712	
Home Health Agency- Hillsborough, LLC	Florida Home Health	1802 59th Street West	Bradenton		34209-4630	
Home Health Agency- Collier, LLC	Moderi Caretenders	5260 Station Way, Bld 8	Sarasota	I PL	34233-3232	USA

Page 1 of 5

CON Projects: #151118-E & #151119-E LHCSA Applications: #2616-L & #2617-L Programmatic Attachment B – Page 2 of 5 Almost Family – Providers/Facilities

Attachment 1.2 Schedule 1 List of Facilities Outside NY State

Almost Family, Inc. Home Health Care Facilities

Legal Name	DBA Name	Addrese	ERY	BT	Zip	Country
BGR Acquisition, LLC	Community Home Health	475 West Town Place, Suite 100	SL Augustine	EL.	32092-3649	USA
SunCrest Home Health of Georgia, Inc.	SunCrest Home Health	2440 Lake Park Dr., Ste 110	Smryna		30080-8993	USA
SunCrest Home Health of Georgia, Inc.	SunCrest Home Health	905A Interstate Ridge Drive	Gainesville		30501-7074	USA
unCrest Home Health of Georgia, Inc.	SunCrest Home Health	5109 Highway 278 NE, Suite C	Covington		30014-2608	USA
unCrest Home Health of Georgia, Inc.	SunCrest Home Health	29 Upper Riverdale Road Southwest, Sulta 130	Riverdale		30274-2616	
SunCreat Home Health of Georgia, Inc.	SunCrest Home Health	315 South 9th Street	Griffin		30224-4111	USA
SunCrest Home Health of Georgia, Inc.	SunCrest Home Health	245 Bullisboro Drive, Suite D & E	Newnan	GAL	30263-3166	
SunCrest Home Health of Georgia, Inc.	SunCrest Home Health	7370 Hodgson Memorial Drive, Suite A7	Savannah		31406-2536	
SunCrest Home Health of South GA, Inc.	SunCrest Home Health	110 E. 4th Street	Adel		31620-2730	USA
SunCrest Home Health- Southside, LLC	SunCrest Home Health	7840 Roswell Rd., Ste. 215	Allanta		30350-6877	USA
Carelenders Visiting Services of Southern IlEnois, LLC	Mederi Carelenders	141 Market Place Dr Suite 110	Fairview Heights		62208-2034	USA
Caretenders Visiting Services of Southern Illinois, LLC	Mederi Carelenders	1496 Memorial Drive	Breese	16	62230-1096	USA
Caretenders Visiting Services of Southern Illinois, LLC	Mederi Caretenders	4202 Williamson Place, Suite 1	Mt. Vernon			
fome Health Agency- Illinois, LLC	OMNI Home Care	19146 S. 88th Avenue			62864-6760	
Caretenders Visiting Services of Kentuckiana, LLC	Caretenders		Mokena		60448-8135	USA
Caretenders Visiting Services of Kenluckiana, LLC		1724 State Street	New Albany		47150-4604	USA
	Caretenders	63 Quartermaster Court	Jeffersonville		47130-3623	
Caretenders Visiting Services of Kentucklana, LLC	Angels of Mercy Homecare	522 Franklin Street	Columbus		47201-6214	
N Homecare Network North, LLC	Angels of Mercy Homecare	1600 N. Wabash St. Ste 100	Marion		46952-1300	
N Homecare Network North, LLC	Angels of Mercy Homecare	444 Mall Rd, Suite 1	Logansport		46947-2242	
N Homecare Network North, LLC	Angels of Mercy Homecare	2280 Provident CL Suite D	Warsaw		46850-3284	USA
N Homecare Network North, LLC	Indiana Homecare Network	3705 N. Briarwood Ln	Muncle		47304-6361	
N Homecare Network Central, LLC	Angels of Mercy Homecare	5128 E. Stop 11 Rd Suite 37	Indianapolis		46237-6338	
Carefenders Visiting Services of Kenluckiana, LLC	Angels of Mercy Homecare	511 E. 4th St, Suite 111	Huntingburg		47542-1360	
Home Health Agency- Indiana, LLC	OMNI Home Care	111 Garwood Road	Richmond		47374-8031	
Home Health Agency- Indiana, LLC	OMNI Home Care	600 N. Weinbach Ave, Suite 610	Evansville	IN	47711-5976	USA
Carelenders VS of Central KY, LLC	Caretenders	2432 Regency Road, Suite 150	Lexington	KY	40503-2989	USA
Carelenders VS of Central KY, LLC	Caretenders	101 Medical Heights Drive Suite O	Frankfort	KY	40601-4137	USA
Caretenders VS of Central KY, LLC	Caretenders	101 Ponder CL Suite A	Danville	KY.	40422-9007	USA
Caretenders VS of Central KY, LLC	Caretenders	5008 Atwood Drive, Ste. 1	Richmond		40475-8184	
Caretenders VS of Central KY, LLC	Carelenders	1571 Parls Rd Ste F	Georgetown		40324-8804	
Carelenders VS of Western KY, LLC	Carelenders	2200 East Parish Ave, Bidg, E, Suite 203	Owensboro		42303-1449	
Caretenders VS of Western KY, LLC	Carelenders	1630 Second St	Hendemon		42420-3364	
Caretenders VS of Western KY, LLC	Caretenders	352 East Center Street	Madisonville		42431-2135	
Caretenders VS of Western KY, LLC	Caretenders	112 McMuriry Street Suite 2	Hartford		42347	USA
Caretenders VS of Western KY, LLC	Caldwell County Hospital Home Health Agency	1310 US Highway 62 West	Princeton		42445-8106	
Caretenders VS of Louisville, LLC	Carelanders	4545 Bishop Lane, Suite 200	Louisville		40218-4574	
Caretenders VS of Louisville, LLC	Caretenders	1653 Hwy 44 East, Ste. 1	Shepherdsville		40165-7183	
Caretenders VS of Louisville, LLC	Caretendera	2206 Commerce Pkwy, Sulle A	LaGrange		40031-8791	
Carelenders VS of Louisville, LLC	Caretenders	1169 Eastern Parkway, Suite 3323	Louisville		40217-1415	
	Caretenders	197 Alpine Drive	Shetbyville		40065-8878	
Caretenders VS of Louisville, LLC	Caretenders	9702 Stonestreet Road, Medical Office Bidg. 1, Suite 330	Louisville		40272-6820	
Caretenders VS of Louisville, LLC		1105 Juliana Court, Ste. 3	Elizabethlown		42701-7937	
Caretenders VS of Lincoln Trail, LLC	Carelenders		Bardstown		40004-2575	
Caretenders VS of Lincoln Trail, LLC	Carelenders	935A Chambers Blvd 1270 Old Ekron Road, Suite C	Brandenburg		40108-8345	
Caretenders VS of Lincoln Trail, LLC	Carelenders		Edgewood		41017-2501	
Caretenders VS of Central KY, LLC	Carelenders of Northern KY	168 Barnwood Drive, Suite A	Cadiz		42211-8520	
Irigg County Home Health, Inc.	SunCrest Home Health	72 Lone Oak Drive	Newton		02458-1271	
Caretenders VS of Boston, LLC	Carelenders	29 Crafts Street, Suite 330	North Andover		01845-5076	
Caretenders VS of Boston, LLC	Carelenders	401 Andover Street, Suite 102	Westborough		01581	USA
Caretenders VS of Bouton, LLC	Caretenders	287 Tumpike Road, Suite 285	Braintree		02184-2719	
Caretenders VS of Boston, LLC	Carelenders	222 Forbes Road, Suile 102			01040-2659	
Caretenders VS of Boston, LLC	Carelenders	330 Whitney Ave, Sie 720	Holyoke			
Caretenders Visiting Bervices of St. Louis, LLC	Mederi Carelenders	655 Craig Road, Suite 140	Creve Coeur		63141-7168	
Carelenders Visiting Services of St. Louis, LLC	Mederi Carelendera	33 North Clark, Ste. B	Sullivan		63030-1600	
Caretenders Visiting Services of St. Louis, LLC	Mederl Caretenders	1041 Peruque Crossing Court, Suite B	O'Fallon		63366-2362	
Caretenders Visiting Services of St. Louis, LLC	Mederl Caretendera	6410 Wise Ave	Saint Louis		63139-3315	
Patient Care New Jersey, Inc.	Patient Care	6 Brighton Rd Ste 107	Clifton		07012-1804	
Patient Care New Jersey, Inc.	Patient Care	400 Morris Ave, Ste. 218	Denville		07834-1362	
Patient Care New Jersey, Inc.	Patient Care	365 West Passaic Street	Rochelle Park		07662-3012	
Patient Care New Jersey, Inc.	Patient Care	795 Franklin Ave. Ste C201	Franklin Lakes	NJ	07417-1368	USA

Page 2 of 5

CON Projects: #151118-E & #151119-E LHCSA Applications: #2616-L & #2617-L Programmatic Attachment B – Page 3 of 5 Almost Family – Providers/Facilities

Attachment 1.2 Schedule 1 List of Facilities Outside NY State

Almost Family, Inc. Home Health Care Facilities

Legal Name	DBA Name	Adrirese	City	61	Zip	Country
Patient Cara Medical Services, Inc.	Patient Care	300 Executive Drive, Suite 175	West Orange	NJ	07052-0077	USA
Patient Care Medical Services, Inc.	Patient Care	495 N. 13th Street, Sulte 24-2-1	Newark		07107-1317	USA
Caretenders VS of Ohio, LLC	Carelonders VNA	1231 East Main Street	Lancaster		43130-4058	USA
Caretenders VS of Ohio, LLC	Caretenders VNA	1900 Crown Park Court Suite C	Columbus		43235-2407	USA
Caretonders of Cleveland, Inc.	Caretenders	23611 Chagrin Blvd, Suite 130	Beachwood		44122-5540	USA
Caretenders of Cleveland, Inc.	Carelenders	1225 E. Waterloo Road	Akron		44306-3805	USA
Carelenders of Cleveland, Inc.	Caretenders	18000 Jefferson Park Rd, Suite 103	Middleburg Heights		44130-3488	USA
Caretenders of Cleveland, Inc.	Caretenders	130 Churchill-Hubbard Rd	Youngstown		44505-1323	USA
Carelenders of Cleveland, Inc.	Caretenders	4565 Dressler Road N.W., Suite LL02	Canton		44718-2594	USA
Caretenders of Cleveland, Inc.	Caretenders	2602 Hubbard Road	Madison		44057	USA
Caretenders of Cleveland, Inc.	Caretenders	20500 Chagrin Blvd. Suite 290	Shaker Heights		44122-5344	USA
Caretenders Visiting Services of Columbus, LLC	Caretariosia	1515 Bethel Road	Columbus		43220-1804	USA
Carelenders VNA of Ohio, LLC	Caretenders VNA	1450 Columbus Avenue, Suite 102	Washington Courthouse		43160-1987	USA
Caretenders VS of SE Ohio, LLC	Caregivers Health Network	9912 Carver Rd Ste 100	Blue Ash			
Cambridge Home Health Care, Inc.	Cambridge Carelenders				45242-5541	
Cambridge Home Health Care, Inc.		4840 Higbee Ave NW	Canton		44718-2528	USA
	Cambridge Carelenders	525 West high Ave	New Philadelphia		44663	USA
Cambridge Home Health Care, Inc.	Cambridge Carelenders	210 East Milltown, Suite C	Wooster		44691	USA
Cambridge Home Health Care, Inc./Private	Cambridge Caretenders	1098-B East State Street	Salem		44460	USA
Cambridge Home Health Care, Inc./Private	Cambridge Caretenders	2615 Sunset Boulevard	Steubenville		43952-1115	USA
Cambridge Home Health Care, Inc.	Cambridge Home Health Care	780 Park Ave West	Manufield		44906-3009	USA
Cambridge Home Health Care, Inc.	Cambridge Home Health Care	314 South Main Street	Mount Vernon		43050	USA
Cambridge Home Health Care, Inc.	Cambridge Home Health Care	1630 Eagle Way	Ashland		44805	USA
Cambridge Home Health Care, Inc.	Cambridge Home Health Care	165 W. Center St. Ste 401	Marion	OH	43302-3741	USA
Cambridge Home Health Care, Inc.	Cambridge Home Health Care	1949 State Route 59, Suite 101	Kent	OH	44240-8113	USA
Cambridge Home Health Care, Inc.	Cambridge Home Health Care	2619 South Hayes Ave Suite 10	Sandusky	OH	44870-5391	USA
Cambridge Home Health Care, Inc.	Cambridge Home Health Care	1204 E Broad St	Elyria	OH	44035-6308	USA
Cambridge Home Health Care, Inc.	Cambridge Home Health Care	7043 Pearl Road, Suite 260	Middleburg Heights	OH	44130	USA
Cambridge Home Health Care, Inc.	Cambridge Carelenders	1130 Vestor Ave	Springfield		45503-7302	USA
Cambridge Home Health Care, Inc.	Cambridge Carelenders	7025 Old Troy Pike	Huber Heights		45424-2760	USA
Cambridge Home Health Care, Inc.	Cambridge Caretenders	1100 Brandywine Blvd, Ste E, 1st FI	Zanesville		43701	USA
Cambridge Home Health Care, Inc./Private	Cambridge Caretenders	109 Scammel Street	Marietta		45750	USA
Cambridge Home Health Care, Inc./Private	Cambridge Caretanders	1300 Clark St. Suite 7	Cambridge		43725-8875	USA
Cambridge Home Health Care, Inc/Private	Cambridge Carelenders	213 Columbus Road, Suite 103	Albens		45701	USA
		1949 Tamarack Road	Newark		43055-1300	USA
Cambridge Home Health Care, Inc./Private	Cambridge Carelenders				19610-1196	USA
Patient Care Pennsylvania, Inc.	Patient Care	2201 Ridgewood Road, Suite 210	Wyomissing			USA
Cambridge Home Health Care, Inc.	Cambridge Home Health Care	3553 East State St	Hermitage		16148-3450	
Cambridge Home Health Care, Inc.	Cambridge Home Health Care	1140 N. Main Street Ext.	Butler		16001	USA
Home Health Agency- Pennsylvania, LLC	OMNI Home Care	600 North Bell Ave, Suite 130	Carnegle		15106-4324	
Home Health Agency- Central Pennsylvania, LLC	OMNI Home Care	221 Hospital Drive, Suite 2	Tyrone		16686-1808	USA
Home Health Agency- Central Pennsylvania, LLC	OMNI Home Care	6310 Allentown BNd, Ste 100	Harrisburg		17112-2739	
Home Health Agency- Central Pennsylvania, LLC	OMNI Home Care	873 Clare Lane	York		17402-4317	
Home Health Agency- Philadelphia, LLC	OMNI Home Care	872 Jenidntown Road, Suite 2	Elkins Park		19027-1649	
Home Health Agency- Philadelphia, LLC	OMNI Home Care	5000 Tilghman St Suite 110	Alientown		18108-9167	
Home Health Agency- Philadelphia, LLC	OMNI Home Care	Beltway Commons, 426 Alroott Road, Suite 138	Hazel Township		18202-3361	
SunCrest Healthcare of West Tennessee, LLC	Homechoice Health Services	2606 Corporate Avenue, Suite 201	Memphis		38132-1708	
SunCrest Healthcare of West Tennessee, LLC	Homechoice Health Services	608-C Tennessee Street	Bolivar		38008-2443	
SunCrest Healthcare of West Tennessee, LLC	Homechoice Health Services	1310 East College Street	Brownsville	TN	38012-1657	
SunCrest Healthcare of West Tennessee, LLC	Homachoice Health Services	442 Highway 51 North, Suite G	Covingion	TN	38019-2374	USA
SunCrest Healthcare of West Tennessee, LLC	Homechoice Health Services	2007 Oak Tree Cove	Hernando	MS	38632-1198	USA
SunCrest Healthcare of West Tennessee, LLC	Homechoice Health Services	491 B Craft Street	Holly Springs	MS	38635-3251	USA
	Homechoice Health Services	2603 Corporate Ave., Suite 260	Memphis	TN	38132-1716	USA
SunCrest Healthcare of West Tennessee, LLC		2292 Delton Dr. Suite A	Clarksville		37043-8960	
SunCrest Home Health of Nashville, Inc.	SunCrest Home Health	1699 Highway 70 E	Dickson		37055-2156	
SunCrest Home Health of Nashville, Inc.	SunCrest Home Health	1210 Brlarville Road, Building D	Madison		37115-5141	
SunCrest Healthcare of Middle TN, LLC	SunCrest Home Health	1895 General George Patton Drive, Suite 500	Franklin		37067-4608	
SunCrest Healthcare of Middle TN, LLC	SunCrest Home Health		Westmoreland		37188-3245	
SunCrest Healthcare of Middle TN, LLC	SunCrest Home Health	12124 Highway 52W Suite 2	Madison		37115-2202	
SunCrest Healthcare of Middle TN, LLC	SunCrest Home Health	168 Cude Lane	Gallatin		37068-7140	
SunCrest Healthcare of Middle TN, LLC	SunCrest Home Health	600 West Nashville Pike, Suite 200			37166-1116	
SunCrest Healthcare of East Tennessee, LLC	SunCrest Home Health	471 Weat Broad Street	Smithville	111	3/100-1110	L USA

Page 3 of 5

CON Projects: #151118-E & #151119-E LHCSA Applications: #2616-L & #2617-L Programmatic Attachment B – Page 4 of 5 Almost Family – Providers/Facilities

Attachment 1.2 Schedule 1 List of Facilities Outside NY State

Almost Family, Inc. Home Health Care Facilities

Legel Nome	DBA Name	Address	City	GT	Zip	Country
SunCrest Healthcare of East Tennessee, LLC	SunCreat Home Health	451 Vista Dr. Sparta Medical Office Complex	Sparta	TNE	38583-1299	USA
unCrest Healthcare of East Tennessee, LLC	SunCrest Home Health	345 S. Jefferson Street, Suite 201	Cookeville		38501-3492	USA
unCrest Healthcare of East Tennessee, LLC	SunCrest Home Health	828 McMinnville Highway	Woodbury		37190-1241	USA
unCrest Healthcare of East Tennessee, LLC	SunCrest Home Health	417 North Chancery Street	McMinnville		37110-2049	USA
unCrest Healthcare of East Tennessee, LLC	SunCrest Home Health	1312 W. Main Stree, Suite A	Lebanon		37087-3284	USA
ennessee Nursing Services of Montstown, Inc.	SunCrest Home Health	409 Cawood Road	Tazewell		37879-3026	USA
ennessee Nursing Services of Morristown, Inc.	SunCrest Home Health	105 W. Stone Dr	Kingsport		37660-3365	USA
ennessee Nursing Services of Marristown, Inc.	SunCrest Home Health	657 Broadway Ste B	Jafferson City		37760-4949	USA
ennessee Nursing Services of Morristown, Inc.	SunCrest Hospice	409 Cawood Road	Tazowell		37879-3026	USA
SunCrest Home Health of Manchester, Inc.	SunCrest Home Health	1914 McArthur Street	Manchester		37355-2624	USA
SunCrest Home Realth of Manchester, Inc.	SunCrest Home Health	313 Colloredo Boulevard, Sultes 4 & 5	Shelbyville		37160-2788	USA
SunCrest Home Health of Manchester, Inc.	SunCrest Home Health	155 Hospital Rd., Suite B	Winchester		37398-2495	USA
SunCrest Home Health of Manchester, Inc.	SunCrest Home Health	215 Castlewood Drive, Suite C	Murfreesboro		37129-5164	USA
volut Day Care of America, Inc.	ADC of America	211 State Street, 3rd Floor	Bridgeport		06604	USA
dult Day Care of America, Inc.	ADC of America	11 Lake Ave Ext., Suite 2W	Danbury		08811-5258	USA
Idult Day Care of America, Inc.	ADC of America	17R Boston Post Rd Unit 2	Waterford		06385-2431	USA
dult Day Care of America, Inc.	ADC of America	76 Center Street, 2nd Floor East	Waterbury		06897-4429	USA
dult Day Care of America, Inc.	ADC of America	1 Long Wharf Drive, Suite 102	New Haven		06511-5991	USA
dut Day Care of America, Inc.	ADC of America	1150 Summer Street	Stamford		06905-5530	USA
Adult Day Care of America, Inc.	ADC of America	1344 Silas Deane Highway	Rocky Hill		06067-1342	USA
Almost Family PC of Ft. Lauderdale, LLC	Almost Family	5440 NW 33rd Ave, Suite 111	Ft Lauderdale		33309-6341	USA
Amost Family PC of SW Florida, LLC	Almost Family	5260 Station Way, Bid B	Barasota		34233-3232	USA
Almost Family PC of SW Florida, LLC	Atmost Family	851 5th Ave North, Suite 101	Naples		34102-5582	USA
Almost Family PC of West Palm, LLC	Almost Family	4 Harvard Circle, Ste 900	West Palm Beach		33409	USA
aretenders Visiting Services of St. Augustine, LLC	Apex Companion Gare	6789 Southpoint Pkwy, Suite 200B	Jacksonville	FL	32216-8206	USA
Caretenders Visiting Services of St. Augustine, LLC	Apex Companion Care	310 Wilmette Ave, Suite 4	Ormond Beach		32174-8105	USA
SunCrest Home Health of Tampa, LLC	SunCrest OMNI	200 S. Hoover Blvd, Suite 160	Tampa		33609-3597	USA
Amost Family PC of Kentucky, LLC	Almost Family	2432 Regency Road, Suile 180	Lexington		40503-2989	USA
Amost Family PC of Kentucky, LLC	Almost Family	4545 Bishop Lane, Suite 200	Louisville		40218-4574	USA
Amost Family PC of Kentucky, LLC	Almost Family	166 Barnwood Drive, Suite A	Edgawood		41017-2501	USA
Almost Family PC of Kentucky, LLC	Almost Family	2200 E. Parrish Ave., Bidg E. Suite 202,	Owensboro		42303-1449	
Caretenders VS of SE Ohio, LLC	Caregivers Health Network	19912 Carver Rd Ste 100	Blue Ash		45242-5541	
Carelenders of Cleveland, Inc.	Almost Family Medlink	20600 Chagrin Blvd. Suite 290	Shaker Heights		44122-5344	
Carelenders of Cleveland, Inc.	Almost Family Medink	1225 E. Waterloo Road	Akron		44308-3805	
Carelenders of Cleveland, Inc.	Almost Family Medlink	18000 Jefferson Park Rd Suite 102	Middleburg Heights		44130-3440	
Caretenders of Cleveland, Inc.	Almost Family Medlink	4555 Dressler Road N.W., Suite LL02	Canton		44718-2594	USA
Caretenders of Columbus, Inc.	Almost Family	1900 Crown Park Court Suite C	Columbus		43235-2407	
	Cambridge Home Health Care	213 Columbus Road, Suite 103	Alhens		45701	USA
Cambridge Home Health Care, Inc./Private		4840 Highee Ave NW	Canton		44718-2528	USA
Cambridge Home Health Care, Inc.	Cambridge Home Health Care	74 North Piaza Blvd	Chillicothe		45601	USA
Cambridge Home Health Care, Inc./Private	Cambridge Home Health Care		Huber Heights		45424-2760	
Cambridge Home Health Care, Inc./Private	Cambridge Home Health Care	7025 Old Troy Pike			44035-6308	
Cambridge Home Health Care, Inc./Private	Cambridge Home Health Care	1204 East Broad Street	Elyria		45840	USA
Cambridge Home Health Care, Inc./Private	Cambridge Home Health Care	116 South Main Street	Findlay Mansfield		4906-3009	
Cambridge Home Health Care, Inc.	Cambridge Home Health Care	780 Park Ave West	Marion		43302-3741	
Cambridge Home Health Care, Inc./Private	Cambridge Home Health Care	165 W. Center St. Ste 401	Manon Medina		44256-2638	
Cambridge Home Health Care, Inc./Private	Cambridge Home Health Care	520 East Smith Rd			44130	USA
Cambridge Home Health Care, Inc.	Cambridge Home Health Care	7043 Peart Road, Suite 260	Middleburg Heights Newark		43055-1300	
Cambridge Home Health Care, Inc./Private	Cambridge Home Health Care	1949 Tamarack Road			44240-8113	
Cambridge Home Health Care, Inc.	Cambridge Home Health Care	1949 State Roule 59, Suite 101	Kent		45503-7302	
Cambridge Home Health Care, Inc.	Cambridge Home Health Care	1130 Vestor Ave	Springfield		43952	USA
Cambridge Home Health Care, Inc./Private	Cambridge Home Health Care	2615 Sunsel Blvd	Steubenville		43537-3921	
Cambridge Home Health Care, Inc./Private	Cambridge Home Health Care	1574 Henthorne Dr. Suite B	Maumee		44056-1900	
Cambridge Home Health Care, Inc./Private	Cambridge Home Health Care	8536 Crow Dr, Suite 230	Macedonia			USA
Cambridge Home Health Care, Inc./Private	Cambridge Home Health Care	5423 Mahoning Avenue, Suite C	Austintown	UH	44515	
Cambridge Home Health, Inc./Private	Cambridge Home Health Care	2819 South Hayes Avenue, Suite 10	Perkins	010	44870-5391	
	Cambridge Home Health Care	1100 E-1 Brandywine Blvd	Zanesväle		43701-7303	
Cambridge Home Health Care, Inc./Private	Cambridge Home Health Care	3553 East Stale St	Hermitago		16148-3450	
Cambridge Home Health Care, Inc./Private	Cambridge Home Health Care	1140 N. Main Street Ext.	Butter	IPA	16001	USA

Page 4 of 5

CON Projects: #151118-E & #151119-E LHCSA Applications: #2616-L & #2617-L Programmatic Attachment B – Page 5 of 5 Almost Family – Providers/Facilities

Attachment 1.2 Schedule 1 List of Facilities Outside NY State

Almost Family, Inc. Home Health Care Facilities

Legal Name	DBA Name	Address	Dity	ST	Zip	Country
SunCrest Companion Services, LLC		168 Cude Lane	Madison	TN	37115-2202	USA
SunCrest Healthcare of East Tennessee, LLC	SunCrest Home Health	117 C East Bryant Street	Smithville	TN	37166-1339	USA
SunCrest Home Health of Manchester, Inc.	SunCrest Home Health	1914 McArihur Street	Manchester	TN	37355-2624	USA
SunCrest Home Health of Nashville, Inc.	SunCrest Home Health	2292 Dalton Dr Suite A	Clarksville	TN	37043-8960	USA
Tennessee Nursing Services of Morristown, Inc.	SunCrest Home Health	657 Broadway Ste B	Jefferson City	TN	37760	USA
Medeti Caretenders VS of Broward, LLC	Mederi Carelenders	4901 NW 17th Way Suite 104	Ft. Lauderdate	FL	33309-3770	USA
Mederi Caretenders VS of SE FL, LLC	Mederi Caretenders	1800 SE Port St. Lucie Blvd Morningside Professional Plaza	Port St. Lucle	FL	34952-7575	USA
Mederl Caretenders VS of SE FL, LLC	Mederi Caretenders	4 Harvard Cr. Ste 950	West Palm Beach	FL.	33409-1990	USA
Carelenders Visiting Services of Orlando, LLC	Mederi Caretenders	3800 West Eau Galile Blvd, Suite 103	Melbourne	凡	32934-3285	USA
Caretenders Visiting Services of District 6, LLC	Mederi Caretenders	18501 Murdock Cr, Suite 308	Port Charlotte	FL.	33948-1039	USA
Caretenders of Jacksonville, LLC	Apex Health and Rehab Center	6789 Southpoint Pkwy, Suite 200	Jucksonville	FL	32216-8206	USA
Caretenders Visiting Services of Galnesville, LLC	Mederi Carclanders Health & Rehab	8109 NW 27th BMd	Gainesville	FL	32606-8635	USA
SunCrest Outpatient Rehab Services, LLC	SunCrest Rehab Services	9143 Phillips Highway, Suite 170	Jacksonville	FL	32256-1361	USA

Page 5 of 5

CON Projects: #151118-E & #151119-E LHCSA Applications: #2616-L & #2617-L Programmatic Attachment C – Page 1 of 4 Almost Family – Legal Matters

The individuals affiliated with Almost Family, Inc. making this Change of Ownership application have not personally had any convictions, administrative actions or allegations related to malpractice, fraud, breach of fiduciary responsibility, Medicare or Medicaid actions or penalties, civil or criminal actions, convictions as defined in this application. The Directors and Officers of Almost Family are reporting the following legal actions that they were involved with as a result of their position with Almost Family, Inc. over the last 10 years.

I) Senate Finance Committee Investigation

Applies to Directors Yarmuth, Altman, Bing, Goldberg, McClinton, Reed, Wilburn. Applies to Officers Guenthner, Lyles, Case, Fleming, Kaushal, Pedigo, Reibel, Schwartz, Sutton.

An article about home health care reimbursement was published in the Wall Street Journal on April 27, 2010. This article made some general allegations about the home health industry, and eventually led to Almost Family, Inc. and three other public home health companies to receiving notification from the U.S. Senate, Committee on Finance that it had opened an investigation into the home health reimbursement policies, and was requested that Almost Family provide documents in response to the investigation. The company fully complied with the request from the Senate Finance Committee, and ultimately provided over 1.1 million documents to the committee for review over a several month period of time.

The Senate Finance Committee issued a Staff Report <u>Home Health and Medicare</u> <u>Therapy Threshold</u> on October 3, 2011. While generally unfavorable to the industry, the Committee did note that "none of the documents provided to the Committee by Almost Family show that executives ever pushed therapist to target thresholds or pursue more profitable clinical regimens." The company has completed its work in response to this investigation, and no action was taken against the company.

II) U. S. Securities and Exchange Commission Investigation

Applies to Directors Yarmuth, Altman, Bing, Goldberg, McClinton, Reed, Wilburn. Applies to Officers Guenthner, Lyles, Case, Fleming, Kaushal, Pedigo, Reibel, Schwartz, Sutton.

On June 30, 2010, Almost Family received notice from the U.S. Securities and Exchange Commission that it was conducting an investigation (HO-11425) of Almost Family, Inc. and a Subpoena was issued requesting documents submitted to the Senate Finance Committee, along with additional documents. We believe the theory of the investigation was the company's financial statements would have been misstated if the allegations being investigated by the Senate Finance Committee were true.

On November 2, 2012, Almost Family received letters from the U.S. Securities and Exchange Commission notifying the company that "we do not intend to recommend any enforcement action by the Commission. We are providing this information under guidlelines in the final paragraph of Securities Act Release No. 5310."

III) U. S. Securities and Exchange Commission Investigation Applies to Directors Yarmuth, McClinton, Reed, Wilburn, Applies to Officers Guenthner,

On June 30, 2010, Almost Family received notice from the U.S. Securities and Exchange Commission that it was conducting an investigation (HO-11425) of Almost Family, Inc. In addition on October 20, 2011 Directors McClinton, Reed and Wilburn, and on December 15, 2011 Director Yarmuth, and Office Guenthner received subpoena seeking information about their sales of Almost Family, Inc. stock.

On November 2, 2012, the above named Directors and Officers received letters from the U.S. Securities and Exchange Commission notifying them that "we do not intend to recommend any enforcement action by the Commission. We are providing this information under guidlelines in the final paragraph of Securities Act Release No. 5310."

IV) Derivative Lawsuit

Applies to Directors Yarmuth, Altman, Bing, Goldberg, McClinton, Reed, Wilburn.

On July 14, 2010, a derivative lawsuit was filed against Almost Family, Inc. and the Directors and Officers of Almost Family, Inc. by Daniel Himmel in Jefferson Circuit Court Division, Louisville, Kentucky Case Number 10CI004892. This lawsuit was then followed by additional shareholder lawsuits that simply reiterated that there was an article in the Wall Street Journal alleging inappropriate billing and reimbursement practices, and that the company was under investigation by the both Senate Finance Committee and the S.E.C.

The lawsuits in general lacked specific allegations of wrong doing by the company, and the company undertook appropriate actions to defend the each of the above. All of these matters were disclosed in the public filing of Almost Family, Inc. to the United States Securities and Exchange Commission on forms 10Q and 10K as the matters were in process.

On December 15, 2012 the Derivative lawsuit of Daniel Himmel was consolidated with the other lawsuits filed by Jared White, Norman Cohen and Richard Margolis on behalf of Almost Family v. the Board of Directors of Almost Family, with Civil Action 10-CI-004892 being the sole surviving case.

Almost Family, Inc. filed a Motion to Dismiss based on Demand Futility on February 13, 2012. The Court Granted the Company's Motion to Dismiss on October 2, 2012.

On October 30, 2012, the plaintiffs appealed the decision to the Kentucky Court of Appeals, (Case No. 2012-CA-001926-MR) and on March 1, 2013 submitted their brief to the Court. The Company filed its response brief on April 20, 2013.

On July 17, 2013 while the decision was pending with the Kentucky Court of Appeals, shareholder Cohen served a demand letter on the Board. The demand letter alleged the same arguments of the shareholder derivative suits, and requested the Board take action against certain individuals for violating the fiduciary duties. In response to the demand letter, the Board appointed a Special Committee to investigate the allegations, and filed a Motion to Dismiss with the Kentucky Court of Appeals based on the appeal being moot. The Special Committee hired outside legal counsel, and completed an investigation and filed its report on June 3, 2014. After review of the Special Committee report, the parties made a joint Motion to Dismiss the case, and the Kentucky Court of Appeals granted the Motion on September 9, 2014. The case is final and no action was taken against the company or the Directors.

V) Shareholder Derivative Lawsuits

Applies to Directors Yarmuth, Altman, Bing, Goldberg, McClinton, Reed, Wilburn.

United States District Court, Western District of Kentucky,

Richard W. Carey vs. Almost Family, Inc. and the Board of Directors, Case No. 3:11cv00163. While the other shareholder derivative lawsuits were filed in Kentucky State Court, this shareholder elected to file his case in Federal Court. In the lawsuit Almost Family Inc. filed a Motion to Stay the case while other derivative state court lawsuits proceeded in the Kentucky court system. An Order was entered by Judge John Heyburn August 15, 2011 to Stay to case. The lawsuit was Dismissed with Prejudice on November 5, 2014. The case is final and no action was taken against the company or the Directors

VI) Qui Tam Case - Birmingham

Applies to Directors Yarmuth, Altman, Bing, Goldberg, McClinton, Reed, Wilburn. Applies to Officers Guenthner, Lyles, Case, Fleming, Kaushal, Pedigo, Reibel, Schwartz, Sutton.

United States District Court, Northern District of Alabama,

Janice Jordan Broussard and Venice Pruitt Cannon ex. rel. United States of America vs. Almost Family, Inc. Civil Action Number 2:09-cv-01274-AKK

A Qui Tam lawsuit was filed under seal on behalf of the United States by two former employees of Almost Family alleging violations of Medicare billing procedures. The matter was investigated by the FBI, and Almost Family provided documents in response to a subpoena. The government after review of documents decided not to pursue the case, and plaintiffs Broussard and Cannon voluntarily dismissed the case, and it was approved by United States District Judge Abdul K. Kallon on April 6, 2012. Due to the nature of Qui Tam cases, the company has very little information on the exact allegations. The case is final and no action was taken against the company or the Directors or Officers. VII) Qui Tam Case - Tampa

Applies to Directors Yarmuth, Altman, Bing, Goldberg, McClinton, Reed, Wilburn. Applies to Officers Guenthner, Lyles, Case, Fleming, Kaushal, Pedigo, Reibel, Schwartz, Sutton.

United States District Court, Northern District of Alabama,

United States of America ex rel. Marilou Davis vs. Almost Family, Inc. Civil Action Number 2:11-cv-1097-AKK

A Qui Tam lawsuit was filed under seal on behalf of the United States by a former employee of Almost Family from Tampa alleging violations of Medicare billing procedures. The matter was moved to Birmingham, Alabama and was investigated by the FBI in conjunction with Civil Action Number 2:09-cv-01274-AKK. The government after review of documents decided not to pursue the case, and plaintiff Davis voluntarily dismissed the case, and it was approved by United States District Judge Abdul K. Kallon on April 11, 2012. Due to the nature of Qui Tam cases, the company has very little information on the exact allegations. The case is final and no action was taken against the company or the Directors or Officers.

CON Projects: #151118-E & #151119-E LHCSA Applications: #2616-L & #2617-L Programmatic Attachment D – Page 1 of 6 Almost Family – Home Health Care Providers Enforcement Actions

Attachment 2.1 Schedule 2A.2 Enforcement Actions

Almost Family, Inc. Enforecement Actions

Question 5.C

St	Document Type	Provider Name	Case Number	Date Rendered	Legal Entity	Almost Family Entity Since	Fine Amount	Reason for Fine
GA	Notice of Intent	Suncrest Home Health		9/4/2014	SunCrest Home Health of Georgia, Inc.	12/7/2013	\$450	Violations of Licensure Requirements
FL	Defaults and Dismissals	Almost Family	2014009314	10/13/2014	Almost Family PC of Fort Lauderdale, LLC	10/12/2007	\$5,000	Failure to submit quarterly report
FL	Defaults and Dismissals	Almost Family	2012002151	4/30/2012	Almost Family PC of SW FL, LLC	10/12/2007	\$5,000	Failure to ensure background screening
FL	Defaults and Dismissals	Almost Family	2005002972	6/13/2005	Almost Family PC of SW Florida, LLC	1/1/2005	\$950	Late filing of license renewal application
FL	Defaults and Dismissals	Almost Family	2010002106	9/28/2010	Almost Family PC of West Palm, LLC	10/12/2007		Failure to submit quarterly report
FL	Defaults and Dismissals	Almost Family	2005010630	3/9/2006	Caretenders Visiting Services of District 6, LLC	8/6/2003	\$500	Late filing change of ownership
FL	Defaults and Dismissals	Apex Companion Care	2013001010	3/22/2013	Caretenders of Jacksonville, LLC	3/27/2008	\$5,000	Failure to submit quarterly report
FL	Defaults and Dismissals	Apex Home Healthcare	2011004627	7/6/2011	Caretenders of Jacksonville, LLC	3/27/2008	\$5,000	Failure to submit quarterly report
FL	Settlement Agreements	Better @ Home	2010003904	12/13/2010	Caretenders Visiting Services of Hernando County, LLC	12/3/2006	\$5,000	Licensed agency failed to provide any required services during review period.
FL	Defaults and Dismissals	Better @ Home	2014008164	10/13/2014	Caretenders Visiting Services of Ocala, LLC	3/17/2006	\$200	Failure to submit quarterly report

Page 1 of 6

CON Projects: #151118-E & #151119-E LHCSA Applications: #2616-L & #2617-L Programmatic Attachment D – Page 2 of 6 Almost Family – Home Health Care Providers Enforcement Actions

Attachment 2.1 Schedule 2A.2 Enforcement Actions

Almost Family, Inc. Enforecement Actions

Question 5.C

St	Document Type	Provider Name	Case Number	Date Rendered	Legal Entity	Almost Family Entity Since	Fine Amount	Reason for Fine
FL	Defaults and Dismissals	Better @ Home	2008003371	5/9/2008	Caretenders Visiting Services of Ocala, LLC	3/17/2006	\$500	Late filing of license renewal application
FL	Defaults and Dismissals	Better @ Home	2007001718	4/26/2007	Caretenders Visiting Services of Ocala, LLC	3/17/2006	\$500	Late filing change of ownership
FL	Defaults and Dismissals	Caretenders	2006010018	3/29/2007	Caretenders Visiting Services of Orlando, LLC	10/27/2004	100000000	Failure to contact physician
FL	Defaults and Dismissals	Caretenders	2005001840	6/14/2005	Caretenders Visiting Services of Orlando, LLC	10/27/2004	\$2,500	Late filing change of ownership
FL	Defaults and Dismissals	Caretenders	2007002197	4/12/2007	Mederi Caretenders VS of SE FL, LLC	12/3/2006	\$500	Late filing change of address
FL	Defaults and Dismissals	Caretenders	2007014130	6/6/2008	Mederi Caretenders VS of SW FL, LLC	12/3/2006	\$500	Late filing of license renewal application
FL	Defaults and Dismissals	Caretenders	2007005501	8/20/2007	Mederi Caretenders VS of SW FL, LLC	12/3/2006	\$500	Late filing change of address
FL	Defaults and Dismissals	Caretenders	2005004386	7/5/2005	ProCare Home Health of Broward, Inc.	2/28/1994	\$250	Late filing of license renewal application
FL	Defaults and Dismissals	Caretenders Florida Palliative Home Care	2005005031	8/9/2005	Caretenders Visiting Services of Gainesville, LLC	2/18/2005	\$500	Late filing change of ownership
FL	Defaults and Dismissals	Mederi Caretenders	2009012479	2/4/2010	Caretenders Visiting Services of District 6, LLC	8/6/2003	\$50	Late filing of license renewal application
FL	Defaults and Dismissals	Mederi Caretenders	2009005419	10/6/2009	Caretenders Visiting Services of District 6, LLC	8/6/2003	\$5,000	Failure to submit quarterly report

Page 2 of 6

CON Projects: #151118-E & #151119-E LHCSA Applications: #2616-L & #2617-L Programmatic Attachment D – Page 3 of 6 Almost Family – Home Health Care Providers Enforcement Actions

Attachment 2.1 Schedule 2A.2 Enforcement Actions

Almost Family, Inc.

Enforecement Actions

Question 5.C

Almost Case Family Entity Date Fine St | Document Type **Provider Name** Number Rendered **Legal Entity** Since Amount **Reason for Fine** FL Defaults and Mederi Caretenders 2008014097 1/28/2009 Caretenders Visiting Services of District \$200 Late filing of license 8/6/2003 Dismissals 6, LLC renewal application FL Defaults and Mederi Caretenders 2010001783 6/8/2010 Caretenders Visiting Services of District 8/6/2003 \$300 Late filing of license Dismissals 7, LLC renewal application FL Defaults and Mederi Caretenders 2007013214 3/31/2008 Caretenders Visiting Services of District 8/6/2003 \$500 Late filing of license Dismissals 7, LLC renewal application 2014008150 10/10/2014 Caretenders Visiting Services of FL Defaults and Mederi Caretenders 2/18/2005 \$600 Failure to submit Dismissals Gainesville, LLC quarterly report FL Defaults and Mederi Caretenders 2013008474 10/15/2013 Caretenders Visiting Services of 2/18/2005 \$3,400 Failure to submit Dismissals Gainesville, LLC quarterly report FL Defaults and 2010001691 2/18/2005 Mederi Caretenders 3/30/2010 Caretenders Visiting Services of \$5,000 Failure to submit Dismissals quarterly report Gainesville, LLC 2/18/2005 FL Defaults and Mederi Caretenders 2010001691 3/30/2010 Caretenders Visiting Services of \$5,000 Failure to submit Dismissals Gainesville, LLC quarterly report. FL Defaults and 2014004810 7/3/2014 Caretenders Visiting Services of 12/3/2006 \$1,400 Failure to submit Mederi Caretenders Dismissals Hernando County, LLC quarterly report 10/26/2006 \$5,000 Failure to submit 2010001699 3/10/2010 Caretenders Visiting Services of FL Defaults and Mederi Caretenders Hernando County, LLC quarterly report Dismissals 12/3/2006 \$5,000 Failure to submit 2010001696 3/10/2010 Caretenders Visiting Services of FL Defaults and Mederi Caretenders Hernando County, LLC quarterly report Dismissals 2009011054 1/8/2010 Caretenders Visiting Services of 12/3/2006 \$5,000 Failure to submit Defaults and Mederi Caretenders FL emergency Dismissals Hernando County, LLC management plan

Page 3 of 6

CON Projects: #151118-E & #151119-E LHCSA Applications: #2616-L & #2617-L Programmatic Attachment D – Page 4 of 6 Almost Family – Home Health Care Providers Enforcement Actions

Attachment 2.1 Schedule 2A.2 Enforcement Actions

Almost Family, Inc. Enforecement Actions

Question 5.C

St	Document Type	Provider Name	Case Number	Date Rendered	Legal Entity	Almost Family Entity Since	Fine Amount	Reason for Fine
FL	Settlement Agreements	Mederi Caretenders	2009002454	8/27/2009	Caretenders Visiting Services of Hernando County, LLC	12/3/2006	\$5,000	Failure to submit quarterly report
FL	Defaults and Dismissals	Mederi Caretenders	2008004028	6/4/2008	Caretenders Visiting Services of Hernando County, LLC	12/3/2006	\$500	Late filing of license renewal application
FL	Settlement Agreements	Mederi Caretenders	2010001694	8/20/2010	Caretenders Visiting Services of Orlando, LLC	10/27/2004	\$5,000	Failure to submit quarterly report
FL	Defaults and Dismissals	Mederi Caretenders	2010003184	6/8/2010	Caretenders Visiting Services of Orlando, LLC	10/27/2004	\$500	Late filing of license renewal application
FL	Defaults and Dismissals	Mederi Caretenders	2008014421	2/25/2009	Caretenders Visiting Services of Orlando, LLC	10/27/2004	\$300	Late filing of license renewal application
FL	Defaults and Dismissals	Mederi Caretenders	2008000405	6/6/2008	Caretenders Visiting Services of Orlando, LLC	10/27/2004	\$500	Late filing change of address
FL	Defaults and Dismissals	Mederi Caretenders	2007013227	3/31/2008	Caretenders Visiting Services of Orlando, LLC	10/27/2004	\$500	Late filing of license renewal application
FL	Defaults and Dismissals	Mederi Caretenders	2011001114	3/11/2011	Caretenders Visiting Services of Pinellas County, LLC	12/3/2006	\$5,000	Failure to submit quarterly report
FL	Defaults and Dismissals	Mederi Caretenders	2013008555	12/4/2013	Mederi Caretenders VS of Broward, LLC	12/3/2006	\$2,000	Failure to submit quarterly report
FL	Defaults and Dismissals	Mederi Caretenders	2010011867	1/14/2011	Mederi Caretenders VS of Broward, LLC	12/3/2006	\$300	Late filing of license renewal application

Page 4 of 6

CON Projects: #151118-E & #151119-E LHCSA Applications: #2616-L & #2617-L Programmatic Attachment D – Page 5 of 6 Almost Family – Home Health Care Providers Enforcement Actions

Attachment 2.1 Schedule 2A.2 Enforcement Actions

Almost Family, Inc. Enforecement Actions

Question 5.C

St	Document Type	Provider Name	Case Number	Date Rendered	Legal Entity	Almost Family Entity Since	Fine Amount	Reason for Fine
FL	Defaults and Dismissals	Mederi Caretenders	2010011550	1/14/2011	Mederi Caretenders VS of Broward, LLC	12/3/2006		Late filing of license renewal application
FL	Defaults and Dismissals	Mederi Caretenders	2010011556	12/14/2010	Mederi Caretenders VS of Broward, LLC	12/3/2006	N10	Late filing of license renewal application
FL	Defaults and Dismissals	Mederi Caretenders	2010011557	12/14/2010	Mederi Caretenders VS of Broward, LLC	12/3/2006	1.000	Late filing of license renewal application
FL	Settlement Agreements	Mederi Caretenders	2009002455	7/2/2009	Mederi Caretenders VS of SE FL, LLC	12/3/2006		Failure to submit quarterly report
FL	Defaults and Dismissals	Mederi Caretenders	2011001111	2/23/2011	Mederi Caretenders VS of SW FL, LLC	12/3/2006	\$5,000	Failure to submit quarterly report
FL	Defaults and Dismissals	Mederi Caretenders	2010007550	11/2/2010	Mederi Caretenders VS of SW FL, LLC	12/3/2006	\$3,000	Failure to submit quarterly report
FL	Defaults and Dismissals	Mederi Caretenders	2009005420	10/7/2009	Mederi Caretenders VS of SW FL, LLC	12/3/2006	\$5,000	Failure to submit quarterly report
FL	Defaults and Dismissals	Mederi Caretenders	2009002773	6/1/2009	Mederi Caretenders VS of SW FL, LLC	12/3/2006	\$5,000	Failure to submit quarterly report
FL	Defaults and Dismissals	Mederi Caretenders	2008000542	6/6/2008	Mederi Caretenders VS of SW FL, LLC	12/3/2006	\$500	Late filing of license renewal application
FL	Defaults and Dismissals	Mederi Caretenders	2007014370	2/8/2008	Mederi Caretenders VS of SW FL, LLC	12/3/2006	\$500	Late filing of license renewal application
FL	Defaults and Dismissals	Mederi Caretenders	2007004642	6/19/2007	Mederi Caretenders VS of SW FL, LLC	12/3/2006	\$500	Late filing change of address

Page 5 of 6

CON Projects: #151118-E & #151119-E LHCSA Applications: #2616-L & #2617-L Programmatic Attachment D – Page 6 of 6 Almost Family – Home Health Care Providers Enforcement Actions

Attachment 2.1 Schedule 2A.2 Enforcement Actions

Almost Family, Inc. Enforecement Actions

Question 5.C

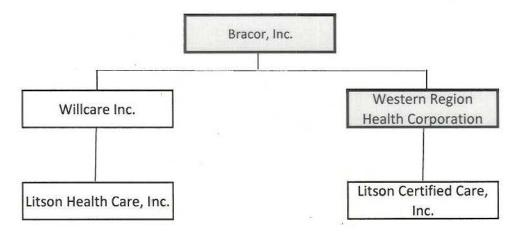
St	Document Type	Provider Name	Case Number	Date Rendered	Legal Entity	Almost Family Entity Since	Fine Amount	Reason for Fine
FL	Defaults and Dismissals	Mederi Caretenders	2008001217	6/6/2008	Mederi Cartenders VS of SE FL, LLC	12/3/2006	\$500	Late filing of license renewal application
FL	Settlement Agreements	Mederi Caretenders Health and Rehab	2014007165	10/6/2014	Caretenders Visiting Services of Gainesville, LLC	2/18/2005		Failure to furnish proof of financial ability to operate
FL	Defaults and Dismissals	Quality Of Life Home Care Services	2006003554	10 10	Caretenders Visiting Services of Hernando County, LLC	12/3/2006		Late filing change of address
FL	Defaults and Dismissals	Quality Of Life Home Care Services	2010002254	6/15/2010	Mederi Caretenders VS of Tampa, LLC	12/3/2006	\$5,000	Failure to submit quarterly report
FL	Defaults and Dismissals	Quality Of Life Home Care Services	2010002254	6/15/2010	Mederi Caretenders VS of Tampa, LLC	12/3/2006	\$5,000	Failure to submit quarterly report.
FL	Defaults and Dismissals	Quality Of Life Home Care Services	2010000790	3/22/2010	Mederi Caretenders VS of Tampa, LLC	12/3/2006	\$500	Late filing of license renewal application
FL	Settlement Agreements	Suncrest Omni	2014008363	10/29/2014	OMNI Home Health - Hernando, LLC	12/7/2013	\$500	Failure to submit quarterly report
FL	Defaults and Dismissals	Suncrest Omni	2014005135	7/7/2014	OMNI Home Health District 2, LLC	12/7/2013	\$500	Late filing change of address

Page 6 of 6

Transaction Structure

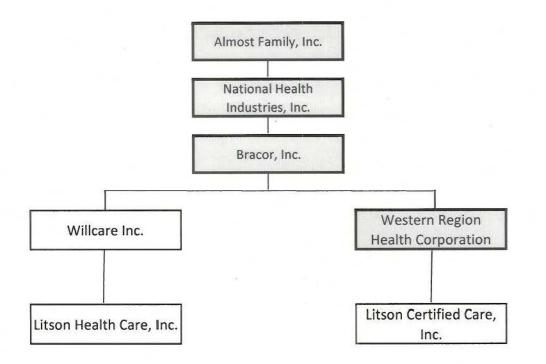
CHHA APPLICATION - Western Region Health Corporation

Current



Shareholders of Bracor, Inc. will sell their stock to National Health Industries. National Health Industries will then own Bracor, Inc. and its interest in Willcare, Inc. Western Region Health Corporation. Willcare Inc. will continue to own its interest in Litson Health Care, Inc. and Western Region Health Corporation will continue to own its interest in Litson Certified Care, Inc. Almost Family, Inc. is the Parent Public Company of National Health Industries.

Proposed



Stock Ownership Table

		Current Co	orporate Struc	ture		Post	Transaction
		Authorized	Issued				
Corporation	Capitalization	Shares	Shares	Shares	Owner	Shares	Owner
Bracor, Inc.	Series A Common	90,000	11,970.44		Street Capital II, L.P.	11,970.44 Nation	al Health Industries, Inc
				2,879.03 Summer	Street Capital NYS Fund II, L.P.		
				1,666.67 Todd W	. Brason		
				1,666.67 David W	/. Brason		
			-	11,970.44	Total	-	
	Series B Common	90,000	0.00				
	Series A Preferred	1,200,000	474,029.55		Street Capital II, L.P.	474,029.55 Nation	al Health Industries, Inc.
4				114,009.85 Summer	Street Capital NYS Fund II, L.P.		
		¥2		66,000.00 Todd W	. Brason		
				66,000.00 David W	I. Brason Multi-Generational		
				Irrevoca	ble Trust		
			-	474,029.55	Total	_	
	Series B Preferred	120,000	110,000.00	79,369.00 Summer	Street Capital II, L.P.	110,000.00 Nation	al Health Industries
				15,315.50 Todd W	. Brason		
				15,315.50 David W	/. Brason		
			-	110,000.00	Total	-	
Western Region Health	Common	200	200	200 Bracor,	inc.	200 Bracor,	Inc.
Corporation							
WillCare, Inc.	Common	200	197	197 Bracor,	inc.	197 Bracor,	Inc.
itson Certified Care, Inc.	Common	200	200	200 Westerr	Region Health Corporation	200 Wester	n Region Health
						Corpor	ation
itson Health Care, Inc.	Common	200	100	100 Willcare	Inc	100 Willcar	e Inc

BFA - Attachment C - Financial Summary of Almost Family, Inc.- #151119 National Health Industries, Inc.

Almost Family, Inc. and		
Subsidiaries	2014	2013
Current Assets	\$104,430,000	\$94,226,000
Non-Current Assets	253,058,000	254,558,000
Total Assets	\$357,488,000	\$348,784,000
Current Liabilities	51,634,000	55,255,000
Long Term Liabilities	72,662,000	75,819,000
Total Liabilities	124,296,000	131,074,000
Net Assets	\$233,192,000	\$217,710,000
Working Capital Position	\$52,796,000	\$38,971,000
Operating Revenues	\$495,829,000	\$356,912,000
Operating Expenses	482,066,000	348,686,000
Operating Net Income	\$13,763,000	\$8,226,000

** National Health Industries, Inc. does not produce stand-alone financial statements. As a subsidiary company of Almost Family, Inc., National Health Industries is included in the consolidated financial statement of Almost Family, Inc.

BFA - Attachment C - Financial Summary of Bracor, Inc. and Western Region Health Corp #151119 National Health Industries, Inc.

Bracor Inc.	2014	2013	2012
Current Assets	\$12,895,169	\$14,186,949	\$16,464,819
Non-Current Assets	33,797,141	38,245,673	43,927,865
Total Assets	\$46,692,310	\$52,432,622	\$60,392,684
Current Liabilities	24,687,826	19,285,082	20,705,644
Long Term Liabilities	4,070,670	10,388,295	14,727,958
Total Liabilities	28,758,496	29,673,377	35,433,602
Net Assets	\$17,933,814	\$22,759,245	\$24,959,082
Working Capital Position	(\$11,792,657)	(\$5,098,133)	(\$4,240,825)
Operating Revenues	\$71,466,134	\$75,258,880	\$74,304,322
Operating Expenses	75,327,338	77,458,717	73,841,716
Operating Net Income	(\$3,861,204)	(\$2,199,837)	\$462,606
Western Region Health Corp	2014	2013	<u>2012</u>
Current Assets	\$7,518,839	\$7,541,528	\$7,882,275
Non-Current Assets	29,037,652	27,036,652	25,153,223
Total Assets	\$36,556,491	\$34,578,180	\$33,035,498
Current Liabilities	638,245	1,149,229	1,370,829
Long Term Liabilities	<u>0</u>	<u>0</u>	<u>0</u>
Total Liabilities	638,245	1,149,229	1,370,829
Net Assets	\$35,918,246	\$33,428,951	\$31,664,669
Working Capital Position	\$6,880,594	\$6,392,299	\$6,511,446
Operating Revenues	\$11,538,732	\$10,740,353	\$13,182,532
Operating Expenses	11,066,072	10,879,085	12,019,169
Operating Net Income	\$472,660	(\$138,732)	\$1,163,363

Transaction Structure

Current




Shareholders of Bracor, Inc. will sell their stock to National Health Industries.

National Health Industries will then own Bracor, Inc. and its interest in Willcare, Inc., and Western Region Health Corporation.

Willcare Inc. will continue to own its interest in Litson Health Care and

Western Region Health Corporation will continue to own its interest in Litson Certified Care. Almost Family, Inc. is the Parent Public Company of National Health Industries, Inc.

Proposed



CON Projects: #151118-E & #151119-E LHCSA Applications: #2616-L & #2617-L Programmatic Attachment B – Page 1 of 5 Almost Family – Providers/Facilities

Attachment 1.2 Schedule 1 List of Facilities Outside NY State

Almost Family, Inc. Home Health Care Facilities

Legal Name	DBA Name	Address	City	57	Zip	Country
SunCrest Home Health of AL, Inc.	SunCrest Home Health	222-224 7th Street South	Clanton	AL	35045-3704	USA
Priority Care, Inc.	Patient Care	1344 Silas Deane Hwy	Rocky Hill	CT	06057-1342	USA
Priority Care, Inc.	Patient Care	185 Silas Deane Highway, 3rd Floor	Wethersfield		6109	USA
Priority Care, Inc.	Patient Care	11 Lake Ave Ext., Suite 2W	Danbury		06811-5258	USA
Priority Care, Inc.	Patient Cara	3074 Whitney Ave	Hamden		06518-2391	USA
Priority Care, Inc.	Patient Care	1 Long Wharf Drive, Suite 102	New Haven		06511-5991	USA
Priority Care, Inc.	Patient Care	120 East Ave, Ste 2E	Norwalk		06851-5703	USA
Carelendem of Jacksonville, LLC	Anex Home Healthcare	155 Blanding Blvd., Suite 1	Orange Park		32073-2624	USA
Caretenders of Jacksonville, LLC	Apex Home Healthcare	6769 Southpoint Pkwy, Suite 200	Jacksonville		32218-8206	USA
Caretenders of Jacksonville, LLC	Apex Home Healthcare	2237 Riverside Avenue	Jacksonville		32204-4619	USA
Carelenders of Jacksonville, LLC	Apex Home Healthcare	1425 Hand Ave, Suite 1	Ormond Beach		32174-1138	USA
Caretenders of Jacksonville, LLC	Apex Homs Healthcare	775 Harley Strickland Blvd, Suite 108	Orange City		32763-7963	USA
Caretenders of Jacksonville, LLC	Apex Home Healthcare	3890 Dunn Avanue, Suite 103	Jacksonville		32218-6428	USA
Caretenders of Jacksonville, LLC	Apex Home Healthcare	6789 Southpoint Pkwy, Suile 200	Jacksonville		32216-8206	USA
Caretenders Visiting Services of District 6, LLC	Mederi Caretenders	18501 Murdock Cir Ste 308	Port Charlotte		33948-1039	
Carelenders Visiting Services of District 6, LLC	Florida Home Health	201 2nd St East	Bradenton		34205-1030	
Caretenders Visiting Services of District 6, LLC	Florida Home Health	2155 US 27	Sebring		33870-4933	USA
Caretenders Visiting Services of District 6, LLC	Mederi Carelenders	3806 Manatee Ave W. Ste 100	Bradenton		34205-1714	
Caretenders Visiting Services of District 6, LLC	Mederi Caretenders	306 6. 10th Street, Ste 340	Haines City		33844-5602	
Caretenders Visiting Services of District 7, LLC	Mederi Caretenders	3800 West Eau Gallie Blvd, Ste 103	Melbourne		32934-3285	
Caretenders Visiting Services of Gainesville, LLC	Mederl Caretenders	4923 NW 43rd Street, Suite A	Gainesville		32608-4450	
Caretenders Visiting Services of Gainesville, LLC	Mederi Caretenders	3593 NW Devane St	Lake City		32055-4841	USA
Caretenders Visiting Services of Gainesville, LLC	Mederi Caretenders	95 NW 253rd St	Newberry		32669	USA
Caretenders Visiting Services of Gainesville, LLC	Better @ Home	210 South Lake Street, Suite 10	Leesburg		34748-7370	USA
Caretenders Visiling Services of Hernando County, LLC	Mederi Carelendera	12106 Cortez Blvd	Brooksville		34613-5514	
Caretenders Visiting Services of Hernando County, LLC	Mederi Carelenders	3900 Crill Avenue	Palatka		32177-9171	
Caretenders Visiting Services of Hernando County, LLC	Mederi Caretenders	1980 Prevatt Street	Euste		32726	USA
Caretenders Visiting Services of Hernando County, LLC	Moderi Carelenders	2212 Highway 44 West	Inverness		34453-3860	USA
Caretenders Visiting Services of Hernando County, LLC	Better @ Home	1554 Bella Cruz Dr	Lady Lake		32159-8969	
Caretenders Visiting Services of Ocala, LLC	Better @ Home	6960 SW Highway 200, Unit 5	Ocala		34481-1700	
Caretenders Visiling Services of Ocala, LLC	Better @ Home	1333 SE 25th Loop, Suite 102	Ocala		34471-1072	
Caretenders Visiting Services of Orlando, LLC	Mederi Caretenders	474 S. Northlake Blvd.	Altamonte Springs		32701-5245	
Caretenders Visiting Services of Orlando, LLC	Mederi Caretenders	1167 Miranda Lane	Kissimmee		34741-0763	
Caretenders Visiting Services of Pinellas County, LLC	Mederi Carelenders	6445 102nd Avenue North	Pineltas Park		33782-3027	USA
Caretenders Visiting Services of Pinelias County, LLC	Mederl Caretenders	2430 Estancia Blvd, Sulte 201	Clearwater		33761-2644	
Caretenders Visiting Services of St. Augustine, LLC	Community Home Health	301 Health Park Bird., Suile 110	St. Augustine		32086-5794	
Mederi Caretenders VS of Broward, LLC	Mederi Caretenders	4901 NW 17th Way, Suite 104	FL Lauderdaie		33309-3770	
Mederi Caretenders VS of Broward, LLC	Mederi Caretendera	4 Harvard Circle, Ste 950	West Palm Beach		33409-1990	
Mederi Caretenders VS of SE FL, LLC	Mederi Caretendera	1285 36th Street, Suite 201	Vero Beach		32960-6588	USA
Mederi Caretenders VS of SE FL, LLC	Mederi Carelenders	1800 SE Port St. Lucle Blvd.	Port St. Lucie		34952-7575	USA
Meden Carelenders vo or be FL, LLC	Interiori Carcienders	Morningside Professional Plaza	POIL OL LAND	110	anaok-raro	uun
Mederi Carelenders VS of SW FL, LLC	Mederi Carelanders	6150 Diamond Center Court, Suite A	FL Myers	6	33912-7147	USA
Mederi Carelenders VS of SW FL, LLC	Mederi Caretenders	3459 Pine Ridge Rd. #801	Naples		34109-3838	
Mederi Caretenders VS of Tampa, LLC	Quality of Life Home Care Services	3500 E. Fletcher Ave Suite 100	Tampa		33613-4701	
Mederi Caretenders VS of Tampa, LLC Mederi Caretenders VS of Tampa, LLC	Quality of Life Home Care Services	1476 Town Center Dr Suite 211	Lakeland		33802-7971	
OMNI Home Health- District 1, LLC	SunCrest OMNI	8800 University Parkway, Ste C-3	Pensacola		32514-4928	
	SunCrest OMNI	1617 Tennessee Ave	Lynn Haven		32444-3852	
OMNI Home Health- District 2, LLC	SunCrest OMNI	2343 Hansen Ln	Tallahassee		32301-4888	
OMNI Home Health- District 2, LLC	SunCrest OMNI	4359 South Suncoast Boulevard	Homasassa		34446-1181	
DMNI Home Health- Hernando, LLC			Lake City		32055-3740	
OMNI Home Health- Hernando, LLC	SunCrest OMNI	1037 US Hwy 90 W, Suite140	Gainesville		32606-4608	
OMNI Home Health- Hernando, LLC	SunCrest OMNI	4045 NW 43rd Street, Suite B	Ocata		34474-7463	
OMNI Home Health- Hernando, LLC	SunCrest OMNI	3200 SW 34th Avenue, Suite 301			344/4-/463	
OMNI Home Health- Hernando, LLC	SunCrest OMNI	700 Zeagler Dr. Suite 6	Patatka			
OMNI Home Health- Jacksonville, LLC	SunCrest OMNI	9143 Phillips Highway, Suite 170	Jacksonville		32256-1361 32204-4519	
OMNI Home Health- District 4, LLC	St. Vincent's Home Health	2651 Park Street	Jacksonville		34654-5525	
Home Health Agency- Pinellas, LLC	Mederi Caretenders	7615 Little Road	New Port Richey			
Home Health Agency- Hillaborough, LLC	Florida Home Health	139 South Pebble Beach Blvd. Suite 201	Sun City Center		33573-4712	
Home Health Agency- Hillsborough, LLC	Florida Home Health	1802 59th Street West	Bradenton		34209-4630	
Home Health Agency- Collier, LLC	Moderi Caretenders	5260 Station Way, Bld 8	Sarasota	I PL	34233-3232	USA

Page 1 of 5

CON Projects: #151118-E & #151119-E LHCSA Applications: #2616-L & #2617-L Programmatic Attachment B – Page 2 of 5 Almost Family – Providers/Facilities

Attachment 1.2 Schedule 1 List of Facilities Outside NY State

Almost Family, Inc. Home Health Care Facilities

Legal Name	DBA Name	Addrese	ERY	BT	Zip	Country
BGR Acquisition, LLC	Community Home Health	475 West Town Place, Suite 100	SL Augustine	EL.	32092-3649	USA
SunCrest Home Health of Georgia, Inc.	SunCrest Home Health	2440 Lake Park Dr., Ste 110	Smryna		30080-8993	USA
SunCrest Home Health of Georgia, Inc.	SunCrest Home Health	905A Interstate Ridge Drive	Gainesville		30501-7074	USA
unCrest Home Health of Georgia, Inc.	SunCrest Home Health	5109 Highway 278 NE, Suite C	Covington		30014-2608	USA
unCrest Home Health of Georgia, Inc.	SunCrest Home Health	29 Upper Riverdale Road Southwest, Sulta 130	Riverdale		30274-2616	
SunCreat Home Health of Georgia, Inc.	SunCrest Home Health	315 South 9th Street	Griffin		30224-4111	USA
SunCrest Home Health of Georgia, Inc.	SunCrest Home Health	245 Bullisboro Drive, Suite D & E	Newnan	GAL	30263-3166	
SunCrest Home Health of Georgia, Inc.	SunCrest Home Health	7370 Hodgson Memorial Drive, Suite A7	Savannah		31406-2536	
SunCrest Home Health of South GA, Inc.	SunCrest Home Health	110 E. 4th Street	Adel		31620-2730	USA
SunCrest Home Health- Southside, LLC	SunCrest Home Health	7840 Roswell Rd., Ste. 215	Allanta		30350-6877	USA
Carelenders Visiting Services of Southern IlEnois, LLC	Mederi Carelenders	141 Market Place Dr Suite 110	Fairview Heights		62208-2034	USA
Caretenders Visiting Services of Southern Illinois, LLC	Mederi Carelenders	1496 Memorial Drive	Breese	16	62230-1096	USA
Caretenders Visiting Services of Southern Illinois, LLC	Mederi Caretenders	4202 Williamson Place, Suite 1	Mt. Vernon			
fome Health Agency- Illinois, LLC	OMNI Home Care	19146 S. 88th Avenue			62864-6760	
Caretenders Visiting Services of Kentuckiana, LLC	Caretenders		Mokena		60448-8135	USA
Caretenders Visiting Services of Kenluckiana, LLC		1724 State Street	New Albany		47150-4604	USA
	Caretenders	63 Quartermaster Court	Jeffersonville		47130-3623	
Caretenders Visiting Services of Kentucklana, LLC	Angels of Mercy Homecare	522 Franklin Street	Columbus		47201-6214	
N Homecare Network North, LLC	Angels of Mercy Homecare	1600 N. Wabash St. Ste 100	Marion		46952-1300	
N Homecare Network North, LLC	Angels of Mercy Homecare	444 Mall Rd, Suite 1	Logansport		46947-2242	
N Homecare Network North, LLC	Angels of Mercy Homecare	2280 Provident CL Suite D	Warsaw		46850-3284	USA
N Homecare Network North, LLC	Indiana Homecare Network	3705 N. Briarwood Ln	Muncle		47304-6361	
N Homecare Network Central, LLC	Angels of Mercy Homecare	5128 E. Stop 11 Rd Suite 37	Indianapolis		46237-6338	
Carefenders Visiting Services of Kenluckiana, LLC	Angels of Mercy Homecare	511 E. 4th St, Suite 111	Huntingburg		47542-1360	
Home Health Agency- Indiana, LLC	OMNI Home Care	111 Garwood Road	Richmond		47374-8031	
Home Health Agency- Indiana, LLC	OMNI Home Care	600 N. Weinbach Ave, Suite 610	Evansville	IN	47711-5976	USA
Carelenders VS of Central KY, LLC	Caretenders	2432 Regency Road, Suite 150	Lexington	KY	40503-2989	USA
Carelenders VS of Central KY, LLC	Caretenders	101 Medical Heights Drive Suite O	Frankfort	KY	40601-4137	USA
Caretenders VS of Central KY, LLC	Caretenders	101 Ponder CL Suite A	Danville	KY.	40422-9007	USA
Caretenders VS of Central KY, LLC	Caretenders	5008 Atwood Drive, Ste. 1	Richmond		40475-8184	
Caretenders VS of Central KY, LLC	Carelenders	1571 Parls Rd Ste F	Georgetown		40324-8804	
Carelenders VS of Western KY, LLC	Carelenders	2200 East Parish Ave, Bidg, E, Suite 203	Owensboro		42303-1449	
Caretenders VS of Western KY, LLC	Carelenders	1630 Second St	Hendemon		42420-3364	
Caretenders VS of Western KY, LLC	Caretenders	352 East Center Street	Madisonville		42431-2135	
Caretenders VS of Western KY, LLC	Caretenders	112 McMuriry Street Suite 2	Hartford		42347	USA
Caretenders VS of Western KY, LLC	Caldwell County Hospital Home Health Agency	1310 US Highway 62 West	Princeton		42445-8106	
Caretenders VS of Louisville, LLC	Carelanders	4545 Bishop Lane, Suite 200	Louisville		40218-4574	
Caretenders VS of Louisville, LLC	Caretenders	1653 Hwy 44 East, Ste. 1	Shepherdsville		40165-7183	
Caretenders VS of Louisville, LLC	Caretendera	2206 Commerce Pkwy, Sulle A	LaGrange		40031-8791	
Carelenders VS of Louisville, LLC	Caretenders	1169 Eastern Parkway, Suite 3323	Louisville		40217-1415	
	Caretenders	197 Alpine Drive	Shetbyville		40065-8878	
Caretenders VS of Louisville, LLC	Caretenders	9702 Stonestreet Road, Medical Office Bidg. 1, Suite 330	Louisville		40272-6820	
Caretenders VS of Louisville, LLC		1105 Juliana Court, Ste. 3	Elizabethlown		42701-7937	
Caretenders VS of Lincoln Trail, LLC	Carelenders		Bardstown		40004-2575	
Caretenders VS of Lincoln Trail, LLC	Carelenders	935A Chambers Blvd 1270 Old Ekron Road, Suite C	Brandenburg		40108-8345	
Caretenders VS of Lincoln Trail, LLC	Carelenders		Edgewood		41017-2501	
Caretenders VS of Central KY, LLC	Carelenders of Northern KY	168 Barnwood Drive, Suite A	Cadiz		42211-8520	
Irigg County Home Health, Inc.	SunCrest Home Health	72 Lone Oak Drive	Newton		02458-1271	
Caretenders VS of Boston, LLC	Carelenders	29 Crafts Street, Suite 330	North Andover		01845-5076	
Caretenders VS of Boston, LLC	Carelenders	401 Andover Street, Suite 102	Westborough		01581	USA
Caretenders VS of Bouton, LLC	Caretenders	287 Tumpike Road, Suite 285	Braintree		02184-2719	
Caretenders VS of Boston, LLC	Carelenders	222 Forbes Road, Suile 102			01040-2659	
Caretenders VS of Boston, LLC	Carelenders	330 Whitney Ave, Sie 720	Holyoke			
Caretenders Visiting Bervices of St. Louis, LLC	Mederi Carelenders	655 Craig Road, Suite 140	Creve Coeur		63141-7168	
Carelenders Visiting Services of St. Louis, LLC	Mederi Carelendera	33 North Clark, Ste. B	Sullivan		63030-1600	
Caretenders Visiting Services of St. Louis, LLC	Mederl Caretenders	1041 Peruque Crossing Court, Suite B	O'Fallon		63366-2362	
Caretenders Visiting Services of St. Louis, LLC	Mederl Caretendera	6410 Wise Ave	Saint Louis		63139-3315	
Patient Care New Jersey, Inc.	Patient Care	6 Brighton Rd Ste 107	Clifton		07012-1804	
Patient Care New Jersey, Inc.	Patient Care	400 Morris Ave, Ste. 218	Denville		07834-1362	
Patient Care New Jersey, Inc.	Patient Care	365 West Passaic Street	Rochelle Park		07662-3012	
Patient Care New Jersey, Inc.	Patient Care	795 Franklin Ave. Ste C201	Franklin Lakes	NJ	07417-1368	USA

Page 2 of 5

CON Projects: #151118-E & #151119-E LHCSA Applications: #2616-L & #2617-L Programmatic Attachment B – Page 3 of 5 Almost Family – Providers/Facilities

Attachment 1.2 Schedule 1 List of Facilities Outside NY State

Almost Family, Inc. Home Health Care Facilities

Legal Name	DBA Name	Adrirese	City	61	Zip	Country
Patient Cara Medical Services, Inc.	Patient Care	300 Executive Drive, Suite 175	West Orange	NJ	07052-0077	USA
Patient Care Medical Services, Inc.	Patient Care	495 N. 13th Street, Sulte 24-2-1	Newark		07107-1317	USA
Caretenders VS of Ohio, LLC	Carelonders VNA	1231 East Main Street	Lancaster		43130-4058	USA
Caretenders VS of Ohio, LLC	Caretenders VNA	1900 Crown Park Court Suite C	Columbus		43235-2407	USA
Caretonders of Cleveland, Inc.	Caretenders	23611 Chagrin Blvd, Suite 130	Beachwood		44122-5540	USA
Caretenders of Cleveland, Inc.	Carelenders	1225 E. Waterloo Road	Akron		44306-3805	USA
Carelenders of Cleveland, Inc.	Caretenders	18000 Jefferson Park Rd, Suite 103	Middleburg Heights		44130-3488	USA
Caretenders of Cleveland, Inc.	Caretenders	130 Churchill-Hubbard Rd	Youngstown		44505-1323	USA
Carelenders of Cleveland, Inc.	Caretenders	4565 Dressler Road N.W., Suite LL02	Canton		44718-2594	USA
Caretenders of Cleveland, Inc.	Caretenders	2602 Hubbard Road	Madison		44057	USA
Caretenders of Cleveland, Inc.	Caretenders	20500 Chagrin Blvd. Suite 290	Shaker Heights		44122-5344	USA
Caretenders Visiting Services of Columbus, LLC	Caretariosia	1515 Bethel Road	Columbus		43220-1804	USA
Carelenders VNA of Ohio, LLC	Caretenders VNA	1450 Columbus Avenue, Suite 102	Washington Courthouse		43160-1987	USA
Caretenders VS of SE Ohio, LLC	Caregivers Health Network	9912 Carver Rd Ste 100	Blue Ash			
Cambridge Home Health Care, Inc.	Cambridge Carelenders				45242-5541	
Cambridge Home Health Care, Inc.		4840 Higbee Ave NW	Canton		44718-2528	USA
	Cambridge Carelenders	525 West high Ave	New Philadelphia		44663	USA
Cambridge Home Health Care, Inc.	Cambridge Carelenders	210 East Milltown, Suite C	Wooster		44691	USA
Cambridge Home Health Care, Inc./Private	Cambridge Caretenders	1098-B East State Street	Salem		44460	USA
Cambridge Home Health Care, Inc./Private	Cambridge Caretenders	2615 Sunset Boulevard	Steubenville		43952-1115	USA
Cambridge Home Health Care, Inc.	Cambridge Home Health Care	780 Park Ave West	Manufield		44906-3009	USA
Cambridge Home Health Care, Inc.	Cambridge Home Health Care	314 South Main Street	Mount Vernon		43050	USA
Cambridge Home Health Care, Inc.	Cambridge Home Health Care	1630 Eagle Way	Ashland		44805	USA
Cambridge Home Health Care, Inc.	Cambridge Home Health Care	165 W. Center St. Ste 401	Marion	OH	43302-3741	USA
Cambridge Home Health Care, Inc.	Cambridge Home Health Care	1949 State Route 59, Suite 101	Kent	OH	44240-8113	USA
Cambridge Home Health Care, Inc.	Cambridge Home Health Care	2619 South Hayes Ave Suite 10	Sandusky	OH	44870-5391	USA
Cambridge Home Health Care, Inc.	Cambridge Home Health Care	1204 E Broad St	Elyria	OH	44035-8308	USA
Cambridge Home Health Care, Inc.	Cambridge Home Health Care	7043 Pearl Road, Suite 260	Middleburg Heights	OH	44130	USA
Cambridge Home Health Care, Inc.	Cambridge Carelenders	1130 Vestor Ave	Springfield		45503-7302	USA
Cambridge Home Health Care, Inc.	Cambridge Carelenders	7025 Old Troy Pike	Huber Heights		45424-2760	USA
Cambridge Home Health Care, Inc.	Cambridge Caretenders	1100 Brandywine Blvd, Ste E, 1st FI	Zanesville		43701	USA
Cambridge Home Health Care, Inc./Private	Cambridge Caretenders	109 Scammel Street	Marietta		45750	USA
Cambridge Home Health Care, Inc./Private	Cambridge Caretanders	1300 Clark St. Suite 7	Cambridge		43725-8875	USA
Cambridge Home Health Care, Inc/Private	Cambridge Carelenders	213 Columbus Road, Suite 103	Albens		45701	USA
		1949 Tamarack Road	Newark		43055-1300	USA
Cambridge Home Health Care, Inc./Private	Cambridge Carelenders				19610-1196	USA
Patient Care Pennsylvania, Inc.	Patient Care	2201 Ridgewood Road, Suite 210	Wyomissing			USA
Cambridge Home Health Care, Inc.	Cambridge Home Health Care	3553 East State St	Hermitage		16148-3450	
Cambridge Home Health Care, Inc.	Cambridge Home Health Care	1140 N. Main Street Ext.	Butler		16001	USA
Home Health Agency- Pennsylvania, LLC	OMNI Home Care	600 North Bell Ave, Suite 130	Carnegle		15106-4324	
Home Health Agency- Central Pennsylvania, LLC	OMNI Home Care	221 Hospital Drive, Suite 2	Tyrone		16686-1808	USA
Home Health Agency- Central Pennsylvania, LLC	OMNI Home Care	6310 Allentown BNd, Ste 100	Harrisburg		17112-2739	
Home Health Agency- Central Pennsylvania, LLC	OMNI Home Care	873 Clare Lane	York		17402-4317	
Home Health Agency- Philadelphia, LLC	OMNI Home Care	872 Jenidntown Road, Suite 2	Elkins Park		19027-1649	
Home Health Agency- Philadelphia, LLC	OMNI Home Care	5000 Tilghman St Suite 110	Alientown		18108-9167	
Home Health Agency- Philadelphia, LLC	OMNI Home Care	Beltway Commons, 426 Alroott Road, Suite 138	Hazel Township		18202-3361	
SunCrest Healthcare of West Tennessee, LLC	Homechoice Health Services	2606 Corporate Avenue, Suite 201	Memphis		38132-1708	
SunCrest Healthcare of West Tennessee, LLC	Homechoice Health Services	608-C Tennessee Street	Bollvar		38008-2443	
SunCrest Healthcare of West Tennessee, LLC	Homechoice Health Services	1310 East College Street	Brownsville	TN	38012-1657	
SunCrest Healthcare of West Tennessee, LLC	Homachoice Health Services	442 Highway 51 North, Suite G	Covingion	TN	38019-2374	USA
SunCrest Healthcare of West Tennessee, LLC	Homechoice Health Services	2007 Oak Tree Cove	Hernando	MS	38632-1198	USA
SunCrest Healthcare of West Tennessee, LLC	Homechoice Health Services	491 B Craft Street	Holly Springs	MS	38635-3251	USA
	Homechoice Health Services	2603 Corporate Ave., Suite 260	Memphis	TN	38132-1716	USA
SunCrest Healthcare of West Tennessee, LLC		2292 Delton Dr. Suite A	Clarksville		37043-8960	
SunCrest Home Health of Nashville, Inc.	SunCrest Home Health	1699 Highway 70 E	Dickson		37055-2156	
SunCrest Home Health of Nashville, Inc.	SunCrest Home Health	1210 Brlarville Road, Building D	Madison		37115-5141	
SunCrest Healthcare of Middle TN, LLC	SunCrest Home Health	1895 General George Patton Drive, Suite 500	Franklin		37067-4608	
SunCrest Healthcare of Middle TN, LLC	SunCrest Home Health		Westmoreland		37188-3245	
SunCrest Healthcare of Middle TN, LLC	SunCrest Home Health	12124 Highway 52W Suite 2	Madison		37115-2202	
SunCrest Healthcare of Middle TN, LLC	SunCrest Home Health	168 Cude Lane	Gallatin		37068-7140	
SunCrest Healthcare of Middle TN, LLC	SunCrest Home Health	600 West Nashville Pike, Suite 200			37166-1116	
SunCrest Healthcare of East Tennessee, LLC	SunCrest Home Health	471 Weat Broad Street	Smithville	111	3/100-1110	L USA

Page 3 of 5

CON Projects: #151118-E & #151119-E LHCSA Applications: #2616-L & #2617-L Programmatic Attachment B – Page 4 of 5 Almost Family – Providers/Facilities

Attachment 1.2 Schedule 1 List of Facilities Outside NY State

Almost Family, Inc. Home Health Care Facilities

Legel Nome	DBA Name	Address	City	GT	Zip	Country
SunCrest Healthcare of East Tennessee, LLC	SunCreat Home Health	451 Vista Dr. Sparta Medical Office Complex	Sparta	TNE	38583-1299	USA
unCrest Healthcare of East Tennessee, LLC	SunCrest Home Health	345 S. Jefferson Street, Suite 201	Cookeville		38501-3492	USA
unCrest Healthcare of East Tennessee, LLC	SunCrest Home Health	828 McMinnville Highway	Woodbury		37190-1241	USA
unCrest Healthcare of East Tennessee, LLC	SunCrest Home Health	417 North Chancery Street	McMinnville		37110-2049	USA
unCrest Healthcare of East Tennessee, LLC	SunCrest Home Health	1312 W. Main Stree, Suite A	Lebanon		37087-3284	USA
ennessee Nursing Services of Montstown, Inc.	SunCrest Home Health	409 Cawood Road	Tazewell		37879-3026	USA
ennessee Nursing Services of Morristown, Inc.	SunCrest Home Health	105 W. Stone Dr	Kingsport		37660-3365	USA
ennessee Nursing Services of Marristown, Inc.	SunCrest Home Health	657 Broadway Ste B	Jafferson City		37760-4949	USA
ennessee Nursing Services of Morristown, Inc.	SunCrest Hospice	409 Cawood Road	Tazowell		37879-3026	USA
SunCrest Home Health of Manchester, Inc.	SunCrest Home Health	1914 McArthur Street	Manchester		37355-2624	USA
SunCrest Home Realth of Manchester, Inc.	SunCrest Home Health	313 Colloredo Boulevard, Sultes 4 & 5	Shelbyville		37160-2788	USA
SunCrest Home Health of Manchester, Inc.	SunCrest Home Health	155 Hospital Rd., Suite B	Winchester		37398-2495	USA
SunCrest Home Health of Manchester, Inc.	SunCrest Home Health	215 Castlewood Drive, Suite C	Murfreesboro		37129-5164	USA
volut Day Care of America, Inc.	ADC of America	211 State Street, 3rd Floor	Bridgeport		06604	USA
dult Day Care of America, Inc.	ADC of America	11 Lake Ave Ext., Suite 2W	Danbury		08811-5258	USA
Idult Day Care of America, Inc.	ADC of America	17R Boston Post Rd Unit 2	Waterford		06385-2431	USA
dult Day Care of America, Inc.	ADC of America	76 Center Street, 2nd Floor East	Waterbury		06897-4429	USA
dult Day Care of America, Inc.	ADC of America	1 Long Wharf Drive, Suite 102	New Haven		06511-5991	USA
dut Day Care of America, Inc.	ADC of America	1150 Summer Street	Stamford		06905-5530	USA
Adult Day Care of America, Inc.	ADC of America	1344 Silas Deane Highway	Rocky Hill		06067-1342	USA
Almost Family PC of Ft. Lauderdale, LLC	Almost Family	5440 NW 33rd Ave, Suite 111	Ft Lauderdale		33309-6341	USA
Amost Family PC of SW Florida, LLC	Almost Family	5260 Station Way, Bid B	Barasota		34233-3232	USA
Almost Family PC of SW Florida, LLC	Atmost Family	851 5th Ave North, Suite 101	Naples		34102-5582	USA
Almost Family PC of West Palm, LLC	Almost Family	4 Harvard Circle, Ste 900	West Palm Beach		33409	USA
aretenders Visiting Services of St. Augustine, LLC	Apex Companion Gare	6789 Southpoint Pkwy, Suite 200B	Jacksonville	FL	32216-8206	USA
Caretenders Visiting Services of St. Augustine, LLC	Apex Companion Care	310 Wilmette Ave, Suite 4	Ormond Beach		32174-8105	USA
SunCrest Home Health of Tampa, LLC	SunCrest OMNI	200 S. Hoover Blvd, Suite 160	Tampa		33609-3597	USA
Amost Family PC of Kentucky, LLC	Almost Family	2432 Regency Road, Suile 180	Lexington		40503-2989	USA
Amost Family PC of Kentucky, LLC	Almost Family	4545 Bishop Lane, Suite 200	Louisville		40218-4574	USA
Amost Family PC of Kentucky, LLC	Almost Family	166 Barnwood Drive, Suite A	Edgawood		41017-2501	USA
Almost Family PC of Kentucky, LLC	Almost Family	2200 E. Parrish Ave., Bidg E. Suite 202,	Owensboro		42303-1449	
Caretenders VS of SE Ohio, LLC	Caregivers Health Network	19912 Carver Rd Ste 100	Blue Ash		45242-5541	
Carelenders of Cleveland, Inc.	Almost Family Medlink	20600 Chagrin Blvd. Suite 290	Shaker Heights		44122-5344	
Carelenders of Cleveland, Inc.	Almost Family Medink	1225 E. Waterloo Road	Akron		44308-3805	
Carelenders of Cleveland, Inc.	Almost Family Medlink	18000 Jefferson Park Rd Suite 102	Middleburg Heights		44130-3440	
Caretenders of Cleveland, Inc.	Almost Family Medlink	4555 Dressler Road N.W., Suite LL02	Canton		44718-2594	USA
Caretenders of Columbus, Inc.	Almost Family	1900 Crown Park Court Suite C	Columbus		43235-2407	
	Cambridge Home Health Care	213 Columbus Road, Suite 103	Alhens		45701	USA
Cambridge Home Health Care, Inc./Private		4840 Highee Ave NW	Canton		44718-2528	USA
Cambridge Home Health Care, Inc.	Cambridge Home Health Care	74 North Piaza Blvd	Chillicothe		45601	USA
Cambridge Home Health Care, Inc./Private	Cambridge Home Health Care		Huber Heights		45424-2760	
Cambridge Home Health Care, Inc./Private	Cambridge Home Health Care	7025 Old Troy Pike			44035-6308	
Cambridge Home Health Care, Inc./Private	Cambridge Home Health Care	1204 East Broad Street	Elyria		45840	USA
Cambridge Home Health Care, Inc./Private	Cambridge Home Health Care	116 South Main Street	Findlay Mansfield		4906-3009	
Cambridge Home Health Care, Inc.	Cambridge Home Health Care	780 Park Ave West	Marion		43302-3741	
Cambridge Home Health Care, Inc./Private	Cambridge Home Health Care	165 W. Center St. Ste 401	Manon Medina		44256-2638	
Cambridge Home Health Care, Inc./Private	Cambridge Home Health Care	520 East Smith Rd			44130	USA
Cambridge Home Health Care, Inc.	Cambridge Home Health Care	7043 Peart Road, Suite 260	Middleburg Heights Newark		43055-1300	
Cambridge Home Health Care, Inc./Private	Cambridge Home Health Care	1949 Tamarack Road			44240-8113	
Cambridge Home Health Care, Inc.	Cambridge Home Health Care	1949 State Roule 59, Suite 101	Kent		45503-7302	
Cambridge Home Health Care, Inc.	Cambridge Home Health Care	1130 Vestor Ave	Springfield		43952	USA
Cambridge Home Health Care, Inc./Private	Cambridge Home Health Care	2615 Sunsel Blvd	Steubenville		43537-3921	
Cambridge Home Health Care, Inc./Private	Cambridge Home Health Care	1574 Henthorne Dr. Suite B	Maumee		44056-1900	
Cambridge Home Health Care, Inc./Private	Cambridge Home Health Care	8536 Crow Dr, Suite 230	Macedonia			USA
Cambridge Home Health Care, Inc./Private	Cambridge Home Health Care	5423 Mahoning Avenue, Suite C	Austintown	UH	44515	
Cambridge Home Health, Inc./Private	Cambridge Home Health Care	2819 South Hayes Avenue, Suite 10	Perkins	010	44870-5391	
	Cambridge Home Health Care	1100 E-1 Brandywine Blvd	Zanesväle		43701-7303	
Cambridge Home Health Care, Inc./Private	Cambridge Home Health Care	3553 East Stale St	Hermitago		16148-3450	
Cambridge Home Health Care, Inc./Private	Cambridge Home Health Care	1140 N. Main Street Ext.	Butter	IPA	16001	USA

Page 4 of 5

CON Projects: #151118-E & #151119-E LHCSA Applications: #2616-L & #2617-L Programmatic Attachment B – Page 5 of 5 Almost Family – Providers/Facilities

Attachment 1.2 Schedule 1 List of Facilities Outside NY State

Almost Family, Inc. Home Health Care Facilities

Legal Name	DBA Name	Address	Dity	ST	Zip	Country
SunCrest Companion Services, LLC		168 Cude Lane	Madison	TN	37115-2202	USA
SunCrest Healthcare of East Tennessee, LLC	SunCrest Home Health	117 C East Bryant Street	Smithville	TN	37166-1339	USA
SunCrest Home Health of Manchester, Inc.	SunCrest Home Health	1914 McArihur Street	Manchester	TN	37355-2624	USA
SunCrest Home Health of Nashville, Inc.	SunCrest Home Health	2292 Dalton Dr Suite A	Clarksville	TN	37043-8960	USA
Tennessee Nursing Services of Morristown, Inc.	SunCrest Home Health	657 Broadway Ste B	Jefferson City	TN	37760	USA
Medeti Caretenders VS of Broward, LLC	Mederi Carelenders	4901 NW 17th Way Suite 104	Ft. Lauderdate	FL	33309-3770	USA
Mederi Caretenders VS of SE FL, LLC	Mederi Caretenders	1800 SE Port St. Lucie Blvd Morningside Professional Plaza	Port St. Lucle	FL	34952-7575	USA
Mederl Caretenders VS of SE FL, LLC	Mederi Caretenders	4 Harvard Cr. Ste 950	West Palm Beach	FL.	33409-1990	USA
Carelenders Visiting Services of Orlando, LLC	Mederi Caretenders	3800 West Eau Galile Blvd, Suite 103	Melbourne	凡	32934-3285	USA
Caretenders Visiting Services of District 6, LLC	Mederi Caretenders	18501 Murdock Cr, Suite 308	Port Charlotte	FL.	33948-1039	USA
Caretenders of Jacksonville, LLC	Apex Health and Rehab Center	6789 Southpoint Pkwy, Suite 200	Jucksonville	FL	32216-8206	USA
Caretenders Visiting Services of Galnesville, LLC	Mederi Carclanders Health & Rehab	8109 NW 27th BMd	Gainesville	FL	32606-8635	USA
SunCrest Outpatient Rehab Services, LLC	SunCrest Rehab Services	9143 Phillips Highway, Suite 170	Jacksonville	FL	32256-1361	USA

Page 5 of 5

CON Projects: #151118-E & #151119-E LHCSA Applications: #2616-L & #2617-L Programmatic Attachment C – Page 1 of 4 Almost Family – Legal Matters

The individuals affiliated with Almost Family, Inc. making this Change of Ownership application have not personally had any convictions, administrative actions or allegations related to malpractice, fraud, breach of fiduciary responsibility, Medicare or Medicaid actions or penalties, civil or criminal actions, convictions as defined in this application. The Directors and Officers of Almost Family are reporting the following legal actions that they were involved with as a result of their position with Almost Family, Inc. over the last 10 years.

I) Senate Finance Committee Investigation

Applies to Directors Yarmuth, Altman, Bing, Goldberg, McClinton, Reed, Wilburn. Applies to Officers Guenthner, Lyles, Case, Fleming, Kaushal, Pedigo, Reibel, Schwartz, Sutton.

An article about home health care reimbursement was published in the Wall Street Journal on April 27, 2010. This article made some general allegations about the home health industry, and eventually led to Almost Family, Inc. and three other public home health companies to receiving notification from the U.S. Senate, Committee on Finance that it had opened an investigation into the home health reimbursement policies, and was requested that Almost Family provide documents in response to the investigation. The company fully complied with the request from the Senate Finance Committee, and ultimately provided over 1.1 million documents to the committee for review over a several month period of time.

The Senate Finance Committee issued a Staff Report <u>Home Health and Medicare</u> <u>Therapy Threshold</u> on October 3, 2011. While generally unfavorable to the industry, the Committee did note that "none of the documents provided to the Committee by Almost Family show that executives ever pushed therapist to target thresholds or pursue more profitable clinical regimens." The company has completed its work in response to this investigation, and no action was taken against the company.

II) U. S. Securities and Exchange Commission Investigation

Applies to Directors Yarmuth, Altman, Bing, Goldberg, McClinton, Reed, Wilburn. Applies to Officers Guenthner, Lyles, Case, Fleming, Kaushal, Pedigo, Reibel, Schwartz, Sutton.

On June 30, 2010, Almost Family received notice from the U.S. Securities and Exchange Commission that it was conducting an investigation (HO-11425) of Almost Family, Inc. and a Subpoena was issued requesting documents submitted to the Senate Finance Committee, along with additional documents. We believe the theory of the investigation was the company's financial statements would have been misstated if the allegations being investigated by the Senate Finance Committee were true.

On November 2, 2012, Almost Family received letters from the U.S. Securities and Exchange Commission notifying the company that "we do not intend to recommend any enforcement action by the Commission. We are providing this information under guidlelines in the final paragraph of Securities Act Release No. 5310."

III) U. S. Securities and Exchange Commission Investigation Applies to Directors Yarmuth, McClinton, Reed, Wilburn, Applies to Officers Guenthner,

On June 30, 2010, Almost Family received notice from the U.S. Securities and Exchange Commission that it was conducting an investigation (HO-11425) of Almost Family, Inc. In addition on October 20, 2011 Directors McClinton, Reed and Wilburn, and on December 15, 2011 Director Yarmuth, and Office Guenthner received subpoena seeking information about their sales of Almost Family, Inc. stock.

On November 2, 2012, the above named Directors and Officers received letters from the U.S. Securities and Exchange Commission notifying them that "we do not intend to recommend any enforcement action by the Commission. We are providing this information under guidlelines in the final paragraph of Securities Act Release No. 5310."

IV) Derivative Lawsuit

Applies to Directors Yarmuth, Altman, Bing, Goldberg, McClinton, Reed, Wilburn.

On July 14, 2010, a derivative lawsuit was filed against Almost Family, Inc. and the Directors and Officers of Almost Family, Inc. by Daniel Himmel in Jefferson Circuit Court Division, Louisville, Kentucky Case Number 10CI004892. This lawsuit was then followed by additional shareholder lawsuits that simply reiterated that there was an article in the Wall Street Journal alleging inappropriate billing and reimbursement practices, and that the company was under investigation by the both Senate Finance Committee and the S.E.C.

The lawsuits in general lacked specific allegations of wrong doing by the company, and the company undertook appropriate actions to defend the each of the above. All of these matters were disclosed in the public filing of Almost Family, Inc. to the United States Securities and Exchange Commission on forms 10Q and 10K as the matters were in process.

On December 15, 2012 the Derivative lawsuit of Daniel Himmel was consolidated with the other lawsuits filed by Jared White, Norman Cohen and Richard Margolis on behalf of Almost Family v. the Board of Directors of Almost Family, with Civil Action 10-CI-004892 being the sole surviving case.

Almost Family, Inc. filed a Motion to Dismiss based on Demand Futility on February 13, 2012. The Court Granted the Company's Motion to Dismiss on October 2, 2012.

On October 30, 2012, the plaintiffs appealed the decision to the Kentucky Court of Appeals, (Case No. 2012-CA-001926-MR) and on March 1, 2013 submitted their brief to the Court. The Company filed its response brief on April 20, 2013.

On July 17, 2013 while the decision was pending with the Kentucky Court of Appeals, shareholder Cohen served a demand letter on the Board. The demand letter alleged the same arguments of the shareholder derivative suits, and requested the Board take action against certain individuals for violating the fiduciary duties. In response to the demand letter, the Board appointed a Special Committee to investigate the allegations, and filed a Motion to Dismiss with the Kentucky Court of Appeals based on the appeal being moot. The Special Committee hired outside legal counsel, and completed an investigation and filed its report on June 3, 2014. After review of the Special Committee report, the parties made a joint Motion to Dismiss the case, and the Kentucky Court of Appeals granted the Motion on September 9, 2014. The case is final and no action was taken against the company or the Directors.

V) Shareholder Derivative Lawsuits

Applies to Directors Yarmuth, Altman, Bing, Goldberg, McClinton, Reed, Wilburn.

United States District Court, Western District of Kentucky,

Richard W. Carey vs. Almost Family, Inc. and the Board of Directors, Case No. 3:11cv00163. While the other shareholder derivative lawsuits were filed in Kentucky State Court, this shareholder elected to file his case in Federal Court. In the lawsuit Almost Family Inc. filed a Motion to Stay the case while other derivative state court lawsuits proceeded in the Kentucky court system. An Order was entered by Judge John Heyburn August 15, 2011 to Stay to case. The lawsuit was Dismissed with Prejudice on November 5, 2014. The case is final and no action was taken against the company or the Directors

VI) Qui Tam Case - Birmingham

Applies to Directors Yarmuth, Altman, Bing, Goldberg, McClinton, Reed, Wilburn. Applies to Officers Guenthner, Lyles, Case, Fleming, Kaushal, Pedigo, Reibel, Schwartz, Sutton.

United States District Court, Northern District of Alabama,

Janice Jordan Broussard and Venice Pruitt Cannon ex. rel. United States of America vs. Almost Family, Inc. Civil Action Number 2:09-cv-01274-AKK

A Qui Tam lawsuit was filed under seal on behalf of the United States by two former employees of Almost Family alleging violations of Medicare billing procedures. The matter was investigated by the FBI, and Almost Family provided documents in response to a subpoena. The government after review of documents decided not to pursue the case, and plaintiffs Broussard and Cannon voluntarily dismissed the case, and it was approved by United States District Judge Abdul K. Kallon on April 6, 2012. Due to the nature of Qui Tam cases, the company has very little information on the exact allegations. The case is final and no action was taken against the company or the Directors or Officers. VII) Qui Tam Case - Tampa

Applies to Directors Yarmuth, Altman, Bing, Goldberg, McClinton, Reed, Wilburn. Applies to Officers Guenthner, Lyles, Case, Fleming, Kaushal, Pedigo, Reibel, Schwartz, Sutton.

United States District Court, Northern District of Alabama,

United States of America ex rel. Marilou Davis vs. Almost Family, Inc. Civil Action Number 2:11-cv-1097-AKK

A Qui Tam lawsuit was filed under seal on behalf of the United States by a former employee of Almost Family from Tampa alleging violations of Medicare billing procedures. The matter was moved to Birmingham, Alabama and was investigated by the FBI in conjunction with Civil Action Number 2:09-cv-01274-AKK. The government after review of documents decided not to pursue the case, and plaintiff Davis voluntarily dismissed the case, and it was approved by United States District Judge Abdul K. Kallon on April 11, 2012. Due to the nature of Qui Tam cases, the company has very little information on the exact allegations. The case is final and no action was taken against the company or the Directors or Officers.

CON Projects: #151118-E & #151119-E LHCSA Applications: #2616-L & #2617-L Programmatic Attachment D – Page 1 of 6 Almost Family – Home Health Care Providers Enforcement Actions

Attachment 2.1 Schedule 2A.2 Enforcement Actions

Almost Family, Inc. Enforecement Actions

Question 5.C

St	Document Type	Provider Name	Case Number	Date Rendered	Legal Entity	Almost Family Entity Since	Fine Amount	Reason for Fine
GA	Notice of Intent	Suncrest Home Health		9/4/2014	SunCrest Home Health of Georgia, Inc.	12/7/2013	\$450	Violations of Licensure Requirements
FL	Defaults and Dismissals	Almost Family	2014009314	10/13/2014	Almost Family PC of Fort Lauderdale, LLC	10/12/2007	\$5,000	Failure to submit quarterly report
FL	Defaults and Dismissals	Almost Family	2012002151	4/30/2012	Almost Family PC of SW FL, LLC	10/12/2007	\$5,000	Failure to ensure background screening
FL	Defaults and Dismissals	Almost Family	2005002972	6/13/2005	Almost Family PC of SW Florida, LLC	1/1/2005	\$950	Late filing of license renewal application
FL	Defaults and Dismissals	Almost Family	2010002106	9/28/2010	Almost Family PC of West Palm, LLC	10/12/2007		Failure to submit quarterly report
FL	Defaults and Dismissals	Almost Family	2005010630	3/9/2006	Caretenders Visiting Services of District 6, LLC	8/6/2003	\$500	Late filing change of ownership
FL	Defaults and Dismissals	Apex Companion Care	2013001010	3/22/2013	Caretenders of Jacksonville, LLC	3/27/2008	\$5,000	Failure to submit quarterly report
FL	Defaults and Dismissals	Apex Home Healthcare	2011004627	7/6/2011	Caretenders of Jacksonville, LLC	3/27/2008	\$5,000	Failure to submit quarterly report
FL	Settlement Agreements	Better @ Home	2010003904	12/13/2010	Caretenders Visiting Services of Hernando County, LLC	12/3/2006	\$5,000	Licensed agency failed to provide any required services during review period.
FL	Defaults and Dismissals	Better @ Home	2014008164	10/13/2014	Caretenders Visiting Services of Ocala, LLC	3/17/2006	\$200	Failure to submit quarterly report

Page 1 of 6

CON Projects: #151118-E & #151119-E LHCSA Applications: #2616-L & #2617-L Programmatic Attachment D – Page 2 of 6 Almost Family – Home Health Care Providers Enforcement Actions

Attachment 2.1 Schedule 2A.2 Enforcement Actions

Almost Family, Inc. Enforecement Actions

Question 5.C

St	Document Type	Provider Name	Case Number	Date Rendered	Legal Entity	Almost Family Entity Since	Fine Amount	Reason for Fine
FL	Defaults and Dismissals	Better @ Home	2008003371	C/08-5/ € CG100/064	Caretenders Visiting Services of Ocala, LLC	3/17/2006	\$500	Late filing of license renewal application
FL	Defaults and Dismissals	Better @ Home	2007001718	4/26/2007	Caretenders Visiting Services of Ocala, LLC	3/17/2006	\$500	Late filing change of ownership
FL	Defaults and Dismissals	Caretenders	2006010018	3/29/2007	Caretenders Visiting Services of Orlando, LLC	10/27/2004	100000000	Failure to contact physician
FL	Defaults and Dismissals	Caretenders	2005001840	6/14/2005	Caretenders Visiting Services of Orlando, LLC	10/27/2004	\$2,500	Late filing change of ownership
FL	Defaults and Dismissals	Caretenders	2007002197	4/12/2007	Mederi Caretenders VS of SE FL, LLC	12/3/2006	\$500	Late filing change of address
FL	Defaults and Dismissals	Caretenders	2007014130	6/6/2008	Mederi Caretenders VS of SW FL, LLC	12/3/2006	\$500	Late filing of license renewal application
FL	Defaults and Dismissals	Caretenders	2007005501	8/20/2007	Mederi Caretenders VS of SW FL, LLC	12/3/2006	\$500	Late filing change of address
FL	Defaults and Dismissals	Caretenders	2005004386	7/5/2005	ProCare Home Health of Broward, Inc.	2/28/1994	\$250	Late filing of license renewal application
FL	Defaults and Dismissals	Caretenders Florida Palliative Home Care	2005005031	8/9/2005	Caretenders Visiting Services of Gainesville, LLC	2/18/2005	\$500	Late filing change of ownership
FL	Defaults and Dismissals	Mederi Caretenders	2009012479	2/4/2010	Caretenders Visiting Services of District 6, LLC	8/6/2003	\$50	Late filing of license renewal application
FL	Defaults and Dismissals	Mederi Caretenders	2009005419	10/6/2009	Caretenders Visiting Services of District 6, LLC	8/6/2003	\$5,000	Failure to submit quarterly report

Page 2 of 6

CON Projects: #151118-E & #151119-E LHCSA Applications: #2616-L & #2617-L Programmatic Attachment D – Page 3 of 6 Almost Family – Home Health Care Providers Enforcement Actions

Attachment 2.1 Schedule 2A.2 Enforcement Actions

Almost Family, Inc.

Enforecement Actions

Question 5.C

St	Document Type	Provider Name	Case Number	Date Rendered	Legal Entity	Almost Family Entity Since	Fine Amount	Reason for Fine
FL	Defaults and Dismissals	Mederi Caretenders	2008014097	1/28/2009	Caretenders Visiting Services of District 6, LLC	8/6/2003	\$200	Late filing of license renewal application
FL	Defaults and Dismissals	Mederi Caretenders	2010001783	6/8/2010	Caretenders Visiting Services of District 7, LLC	8/6/2003	\$300	Late filing of license renewal application
FL	Defaults and Dismissals	Mederi Caretenders	2007013214	3/31/2008	Caretenders Visiting Services of District 7, LLC	8/6/2003		Late filing of license renewal application
FL	Defaults and Dismissals	Mederi Caretenders	2014008150	10/10/2014	Caretenders Visiting Services of Gainesville, LLC	2/18/2005	\$600	Failure to submit quarterly report
FL	Defaults and Dismissals	Mederi Caretenders	2013008474	10/15/2013	Caretenders Visiting Services of Gainesville, LLC	2/18/2005	\$3,400	Failure to submit quarterly report
FL	Defaults and Dismissals	Mederi Caretenders	2010001691	3/30/2010	Caretenders Visiting Services of Gainesville, LLC	2/18/2005	\$5,000	Failure to submit quarterly report
FL	Defaults and Dismissals	Mederi Caretenders	2010001691	3/30/2010	Caretenders Visiting Services of Gainesville, LLC	2/18/2005	\$5,000	Failure to submit quarterly report.
FL	Defaults and Dismissals	Mederi Caretenders	2014004810	7/3/2014	Caretenders Visiting Services of Hernando County, LLC	12/3/2006	\$1,400	Failure to submit quarterly report
FL	Defaults and Dismissals	Mederi Caretenders	201.0001699	3/10/2010	Caretenders Visiting Services of Hernando County, LLC	10/26/2006	\$5,000	Failure to submit quarterly report
FL	Defaults and Dismissals	Mederi Caretenders	2010001696	3/10/2010	Caretenders Visiting Services of Hernando County, LLC	12/3/2006		Failure to submit quarterly report
FL	Defaults and Dismissals	Mederi Caretenders	2009011054	1/8/2010	Caretenders Visiting Services of Hernando County, LLC	12/3/2006	\$5,000	Failure to submit emergency management plan

Page 3 of 6

CON Projects: #151118-E & #151119-E LHCSA Applications: #2616-L & #2617-L Programmatic Attachment D – Page 4 of 6 Almost Family – Home Health Care Providers Enforcement Actions

Attachment 2.1 Schedule 2A.2 Enforcement Actions

Almost Family, Inc. Enforecement Actions

Question 5.C

St	Document Type	Provider Name	Case Number	Date Rendered	Legal Entity	Almost Family Entity Since	Fine Amount	Reason for Fine
FL	Settlement Agreements	Mederi Caretenders	2009002454	8/27/2009	Caretenders Visiting Services of Hernando County, LLC	12/3/2006	\$5,000	Failure to submit quarterly report
FL	Defaults and Dismissals	Mederi Caretenders	2008004028	6/4/2008	Caretenders Visiting Services of Hernando County, LLC	12/3/2006	\$500	Late filing of license renewal application
FL	Settlement Agreements	Mederi Caretenders	2010001694	8/20/2010	Caretenders Visiting Services of Orlando, LLC	10/27/2004	\$5,000	Failure to submit quarterly report
FL	Defaults and Dismissals	Mederi Caretenders	2010003184	6/8/2010	Caretenders Visiting Services of Orlando, LLC	10/27/2004	\$500	Late filing of license renewal application
FL	Defaults and Dismissals	Mederi Caretenders	2008014421	2/25/2009	Caretenders Visiting Services of Orlando, LLC	10/27/2004	\$300	Late filing of license renewal application
FL	Defaults and Dismissals	Mederi Caretenders	2008000405	6/6/2008	Caretenders Visiting Services of Orlando, LLC	10/27/2004	\$500	Late filing change of address
FL	Defaults and Dismissals	Mederi Caretenders	2007013227	3/31/2008	Caretenders Visiting Services of Orlando, LLC	10/27/2004	\$500	Late filing of license renewal application
FL	Defaults and Dismissals	Mederi Caretenders	2011001114	3/11/2011	Caretenders Visiting Services of Pinellas County, LLC	12/3/2006	\$5,000	Failure to submit quarterly report
FL	Defaults and Dismissals	Mederi Caretenders	2013008555	12/4/2013	Mederi Caretenders VS of Broward, LLC	12/3/2006	\$2,000	Failure to submit quarterly report
FL	Defaults and Dismissals	Mederi Caretenders	2010011867	1/14/2011	Mederi Caretenders VS of Broward, LLC	12/3/2006	\$300	Late filing of license renewal application

Page 4 of 6

CON Projects: #151118-E & #151119-E LHCSA Applications: #2616-L & #2617-L Programmatic Attachment D – Page 5 of 6 Almost Family – Home Health Care Providers Enforcement Actions

Attachment 2.1 Schedule 2A.2 Enforcement Actions

Almost Family, Inc. Enforecement Actions

Question 5.C

St	Document Type	Provider Name	Case Number	Date Rendered	Legal Entity	Almost Family Entity Since	Fine Amount	Reason for Fine
FL	Defaults and Dismissals	Mederi Caretenders	2010011550	1/14/2011	Mederi Caretenders VS of Broward, LLC	12/3/2006		Late filing of license renewal application
FL	Defaults and Dismissals	Mederi Caretenders	2010011556	12/14/2010	Mederi Caretenders VS of Broward, LLC	12/3/2006	N10	Late filing of license renewal application
FL	Defaults and Dismissals	Mederi Caretenders	2010011557	12/14/2010	Mederi Caretenders VS of Broward, LLC	12/3/2006		Late filing of license renewal application
FL	Settlement Agreements	Mederi Caretenders	2009002455	7/2/2009	Mederi Caretenders VS of SE FL, LLC	12/3/2006		Failure to submit quarterly report
FL	Defaults and Dismissals	Mederi Caretenders	2011001111	2/23/2011	Mederi Caretenders VS of SW FL, LLC	12/3/2006		Failure to submit quarterly report
FL	Defaults and Dismissals	Mederi Caretenders	2010007550	11/2/2010	Mederi Caretenders VS of SW FL, LLC	12/3/2006	\$3,000	Failure to submit quarterly report
FL	Defaults and Dismissals	Mederi Caretenders	2009005420	10/7/2009	Mederi Caretenders VS of SW FL, LLC	12/3/2006	\$5,000	Failure to submit quarterly report
FL	Defaults and Dismissals	Mederi Caretenders	2009002773	6/1/2009	Mederi Caretenders VS of SW FL, LLC	12/3/2006	\$5,000	Failure to submit quarterly report
FL	Defaults and Dismissals	Mederi Caretenders	2008000542	6/6/2008	Mederi Caretenders VS of SW FL, LLC	12/3/2006	\$500	Late filing of license renewal application
FL	Defaults and Dismissals	Mederi Caretenders	2007014370	2/8/2008	Mederi Caretenders VS of SW FL, LLC	12/3/2006	\$500	Late filing of license renewal application
FL	Defaults and Dismissals	Mederi Caretenders	2007004642	6/19/2007	Mederi Caretenders VS of SW FL, LLC	12/3/2006	\$500	Late filing change of address

Page 5 of 6

CON Projects: #151118-E & #151119-E LHCSA Applications: #2616-L & #2617-L Programmatic Attachment D – Page 6 of 6 Almost Family – Home Health Care Providers Enforcement Actions

Attachment 2.1 Schedule 2A.2 Enforcement Actions

Almost Family, Inc. Enforecement Actions

Question 5.C

St	Document Type	Provider Name	Case Number	Date Rendered	Legal Entity	Almost Family Entity Since	Fine Amount	Reason for Fine
FL	Defaults and Dismissals	Mederi Caretenders	2008001217	6/6/2008	Mederi Cartenders VS of SE FL, LLC	12/3/2006	\$500	Late filing of license renewal application
FL	Settlement Agreements	Mederi Caretenders Health and Rehab	2014007165	10/6/2014	Caretenders Visiting Services of Gainesville, LLC	2/18/2005		Failure to furnish proof of financial ability to operate
FL	Defaults and Dismissals	Quality Of Life Home Care Services	2006003554	10 10	Caretenders Visiting Services of Hernando County, LLC	12/3/2006		Late filing change of address
FL	Defaults and Dismissals	Quality Of Life Home Care Services	2010002254	6/15/2010	Mederi Caretenders VS of Tampa, LLC	12/3/2006	\$5,000	Failure to submit quarterly report
FL	Defaults and Dismissals	Quality Of Life Home Care Services	2010002254	6/15/2010	Mederi Caretenders VS of Tampa, LLC	12/3/2006	\$5,000	Failure to submit quarterly report.
FL	Defaults and Dismissals	Quality Of Life Home Care Services	2010000790	3/22/2010	Mederi Caretenders VS of Tampa, LLC	12/3/2006	\$500	Late filing of license renewal application
FL	Settlement Agreements	Suncrest Omni	2014008363	10/29/2014	OMNI Home Health - Hernando, LLC	12/7/2013	\$500	Failure to submit quarterly report
FL	Defaults and Dismissals	Suncrest Omni	2014005135	7/7/2014	OMNI Home Health District 2, LLC	12/7/2013	\$500	Late filing change of address

Page 6 of 6