

New York State
Department
of Health (NYSDOH)

Infant Safe Sleep Toolkit

health.ny.gov/safesleep www.nyspqc.org

Release date September 2020





Table of Contents

1. Introduction • GO TO SECTION 1	3
2. Educational Presentations ▶ GO TO SECTION 2	21
3. Quality Improvement ▶ GO TO SECTION 3	81
4. NYSDOH Infant Safe Sleep Materials ▶ GO TO SECTION 4	103
5. Infant Safe Sleep in the Birthing Hospital▶ GO TO SECTION 5	151
6. Infant Safe Sleep in the Community ▶ GO TO SECTION 6	431
7. Data Collection Tools • GO TO SECTION 7	485
8. References ▶ GO TO SECTION 8	521
9. Web Links ▶ GO TO SECTION 9	528
10. Success Stories & Lessons Learned ▶ GO TO SECTION 10	538







1 Introduction







Contents Click on titles/page numbers to go to directly to each section

i. Letter of Introduction	5
a. Toolkit Overview	6
i. Definitions	8
b. Background	9
c. NYSDOH Infant Safe Sleep Projects	12
i. Past Initiatives	12
ii. Current Initiatives	15
d. NYS Infant Safe Sleep Month	17
e. Acknowledgments	18





Letter of Introduction



Department of Health

ANDREW M. CUOMO Governor HOWARD A. ZUCKER, M.D., J.D.

LISA J. PINO, M.A., J.D. Executive Deputy Commissioner

August 22, 2019

Dear Colleague:

Each year in the United States, there are more than 3,500 sleep-related infant deaths. Many of these deaths are preventable. To reduce the occurrence of sleep-related deaths in infants, the New York State Department of Health (NYSDOH) is pleased to present the **NYSDOH Infant Safe Sleep Toolkit** to assist with: improving infant safe sleep practices among birthing hospitals and community-based organizations; educating health care teams, families and caregivers; and reducing the occurrence of sleep-related infant deaths in New York State (NYS).

The NYSDOH Infant Safe Sleep Toolkit allows users to learn from participants in the NYSDOH hospital and community-based safe sleep projects by sharing relevant educational presentations from national and NYS safe sleep experts, organizational safe sleep policies, caregiver and professional education materials, data and quality improvement tools, success stories and lessons learned from project participants, web links, social media tools, and references. This toolkit is being distributed electronically to all NYS birthing hospitals and home visiting programs. It is also available on the New York State Perinatal Quality Collaborative (NYSPQC) website (www.nyspqc.org) and the NYSDOH Safe Sleep for Baby website (www.health.ny.qov/safesleep). We hope that by sharing these tools and resources, we can accelerate efforts to promote and model consistent infant safe sleep practices for families and caregivers across NYS to reduce sleep-related deaths.

Addressing factors that lead to infant mortality is central to the NYSDOH's maternal and child health initiatives. NYS is working on the forefront of national efforts to reduce sudden unexpected infant death (SUID) and racial disparities as part of the Health Resources and Services Administration Maternal and Child Health Bureau-supported Safe Sleep Collaborative Improvement and Innovation Network to Reduce Infant Mortality (IM CoIIN) led by the National Institute for Children's Health Quality (NICHQ). Previously, the NYSDOH Division of Family Health, with support from the Centers for Disease Control and Prevention and NICHQ, facilitated an infant safe sleep project working with birthing hospitals across NYS (the NYSPQC Hospital-based Safe Sleep Project www.albany.edu/sph/cphce/neo_public/safe_sleep.shtml) and a safe sleep pilot project for community-based organizations. The NYSDOH also supports NYS hospitals implementing safety bundles to improve safe sleep and breastfeeding through the National Action Partnership to Promote Safe Sleep Improvement and Innovation Network (NAPPSS-IIN).

If you have questions about this toolkit or would like to contact facilities referenced herein, contact the Division of Family Health, at (518) 473-9883 or by email at <a href="https://www.nyspec.com/nstart/nstar

Marilyn A. Kacica, MD

Marilyn A. Kacica, M.D., M.P.H.

Medical Director

Division of Family Health

New York State Department of Health

Empire State Plaza, Corning Tower, Albany, NY 12237 | health.ny.gov





Toolkit Overview

The New York State Department of Health (NYSDOH) is pleased to present the NYSDOH Infant Safe Sleep Toolkit. The materials in the toolkit focus on improving infant safe sleep practices to reduce infant mortality and are intended for public health and health care professionals working across the perinatal continuum of care. The toolkit allows users to learn from NYS' infant safe sleep initiatives to date, as well as from participants in the NYSDOH hospital and community-based safe sleep projects.

Perinatal Continuum of Care High Level Flow Map



The diagram above shows the major components of the continuum of care from the time a woman receives prenatal care through the time she and her infant are discharged into the care of pediatrics and the community (Adapted from the National Action Partnership to Promote Safe Sleep Improvement and Innovation Network). Along the continuum of care there are countless opportunities to engage parents and caregivers in critical conversations about infant safe sleep and for professionals to model safe sleep practices. The NYSDOH Safe Sleep Toolkit provides material for prenatal care providers, hospital staff, pediatric providers and community-based organization staff.

Examples of toolkit materials across the continuum of care:

PRENATAL – caregiver education materials, infant safe sleep resources (see section 4).

HOSPITAL ADMISSION – hospital staff education materials (see section 5).

LABOR & DELIVERY - hospital safe sleep presentations and policies (see section 5).

MOTHER BABY UNIT – rooming-in and safe sleep patient room signs and crib cards (see section 5).

HOSPITAL DISCHARGE – caregiver education materials and infant safety commitment forms (see section 5).

PEDIATRICS – caregiver education materials and tips for modeling infant safe sleep images in media (see section 6).

COMMUNITY-BASED SUPPORT – Cribs for Kids® Program Registration Form and sample infant safe sleep policies for organizations (see section 6).





Toolkit Overview

The toolkit contains the following sections:

- 1. Introduction
- 2. Educational Presentations
- 3. Quality Improvement Tools
- 4. NYSDOH Infant Safe Sleep Materials
- 5. Hospital-based Safe Sleep Resources: New York State Perinatal Quality Collaborative (NYSPQC) Safe Sleep Project relevant presentations and resources created by participating hospitals including policies, protocols, infant safe sleep materials, and provider and patient education tools.
- 6. Community-based Safe Sleep Resources: NYS Safe Sleep Collaborative Improvement & Innovation Network to Reduce Infant Mortality (IM CollN) Safe Sleep Projects relevant presentations and resources created by participating community-based organizations including policies, protocols, infant safe sleep materials, and provider and patient education tools.
- 7. Data Tools
- 8. References
- 9. Web Links and Media
- 10. Success Stories & Lessons Learned

This toolkit is being distributed electronically to all NYS birthing hospitals and home visiting programs, and is also available on the NYSPQC website, www.nyspqc.org, and the NYSDOH Safe Sleep for Baby website, health.ny.gov/safesleep.

FROM HOSPITALS & COMMUNITY-BASED ORGANIZATIONS

Blue starred boxes throughout this toolkit feature reflections from NYS birthing hospitals' and community-based organizations' (CBO) journeys to improve infant safe sleep. The information is provided by hospitals and CBOs that have participated in the following NYSDOH infant safe sleep improvement projects:

- · NYSPQC Safe Sleep Project;
- · NYS Safe Sleep IM CollN; and
- National Action Partnership to Promote Safe Sleep Improvement and Innovation Network (NAPPSS-IIN).

A complete inventory of hospital and CBO successes and lessons learned are included in **section 10**. Also look for these blue starred boxes interspersed throughout the toolkit to showcase relevant examples of successes and lessons learned.





Definitions

The terms in this section will be used throughout the toolkit. These are the definitions provided by the National Institute of Child Health and Human Development.

Infant mortality: Infant mortality is the death of an infant before his or her first birthday. The infant mortality rate is the number of infant deaths for every 1,000 live births.

Sudden Unexpected Infant Death (SUID): The death of an infant younger than one-year of age that occurs suddenly and unexpectedly. After a full investigation, these deaths may be diagnosed as any of the following causes listed below.

- Suffocation: When no air reaches a baby's lungs, usually caused by a block in the airway.
- Entrapment: When a baby gets trapped between two objects, such as a mattress and wall, and can't breathe.
- **Infection:** When a baby has a cold or other infection caused by a virus or bacteria that makes breathing difficult.
- Ingestion: When a baby takes something into the mouth that blocks the airway or causes choking.
- **Metabolic diseases:** Conditions related to how the body functions that can lead to problems with breathing.
- · Cardiac arrhythmias: When a baby's heart beats too fast or too slow and affects breathing.
- Trauma (accidental or non-accidental): When a baby experiences an injury.
- Sudden Infant Death Syndrome (SIDS): One type of SUID, SIDS is the sudden death of an infant younger than one-year of age that cannot be explained even after a full investigation that includes a complete autopsy, examination of the death scene, and review of the clinical history.

In some cases, the evidence is not clear or not enough information is available, so the death is considered to be of undetermined cause.

Co-sleeping: A sleep arrangement in which an infant sleeps in close proximity to another person (on the same surface or different surfaces) so as to be able to see, hear, and/or touch each other. Co-sleeping arrangements can include room sharing or bed sharing. The terms "bed sharing" and "co-sleeping" are often used interchangeably, but they have different meanings.

Room Sharing: A sleep arrangement in which an infant sleeps in the **same room** as parents or other adults, but on a separate sleep surface, such as a crib, bassinet, or play yard. The American Academy of Pediatrics (AAP) recommends that the infant's sleep surface be close to the parents' bed to aid in feeding, comforting, and monitoring of the infant. Room sharing is known to reduce the risk of SIDS and other sleep-related causes of infant death.

Bed Sharing: A sleep arrangement in which an infant sleeps on the **same surface**, such as a bed, couch, or chair, with another person. Sleeping with a baby in an adult bed increases the risk of suffocation and other sleep-related causes of infant death.

The above content is provided by the National Institute of Child Health and Human Development. Safe Sleep Basics. Common SIDS and SUID Terms and Definitions.

Available from: https://safetosleep.nichd.nih.gov/safesleepbasics/SIDS/Common.





Background

Rationale

Deaths from Sudden Infant Death Syndrome (SIDS) have declined dramatically since 1992, when the American Academy of Pediatrics (AAP) recommended that all babies be placed on their backs to sleep. Sleep-related deaths from other causes, however, including suffocation, entrapment and asphyxia, have increased. In 2016, the AAP expanded its guidelines on safe sleep for babies (see Summary of 2016 AAP Recommendations below) with additional information for parents on creating a safe environment for their babies to sleep.¹ Unsafe sleep, however, remains the leading preventable cause of death for healthy infants.² There are many efforts across NYS to reduce infant sleep-related deaths by supporting caregivers and providers, and improving safe sleep practices across the perinatal continuum of care.

Summary of 2016 AAP Recommendations for a Safe Infant Sleeping Environment to Reduce the Risk of SIDS and Other Sleep-Related Infant Deaths

- 1. Back to sleep for every sleep.
- 2. Use a firm sleep surface.
- 3. Breastfeeding is recommended.
- 4. Room share, don't bed share. Infants sleep in the parents' room on a separate surface designed for infants, ideally for the first year of life, but at least for the first six months.
- 5. Keep soft objects and loose bedding away from the infant's sleep area.
- 6. Consider offering a pacifier at nap time and bedtime once breastfeeding is established.
- 7. Avoid smoke exposure during pregnancy and after birth.
- 8. Avoid alcohol and illicit drug use during pregnancy and after birth.
- 9. Avoid overheating and head covering in infants.
- 10. Pregnant women should obtain regular prenatal care.
- 11. Infants should be immunized in accordance with recommendations of the American Academy of Pediatrics (AAP) and Centers for Disease Control and Prevention (CDC).

- 12. Avoid the use of commercial devices that are inconsistent with safe sleep recommendations.
- 13. Do not use home cardiorespiratory monitors as a strategy to reduce the risk of SIDS.
- 14. Supervised, awake tummy time is recommended.
- 15. There is no evidence to recommend swaddling as a strategy to reduce the risk of SIDS.
- 16. Health care professionals, staff in newborn nurseries and NICUs, and child care providers should endorse and model the SIDS risk-reduction recommendations from birth.
- 17. Media and manufacturers should follow safe sleep guidelines in their messaging and advertising.
- 18. Continue the Safe to Sleep® campaign, focusing on ways to reduce the risk of all sleep-related infant deaths, including SIDS, suffocation, and other unintentional deaths. Pediatricians and other primary care providers should actively participate in this campaign: https://safetosleep.nichd.nih.gov/.
- 19. Continue research and surveillance on the risk factors, causes and pathophysiologic mechanisms of SIDS and other sleep-related infant deaths, with the goal of eliminating these deaths altogether.

Source: AAP Task Force on Sudden Infant Death Syndrome. SIDS and Other Sleep-Related Infant Deaths: Updated 2016 Recommendations for a Safe Infant Sleeping Environment. Pediatrics. 2016;138(5):e20162938.

CDC. QuickStats: Infant Mortality Rates for 10 Leading Causes of Infant Death-United States, 2005. MMWR Weekly. 56(42);1115. Accessed from: https://www.cdc.gov/mmwr/preview/mmwrhtml/mm5642a8.htm.





Moon RY and AAP TASK FORCE ON SUDDEN INFANT DEATH SYNDROME. SIDS and Other Sleep-Related Infant Deaths: Evidence Base for 2016 Updated Recommendations for a Safe Infant Sleeping Environment. Pediatrics. 2016;138(5): e20162940.
 CDC. QuickStats: Infant Mortality Rates for 10 Leading Causes of Infant Death-United States, 2005. MMWR Weekly. 56(42);1115.

Background

How many infant sleep-related deaths occur in NYS?

In 2016 in NYS, over 1,000 infants under one-year of age died (infant mortality rate) of 4.5 per 1,000 live births).³ Many of these deaths are attributed to congenital abnormalities and birth defects, multiple births, prematurity and low birth weight, infections and diseases. Sleep-related infant deaths are referred to as sudden unexpected infant deaths (SUID) and are attributed to either unsafe sleep practices, Sudden Infant Death Syndrome (SIDS), or unknown (for more information, refer to Definitions). About 90 babies die each year in NYS from sleep-related causes; this is the equivalent of more than four kindergarten classrooms of children.

What is the NYSDOH doing to reduce infant mortality and promote safe sleep in NYS?

Addressing factors that lead to infant mortality is central to NYS maternal and child health initiatives. The NYS Title V Maternal and Child Health Services Block Grant (NYS Title V MCH Program) is leading statewide efforts with key stakeholders, agencies, partners and providers to reduce infant deaths and decrease economic and racial/ethnic disparities in infant mortality rates across NYS. Through a variety of focused and collective evidence-based interventions, the NYS Title V MCH Program is improving the ability of new parents to raise healthy infants by improving safe sleep practices. The NYSDOH leads efforts to improve safe sleep practices through the following strategies:

> Promotion of the ABCs of safe sleep campaign. In partnership with the NYS Office of Children and Family Services (OCFS), NYSDOH developed caregiver education materials highlighting the ABCs of Safe Sleep – Baby should sleep Alone, on their Back, in a safe Crib right from the start. In 2019, the NYSDOH updated the messaging to include: Baby should sleep in a smoke-free home. NYSDOH shared the campaign materials across the state in public locations and distributed materials to all NYS birthing hospitals. These safe sleep materials include a brochure available in thirteen languages, mirror clings, magnets, posters in English and Spanish, crib cards, and a one-minute video in English and Spanish available on the NYSDOH YouTube channel. The campaign materials are free and available to download or order from www.health.ny.gov/safesleep.



For more information about NYSDOH safe sleep materials, see section 3.

> Participation in the national Collaborative Improvement and Innovation Network (CollN) to reduce infant mortality. Since 2015, the NYSDOH has led NYS participation in two phases of the Health Resources and Services Administration (HRSA) supported Infant Mortality CollN, led by the National Institute for Children's Health Quality (NICHQ), and selected safe sleep as the priority strategy for NYS IM CollN. All IM CollN participants share the common agenda of ensuring every child reaches his/her first birthday and beyond. As part of the NYS IM CollN, the NYSDOH has engaged hospitals and community-based organizations across the state in safe sleep projects.

³ New York State Community Health Indicator Reports. Mortality rate per 1,000 live births – Infants (<1year), 2014-2016. Available from: https://webbi1.health.ny.gov/SASStoredProcess/guest?_program=/EBI/PHIG/apps/chir_dashboard/chir_dashboard&p=it&ind_id=lb27.





Background

More about NICHQ and NYS Safe Sleep IM CollN Safe Sleep Projects. The Safe Sleep IM CollN is led by NICHQ. In their role, NICHQ leads NYS and other state teams in their efforts to improve birth outcomes by employing their combined expertise in infant mortality reduction and technical support in testing evidence-based strategies using quality improvement methodology. In 2017, NYS was awarded funding from NICHQ for the Safe Sleep CollN to reduce infant mortality. This initiative builds on the work of the first phase of the NICHQ-led Infant Mortality CollN.



For more information about community-based safe sleep, see section 6.

- > Providing infant safe sleep resources to hospitals and community-based organizations throughout the state to help families establish a safe sleep environment. Hospitals and organizations participating in the NYSDOH safe sleep projects received resources including wearable blankets, Sleeping Safely Starter Kits (each kit contains a portable play yard, fitted crib sheet, wearable blanket and infant safe sleep literature), and Sleep Baby Safe and Snug board books from the Charlie's Kids Foundation. To learn more about Charlie's Kids Foundation and the book, visit https://www.charlieskids.org.
- > Co-hosting educational presentations for public health and health care professionals to raise awareness of the public health impact of sleep-related infant deaths in NYS and promote infant safe sleep practices.

To view these educational presentations, see section 2 of the toolkit.

- > Leading the NYSDOH infant safe sleep initiatives including:
 - New York State Perinatal Quality Collaborative (NYSPQC) Safe Sleep Project, an initiative
 which engaged 82 NYS birthing facilities to promote safe infant sleep practices during the
 birth hospitalization. Participating hospital teams focused on modeling safe sleep,
 establishing hospital safe sleep policies and improving the delivery of safe sleep education
 to providers and caregivers.

For more information, see section 5.

NYS Safe Sleep IM CollN Safe Sleep Projects, initiatives which have engaged nine community-based organizations from across the state to deliver safe sleep education in homes and public spaces around the state.

For more information, see section 6.

 NYS hospitals participating in the National Action Partnership to Promote Safe Sleep and Breastfeeding Improvement and Innovation Network (NAPPSS-IIN) an initiative to make infant safe sleep and breastfeeding the national norm by aligning stakeholders to test safety bundles in multiple care settings to improve the likelihood that infant caregivers and families receive consistent, evidence-based instruction about safe sleep and breastfeeding.

For more information, see section 5.







NYS is working at the forefront of national efforts to reduce SUID rates and racial disparities in infant sleep-related deaths as part of the NYS Title V MCH Program. The NYSDOH Division of Family Health (DFH) leads NYS participation in the IM CollN alongside other state teams. As part of the IM CollN initiative in 2015, and with support from NICHQ, the NYSDOH DFH launched a safe sleep project working with hospitals across NYS (the NYSPQC Hospital-based Safe Sleep Project) and a safe sleep pilot project for community-based organizations (the Community-based Safe Sleep Project). The outcomes of the hospital-based and community-based safe sleep projects that ended in 2017 have been far-reaching, and the NYSDOH continues to lead the NYS Safe Sleep IM CollN initiative with a focus on community-based organizations.



NYSPQC Safe Sleep Project (2015-2017)

Since September 2010, the NYSDOH has collaborated with its Regional Perinatal Centers (RPCs), RPC affiliate birthing hospitals and NICHQ to improve and ensure the quality of obstetrical and neonatal care related to preterm births through the NYSPQC. The NYSPQC aims to provide the best, safest and most equitable care for women and infants in NYS by collaborating with birthing hospitals, perinatal care providers and other key stakeholders to prevent and minimize harm through the translation of evidence-based guidelines to clinical practice.

The NYSPQC Safe Sleep Project kicked off in September 2015. The goal of the project was to reduce infant sleep related deaths in NYS by improving safe infant sleep practices through:

- > Implementation of policies to support/facilitate safe sleep practices;
- > Education of health care professionals so they have the knowledge to actively endorse and model safe sleep practices;
- > Education of infant caregivers so they have the knowledge, skills and self-efficacy to practice safe sleep for every sleep; and
- > Collaboration across hospital teams to share and learn.

The NYSPQC recruited birthing hospitals at all levels to participate, from those that provide basic care and do not have neonatal intensive care units, to RPCs that provide care to the most critically ill women and newborns. Between September 2015, and July 2017, a total of 82 hospitals participated in the initiative, including:

- > 17 RPCs;
- > 29 Level III birthing hospitals;
- > 15 Level II birthing hospitals; and
- > 21 Level I birthing hospitals.







The NYSPQC Safe Sleep Project adapted the Institute for Healthcare Improvement model for Idealized Perinatal Care and Breakthrough Series Methodology as a framework to guide improvement. The project included: three in-person Learning Sessions; 12 Coaching Call webinars; clinical, quality improvement and technical support from faculty and clinical advisors; and monthly data collection with near real-time analysis and feedback to inform improvement efforts. Participating hospitals tested and implemented changes to achieve the following aims:

- > Document safe sleep education for > 97% of caregivers prior to discharge from the birth hospitalization;
- > Improve the percentage of infants placed to sleep in a safe sleep environment during the birth hospitalization; and
- > Improve the percentage of caregivers reporting that they understand safe sleep educational messages prior to discharge from the birth hospitalization.

Project Measures

The NYSPQC Safe Sleep Project evaluated key performance measures, including: percent of medical records with documentation of safe sleep education; percent of infants, sleeping or awake-and-unattended in crib, in a safe sleep environment (positioned supine, in safe clothing, with head of crib flat and crib free of objects); percent of caregivers who reported they received information on how to put their baby to sleep safely; and percent of caregivers who indicated they understand safe sleep practices (infant should be alone, on his/her back, in crib, without items in a safe crib). Refer to the Data Tools section of the toolkit for more information about project measures.

As a means of assessing ongoing improvement and sustainment of in hospital infant safe sleep practices, the NYSPQC continued to collect data for one project measure beyond the project period: the percent of infants, sleeping or awake-and-unattended in crib, in a safe sleep environment. There were 67 NYS birthing hospitals that continued to submit data while the project was in sustain mode.

Project Results

Hospital submitted data showed continuous improvement throughout the project period. From September 2015, to July 2017, project participants reported:

- > An 8% increase in participating hospitals' medical records indicating safe sleep education occurred during the birth hospitalization (90% to 98%);
- > A 38% increase in the percent of infants, sleeping or awake-and-unattended in a crib, in a safe sleep environment during the birth hospitalization (66% to 91%);
- > A 24% increase in the percent of primary caregivers indicating they understand safe sleep practices (72% to 88%); and
- > Nearly all caregivers indicated they plan to practice safe sleep at home.





NYS Safe Sleep IM CollN Project Phase 1 (2015-2017)

For the first phase of the NYSDOH's community-based safe sleep project, under the NYS Safe Sleep IM CollN initiative, the Title V MCH Program engaged a total of seven community-based organizations (CBOs) from across NYS. The CBOs served high-need areas, providing home visiting services to new parents. These CBOs are contracted to fulfill several educational requirements during in-home visits, including the consistent messaging of the AAP's ABCs of Safe Sleep. For the NYS Safe Sleep IM CollN, the CBOs conducted surveys with postpartum mothers to assess the effectiveness of safe sleep education on caregivers' safe sleep practices in the home setting.

The NYS Safe Sleep IM CoIIN also utilized the Model for Improvement to guide its work. The CBOs participating in the initiative tested and implemented changes to achieve their aims. The project included monthly to bimonthly Coaching Call webinars, quality improvement and technical support from faculty and clinical advisors, and monthly CBO data collection with NYS Safe Sleep IM CoIIN analysis and feedback to inform improvement efforts.

The initial community-based safe sleep project took place from September 2015 through July 2017. The project aims were to:

- > Decrease sleep-related SUID mortality rate by 10% from 40 per 100,000 live births in 2012, to 36 per 100,000 births in 2016;
- > Reduce relative disparities in sleep-related SUID deaths between non-Hispanic Blacks and non-Hispanic White infants by decreasing the rate ratio by 10% from 2.1 in 2012, to 1.9 in 2016; and
- > Increase the proportion of infants placed on their backs for sleep by 10% from 70% in 2011, to 77% in 2016.

Project Measures

The NYS Safe Sleep IM CoIIN evaluated key safe sleep measures developed by the national IM CoIIN. Measurements were used to determine if the education was effective at altering parent/caregiver behavior, moving the teams towards their desired aims. The three key safe sleep measures for IM CoIIN included: percentage of infants sleeping on back; percentage of infants sleeping alone – always; percentage of infants sleeping in a crib.

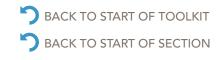
Project Results

At the end of the first phase of the community-based safe sleep project period in 2017, project participants reported sustained shift throughout the project for the following measures:

- > Infant sleeping alone in his/her own crib;
- > Mothers remember being told to place infants on their backs for sleep; and
- > Mothers remember being told to room share.









NYS Safe Sleep IM CollN Phase 2 (2018-2020)

The NYSDOH continues to participate in the second round of the national Safe Sleep IM CollN, with a focus on community-based organizations, particularly Health Start and Maternal and Infant Community Health Collaboratives (MICHCs), and reducing disparities in infant mortality through the promotion of infant safe sleep. NYS is working on this national project in partnership with several other states, under the leadership of NICHQ. The second phase of the NYS Safe Sleep IM CollN built off the first phase of the community-based safe sleep project and, like previous safe sleep projects, uses the Model for Improvement. The project included monthly to bimonthly Coaching Call webinars, quality improvement and technical support from faculty and clinical advisors, and monthly CBO data collection with NYS Safe Sleep IM CollN analysis and feedback to inform improvement efforts.

Since October 2018, a total of six community-based organizations are participating in the project from across the state: Bronx, Staten Island, Queens, Manhattan, Syracuse, and Binghamton. Each participating pilot organization has received safe sleep resources including Sleeping Safely Starter Kits (which each included a portable play yard, fitted crib sheet, wearable blanket and infant safe sleep literature). The NYSDOH also sent pilot organizations and all NYS home visiting programs sleep sacks and Sleep Baby Safe and Snug board books.

The central goals of the NYS Safe Sleep IM CoIIN include: implementing policies to support/facilitate safe sleep practices; educating health care professionals so they understand, actively endorse and model safe sleep practices; providing infant caregivers with education and opportunities so they have the knowledge, skills and self-efficacy to practice safe sleep for every sleep; and collaborating across teams to share and learn.

By 2020, the NYS Safe Sleep CollN aims to:

- > Decrease SUID rates by ≥10% in NYS by increasing adoption of the ABCs of safe sleep (alone, on back, in crib); and
- > Reduce racial disparities in infant safe sleep practices by ≥5%.

Project Measures

The project evaluates key performance measures, including: percent of infants laid down to sleep alone; percent of infants laid down to sleep on their back; and percent of infants laid down to sleep in a crib.







National Action Partnership to Promote Safe Sleep Improvement and Innovation Network (NAPPSS-IIN) (2017-2022)

NAPPSS-IIN is an initiative to make infant safe sleep and breastfeeding the national norm by aligning stakeholders to test safety bundles in multiple care settings to improve the likelihood that infant caregivers and families receive consistent, evidence-based instruction about safe sleep and breastfeeding. This project is led by NICHQ and funded by the Health Resources and Services Administration Maternal and Child Health Bureau. In 2017, the project started with five pilot hospitals in five states, including NYS. In 2019, the initiative expanded to include additional hospitals, and will expand to include social service agencies and childcare touch points across the country by 2022. An initial coalition of 70 stakeholder organizations will be expanded to support the initiative.

The NYSDOH used NYSPQC Safe Sleep Project data and NYS administrative data related to safe sleep and infant mortality to identify and recruit hospitals to participate in the initiative. NYS's representative hospital for Cohort A is New York Presbyterian – Lawrence, and the NYSDOH has recruited two additional hospitals to participate in Cohort B: Crouse Hospital and Montefiore Medical Center, Wakefield Division. The NYSDOH facilitates quarterly meetings with statewide and national safe sleep and breastfeeding stakeholders to disseminate, spread and scale best practices to improve safe sleep practices and breastfeeding rates, and reduce disparities in both areas.

Learn more about the national NAPPSS-IIN project: http://www.nappss.org/.











May 2019 was Designated as Infant Safe Sleep Month in NYS

Press Release: New York State Proclaims May Infant Safe Sleep Month To Raise Awareness of Safe Sleep Practices for Babies

State Agencies Will Distribute 10,000 Safe Sleep Kits to Families of the Newest New Yorkers

The New York State Office of Children and Family Services (OCFS) and New York State Department of Health (DOH) today announced that May is Infant Safe Sleep Month to promote safe sleep practices and help New Yorkers prevent infant deaths from unsafe sleep environments. As announced in the Governor's State of the State, OCFS and DOH will provide 10,000 safe sleep kits to hospitals, local social services districts, and community-based organizations statewide to promote safe sleep education.

Each year in the United Sates, nearly 3,500 infants die in unsafe sleep environments. The Governor has directed DOH and OCFS to launch the statewide public awareness campaign to spread the word about preventing such tragedies. The safe sleep kits contain information on the ABC's of safe sleep: babies are safest Alone on their Backs in a Crib, with a book for parents and a window cling to remind caregivers of safe sleep practices. It also contains an infant sleep sack, a safe alternative to a blanket.

"Every parent should know the ABC's of safe sleep: infants sleep safest when they are Alone on their Backs in a Crib without blankets, pillows, bumpers, or stuffed animals," said acting OCFS Commissioner Sheila J. Poole. "Sleep-related deaths are preventable, and this campaign will give parents and other caregivers the tools and information they need to keep their babies safe."

The state is running infant safe sleep public service announcements in English and Spanish at New York State Thruway rest stops; Department of Motor Vehicles offices; Women, Infant, and Children centers; and other public settings.

New York State has seen a 26% decrease in infant mortality over the past 15 years. Educational campaigns, such as this initiative, help the state build upon the success of promoting safe sleep. OCFS and DOH are working in partnership with sister state agencies including the Office of Temporary Disability Assistance and the State Education Department to inform and educate the public.

"Education is our best tool in fighting the tragic consequences of Sudden Unexplained Infant Death Syndrome," said New York State Commissioner of Health Dr. Howard Zucker. "Ensuring that families and caregivers know the basics of safe sleep practices is a key part of supporting infant health."

In addition to the safe sleep campaign, OCFS will be distributing cribs and pack and play portable cribs to family child care programs and day care centers throughout the state in the continued effort to reduce infant mortality rates due to unsafe sleep practices. For more information on safe sleep please visit: https://ocfs.ny.gov/main/prevention/infant_sleeping.asp.





Acknowledgments

Staff at the following organizations provided integral contributions to the development of this toolkit:

- > NYSDOH Division of Family Health and the Office of the Medical Director
- > NICHQ
- > NYSPQC Safe Sleep Project hospital teams
- > NYS Safe Sleep IM CollN teams
- > NYSDOH Partner Organizations

NYSPQC Hospital-based Safe Sleep Project Teams

Adirondack Medical Center - Saranac Lake Site

Albany Medical Center

Arnot Ogden Medical Center

BronxCare Health System - Concourse Division

Canton-Potsdam Hospital

Catskill Regional Medical Center

Crouse Health

Flushing Hospital Medical Center

Glens Falls Hospital

Good Samaritan Hospital Medical Center

Good Samaritan Hospital of Suffern

HealthAlliance Hospital - Broadway Campus

Huntington Hospital

Lenox Hill Hospital

Long Island lewish Medical Center

Maimonides Medical Center

Mary Imogene Bassett Hospital

Mercy Hospital of Buffalo

Montefiore Medical Center - Einstein Campus

Montefiore New Rochelle Hospital

Montefiore Medical Center - Wakefield Campus

Mount Sinai West

Mount St. Mary's Hospital and Health Center

Nassau University Medical Center

Newark-Wayne Community Hospital

New York-Presbyterian/Columbia University

Medical Center

New York-Presbyterian/Hudson Valley Hospital

New York-Presbyterian/Lawrence Hospital

New York-Presbyterian/Lower Manhattan Hospital

New York-Presbyterian/Queens

New York-Presbyterian/The Allen Hospital

New York-Presbyterian/Weill Cornell Medical Center

Nicholas H. Noyes Memorial Hospital

North Shore University Hospital

Northern Dutchess Hospital

Northwell Health

NYC Health + Hospitals/Bellevue

NYC Health + Hospitals/Coney Island

NYC Health + Hospitals/Elmhurst

NYC Health + Hospitals/Harlem

NYC Health + Hospitals/Kings County

NYC Health + Hospitals/Lincoln

NYC Health + Hospitals/Metropolitan

NYC Health + Hospitals/Queens

NYC Health + Hospitals/Woodhull







Acknowledgments

NYU Langone Health

NYU Winthrop University Hospital

Orange Regional Medical Center

Oswego Health

Richmond University Medical Center

Rochester General Hospital

Saratoga Hospital

SBH Health System

Sisters Of Charity Hospital

South Nassau Communities Hospital

Southside Hospital

St. Anthony Community Hospital

St. Catherine of Siena Medical Center

St. John's Riverside Hospital

St. Mary's Healthcare

St. Peter's Health Partners

Staten Island University Hospital

Stony Brook Medicine

Strong Memorial Hospital

SUNY Downstate Medical Center

The Mount Sinai Hospital

United Memorial Medical Center

North Street Campus

University of Vermont Health Network Alice Hyde

Medical Center

University of Vermont Health Network Champlain

Valley Physicians Hospital

Vassar Brothers Medical Center

Westchester Medical Center

White Plains Hospital

Wyckoff Heights Medical Center

Community-based Safe Sleep Project Teams NYS Safe Sleep IM CollN (2015 - 2017)

Community Health Center of Richmond, Inc., Staten Island

Mothers and Babies Perinatal Network,

Binghamton

Onondaga County DOH, Syracuse

Orange County DOH, Newburgh

Public Health Solutions, Queens

REACH CNY, Inc., Syracuse

Suffolk County DOH, West Islip

NYS Safe Sleep IM CollN Teams (2018 - 2020)

Bronx Community Health Network, Bronx

Community Health Center

of Richmond, Inc., Staten Island

Mothers and Babies Perinatal Network, Binghamton

Northern Manhattan Perinatal Partnership,

Manhattan

Public Health Solutions, Queens

REACH CNY, Inc., Syracuse







Acknowledgments

NYSDOH Partners/Partner Organizations

American Academy of Pediatrics (AAP) - District II

American Congress of Obstetricians & Gynecologists (ACOG) – District II

Centers for Disease Control & Prevention (CDC)

Charlie's Kids Foundation

Cribs for Kids Hospital Certification Program

Greater New York Hospital Association

Healthcare Association of New York State

National Institute for Children's Health Quality (NICHQ)

Neonatal Quality Improvement Collaborative of Massachusetts

NYC Department of Health & Mental Hygiene

NYS Academy of Family Physicians

NYS Department of Health

NYS Department of Motor Vehicles

NYS Education Department

NYS Office of Addiction Services and Supports (OASAS)

NYS Office of Children and Family Services

NYS Office of Health Insurance Programs

NYS WIC Program

The NYSDOH provided financial support to the NYSDOH's infant safe sleep efforts, and the NYSPQC and NYS IM CollN activities detailed in this toolkit. Funding was also made possible by U.S. Department of Health and Human Services grant 5NU38DP0053630200 from the CDC and grant UF3MC26524 from the Health Resources and Services Administration Maternal and Child Health Bureau Division of Healthy Start and Perinatal Services, "Providing Support for the Collaborative Improvement and Innovation Network (CollN) to Reduce Infant Mortality".

All information, presentations, policies, tools and forms contained in this toolkit are provided for informational purposes only. The toolkit is not meant to provide medical advice nor is it a substitute for professional medical or clinical judgment.

If you have questions about this toolkit, contact NYSPQC@health.ny.gov.







2

Educational Presentations

The educational presentations in this section highlight events hosted between 2015 and 2017, by the NYSDOH and organizational partners to promote safer sleep for infants in an effort to reduce infant mortality. The presentations featured national and NYS safe sleep experts.


These presentations can be used to educate hospital and community-based organization staff, public health professionals and others working to promote safe sleep practices.

Additional presentations can be found in:

- · Section 5
- · Section 6
- · health.ny.gov/safesleep
 - · www.nyspqc.org







Contents Click on titles/page numbers to go to directly to each section

a. Infant Sleep-Related Deaths: What You Need to Know

i. Goodstein M. *Can We Prevent Infant Sleep-Related Deaths? What You Need to Know*. University at Albany School of Public Health, Public Health Live! Webcast. November 2015. Intended audience: Public health and health care professionals.

23

ii. Goodstein M, Kacica M. *Can We Prevent Infant Sleep-Related Deaths?* What You Need to Know Now! NYS Office of Alcoholism and Substance Abuse Services (OASAS) Learning Thursday Webcast. May 2017. Intended audience: Public health and health care professionals.

30

iii. Canter J. Evidence Based Approach to Sleep Related Fatality Prevention. NYSPQC Safe Sleep Project Learning Session. September 2015. Intended audience: Public health and health care professionals.

50

b. State, Hospital & Community Collaboration

i. Kacica M, Lawless K, Grippi C, Crockett E. *Safer Sleep for Babies (Part 1): State, Hospital and Community Collaboration*. New York State Perinatal Association Conference, Albany, NY. June 2017. Intended audience: Perinatal health care professionals.

55

c. Health Equity

i. Heinrich P. *Improving Safe Sleep Is Not Enough: We Must Also Reduce Disparities*. NYSPQC Safe Sleep Project Learning Session. June 2017. Intended audience: Health care professionals.

67



Infant Sleep-Related Deaths: What You Need to Know Goodstein M.

Can We Prevent Infant Sleep-Related Deaths? What You Need to Know

University at Albany School of Public Health, Public Health Live! Webcast, November, 2015. **Intended audience:** Public health and health care professionals.




To access the recording, visit

https://www.albany.edu/sph/cphce/phl_1115.shtml.





Can We Prevent Infant Sleep-Related Deaths? What You Need to Know



Conflict of Interest and Disclosure Statements

The planners and presenters do not have any financial arrangements or affiliations with any commercial entities whose products, research or services may be discussed in this activity.

No commercial funding has been accepted for this activity.

Thank You To Our Sponsors

University at Albany School of Public Health

New York State Department of Health

Please visit www.phlive.org to fill out your evaluation and complete the post-test.

SCHOOL OF PUBLIC HEALTH
UNIVERSITY AT ALEMAYY man i James of the base of the post-test of the post-test.

Can We Prevent Infant Sleep-Related

and CHES credits are available.

Can We Prevent Infant Sleep-Related Deaths? What You Need to Know

November 19, 2015

Featured Speaker

Michael H. Goodstein, MD, FAAP
Attending Neonatologist, York Hospital
Clinical Associate Professor of Pediatrics, Penn State University
Medical Director of Research, Cribs for Kids ®

Learning Objectives

After participation in this broadcast, the learner will be able to:

• Explain the public health impact of sleep-related infant deaths in New York State and the nation

• Name the three A-B-C's of infant safe sleep

• Identify at least two elements of a safe sleep environment

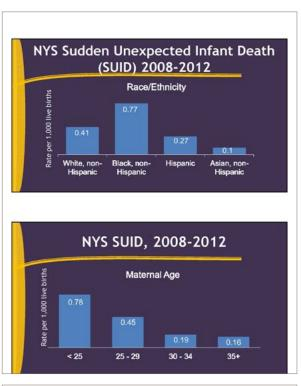
Leading Causes of



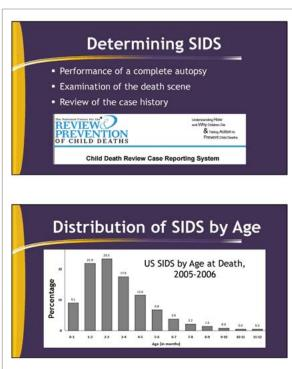


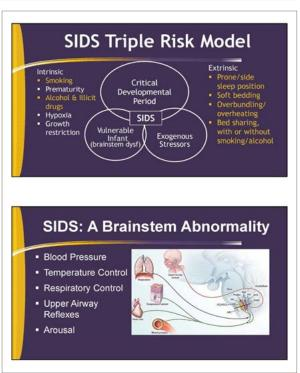


Can We Prevent Infant Sleep-Related Deaths? What You Need to Know





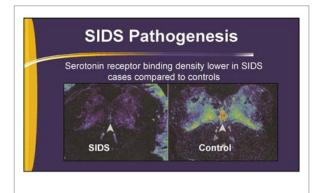


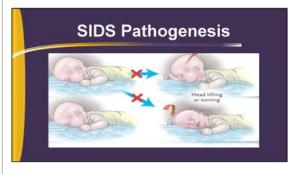





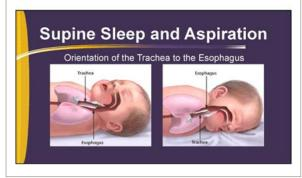


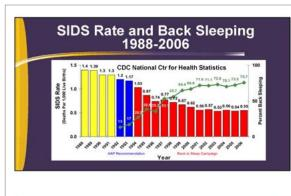
Can We Prevent Infant Sleep-Related Deaths? What You Need to Know












Increasing the Risk Chicago Infant Mortality Study Sleeping on soft bedding: 5x Sleeping on the stomach: 2.4x Shared a bed with other children: 5.4x Sleeping on the stomach on soft bedding: 21x



AAP Level A Recommendations

- Back to sleep for every sleep
- Use a firm sleep surface
- Room-sharing without bed-sharing
- Keep soft objects and loose bedding out of the crib
- Pregnant women should receive regular prenatal care
- Avoid smoke exposure during and after pregnancy







Can We Prevent Infant Sleep-Related Deaths? What You Need to Know

AAP Level A Recommendations

- · Avoid alcohol and illicit drug use during pregnancy and
- Breastfeeding is recommended
- · Consider offering a pacifier at nap time and bedtime
- Avoid overheating
- Do not use home cardiorespiratory monitors as a strategy for reducing the risk of SIDS

AAP Level B Recommendations

- Infants should be immunized in accordance with recommendations
- Avoid commercial devices marketed to reduce the risk of SIDS
- Supervised, awake tummy time is recommended to facilitate development and to minimize development of flattening of skull

AAP Level C Recommendations

- · Health care professionals should endorse recommendations from birth
- Media and manufacturers should follow safe-sleep guidelines in their messaging and advertising
- Continue research and surveillance with the ultimate goal of eliminating these deaths entirely

The ABC's of Safe Sleep







Overcoming Barriers To Change

What Parents Are Saying...

- Prone positioning: fear of choking
- Baby sleeps "better" on stomach
- · Soft things are safer for the baby
- · SIDS is "God's will"
- Why bother? Recommendations keep changing anyway
- Vigilance: sleep with baby for protection

Medical Exceptions in Hospital

- Conditions where baby may benefit from prone or side lying position
- Thermoregulation may need extra bundling and/or hats when sleeping
- Any deviation from the AAP recommendations should prompt an explanation to the parents

TEACHABLE MOMENTS!

Urge Parents To Take Action

- Social learning theory and motivational interviewing encourages health care providers to:
 - Use a positive tone
 - Provide adequate information
 - Allow the parent to ask most of the questions
 - Promotes atmosphere of acceptance and compassion

- Education in the media and advertising
- Think outside the box.
- Counteract idea that SIDS is not preventable/"It's in God's hands"
- Accidental sleep death, "I don't want the baby to suffocate"









Can We Prevent Infant Sleep-Related Deaths? What You Need to Know









Hospital-Based Programs

- Capture 100% of the birthing population for education
- Point of intersection for all the members of the health care team with family members
- · Nurses are critical role models
- It is efficient and cost-effective

A Model Program

- Replicate Abusive Head Trauma Program
- 50% reduction in shaken baby injuries
- Program Components:
 - DVD presentation on infant sleep safety
 - Face to face review with nursing staff
 - Sign voluntary acknowledgement statement



From Campaigns To Conversations

- Caregivers know the "message," but are not changing behaviors
- Caregivers report a need to understand the <u>reasons</u> for safe sleep recommendations
- Behavior change requires two-way communication








Can We Prevent Infant Sleep-Related Deaths? What You Need to Know









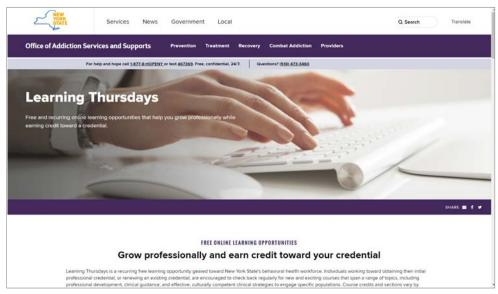




Infant Sleep-Related Deaths: What You Need to Know Goodstein M, Kacica M.

Can We Prevent Infant Sleep-Related Deaths? What You Need to Know Now!

NYS Office of Alcoholism and Substance Abuse Services (OASAS) Learning Thursday Webcast, May 2017. **Intended audience:** Public health and health care professionals.



https://oasas.ny.gov/training/learning-thursdays

Education about infant safe sleep practices is important for families, and for those who work with families. The latter group may include caregivers, health care practitioners, public health professionals, substance use disorder treatment providers, and staff from organizations that house and provide services to families, such as those in residential treatment or homeless shelters. The Centers for Disease Control and Prevention estimates that approximately 3,700 U.S. babies (under one-year of age) die suddenly and unexpectedly each year. The impact on families is devastating. This webinar will review the current American Academy of Pediatrics recommendations on infant safe sleep, while improving self-efficacy for those who work with families to discuss safe sleep practices with the families they are caring for and/or providing services. The program will also enhance the knowledge and understanding of viewers so they can model infant safe sleep practices in hospitals, substance use disorder outpatient or residential treatment facilities, homeless shelters, or the home environment. Finally, information will be provided on infant safe sleep resources developed by the New York State Department of Health and New York State Office of Children and Family Services, that are free, and available for use to organizations across New York.

The NYSDOH collaborated with the NYS OASAS to develop provider training for staff of residential treatment facilities for substance abuse, as well as homeless shelters to educate providers working with families regarding the importance of safe infant sleep. Providers may include caregivers, health care practitioners, public health professionals, substance use treatment providers, and residential treatment or homeless shelter staff. The webinar has been recorded and is now available for viewing, and reviews the 2016 American Academy of Pediatrics recommendations on infant safe sleep. The OASAS Learning Thursday webinar can be accessed here: Can We Prevent Infant Sleep-Related Deaths? What You Need To Know Now!






Can We Prevent Infant Sleep-Related Deaths? What You Need to Know Now!

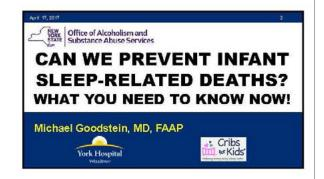


Learning Thursdays are offered to addiction professionals as a free learning opportunity with the goal of improving the knowledge and skills of the New York State substance use disorder workforce as we strive to improve the lives of individuals in prevention, treatment and recovery services.

May 18, 2017



Office of Alcoholism and State Substance Abuse Service



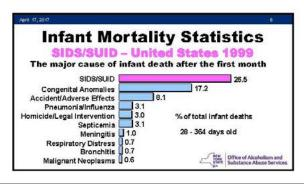
Disclosures I, Michael Goodstein, have documented that I have no financial relationships to disclose or Conflicts of Interest (COIs) to resolve. I have documented that my presentation will not involve discussion of unapproved or off-label, experimental use of a product, drug or device.

Objectives for This Presentation Improve the knowledge of residential treatment and homeless shelter staff in regards to infant safe sleep practices. Improve staff self-efficacy in discussing safe sleep practices with caregivers. Enhance staff modelling of infant safe sleep practices.

Ensure staff have knowledge of NYSDOH developed infant

safe sleep resources.





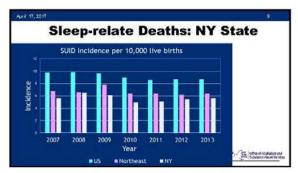


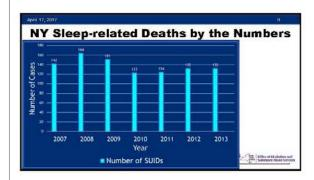


Office of Alcoholism and

Can We Prevent Infant Sleep-Related Deaths? What You Need to Know Now!











What is SUID or SUDI? • Sudden Unexpected Infant Death - Occurs in a previously healthy infant

- Can be explained or unexplained
 Explained: trauma, drowning, suffocation
 Unexplained: SIDS, undetermined
- Most unobserved, during sleep/environment
- · Sleep-related deaths
- · SIDS represents a subcategory of SUID

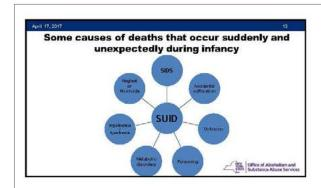








Can We Prevent Infant Sleep-Related Deaths? What You Need to Know Now!



What is SIDS?

ICD-10 Definition: The sudden death of an infant under one year of age which remains unexplained after the performance of a complete post-mortem investigation including:

- · Performance of a complete autopsy
- · Examination of the death scene
- · Review of the case history

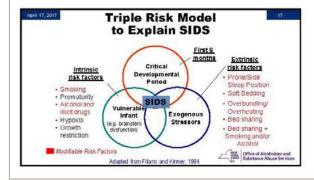


SIDS FACTS The leading cause of death in infants from one month to one year of age (post-neonatal infant mortality); A diagnosis of exclusion. The cause of death is assigned only after ruling out other causes: Peak time of occurrence: 1-4 months; Higher incidence in males: No longer see a higher frequency in colder months; Office of Alcoholism and Substance Abuse Service

SIDS FACTS

- Higher incidence in preterm and low birth weight infants;
- Associated with:
 - Young maternal age:
 - Maternal smoking with pregnancy;
 - Late or no prenatal care;
- 2-3 times more common in African-American, American Indian, Alaska Native children.











Can We Prevent Infant Sleep-Related Deaths? What You Need to Know Now!





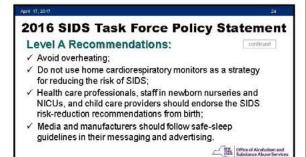




2016 SIDS Task Force Policy Statement Level A Recommendations: ✓ Back to sleep for every sleep;

- √ Use a firm sleep surface;
- √ Room-sharing: infant on separate sleep surface;
- ✓ Keep soft objects and loose bedding out of the crib;
- ✓ Avoid smoke exposure during pregnancy and after birth;
- Avoid alcohol and illicit drug use during pregnancy and after birth;









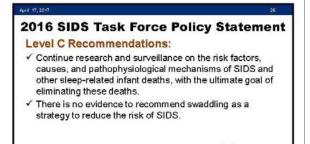


Office of Alcoholism and Substance Abuse Service


Goodstein M, Kacica M.

Can We Prevent Infant Sleep-Related Deaths? What You Need to Know Now!

2016 SIDS Task Force Policy Statement Level B Recommendations: ✓ Avoid commercial devices that are inconsistent with safe sleep recommendations; ✓ Supervised, awake tummy time is recommended to facilitate development and to minimize development of positional plagiocephaly (flattening of skull).







Bed Sharing with Siblings, Soft Bedding Increase SIDS Risk

- Sleeping on soft bedding: increased SIDS risk 5 X
- Sleeping on the stomach: increased SIDS risk 2.4 X
- SIDS victims were 5.4 times more likely to have shared a bed with other children.
- Sleeping on the stomach on soft bedding: increased risk of SIDS 21 times

Source: Chicago Infant Mortality Study, Pediatrics, May, 2003



Office of Alcoholism and Substance Abuse Service



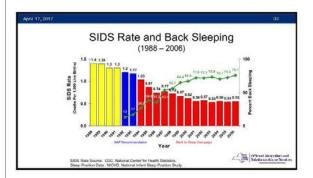





Can We Prevent Infant Sleep-Related Deaths? What You Need to Know Now!

Risk factors for SIDS Babies who sleep on their stomachs are: Have longer periods of deep sleep - have higher arousal threshold - experience less movement - less reactive to noise - experience sudden decreases in blood pressure and heart rate control Office of Alcoholism and Substance Abuse Service









- · Infants should sleep in parents' room, close to parents' bed, but on a separate surface designed for infants;
- · Ideally for first year of life, but at least for the first 6 months.











Can We Prevent Infant Sleep-Related Deaths? What You Need to Know Now!

More Recent Data

- · New Zealand SUDI study
 - 64% protection with roomsharing: aOR 0.36 (95% CI 0.19-0.71)
- · Estimate of 50% reduction is very conservative
- None of the case-control studies stratify by age (months)



Why is Room Sharing Protective?

- · SIDS- failure to arouse
- · More small awakenings during the night
 - Stirrings, movement; not fully awake
- · Postulation: protective effect from small awakenings
- · Room sharing facilitates breastfeeding





Feeding the Baby at Night

Acknowledgment that parents may fall asleep while feeding baby:

- Safer to feed on bed than on sofa, couch, or armchair if you might fall asleep;
- No pillows, sheets, blankets, or other items that could obstruct infant breathing or cause overheating should be in
- Return infant back to separate sleep surface as soon as parent awakens.



Say NO to Couches, Sofas and Cushioned Armchairs!

- · Never place baby for sleep on these surfaces
- · Never sleep with a baby on these surfaces
- · One of the MOST dangerous places for infant (OR 51-889)







High-Risk Bed Sharing Situations

- · Age of < 4 months
- · Preterm or LBW
- Smoked during pregnancy

 Bad above to average and all the second and a second
- Bed sharer is current smoker (even if not smoking in bed)
- Bed sharer has used/is using meds or substances that could impair alertness or arousal
- Bed sharer is not parent (including other children)
- Soft surface (waterbed, couch, armchair)
- Soft bedding (pillows, quilts, comforters)























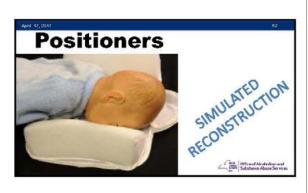





















Can We Prevent Infant Sleep-Related Deaths? What You Need to Know Now!

Why Use Soft Bedding? Comfort/Warmth Extrapolation of own feelings Misinterpret firm with taut Soft + taut ≠ firm

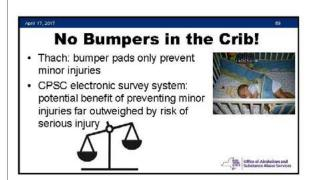
- Safety
 - Blankets, pillows, rolls to prevent falls

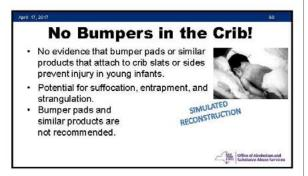


















Can We Prevent Infant Sleep-Related Deaths? What You Need to Know Now!

To Swaddle or Not to Swaddle? That is the Question!

- Calms the infant, promotes sleep; decreases number of awakenings.
- Encourages use of the supine



- Increased respiratory rate and reduced functional residual lung capacity. Exacerbates hip dysplasia if the hips are kept in extension and adduction. "Loose" swaddling becomes loose bedding.
- Overheating especially if the head is
- covered or the infant has infection. Effects on arousability to an external stimulus remain unclear (conflicting data). There may be minimal effects of routine swaddling on arousal.

Swaddling

- There is insufficient evidence to recommend routine swaddling as a strategy to reduce the incidence of SIDS
- Swaddling must be correctly applied to avoid the possible hazards.
- Swaddling does not reduce the necessity to follow recommended safe sleep practices.



Swaddling - Is it Safe?

McDonnell 2014, J Peds

- Wearable blankets, swaddles: 10 deaths
 - · 80% positional asphyxia, prone sleeping
 - · 70% additional risk factors
- Regular blankets, 12 deaths
 - · 58% positional asphyxia, prone sleeping
 - · 92% additional risk factors

Infant Deaths and Injuries Associated with Wearable Blankets, Swaddle Wraps, and Swaddling (J Pediatr 2014;184:1152-6).



Office of Alcoholism and Substance Abuse Service

Swaddling- More Questions...

- · Pease 2016, Pediatrics
- Pooled OR = 1.38
- Prone = 12.99
- Side = 3.16
- Supine = 1.93
- Increased risk with age
- Limitations:
 - Heterogeneity, definitions, other risk factors

Office of Alcoholism and Substance Abuse Service

www.healthychildren.org

Swaddling (wrapping a light blanket snuggly around a baby) may help calm a crying baby. If you swaddle your baby, be sure to place him on his back to sleep. Stop swaddling your baby when he starts to roll.



Pacifiers

- AAP recommendation: Consider offering a pacifier at nap time and bedtime.
- · Studies consistently demonstrate a protective effect of pacifiers on SIDS.
- · Mechanism unknown:
 - Dislodge within 15 to 60 minutes
 - Decreased arousal threshold.



Office of Alcoho







Can We Prevent Infant Sleep-Related Deaths? What You Need to Know Now!



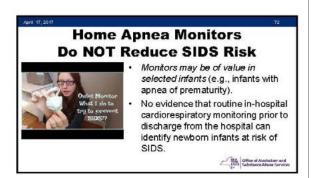


Bedside and In-Bed Sleepers No published studies examining association between sleepers and SIDS or unintentional injury or death. No recommendation for or against these products.

Office of Alcoholism and Substance Abuse Service













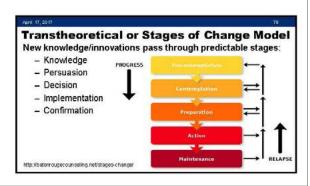










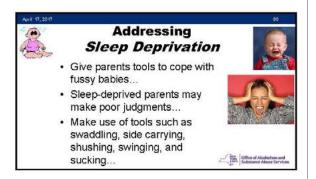






Can We Prevent Infant Sleep-Related Deaths? What You Need to Know Now!





Overcoming Barriers to Change: What parents are saying...

- · Prone positioning: fear of choking!
- · Baby sleeps "better" on stomach!
- · Soft things are safer for the baby!
- · SIDS is "God's will."
- · Why bother? Recommendations keep changing
- · Vigilance: sleep with baby, for protection!



Make Use of Your Assets

- · A picture is worth a thousand words!
 - Educate through images
- All politics are local!
 - Know your numbers
 - Evidence-based Medicine
- · It can't happen to me!
 - Share real local stories













Can We Prevent Infant Sleep-Related Deaths? What You Need to Know Now!







Encouraging parents to take action! According to the Social Learning Theory parents are more likely to recall and comply with instructions when the health care provider: Uses a positive tone. Provides adequate information. Allows the parent to ask most of the questions.

Motivational Interviewing

"a collaborative, goal-oriented style of communication with particular attention to the language of change"

- Strengthen personal motivation and commitment to a specific goal
- Elicit and explore the person's own reasons for change (barriers)
- Atmosphere of acceptance and compassion



Motivational Interviewing (MI)

- · What is good about your behavior? What is not so good?
- · Scale of importance:
 - High: why is it important
 - Low: what would need to happen to make the score higher
- · Patient generates own solutions:
 - More likely to feel realistic
 - Planting seeds of change





















































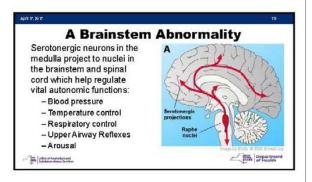


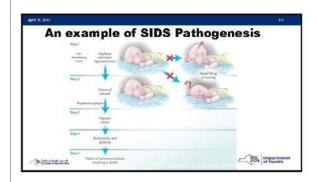


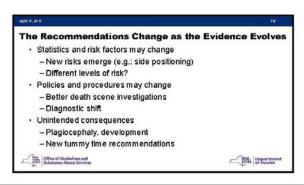














Infant Sleep-Related Deaths: What You Need to Know Canter J. Evidence Based Approach to Sleep Related Facility Prevention

NYSPQC Safe Sleep Project Learning Session. September 2015. Intended audience: Public health and health care professionals.

Evidence Based Approach to Sleep Related Fatality Prevention

Jennifer Canter MD MPH FAAP Professor of Pediatrics, New York Medical College Director, Child Abuse Pediatrics & Forensic Medicine Maria Fareri Children's Hospital at Westchester Medical Center and Westchester Institute for Human Development



Jennifer Canter MD MPH FAAP Child Abuse Pediatrician - Maria Fareri Children's Hospital



Outline

- · Definitions
- · Research Challenges
- Current Safe Sleep Recommendations American Academy of Pediatrics
- · Hot Topics Safe Sleep Sleep Research
- · Hospital Based Safe Sleep Education
- Recommendations

Definitions

- Sudden unexpected infant death (SUID) or sudden unexpected death in infancy (SUDI) - describes any sudden and unexpected death, whether explained or unexplained (including SIDS), that occurs during infancy.
- · Sudden infant death syndrome (SIDS) the cause assigned to infant deaths that, after a thorough case investigation that includes a scene investigation, autopsy, and review of the clinical history cannot be explained.

Jennifer Canter MD MPH FAAP - Child Abus Pediatrician - Maria Fareri Children's Hospit

Umbrella: SUID - Sudden Unexplained Infant Death SIDS Air supply Trauma Metabolio Substance Entrapmen interferes oxygenation Infection Asphyxia Yellow Boxes - Are co-factors consistently listed? SIDS - Are investigations consistent?

Sleep Surface Sharing (Figure 9.2)

A three-month-old infant found dead in parent's bed, prone, complete investigation, autopsy, toxicology, cet, with no external causes identified except sharing the bed with the parents. If a condition such as sharing of a sleep surface (which could be a stressor or possible external cause of death) needs to be reported on the death certificate, the following format is preferred and recommended because it allows sufficient room for details and explanations.



Fig. 9.2: Note the additional explanation of a possible stressor

From: CDC - Certification of Unexplained Infant Deaths Cause of Death and the Death Certificate

Sleep Research Challenges

Outcomes Research -

- · Do we know the denominator (unsafe sleep)
- Death classification variance*
 - Terminology
 - Negative autopsy
 - Investigative variance

Prevention research -

- · Overlapping efforts
- · Numbers too low for statistical significance

*Shapiro-Mendoza CK, Kim SY, Chu SY, Kahn e1358 FROM THE AMERICAN ACADEMY OF PEDIATRICS E, Anderson RN. Using death certificates to characterize sudden infant death syndrome (SIDS): opportunities and limitations. J Pediat 2010;156(1):38-43







Recommendation # 1 – Wholly <u>supine</u> until one year, side sleeping not safe

- · Why:
 - Re-breathing expired gases
 - Overheating by decreasing the heat loss
- Physical instability
- Supine sleep position does not increase the risk of choking and aspiration in infants, even those with reflux (protective airway mechanisms)
- · Preemies unique issues
- · Misconceptions about side sleep after birth
- · Why age up to 1 year
- · Why is side sleep highest risk

Jennifer Canter MD MPH FAAP - Child Abuse Pediatrician - Maria Fareri Children's Hospital

Challenges to Wholly Supine Recommendation

- 1. Concern for aspiration with reflux
 - The AAP/ North American Society for Pediatric Gastroenterology and Nutrition: "Infants with gastroesophageal reflux should be placed to sleep in the supine position"
- 2. Fear of choking/aspiration
- 3. Modeling
 - Hospital nurses laying baby on side/prone after birth no evidence to support this is effective*
- 4. Perception that infant does not sleep well
- · Sleep for sustained periods might not be physiologically advantageous
- Less arousal when sleeping in the prone position
- Ability to arouse from sleep is an important protective physiologic response to stressors during sleep

Moon RY, Oden RP, Joyner BL, Ajao TI. Qualitative analysis of beliefs and perceptions about sudden infant death syndrome (SIDS) among African-American mothers: implications for safe sleep recommendations. J Pediatr. 2010;157(1):92–97.e2

Choking: Anatomy







Supine Sleeping

Continuing Education Program of SIDS Risk Reduction. NICHD.

Pediatrician - Maria Fareri Children's Hospita

Recommendation # 2 – Firm Surface

- Firm Mattress, No Gaps, Designed For Specific Product
- · Fitted Bedding/Taut Firmly Attached Fabrics
- No:
 - Adult Beds
 - Dangling Cords or Wires In Proximity
 - Car safety seats, strollers, swings, infant carriers, and infant slings
- Adherence to Manufacturer's Weight Guidelines
- Sleepers that Attach to Side of Adult Bed no data to support safety improved, risk for infant transition to hed

Jennifer Canter MD MPH EAAP - Child Abuse Pediatrician - Maria Fareri Children's Hospital

Challenges to Firm Surface Recommendation

- · Falling asleep in swing, car seat, etc
- · Financial reasons
- · Space considerations
- Parental perception that the crib is too large for the infant
- Parental misconception that "crib death" (ie, SIDS) only occurs in cribs
- · Ease for feeding and nursing
- · Modeling family/friends, TV, advertising

Jennifer Cariter MD MPH FAAP - Child Abuse Pediatrician - Maria Fareri Children's Hospita

Recommendation # 3 – Room-Sharing Without Bed-Sharing

- Risks: overheating, re-breathing, airway obstruction, entrapment, falls, head covering, asphyxia, strangulation
- · Separate but CLOSE: decrease as much as 50%
- · Risk higher the longer the duration
- Products: sleepers attached to bed/"safe share" not safe
- · Keep twins separate
- · Maternal body weight:
 - Higher weight, more co-sleeping (Carroll-Pankhurst C, Mortimer 2001)
 - Higher weight, no increased risk for SIDS (Mitchell E, Thompson 2006)

ennifer Canter MD MPH FAAP - Child Abuse ediatrician - Maria Fareri Children's Hospital







Why Do Parents Bed Share?

- Parent-infant bed-sharing is common:
 - A national survey reported 45% of parents indicated sharing a bed with their infant (8 months of age or younger) at some point in the preceding 2 weeks.
 - In some racial/ethnic groups, the rate of routine bed-sharing might be higher.
- Sheer Exhaustion
- Nursing/feeding
 - Some behavioral studies have offer a strong case for bed-sharing's effect in facilitating breastfeeding
- Cultural and personal reasons why parents choose to bed-share include:

 Convenience for breast or formula feeding

 - Bonding, vigilance watching child
 - Some parents will use this as a safety strategy if the infant sleeps prone or if there are environmental dangers

Recommendation #4 – No Soft Objects or Loose Bedding

- · Risks: Suffocation, Entrapment, Strangulation, Rebreathing:
 - Increased risk up to 5-fold independent of sleep position
 - Increased risk 21-fold when the infant is placed prone with soft bedding
- · No Soft Objects: Pillows, soft toys, quilts, comforters, bumpers, loose bedding
- Infant Sleep Clothing: appropriate size, no head covering: entrapment/overheating
- Wedges and positioning devices are not recommended, do not help with reflux, do not prevent SIDS or suffocation
- Positioning devices used in the hospital as part of physical therapy should be removed from the sleep area well before hospital discharge

Recommendations # 5-8 -General Public Health

- 5. Pregnant women should receive regular prenatal care
- 6. Avoid smoke exposure during pregnancy and after birth.
- 7. Avoid alcohol and illicit drug use during pregnancy and after birth.
- 8. Breastfeeding is recommended.

Recommendation #9 -Pacifier at Naptime and Bedtime

"The protective effect is still unclear, but lowered arousal thresholds, favorable modification of autonomic control during sleep, and maintaining airway patency during sleep have been proposed as possible mechanisms

- Protective effect of pacifiers hen used at the time of last sleep (even if the pacifier falls out of infants mouth)
 - Two meta-analyses revealed pacifier use decreased the risk of SIDS by 50% to
 - Two later studies not included in that meta-analyses reported equivalent or even larger protective associations
 - Two studies show that pacifier use may be most protective when used for all sleep periods.
- · Reinsert when falls asleep (no force), no neck hanging device
- Finger sucking: not shown to have similar protective effect
- . Discuss Breastfeeding and pacifier use, dental concerns

Recommendation # 10 -Avoid Overheating

"Avoid overheating-Although studies have revealed an increased risk of SIDS with overheating, the definition of overheating in these studies varied."

- Infant should wear one layer more than an adult would wear in the infant's
- Head covering during sleep is of particular concern with respect to
- Room ventilation is important; temperature in the room, air flow in the room.
- · Use of fans is not proven to reduce the risk of SIDS.
- · Sweating and/or infant's chest feeling hot to touch are signs of overheating.
- Prone higher risk of overheating but it is unclear if overheating alone is an independent factor or merely a reflection of the increased risk of SIDS and suffocation associated with other risk factors e.g. use of blankets, toys, etc. in sleeping area.

Swaddling -Where are We Headed?

- · NOT a risk reduction strategy for SUID/SIDS
- · Some data shows that there can be a higher risk of SIDS dependent upon infant positioning with swaddle
- · Impaired arousal harder to wake*
 - Swaddling decreases startling, increases sleep duration, and decreases spontaneous awakenings.
 - Thus, although swaddling clearly promotes sleep and decreases the number of awakenings, the effects on arousability to an external stimulus remain unclear.

*Franco et al. Arousal from sleep mechanisms in infants. Sleep Medicine. 2010:11:603-614.

Jennifer Canter MD MPH FAAP - Child Abuse Pediatrician - Maria Fareri Children's Hospita







Recommendations # 11-13 – Immunizations and Commercial Devices

- Immunization and regular well-child checks There is no evidence that there is a causal relationship between <u>immunizations</u> and SIDS. Indeed, recent evidence suggests that immunization might have a protective effect against SIDS.
- Avoid commercial devices marketed to reduce the risk of SIDS— These devices include wedges, positioners, special mattresses, and special sleep surfaces.
- 13. Do not use home cardiorespiratory monitors as a strategy to reduce the risk of SIDS. Although cardiorespiratory monitors can be used at home to detect apnea, bradycardia, and, when pulse oximetry is used, decreases in oxyhemoglobin saturation, there is no evidence that use of such devices decreases the incidence of SIDS. They might be of value for selected infants but should not be used routinely.

Jennifer Canter MD MPH FAAP - Child Abuse
Pediatrician - Maria Fareri Children's Hospital

Recommendation # 14 – Tummy Time

"Supervised, awake tummy time is recommended to facilitate development and to minimize development of positional plagiocephaly."

- Supervised, awake tummy time is recommended on a daily basis.
- Must also consider education on risk reduction for positional plagiocephaly and advice on tummy time methods.

Jennifer Canter MD MPH FAAP - Child Abuse Perliatrician - Maria Fareri Children's Hospita

Recommendations # 14-16 – Targets for Risk-Reduction

- 14. <u>Health care professionals</u>, staff in newborn nurseries and neonatal intensive care nurseries, and child care providers should endorse the SIDS risk-reduction recommendations from birth.
- 15. Media and manufacturers should follow safe-sleep guidelines in their messaging and advertising. Media exposures (including movie, television, magazines, newspapers and Web sites), manufacturer advertisements, and store displays affect individual behavior by influencing beliefs and attitudes. Media and advertising messages contrary to safe-sleep recommendations might create misinformation about safe sleep practices.
- 16. Expand the national campaign to reduce the risks of SIDS to include a major focus on the safe sleep environment and ways to reduce the risks of all sleep-related infant deaths, including SIDS, suffocation, and other accidental deaths.

Jennifer Canter MD MPH FAAP - Child Abuse Pediatrician - Maria Fareri Children's Hospitz

More about Media & Manufacturing

- A recent study found that, in magazines targeted toward childbearing women, more than one-third of pictures of sleeping infants and two thirds of pictures of infant sleep environments portrayed unsafe sleep positions and sleep environments.
- Media exposures (including movie, television, magazines, newspapers, and Web sites), manufacturer advertisements, and store displays affect individual behavior by influencing beliefs and attitudes.
- Frequent exposure to health-related media messages can affect individual health decisions and media messages have been quite influential in decisions regarding sleep position.
- Media and advertising messages contrary to safe sleep recommendations may create misinformation about safe sleep practices.

Jennifer Canter MD MPH FAAP - Child Abuse Pediatrician - Maria Fareri Children's Hospital

Recommendation # 18 – Continue Research & Surveillance

"Continue research and surveillance on the risk factors, causes, and pathophysiological mechanisms of SIDS and other sleep-related infant deaths, with the ultimate goal of eliminating these deaths entirely."

- Continued research and improved surveillance on the etiology and pathophysiological basis.
- Education campaigns including innovative methods need to be evaluated and funded.
- Standardized protocols for death-scene investigations should continue to be implemented.
- Child death reviews, with involvement of pediatricians and other primary care providers, should be supported and funded.
- Improved and widespread surveillance of SIDS and SUID cases should be implemented and funded.

Jennifer Canter MD MPH FAAP - Child Abuse







Influence of Prior Advice and Beliefs of Mothers on Infant Sleep Position

- Investigated the relationship between the advice given about infant sleep position and what positions were practiced

 - Factors could affect that relationship
- Face to face interviews with 2299 mothers, primarily African American
- Concluded that:
 - "Advice for exclusively supine infant sleep position from family...doctors... nurses...or the media...was associated with usually placing an infant supine to sleep?

 Beliefs about comfort and safety of supine positions are affected sleep.
 - supine position also affected sleep position
 - Additional sources of advice for supine sleep position increased the chances of using that sleep position

Table 1. Key Interview Questions

"Now I'm going to show you some pictures and give you this doll so that you can show ma how you place your haby to sleep. Using the doll, please show me the position you usually place your baby to sleep, over the last 2 weeks."

"Did you get advice from family (friends, the media [felevision, radio, magazines, newspapers], doctors, nurses) about what position your hally should be placed to sleep?" "Dyerall what position did they recommend?

"In what position do you think bables are most comfortable? "In what position do you think babies are most likely to choke?



- physicians are qualified to give recommendations about safe sleep
- Investigated the relationship between perceived competence and reports of recommended practices
- Face to face interviews with 2355 mothers

MAICH SOOD HINGEIN	-1.3			
Concluded that:		Suphe-only sleep position Usually no bed sharing with adult Usually use pacifier during sleep	23(19-28) 17(14-21) 12(10-14)	2.1 (1.6-2.6) 1.5 (1.2-1.9) 1.2 (1.0-1.5)
 High physician rating correlated with mate reports of using reco behaviors 	ernal	"AOR = adjusted odds ratio. †CI = confidence interval. &Adjusted for study year, study a education, infant age, nature of phr advice.		
ith et al. (2010)		ID MP1 FAAP - Child Abuse na Faren Children's Hospital		

whether buby should share a bed with parent or other adult. Whether buby should use a pacifier.

Table 3. Association of High Maternal Rating of Phosition With Maternal Report of Usage of Recommen

1400 (59)

No. Old Tempon² Intel® Street, SE-SSLID Test Intel® Steet England Append

MATERIA DECISIO LIMINARE LIFERNALISMI MATERIA DESCRIPTION CONTRACTOR MATERIA DECISIO LIMINARE LIFERNALISMI MATERIA DECISIO LIMINARE LIFERNALISMI

MANUAL MEDITA LANGUAGE LANGUAGE MEDITAL MEDITA LINGUAGE LINGUAGE

DESIGN FORS DESIGN DESIGNED AND A PROPERTY OF STREET, MARKS OF SECURED SPECIAL SECURITY SECUR DESCRIPTION DESCRIPTION OF LABOUR

Trends in Infant Bedding Use: National Infant Sleep Position Study, 1993-2010

- Investigated trends in bedding practices Quantify the use of potentially hazardous bedding such as pillows, quilts, comforters, or loose bedding
- · National Infant Sleep Position study, 1993-2010
- · Concluded that:
 - Bedding use declined but remained a widespread practice (85.9% in 1993-1995 to
 - 54.7% in 2008–2010)

 Bedding use was also often reported in conjunction with other unsafe sleep practices "For 2007 to 2010, the strongest predictors of bedding use were young maternal age, non-white race and ethnicity, and not being college
- · More intervention is necessary

	% linting" (br.)+ > 4260	Gyly III	400 (80%-27)
Secret 40. Y			
<38	10.4	1.00	2101 0 35-330
29.29	36.7	130	110 (000-120
+9	90.7	Sec.	- 040
Service and electric			
Det	47	190	118 0 82-420
Indone	47.0	.140	187 (194-4.5)
Block .	76.0	£30	240 PM-240
White	46.0	No.	Bet
Methods who make			
Takes Study (1985-burner)	12.6	286	210 10 40 - 3.70
Triply extend or IEST her.	96.0	196	109 108-439
Simo talkge	36.7	100	100 May -1 20
barrigo andres rissen	444	160	947
infrast legal, with			
48	36.6	130	
9-16	16.4	190	1.84 (4.15-1.96)
0.16	31.3	No.	- Aur
intac grown			
Names	20.0	1.00	110 030-120
Mile	86.9	947	0.0
Brakeric Stella, et 75° auk.			
No.	50.0	160	100 1000 -120
No.	93	845	Bell
Free code			
The .	36.7	Aut .	No.
No.	30.0	196	106 0 80-0 20
forgrafia rigin			
were .	46.0	1.60	100 (0.00-) (0.00-)
Now Freshold	96.0	196	110 (084-135
Mrs Miwski	20.0	100	X80 925-4.30
Such.	Set	1.00	101 647 4 9
WOME	9.7	346	60
Borma section			
1050	0.7	190	100 KIN-130
1996	36.0	100	127 (0.86 -1.26
160	- MCN	110	111 (19-13)
			240

Shapiro-Mendoza et al. (2015)

Trends and Factors Associated With Infant Bed Sharing, 1993-2010: The National Infant Sleep Position Study

- Investigated trends of infant bed
- What factors might affect the practice
- 18,986 people given phone survey from 1993-2010
- · Concluded that:
 - An average of 11.2% of participants said sharing a bed with their infant was a usual practice
 - Bed sharing increased over the study period (6.5% to 13.5%)
 - Factors associated with infant bed sharing:
- Overall, these factors may help implement new intervention practices to help change behavior.

Colson et al. (2013)

Trends and Factors Associated With Infant Sleeping Position

- · Investigated trends and factors associated with choice of infant sleeping position
- · National Infant Sleep Position study, 1993-2010
- Concluded that:
 - "For the 15-year period, supine sleep increased and prone sleep decreased for all infants, with no significant difference in trend by race."
 - "Choice of sleep position could be explained almost entirely by caregiver concern about comfort, choking, and advice.
 - We need to reach the populations at risk with messages that address concerns about infant comfort and choking

Colson et al. (2009)

Jennifer Canter MD MPH FAAP - Child Abus Pediatrician - Maria Fareri Children's Hospit

Integration and Collaboration

New York State Perinatal Quality Collaborative (NYSPQC):

To provide the best and safest care for women and infants by preventing and minimizing harm through the translation of evidence-based practice guidelines to clinical practice.

NYSPQC Safe Sleep Project will focus on improving safe sleep practices to reduce

- · Collaborating across hospital teams to share and learn;
- · Implementing policies to support/facilitate safe sleep practices;
- · Educating health care professionals so they understand, actively endorse and model safe sleep practices; and
- · Providing infant caregivers education and opportunities so they have the knowledge, skills and self-efficacy to practice safe sleep for every sleep.








State, Hospital & Community Collaboration

Kacica M, Lawless K, Grippi C, Crockett E. Safer Sleep for Babies (Part 1): State, Hospital and Community Collaboration

New York State Perinatal Association Conference, Albany, NY, June 2017. Intended audience: Perinatal health care professionals.





Presentation Objectives

- Describe the prevalence of infant mortality in NYS, with a specific focus on cases related to an unsafe sleep environment.
- Review the American Academy of Pediatrics recommendations for creating a safe sleeping environment for infants.
- Present the statewide work focused on safe sleep being led by the New York State Department of Health, its goals, methods, and results.



Presentation Objectives

- Share information on the experiences of key partners participating in the New York State Infant Mortality Collaborative Improvement and Innovation Network (NYS IM-CoIIN), including NYS birthing hospitals and community-based organizations.
- Identify and review best practices and resources developed as a result of these efforts.
- Provide answers to audience questions, and facilitate discussion as appropriate.









Infant Mortality in NYS

June 6, 2017

June 6, 2017

- Infant mortality, or the death of infants under one year of age, is a fundamental indicator for the overall health and wellbeing of a community.
- NYS has made progress by reducing its infant mortality rate from:
 - . 6.0 deaths per 1,000 live births in 2002, to
 - · 4.5 deaths per 1,000 live births in 2014.




Infant Mortality in NYS There are major racial and ethnic disparities in infant mortality rates. In 2014, the mortality rate among infants born to Black, non-Hispanic mothers (8.4 per 1,000 live births) was more than twice as high as the rate for infants born to White, non-Hispanic mothers (3.5 per 1,000 live births). Infant Mortality Rate by Racial/Ethnic Group, New York State, 2002-2014 Infant Mortality Rate by Racial/Ethnic Group, New York State, 2002-2014 White Non-Hispanic Black Non-Hispanic Healthy People 2020 Goal


Infant Mortality in NYS

- Sudden unexpected infant death (SUID) is the death of an infant less than one year of age that occurs suddenly and unexpectedly where the cause of death is not immediately apparent prior to the investigation.
- SUID includes deaths resulting from:
 - · Sudden Infant Death Syndrome (SIDS);
 - Sleep-related causes of infant death including accidents related to where or how the infant slept, such as suffocation, entrapment, or strangulation; or
 - · Unknown causes of death.



Infant Mortality in NYS • The ~100 infants who died suddenly and unexpectedly in New York State during 2014, are enough to fill five kindergarten classrooms. Department of Health









Department of

Kacica M, Lawless K, Grippi C, Crockett E. Safer Sleep for Babies (Part 1): State, Hospital and Community Collaboration

AAP Updates to Safe Sleep Guidelines

· There are 19 recommendations

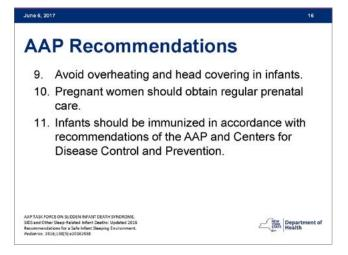
June 6, 2017

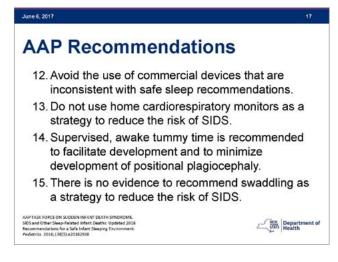
- There are no contradictions to previously issued AAP recommendations
- 15 of the recommendations are "clinical"
- 4 of the recommendations are health policy related



AAP Recommendations 1. Back to sleep for every sleep. 2. Use a firm sleep surface. 3. Breastfeeding is recommended. 4. It is recommended that infants sleep in the parents' room, close to the parents' bed, but on a separate surface designed for infants, ideally for the first year of life, but at least for the first six months.

AAP Recommendations 5. Keep soft objects and loose bedding away from the infant's sleep area to reduce the risk of SIDs, suffocation, entrapment and strangulation. 6. Consider offering a pacifier at nap time and bedtime. 7. Avoid smoke exposure during pregnancy and after birth. 8. Avoid alcohol and illicit drug use during pregnancy and after birth. AAPTASKIPICKOM SUDDIN MEANT ERATH SYNDROME. Stös and Other Sleep-Related Infant Centre: Updates 2016 Recommendations for a Set Infant Sleeping Invisionment. APPLASKIPICK ON SUDDIN MEANT ERATH SYNDROME. Stös and Other Sleep-Related Infant Centre: Updates 2016 Recommendations for a Set Infant Sleeping Invisionment. APPLASKIPICK ON SUDDIN MEANT ERATH SYNDROME. Stös and Other Sleep-Related Infant Centre: Updates 2016 Recommendations for a Set Infant Sleeping Invisionment. APPLASKIPICK ON SUDDIN MEANT ERATH SYNDROME. STOSMAN STORMAN S

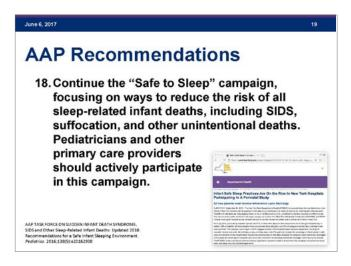


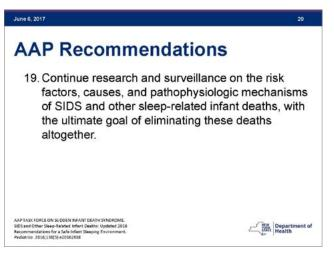


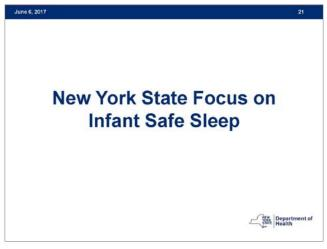




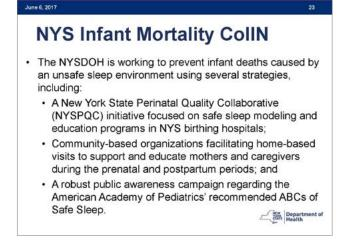








NYS Infant Mortality CollN Since 2015, the NYSDOH has participated in a national Infant Mortality Collaborative Improvement and Innovative Network (IM-CollN). The NYS IM-CollN addresses infant mortality reduction through the improvement of safe sleep practices and the promotion of optimal health for women before, after and in between pregnancies.

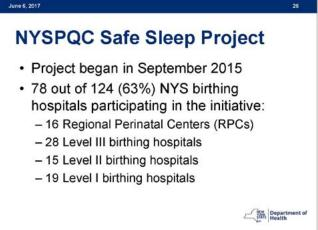


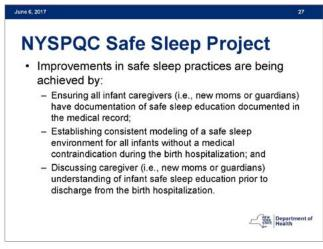


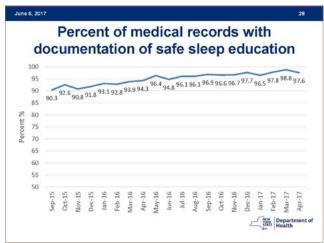


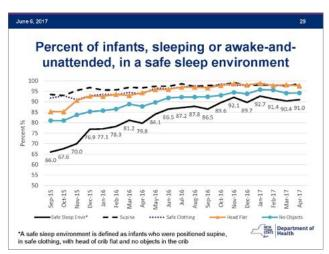


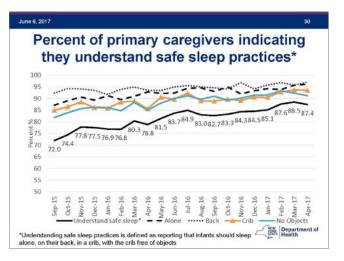
















NYSPQC Hospital Data Summary

Improvement has been seen in all project measures

June 6, 2017

- · Between September 2015 and April 2017:
 - The percent of medical records with documentation of education increased 8%;
 - The percent of infants in a safe sleep environment has increased by 38%; and
 - The percent of caregivers who understand safe sleep practices increased by 21%.

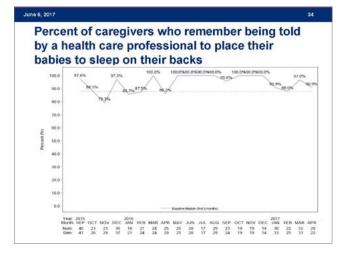


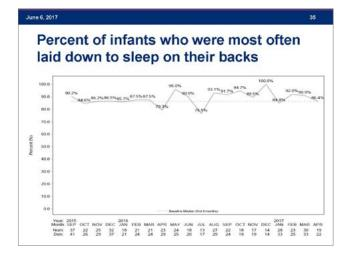


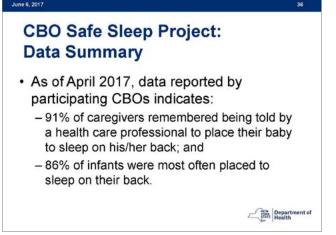
CBO Safe Sleep Project

- Seven community-based organizations (CBOs) are engaged in a safe sleep project.
- Home visitors from the CBOs provide education to their clients, including safe sleep education.
- Home visitors survey the primary caregiver after safe sleep education has been delivered to assess safe sleep practices and the effectiveness of education.


















Maimonides Medical Center

- A designated Regional Perinatal Center (RPC), a Level 1 Adult/Pediatric Trauma Center and a Stroke Center
- Number of deliveries 2016: ~8,600
- Number of NICU Admissions 2016: ~1,015
- · Located in the Borough Park section of Brooklyn
 - Diverse <u>community</u> and <u>employees</u>: almost 50% of community residents were born outside of the U.S.



The Safe Sleep Challenge

- Parents
 - Familiar with "Back to Sleep" but uncomfortable with other aspects:
 - · Avoiding "co-bedding"
 - · No objects in crib
 - Safe bedding (no pillows allowed)
 - Worried about "flat head"



The Safe Sleep Challenge

- · Health care providers
 - · Resistant to keeping crib flat:
 - · Issues around staffing
 - Environment of the nursery units (ability to easily see babies in certain areas of nursery)
 - Beliefs about "reflux"
 - · Resistant to keeping items out of cribs:
 - · Feeding bottles
 - · Handmade blankets



Safe Sleep Education for Staff

- First need education/guidance re: incorporating safe sleep practices for staff:
 - All RNs in nursery & NICU (small groups)
 - Residents (Grand Rounds)
- · Heightened awareness in units:
 - Signs (in all perinatal units)
 - Added to electronic medical record
 - · "Safe Sleep Champions"











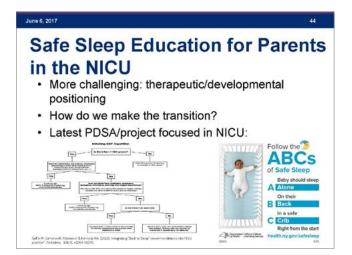
Safe Sleep Education for Parents in Mother-Baby Unit

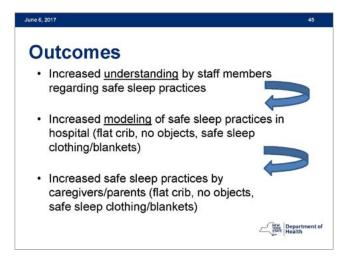
 Emphasized the need to use safe sleep practices when infant is <u>"asleep and</u> unattended"

June 6, 2017

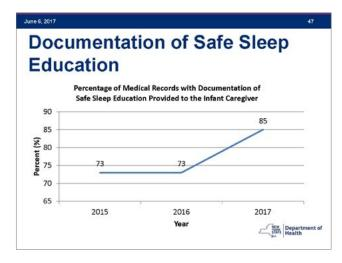
- "Tummy time" and interacting with infant are very important!
- Education on admission to Mother-Baby Unit due to rooming-in

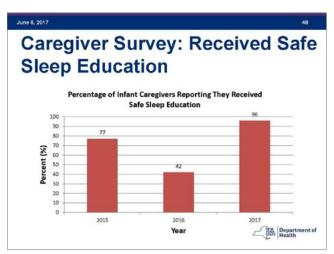
















Summary

June 6, 2017

June 6, 2017

- Health care providers need education regarding current safe sleep recommendations
- Education should not be limited to RNs, but should include all providers that interact with patients in the perinatal setting
- Cultural considerations must be taken into account, but with focused education of caregivers, safe sleep practices can be increased/improved



REACH CNY, Inc.

- Community-based Perinatal Network, primarily serving Onondaga and Oswego Counties
- Currently a Maternal Infant Community Health Collaborative (MICHC) provider in both counties
- Oswego County Opportunities provides Community Health Worker services (Oswego County)
- Participating in the Safe Sleep CoIIN fit well with our ongoing safe sleep education efforts
 - · Working with families and caregivers
 - · Working with the community



Safe Sleep Education

- Nothing can take the place of doing a physical demonstration in the home, with a Pack n' Play, or the family's own crib, bassinet, or other sleep space, using a doll or their infant... to model and talk about safe sleep
- The vast majority of the families we serve follow many safe sleep measures most of the time
 - Our CHWs focus on positive reinforcement and empathetic risk-reduction education



Safe Sleep Education

- Communication about safe sleep can begin with reflective questions such as:
 - What are your plans for your baby's sleeping habits?
- Be mindful of the power of intergenerational perspectives and cultural beliefs, and address them with sensitivity and honesty.



Safe Sleep Education

- A common example: neighbors and relatives telling new parents 'My children slept on their tummies and they were fine.'
 - Share that MUCH has been LEARNED since the 1990s.
 - Share that parents have the power to use what has been learned to keep their babies safer.









Safe Sleep Education

 Recognize that parents/caregivers are bombarded with marketing of products and images of behaviors that do not meet AAP safe sleep recommendations.



Collaboration: Essential & Ongoing

- Locally we have long collaborated with many of the entities involved in the NYSPQC
- Strong collaborations with local Health Departments, NYS Sudden Infant and Child Death Resource Center (CNY Office), home visiting and CHW service providers, hospitals, others
- Special projects funded by foundations:
 - · CJ Foundation for SIDS
 - CNY Community Foundation—annual SIDS mini-grant opportunity

 Properturent of Propertu

June 6, 201

June 6, 2017

57

Collaboration: Essential & Ongoing

- Local data is communicated to the public...as a response
- Safe sleep campaigns are renewed and highlighted
- Newer methods such as social media are now used



Help for Families with Limited

- Starting in 2005, REACH CNY became an affiliate of the national Cribs for Kids Program
- · Currently average 120 cribs per year

Resources

- Distributed through direct-service home visitors, social workers, or hospital birthing units
- Onondaga County Health Department has an arrangement with DSS: Upon HD referral, DSS provides funds (for crib purchase) to families on full Public Assistance—
- Many families need help, our program is a "last resort"

Department of Health

June 6, 2017

59

Help for Families with Limited Resources

- REACH CNY staff provide safe sleep education for home visitors, who can then refer families who need a crib
- The limiting factor: Raising the funds to buy cribs
- Ordering portable cribs directly from Cribs for Kids works well for us
- A community partner stores cribs for us



60

Best Practices / Resources

When REACH CNY provides "Safe Sleep & Cribs for Kids" training, we provide the organization a thumb drive with these files:

- PowerPoint presentations (from Cribs for Kids, with some local additions)
- The file for a "flip book" of key safe sleep talking points that many home visitors find useful
- A file containing web links to key info online, which allows them to reference info and to print out educational materials
- REACH CNY's Cribs for Kids Program information: Guidelines, procedures, referral form, etc.

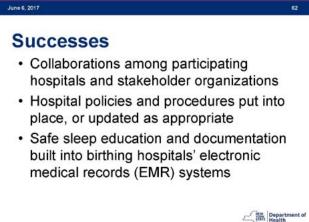












Collaborating for Success • Participate in NYS Child Fatality Re

June 6, 2017


- Participate in NYS Child Fatality Review Team through SIDS grant contractor
- Collaboration between NYSPQC hospitalbased safe sleep project and OCFS safe sleep project
- Sharing and cobranding media with partner organizations



Engaging Prenatal Providers

- Commissioner letter sent to obstetricians and nurse midwives statewide
- Educate and reinforce safe sleep messages prior to delivery





New York State Public Health Law was amended in July 2016 to include language that requires birthing hospitals and birthing centers to distribute infant safe sleep information to all maternity patients, including information on crib safety.















TESTIMONIAL

"Our relationship with the Regional Perinatal Center (RPC) has only gotten stronger over the years, in large part because of the good communication and good rapport between us," says Dr. Robert Bonvino, MD, who works with the Nicholas H. Noyes Memorial Hospital, RPC-affiliate birthing hospital. "The reason behind our success is simple: better communication equals better patient care, which equals better patient outcomes. That's something we all want to achieve."

Click Here to go directly to PART 2





Health Equity

Heinrich P.

Improving Safe Sleep Is Not Enough: We Must Also Reduce Disparities

NYSPQC Safe Sleep Project Learning Session. June 2017. Intended audience: Health care professionals.









- Slides adapted from those presentation at Diversity Rx Annual Meeting Pre-Conference Workshop March 11, 2013. "Proven Strategies for Bringing Equity into Quality Improvement" by Angela Marks, MSEd, Patricia Heinrich, RN, MSN, Sunita Mutha, MD
- · HRSA Maternal & Child Health Bureau (MCHB)
- NICHQ Infant Mortality Team

NICHQ



Objectives

- Define what a health equity lens is and how it can be used to reduce disparities in SUID
- Describe specific ways to modify rapid cycle improvement when focusing on equity
- Convince you that EXPLICITLY using a health equity lens is critical to quality improvement efforts

NICHQ





Assumptions

- Focusing on inequities in health care delivery; will not directly address other important factors that contribute to inequities in health
- Varying levels of QI experience and expertise present today



Take home points

- · QI is different when the lens is equity
- Baseline data is essential; have to know the direction and scale of the disparity at the start
- There is a proven approach for improving equity that consists of:
 - > Proven processes
 - > Proven changes and interventions
- It is essential that you share what you learn



Words Matter

Disparity vs Equality vs Equity

- Equality: Assumes that everyone is equal and receives equal treatment
- Disparity: Acknowledges differences, but places no judgments on those differences (value-free)
- Equity: Acknowledges differences, and additionally acknowledges systemic injustices that influence outcomes that need to be addressed in order to prevent differences based on differential experiences



What is a Health Equity Lens?

- A new way of viewing common scenarios
- · A critical lens for how we do the work we do
- A challenge to do better, work smarter, be fairer in how we work towards improving healthcare for all
- A promise to remember that when we say that the system is perfectly designed to get the results it gets, that this means we are working in a system designed to create and promote health inequities

NICHQ







What do we call this?



"Interaction Institute for Social Change | Artist: Angus Maguire." NICHQ

Equality



Everyone gets the same amount regardless of actual need.

"Interaction Institute for Social Change | Artist: Angus Maguire." NICHQ

What do we call this?



"Interaction Institute for Social Change | Artist: Angus Maguire." NICHQ

Equity



Everyone gets the amount they need to be able to enjoy the game.

"Interaction Institute for Social Change | Artist: Angus Maguire." NICHQ

But is that all there is to the story?

What if the story is more complex?



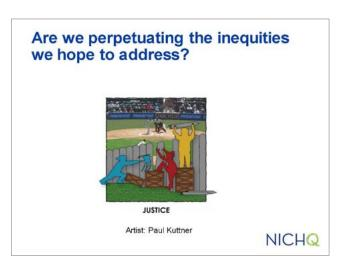
NICHQ








What assumptions are we making in the story we're telling? FQUALITY FQUITY Artist: Paul Kuttner



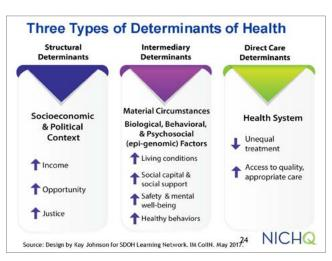




Be clear about disparities, SDOH, and equity

- · Not all health differences are health disparities.
- Health disparities are systematic, plausibly avoidable health differences according to income, race/ethnicity, religion, or socioeconomic position.
- Disparities in health and its determinants are the metric for assessing health equity.
- Health equity is the principle underlying a commitment to reducing disparities in health and its determinants.
- Health equity is social justice in health.

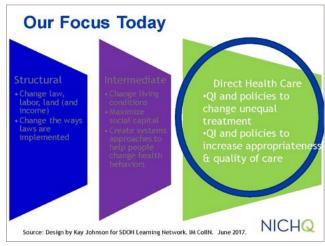
Source: Braveman et al. Health Disparities and Health Equity: The Issue Is Justice. Am J Public Health. 2011;101:5149-55.















Take home points

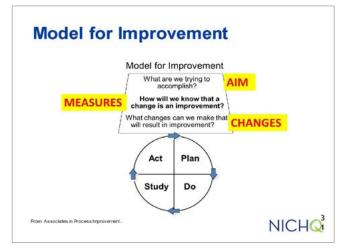
- · QI is different when the lens is equity
- Baseline data is essential; have to know the direction and scale of the disparity at the start
- There is a proven approach for improving equity that consists of:
 - > Proven processes
 - > Proven changes and interventions
- It is essential that you share what you learn

NICH C







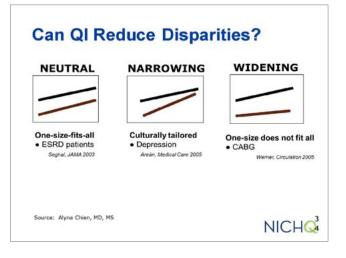


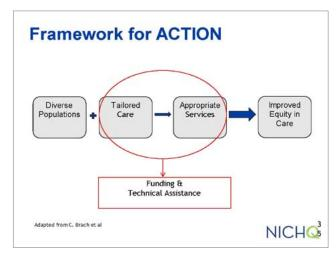



Achieving Equity

- Many causes, many solutions
- Must move beyond diagnosing the problem
- Need more examples of what works







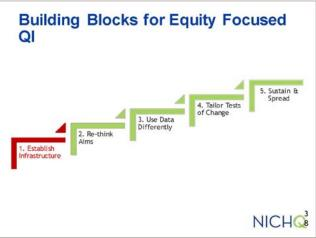






Heinrich P. Improving Safe Sleep Is Not Enough: We Must Also Reduce Disparities







Building Your Team Who is included as part of your QI team? How are you incorporating the communities in which inequities exist? Important considerations when focusing on equity: Strong QI fundamentals allows for a broader focus Understanding of cultural, contextual, community factors (staff and/or patient involvement) Consider the need for greater analytic skills for use with potentially more complex data Inclusion of diverse staff to get multiple perspectives Clinical champions and Leadership are key Patient representation is essential

"Coming together is a beginning, staying together is progress, and working together is success"

-Henry Ford

NICHQ

Essential Skills for a Quality Improvement Leader (by Julie Kliger)

- 1. Setting a vision and goals.
- 2. Communicating strategically for commitment.
- 3. Creating an environment that encourages constructive accountability and constructive conflict.
- 4. Removing barriers to success.
- 5. Coaching (versus telling).
- 6. Celebrating success and failures.
- 7. Earn the trust...
- 8. Working from self awareness
- 9. Working with and through others.

Source: http://www.beckershospitalreview.com/quality/9-essential-skills-of-a-healthcare-guality-improvement-leader.html

NICHO








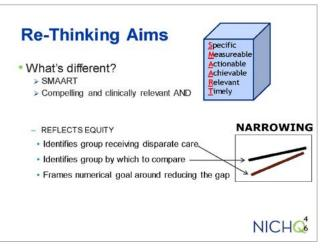
NICH

Heinrich P. Improving Safe Sleep Is Not Enough: We Must Also Reduce Disparities





AlM: Why the Change is Desired Aim addresses the gap between where your team knows they are now, and where the team wants to be —it speaks to a known performance deficiency in an important process. Should be crafted to reflect Equity Identify group (s) receiving disparate care Identify group by which to compare Frames numerical goal around reducing the gap Gap = opportunity for improvement



Re-Thinking Aims: Infant Mortality

By July 2018, reduce the SUID mortality rate by 10% relative to baseline

By July 2018, reduce relative disparity between white and non-Hispanic Blacks for SUID by ≥10%



Re-Thinking Aims: Safe Sleep

By July 2018, increase the number of mothers who follow ABCs (alone, on back, in crib) of Safe Sleep

By July 2018, reduce relative disparity between white and non-Hispanic Black who follow ABCs (alone, on back, in crib) of Safe Sleep

For this to be a SMART AIM - What is missing?









Improving Safe Sleep Is Not Enough: We Must Also Reduce Disparities

Re-Thinking Aims: Common Questions

- · What do we do if we don't have a a comparison group at our organization? > Use national benchmark
- What is an appropriate goal?
 - > Consider a percent improvement from baseline data
- How do I know if there are enough individuals in a given "group" to effectively compare?
 - > Look at demographics to get a sense of baseline population, consider adding additional sites, or use rolling averages




Reviewing Your Aim Statement

- > Does your aim explicitly address health equity?
- > Are there known disparities related to race/ethnicity, income, geography, or sexual orientation? Does your aim identify groups receiving disparate care?
- > Does your aim identify group by which to compare?
- > Does your aim frame numerical goal around reducing the gap?
- > Does your aim make assumptions about the population that might be incorrect?
- > Are you sure the identified goals are consistent with the beliefs, values and preferences of the target population?

Don Berwick, "nothing about us without us "

NICHQ





REAL Data*

- "You can't fix what you can't measure"
 - > Measuring disparities: stratify quality measures by race, ethnicity, language..
- Infrastructure:
 - > Fields in an EHR
 - > Mechanisms to combine data from unlinked systems
 - > Training staff to collect and use



"In God we trust; all others bring data" - W. Edwards Deming

AHRQ: Race, Ethnicity, and Language Data: Standardization for Health Care Quality Improvement http://www.ahrq.gov/sites/default/files/publications/files/iomracereport.pdf



Establishing Measures

- Establishing Measures
- > Are you capturing important sociodemographic information as part of data collection?
- > Are you stratifying appropriately by important demographic, geographic or other factors (not just race and ethnicity)?
- > Can you track progress towards health equity with the measures you have chosen?









Improving Safe Sleep Is Not Enough: We Must Also Reduce Disparities

Use Data Differently

Defining Project Measures

- · Relates to aim (i.e. the results you seek)
- Data are available
- · Manageable # and ability to collect frequently
- Mix of process, outcome, and balancing
- Pay attention to measures specific to populations who experience inequities
- Process measures: May include support services such as interpreter services provided, staff training, consideration of implicit bias
- Outcome Measures: Not necessarily limited to health outcomes, may focus on utilization, referral, uptake, and access to care

** NQF Disparities Measures, or other sources may be a place to start consideration of additional or new measures




Using Data Differently

Collecting & Monitoring Data - What's different?

- Involvement of key players
- Methodological considerations
- Project measures ongoing stratification
- PDSA measures patient characteristics accounted for.







Analyzing by Socio-demographics



Stratifying Health Care Quality Measures Using Socio-demographic Factors

Minnesota Department of Health Report to the Minnesota Legislature 2015

NICHQ

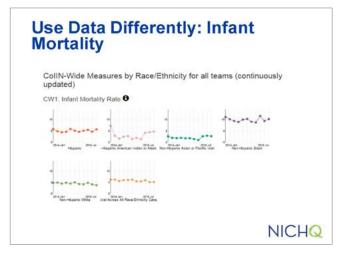
U Chart of Intent Mortiality Rate per 1,000 Births in 2014 for All States in COC Worker Linear Intent Born Chart Fines Date U Chart of Intent Mortiality Rate per 1,000 Births in 2014 for All States in COC Worker Linear Intent Born Chart Fines Date U Chart of Intent Mortiality Rate per 1,000 Births in 2014 for All States in COC Worker Linear Intent Born Chart Fines Date U Chart of Intent Mortiality Rate per 1,000 Births in 2014 for All States in COC Worker Linear Intent Born Chart Fines Date U Chart of Intent Mortiality Rate per 1,000 Births in 2014 for All States in COC Worker Linear Intent Born Chart Fines Date U Chart of Intent Mortiality Rate per 1,000 Births in 2014 for All States in COC Worker Linear Intent Born Chart Fines Date U Chart of Intent Mortiality Rate per 1,000 Births in 2014 for All States in COC Worker Linear Intent Born Chart Fines Date U Chart of Intent Mortiality Rate per 1,000 Births in 2014 for All States in COC Worker Linear Intent Born Chart Fines Date U Chart of Intent Mortiality Rate per 1,000 Births in 2014 for All States in COC Worker Linear Intent Born Chart Fines Date U Chart of Intent Mortiality Rate per 1,000 Births in 2014 for All States in COC Worker Linear Intent Born Chart Fines Date U Chart of Intent Mortial Mortial Fine Chart Fines Date U Chart of Intent Mortial Mortial Fine Chart Fines Date U Chart of Intent Mortial Mortial Fine Chart Fines Date U Chart of Intent Mortial Fines Date Fines Date U Chart of Intent Mortial Fines Date Fines Date U Chart of Intent Mortial Fines Date Fines

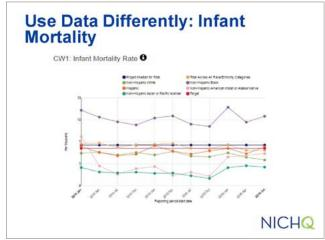
treated of the control of the contro





Heinrich P. Improving Safe Sleep Is Not Enough: We Must Also Reduce Disparities





Use Data Differently: SS Education

PDSAs:

- 1) Prenatally Nurse Joe will talk to of all of Dr. Sarah's patients about safe sleep and inquire if they have/need a crib
- 2) All L&D nurses will review safe sleep education immediately after birth
- 3) Dr. Sarah will reinforce this education before discharge home Measures:
- 1) How many pregnant moms did Joe counsel about the importance of the SS?
- 2) How many patients did L&D educate?
- 3) How many moms did Dr. Sarah remind how important it is to practice safe sleep at home?



Use Data Differently: Safe Sleep

Measure	Measure Name	Description	Calcul	ation	Collection Method & Frequency	How will you stratify this measure?	Goal/ Target
Type			Numerator	Denominator			
Process	Sleeping in a Crib	Infants whose moms report following body slept in a crib all of the time in the last 2 weeks	# women who answer yes to Q "Did your baby sleepin a crib all of the time"	All women surveyed by CBO	Survey (Monthly)	X Race/ethnicity Preferred language Liberacy Income Gender Education level Other;	95%



Use Data Differently: Reported Sleeping in Car Seat

% who report baby slept in car seat



Using Data Differently

- · How is data being analyzed?
- Are there ways to stratify by important subgroups?
- Are health equity gaps changing along with overall outcomes?

NICHQ







Improving Safe Sleep Is Not Enough: We Must Also Reduce Disparities

Using Data Differently: Common Questions

- What is considered a "big enough" sample?
- · What can we do if we don't have REAL data?
- How do we get buy-in for burden of more data collection?





REAL Data

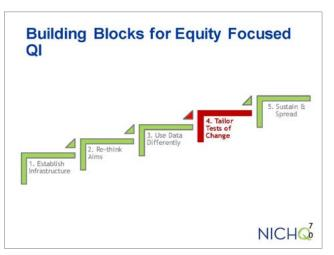
- Resources for REAL Data Collection
 - > Health Research and Educational Trust (HRET) Disparities Toolkit
 - > Race, Ethnicity, and Language Data: Standardization for Health Care Quality Improvement (IOM)



HRET Disparities Toolkit







Selecting Changes

- > Do the changes in the change package address cultural congruence language barriers, or systemic oppression?
- > Do the changes advantage certain groups?
- Is there an explicit focus on potential vulnerable populations
- > EXAMPLE: IM CollN Safe Sleep
 - ABCS of Safe Sleep AAP recommends:

 - Alone On their Back

 - What if the family believes in "a family bed"? Or can't afford a separate sleep space?
 - · What if mom is breastfeeding and exhausted?



Cycle of Change

- Testing Changes
 - > Are changes being tested in populations where disparities exist?
- Implementing Changes
 - Are changes being implemented in a way that further disadvantages vulnerable groups?
 - > EXAMPLE: Educational tools that are not developed at appropriate grade level, or not translated
- Spreading Changes
 - > Is there an explicit focus to ensure changes spread to hard to reach populations?
 - > Do the changes work in multiple populations?
 - > Are there balancing measures continuing to be tracked to ensure spread of changes doesn't increase disparities?

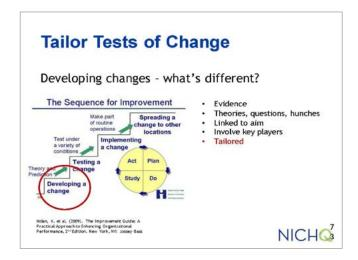




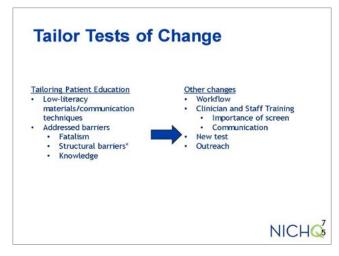


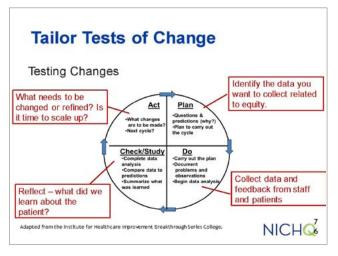


Heinrich P. Improving Safe Sleep Is Not Enough: We Must Also Reduce Disparities









Tailor Tests of Change: Common Questions

- How do we figure out how best to tailor changes?
- How can we engage patients in QI initiatives?












Heinrich P. Improving Safe Sleep Is Not Enough: We Must Also Reduce Disparities



Sustain & Spread

Key Ingredients:

- Leadership
- · Proven changes and information about changes
- Infrastructure training/technical support, resources, system for knowledge management
- Communication Plan
- · Measurement & Feedback System
- * Keep in mind: One size does not fit all *

Framework for Spread: From Local Improvements to System-Wide Change, in IHI Innovation Series white paper, Institute for Healthcare Improvement; Cambridge, MA; 2006







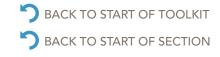


3 uali

Quality Improvement Tools







Contents Click on titles/page numbers to go to directly to each section

a. Introduction & Driver Diagrams

	i. Introduction	83
	ii. NYSPQC Safe Sleep Project Driver Diagram	85
	iii. NYS Safe Sleep IM CollN Driver Diagram	86
b. Qu	uality Improvement (QI) Tools	
	i. Heinrich P. <i>Introduction to Improvement 101. NYSPQC Safe Sleep Project QI Training Webinar</i> . September 2015. Intended audience: Public health and health care professionals.	87
	ii. AIM Statement Worksheet	97
	iii. PDSA Tutorial	98
	iv. PDSA Worksheet	101
	v. QI Variation Shifts and Trends	102



Introduction & Driver Diagrams Introduction

Data and quality improvement tools are important components of the NYSPQC model. The NYSPQC Safe Sleep Project used the <u>Institute for Healthcare Improvement's Breakthrough Series</u> (BTS), a learning model that has been modified to meet the requirements and unique needs of this topic and context. Additionally, the project uses the Model for Improvement, a change model developed by the Associates in Process Improvement. Both the BTS and <u>Model for Improvement</u> have demonstrated effectiveness in this and previous NYSDOH projects. By using these models, the NYSPQC assists participating teams with embedding strategies to measure and address disparities in care and outcomes throughout the process. A BTS Collaborative is a vehicle for identifying, testing, and spreading changes that are effective for improving care and outcomes for defined populations. The quality improvement tools in this section are key tools used by participating hospitals and organizations to achieve desired goals. Additional data collection and quality improvement tools can be found on the NYSPQC website: www.nyspqc.org.

Driver Diagrams

"A Driver Diagram serves as tool for building and testing theories for improvement."

The Driver Diagram is a graphic prediction of the changes that need to be accomplished to achieve the AIM within your system. These changes are grouped together in categories labeled "Drivers" because they 'drive' the achievement of your main goal.







Introduction & Driver Diagrams

Steps to Develop Your Driver Diagram

- **STEP 1 –** Work as a team to assure all members understand/agree on goals and how they contribute to achieving them.
- **STEP 2 Clarify Your AIM.**
- **STEP 3** Brainstorm "What changes can we make that will result in an improvement?"
- **STEP 4 –** Cluster the ideas together to see if any groups of ideas represent a common driver.
- **STEP 5** Expand the groups of ideas to see if new drivers come to mind.
- **STEP 6** Logically link together the groups of ideas into a Driver Diagram format.



NYSPQC Safe Sleep Project Driver Diagram

Health care professionals endorse and model safe understand, actively sleep practices

Infant caregivers have the safe sleep for every sleep self-efficacy to practice knowledge, skills and

community to support **Engage and activate** infant caregivers, safe sleep

AYS by improving safe sleep practice

September 2016, we AIM to

or infants. To accomplish this, we with members from our OB and onatal care units) and work to nortality reduction strategies to

Policies support/facilitate safe sleep practices

.. ≥ 10% Increase in infants placed to caregivers prior to discharge, and 3.> 95% of caregivers reporting prior to discharge that they understand Document education for > 95% of safe sleep educational messages (infant to sleep alone, on back, in crib). sleep in a safe sleep environment

within facility and to Spread bright spots

other facilities

CHANGES

Medical and nursing staff model safe sleep practices in hospital before discharge

Standardized education and training for health professionals on current AAP guidelines for infant safe sleep, including promoting breastfeeding in a safe sleep environment Train and support healthcare professionals in using engagement techniques (e.g., motivational interviewing, teach back, etc.)

building, explains rationale behind recommendations and addresses misconceptions and Individualized education to families, encourages honest conversation and includes skill caregiver concerns on safe sleep Reduce barriers and provide families with needed supports to keep infants safe within the context of their daily realities

Parents offered teach back and provided written materials on safe sleep at pre-natal visits and classes, hospital discharge, lactation consultations, the post-partum visit, and newborn well

Utilize a harm reduction message on safe sleep

environment) promoted through all state agencies and programs that interact with pregnant women and families such as home visiting, WIC, injury prevention, substance abuse, child Safe sleep messaging and teachback (including promoting breastfeeding in a safe sleep welfare, breastfeeding promotion, immunization, housing assistance Safe sleep behavior is understood and championed by trusted individuals and groups who are influential in the lives of mothers, fathers, grandparents and other infant caregivers

Develop and implement culturally congruent education materials, social marketing/media messages and communication strategies on safe sleep in partnership with families and

Standardized policies, practices and reporting for infant deaths and death scene review

Hospital policy consistent with AAP guidelines and addresses the need for family centered

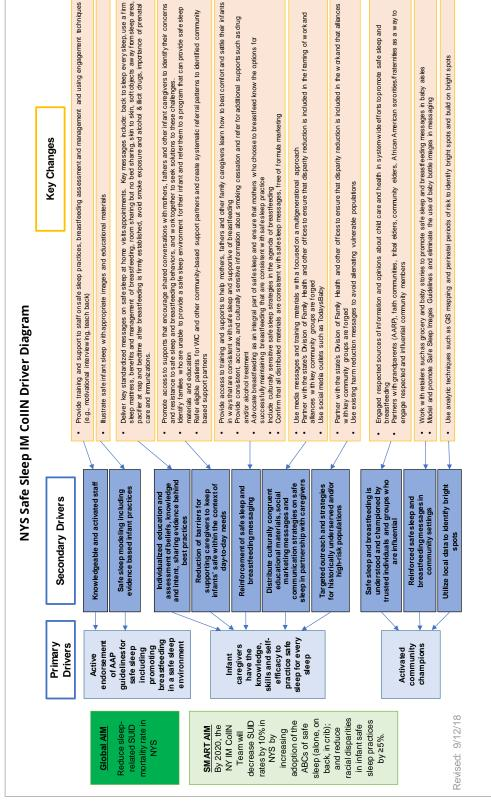
Identify high risk populations and implement a comprehensive plan to support individuals and families at greatest risk for sleep-related infant deaths to implement safe sleep practices

Utilize local data to identify bright spots within facility and across facilities in Collaborative

Build partnerships with families and activate champions within the community

AFE SLEEP

NYS Safe Sleep IM CollN Driver Diagram





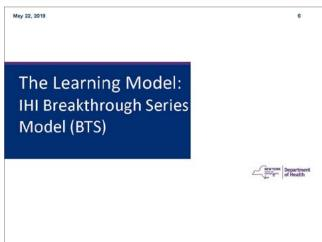


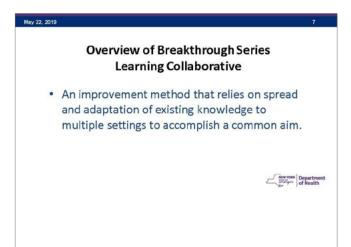



Heinrich P. Introduction to Improvement 101

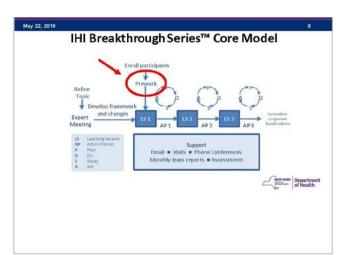
NYSPQC Safe Sleep Project QI Training Webinar. September 2015. **Intended audience:** Public health and health care professionals.















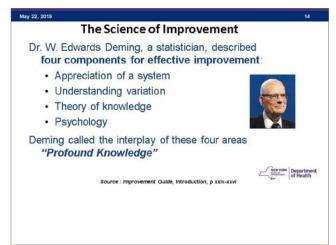


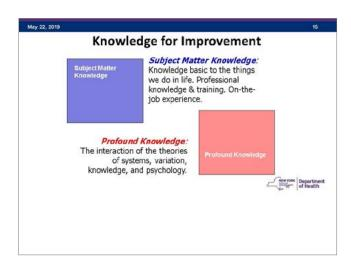
Heinrich P. Introduction to Improvement 101

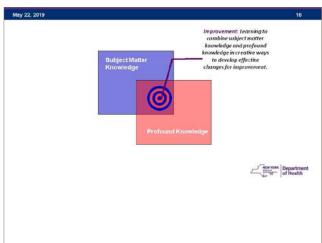










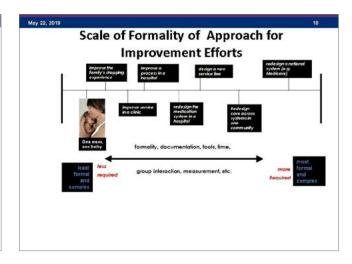




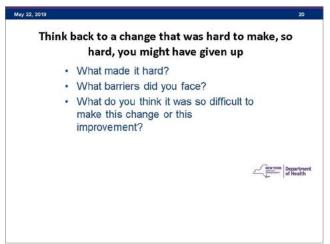


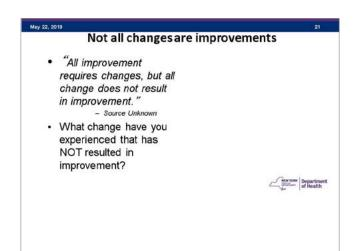
Heinrich P. Introduction to Improvement 101

Important Principles for Quality Improvement Customer Focus Systems and Process view Measurement of system and processes Motivation and Rewards of people Learning and Knowledge Pragmatic Use of Scientific Method


















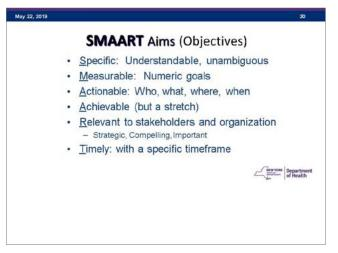








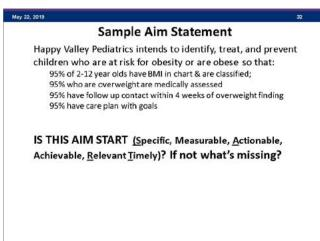


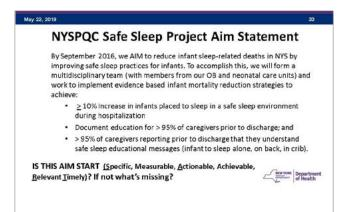





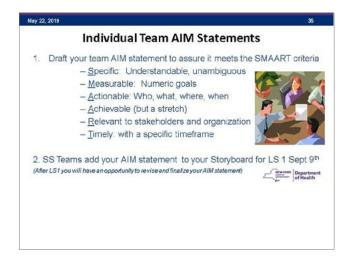










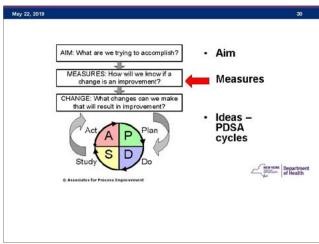


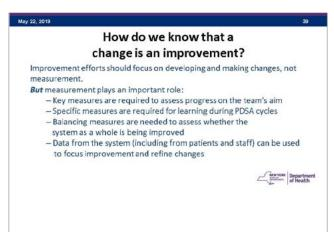


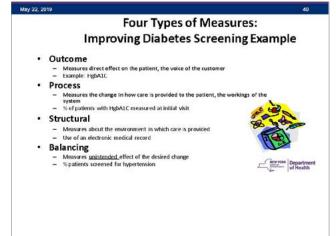


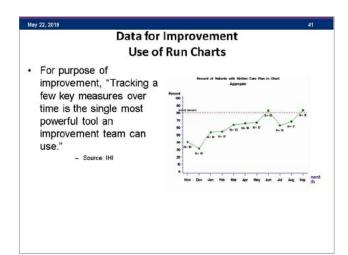


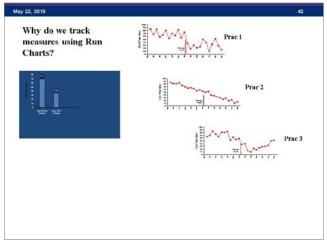














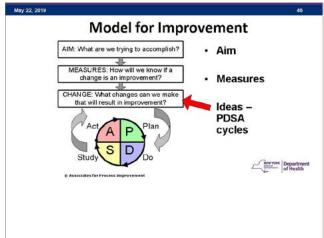



Heinrich P. Introduction to Improvement 101

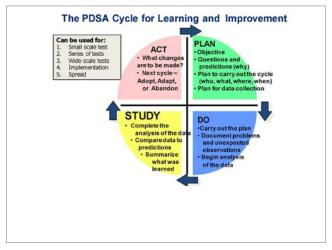
As pect Aim:	Improvement	Accountability	Clinical Research	
	Improvement of care	Comparison, choice, reassurance, spur for change	New knowledge	
Methods:	•			
Test observability	Test observable	No test, evaluate current performance	Test blinded	
Bias	Accept consistent bias	Measure and adjust to reduce bias	Design to eliminate bias	
Sample size	"Just enough" data, small sequential samples	Obtain 100's of available, relevant, data	"Just in case" data	
Flexibility of hypothes is	Hypothesis flexible, changes as fearning takes place	No hypothesis	Fixed hypethesis	
Too ting a trangy	Sequential tests	No tests	One large test	
Confidentiality of data	Data used only by those lavelyed in the improvement	Data available for public consumption	Research subjects' identifies protected	
	involved in the improvement	public consumption		urnal on

Measure	Numerator	Denominator	Data Collection	Data Collection Tool
Diximentation of Safe-Sloop Education	Number of medical records reviewed for either mothers or infants discharged home following birth copitalization with documentation of safe sleep eduration	Number of medical records reviewed for either mothers or infants discharged home following birth hospitalization	Each month the medical records of mothers or infants that were discharged the previous mouth are checked for documentation of safe sleep education	Documentation of Safe Sleep Education Form and Log
HospitalSafe Sleep Practices	Number of infants without medical contraindication sleeping or wake and wastended with safe sleep practices	Number of infants sampled	Each month sample at least 20 infants from the WCU, nursery and/or rooming-in using the crib check tool.	Orlb Check Tool
Sale Sleep Encodedge	Number of caregivers that checked understanding of	Number Caregirers Surveyed	Each months sample of 20 caregivers will be surveyed to check for understanding of safe	Caregiver Survey



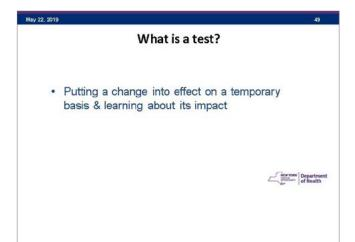


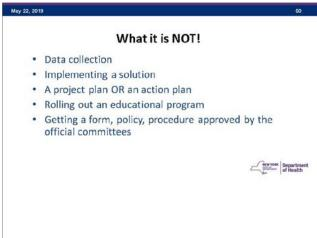


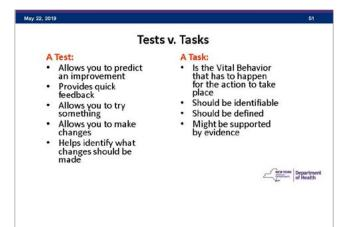


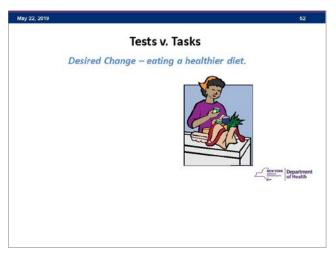





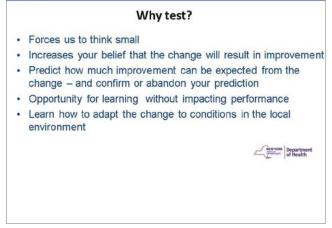










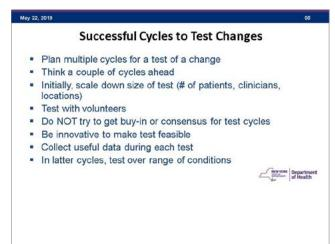





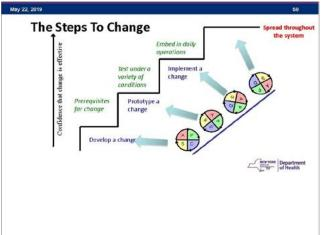



Introduction to Improvement 101

Why test? • Evaluate costs and side-effects of the change • Minimize resistance upon implementation • Localize a good idea to my practice setting • Allows you to see how to adapt and make changes before implementing • Provides a history for how you came to your end result







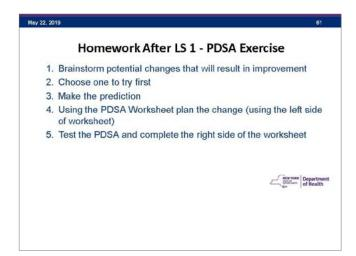









Heinrich P. Introduction to Improvement 101











AIM Statement Worksheet





Review of AIM Statement Worksheet

Tr. St. Lin
Hospital Team:
AIM Statement being reviewed:
Review the AIM statement for the components of a SMART AIM = Specific, Measureable, Achievable, Realistic and Timely:
1. SPECIFIC – Is the statemement precise about what the team hopes to achieve?
2. MEASURABLE – Are the objectives measureable? Will you know if the changes resulted in improvement?
3. ACHIEVABLE – Is this doable in the time you have? Are you attempting too much? Could you do more?
4. REALISTIC – Do you have the resources needed (people, time, support)?
5. TIMELY – Do you identify the timeline for the project – when will you accomplish each part?







PDSA Tutorial





NYSPQC PDSA Tutorial

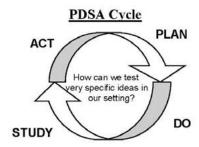


1. Gather ideas about what changes will lead to improvement

You need to understand some basic information about what are the existing challenges to caregivers using safe sleep practices every time infant is asleep. For example, are the challenges you are facing related to issues in how you provide education; role clarification, delegation, staff education, lack of leadership support, or tools and prompts? Consider who could offer insight into the particular area and ideas for improving it.

This is a "thinking" step that will help to explore the reasons why areas of practice have become less than optimal. Understanding barriers that prevent change will help you plan initiatives that anticipate and overcome barriers.

PDSA cycles are small tests designed to help you make progress toward a goal. Small tests do not necessarily mean small changes; rather, small tests represent small steps needed to achieve significant improvement.



2. Plan the PDSA Cycle

It is important to develop a detailed plan for your PDSA so that you know exactly what needs to occur in your DO phase (who will do it, which patients it will involve, and how you will track your progress). When planning, ask yourself the following questions:

- What are we testing?
- · Who are we testing the change on?
- When are we testing?
- Where are we testing?
- Who will implement the cycle?
- What is our measurement plan?

1







PDSA Tutorial

Don't forget to make a prediction.

Anticipating the impact of your cycle will help you to focus on

- Planning
- · Areas for improvement
- Clarifying measures
- · Being creative

When predicting, ask yourself, "What do you expect to happen?" Making a prediction will assist in anticipating what might come next and whether or not the cycle was a success or failure. If it did not go as planned it should not be seen as "a failure" but rather a learning opportunity — failed tests help plan subsequent tests, but for this to work your team must take the time to understand why (Study).

Don't forget to include measurement plan.

Integrate the study part of the PDSA into the daily routine as much as possible. What you measure to show if your PDSA resulted in an improvement may or may not be the same as the measures you use for the Collaborative reports. Usually the study part of the PDSA cycle can be an observation, or asking one of the team members their impression of how the test of change went. Build on existing systems when redesigning. What examples of success within your office can you learn from?

Example:

Goal: Increase caregiver education and buy-in for safe sleep practices in hospital and at home.

What is being tested: Mother Baby Unit is running a PDSA on use of a Safe Sleep Educational tool

Prediction: New tool will help build caregiver buy-in for safe sleep practices in hospital and at home

When/Where/Who: Nurse offers card to Mom on transfer from L&D to Mother Baby Unit.

Measurement: Nurse will report how mother's responded to the new tool.

3. Conduct the Cycle (DO)

Carry out the cycle, collect data and begin analysis. Don't forget to seek opinions about changes tested in this cycle.

Example:

Nurses gave the card to 5 new patients last Wed and reported patient response.

4. Analyze the Results (STUDY)

Studying the results allows you to answer the questions:

- · Was this change an improvement?
- If yes, do we need more information before implementing the change with others in the practice (e.g., Test again on different days with different staff)?
- If not, what have we learned from this test? What could we do differently next time to make it an
 improvement over the current system? What additional information do we need to achieve an
 improvement?
- Share your results: Plot data of key measures each week and display for others in the office to see.
 Seek input from everyone in your office.

2







Quality Improvement (QI) Tools PDSA Tutorial

Example: All 5 patients were interested and responded well to the messages on the tool. However, the nurse noted that 1 infant was transferred in bed with mother and 1 infant was transferred in a crib propped in side-lying position.

5. Decide What to Do Next (ACT)

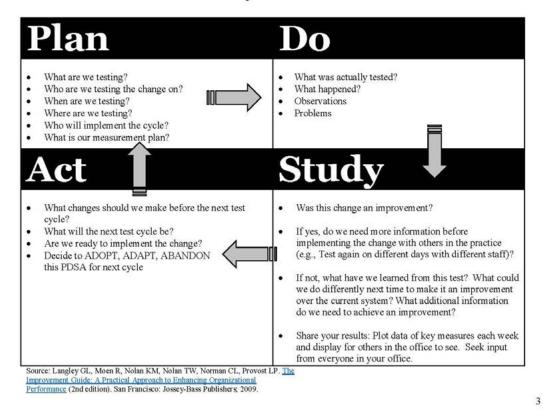
Identify what changes are to be made in the current cycle, from this, identify your next cycle. "The science in PDSA is in the act of reflection, learning from what one did. Those who want improvement to occur need to reserve specific times to ask, 'What did we learn, and how can we build on it?"

Decide if you want to Adopt, Adapt or Abandon your PDSA based on the results you've studied.

Example: The results of the nurse observation were discussed with the team who realized the education on transfer to MBU was "too late" and unsafe sleep practices had already occurred.

<u>Potential Next Cycles:</u> Plan **ADAPT** the PDSA by testing the use of the tool in L&D PRIOR to the delivery of the infant if possible (if not possible prior to delivery while mom is in early labor it will be done after delivery before the infant is asleep the first time). Education for L&D nurses is also needed and planned.

PDSA Cycle









PDSA Worksheet

				PDSA WORKSHEE	ĒΤ			
Plan Do	Full facility name:			Date of test:	Test Completion	Date:		
Tidii bo	Overall organization	on/project AIM:						
Act Study	tive of the test?							
7 tot Study								
PLAN:				DO: Test the changes.				
Briefly describe the test:				Was the cycle carried out as planned? ☐ Yes ☐ No Record data and observations.				
How will you know that the change is an im	iprovement?			What did you observe that y	was not part of our plan?			
- 3	•			What did you observe that was not part of our plan?				
What driver does the change impact?				STUDY:				
what driver does the change impact.				Did the results match your predictions? Yes No				
				Compare the result of your test to your previous performance:				
What do you predict will happen when you	run this test (what do	you think will imp	orove)?	oonpare the result of your	tost to your providus porto	·····and		
PLAN								
	Person			What did you learn?				
List the tasks necessary to complete this test (what)	responsible (who)	When	Where	A OT				
1.				ACT: Decide to Abandon Abandon: Disca	ı, Adapt, Adopt ard this change idea and tr	v a different one		
2.				╢ ⊔	o o	,		
3.				Adapt: Improve continue testing	e the change and plan. Describe what	(A P)		
3.				you will change	in your next PDSA:	DATA Implementation		
4.				Adopt: Select of		of Change		
5.				develop an impl	larger scale and ementation plan and	A P Tests of Change		
				plan for sustaina	ability	Very Small Tests		
				If you plan to adopt, desc		Scale Test		
6.			-	next 2 - 3 PDSA cycles of	follow up tocto			
6. Plan for collection of data:				and implementation?	Tollow -up tests			

NYC HEALTH + HOSPITALS WOODHULL MEDICAL CENTER

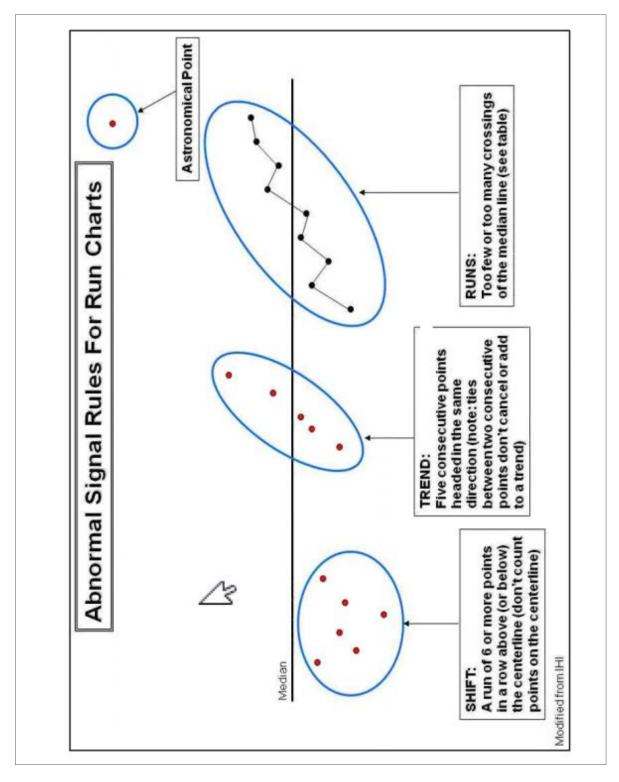


The PDSAs identified that staff had their own myths and cultural belief regarding baby's sleep practices. Because of PDSAs, we identified the need to standardize staff education.





QI Variation Shifts and Trends









4

NYSDOH Infant Safe Sleep Materials







Contents Click on titles/page numbers to go to directly to each section

DRIVER

Engage and activate infant caregivers and the community to support infant safe sleep.

a. Collaboration	106
b. NYSDOH/MCH Information for Action: Taking Action to Promote Safe Sleep	107
c. NYSDOH Web Links	
i. NYSDOH Safe Sleep for Baby	113
d. Safe Sleep for Baby Brochure	
i. English #0672	114
ii. Albanian #0707	115
iii. Arabic #0708	116
iv. Bengali # 0709	117
v. Chinese #0678	118
vi. French # 0710	119
vii. Haitian Creole #0674	120
viii. Italian #0675	121
ix. Korean #0676	122
x. Russian #0677	123
xi. Spanish #0673	124
xii. Urdu #0711	125
xiii. Yiddish #0712	126
e. Safe Sleep for Baby Poster	
i. English #0669	127
ii. Spanish #0671	128
f. Safe Sleep for Baby Crib Card #0682	129





Contents Click on titles/page numbers to go to directly to each section

g. Anatomical Diagram	130
i. English #0686	131
ii. Albanian #0713	132
iii. Arabic #0695	133
vi. Bengali #0696	134
v. Chinese #0688	135
vi. French #0714	136
vii. Haitian Creole #0689	137
viii. Italian #0690	138
ix. Korean #0691	139
x. Russian #0692	140
xi. Spanish #0687	141
xii. Urdu #0697	142
xiii. Yiddish #0715	143
h. NYSDOH Infant Safe Sleep Materials Order Form	144
i. Safe Sleep for Baby Videos	
i. Safe Sleep Video 1 (English)	146
ii. Sueño Seguro Video 1 (Spanish)	146
j. NYSDOH/NYSOCFS Commissioner Letters	
i. NYSDOH Commissioner Letter to Providers – July 2016	147
ii. NYSDOH/NYSOCFS Commissioner Letter to Providers – May 2019	148
iii. NYSDOH Commissioner Letter to Obstetric/Childbirth Providers – October 2016	150







Collaboration

The NYSDOH partnered with various state agencies and organizations to co-brand and disseminate infant safe sleep educational materials. Specifically, this included the NYS Office of Children and Family Services, NYS Department of Motor Vehicles and Women, Infants, and Children (WIC). These safe sleep materials included a brochure available in the seven most commonly spoken languages in NYS, mirror clings, magnets, posters in English and Spanish, and crib cards. Posters were shared across the state in public locations such as malls, bus shelters and stores. Messaging was done in multiple languages to address the diverse population in NYS.

The NYSDOH developed a safe sleep patient education video, which was posted on YouTube in English and Spanish, and shared with all NYS birthing hospitals, community-based organizations, and other stakeholders. To ensure the safe sleep video was accessible and usable for all birthing hospitals and stakeholders, it was closed captioned into additional languages, and made available to birthing hospitals on both flash drives and DVDs. The video was also shared with the NYS Department of Motor Vehicles and the Thruway Authority, to be shown on continuous video loops in waiting areas and at rest stops. These efforts increased exposure of the content. The video, which is also available on flash drives and DVDs, is available on YouTube.

The campaign materials are free and available to download from www.health.ny.gov/safesleep.

NYC HEALTH + HOSPITALS/ELMHURST

Back to Sleep/Healthy Sleep Habits is part of our plan of care and goals on admission, during the patient stay, and at time of discharge. NYSDOH Safe Sleep posters are disseminated all over the hospital including the in-patient postpartum area, NICU, lobby, pediatric and obstetrics clinics, Labor & Delivery, WIC, Breastfeeding Clinic, breastfeeding rooms, and childbirth classroom. The NYSDOH Safe Sleep video is continuously being broadcasted on television at waiting areas and added to NYC Health and Hospitals Newborn Channel Video-on-demand. The NYSDOH Safe Sleep hand-out stations are available at every Nursing Station and NICU hallway.

SARATOGA HOSPITAL

We incorporated the NYSDOH safe sleep resources into patient education materials. We distributed information to obstetric and midwife offices, and placed safe sleep crib cards on each crib throughout the mother-baby unit.







NYSDOH/MCH Information for Action

An **Information for Action** document was developed to provide basic information and action steps on infant mortality related to an unsafe sleep environment. The bulletin includes data for NYS including racial and ethnic differences related to IM due to unsafe sleep and key measures from PRAMS - Pregnancy Risk Assessment Monitoring System and OPHP – NYSDOH Office of Public Health Practice (e.g., placing a baby on its back to sleep, co-sleeping). It also includes action steps including "do's and don'ts" for safe sleep, what parents, healthcare providers, community-based organization and local health departments can do, and resources for additional action. Information for Action bulletins are developed by Title V staff in collaboration with the DOH OPHP that provide basic data and information on public health priorities as well as strategies to address the issue.







NYSDOH/MCH Information for Action

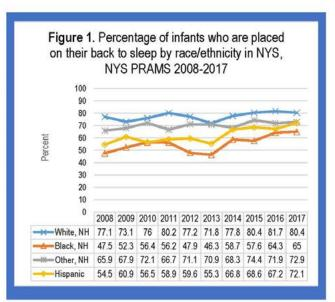


Promoting Safe Sleep Practices in New York State

Approximately 90 infants die suddenly or unexpectedly each year in New York State (NYS). These infant deaths are referred to as sudden unexpected infant deaths (SUID) and are often attributed to unsafe sleep practices. When no cause can be identified, the death is labeled as Sudden Infant Death Syndrome (SIDS). The American Academy of Pediatrics recommends the ABCs of Safe Sleep, with infants sleeping alone, on their backs, in a safe crib, and in a smoke-free home for every nap or sleep time. Despite widespread efforts to promote these safe sleep practices, 1 in 5 NYS mothers say they share a bed with their infant. This puts babies at higher risk of SUID, which is more likely to occur when an infant is placed on his/her stomach to sleep, shares a bed with a parent or sibling, or sleeps on an unsafe surface or with bumpers, blankets or toys in the crib. SUID is the third leading cause of infant mortality in NYS, after complications from preterm birth and birth defects. It is important for providers to spend time discussing safe sleep practices with parents/caregivers and to ask for a commitment to follow these safe sleep practices.

The risk of SUID can be greatly reduced by following simple safe sleep guidelines





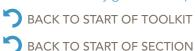
What does the data show?

- The Healthy People 2020 goal (MCH-20) is for 75.8 percent of infants to be placed to sleep on their backs.
- The percentage of mothers placing their babies to sleep on their back has increased from 74.2 percent in 2016 to 75.3 percent in 2017 (PRAMS).
- In 2017, 65 percent of non-Hispanio, Black mothers reported placing their babies on their backs to sleep compared to 80.4 percent of Non-Hispanio, White mothers (Figure 1).
- In 2017, 6.9 percent of non-Hispanic, White mothers smoked during pregnancy compared to 2.5% of Hispanic mothers (Figure 2).



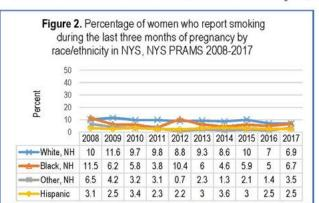








Risk Factors for Sudden Unexplained Infant Death in NYS



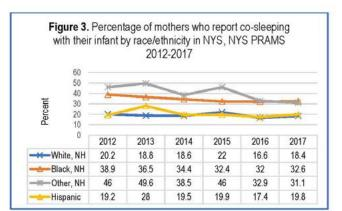
In 2017, 6.9% of White, non-Hispanic women and 6.7% of Black, non-Hispanic women reported smoking during the last three months of pregnancy, compared to 10% and 11.5% respectively in 2008.

Maternal Smoking

If a pregnant woman smokes, her baby shares every cigarette she smokes. One cigarette a day while you are pregnant doubles your baby's risk of dying from sudden unexpected infant death (SUID)¹. Quitting smoking is one of the best things you can do for your baby.

¹ Maternal Smoking Before and During Pregnancy and the Risk of SUID

NYSDOH Smoking Cessation and Pregnancy Campaign



In 2017, 32.6 percent of Black, non-Hispanic mothers reported co-sleeping with their infant compared to 18.4 percent of White, non-Hispanic mothers. From 2012-2017 the rate of co-sleeping declined overall.

Co-sleeping

Co-sleeping or bed-sharing is a practice in which babies and young children share a sleep surface (i.e. bed) with one or both parents. In its 2016 recommendations, the American Academy of Pediatrics says this practice" should be avoided at all times." Co-sleeping puts babies at risk for sleep-related deaths, including sudden infant death syndrome, accidental suffocation and accidental strangulation.²

² AAP 2016 Recommendations

NYSDOH Sudden Unexpected Infant Death (SUID) due to Unsafe Sleep Practices









Safe Sleep for Baby Videos

Safe Sleep Video in English Safe Sleep Video in Spanish

KEEP YOUR BABY SAFE

FOLLOW THE ABCS OF SAFE SLEEP:

- A Alone. Baby should sleep Alone.
- B Back. Put baby on their Back.
- C Crib. Put baby in a safe Crib
- S Smoke-free Home.

Do's and Don'ts for Safe Sleep				
DO put your baby to sleep on his/her back	DON'T put your baby to sleep on his/her side or stomach			
DO put your baby in a crib to sleep for naptime and bedtime	DON'T use a couch, recliner, adult bed, car seat, swing, bouncy seat, stroller, infant carrier, or infant sling for routine sleep DON'T use blankets, pillows, toys, or bumper pads in the crib			
DO use a firm crib mattress covered by a fitted sheet designed for specific product				
DO put your baby's crib in the same room as your bed (room-sharing)	DON'T sleep in the same bed as your baby (co-sleeping)			
DO breastfeed your baby, and put your baby in the crib after feeding	DON'T sleep with your baby in bed after breastfeeding			
DO use a pacifier for sleep	DON'T hang the pacifier around your baby's neck			
DO keep your baby's immunizations up to date	DON'T smoke in your home or around your baby			







Taking Action to Promote Safe Sleep in New York State

What is the NYS Department of Health (NYSDOH) doing?

- Improving safe sleep practices through promotion of the ABCs of Safe Sleep campaign.
- The NYSDOH is collaborating with other states, the National Institute for Children's Health Quality (NICHQ), and community-based organizations, particularly Healthy Start and Maternal and Infant Community Health Collaboratives (MICHCs), in the national Infant Mortality Collaborative Improvement and Innovation Network (IM CollN) to improve safe sleep practices.
- Through the National Action Partnership to Promote Safe Sleep Improvement and Innovation Network (NAPPSS-IIN), led by NICHQ, the NYSDOH is supporting three NYS hospitals working to make infant safe sleep and breastfeeding the national norm. The hospitals are implementing safety bundles to improve the likelihood that infant caregivers and families receive consistent, evidence-based instruction about safe sleep and breastfeeding.

What can parents and caregivers do?

- Remember the ABCs of Safe Sleep: <u>Alone</u>, <u>Back</u>, <u>Crib</u>, and in a <u>Smoke-free Home</u>.
- Always put your baby on his or her back to sleep, for naps and at night.
- Do not let your baby sleep in the same bed with you or another adult or child.
- Share a room, but not a bed, with your baby. Keep your baby's crib in the same room as your bed.
- Teach other family members or caregivers to always practice safe sleep.
- Use a firm mattress or other sleep surface.
- Keep soft objects, toys, crib bumpers and loose bedding out of your baby's sleep area.
- Do not smoke during pregnancy or after. If you do smoke, talk to your healthcare provider about getting help with quitting.

Local health departments and community organizations

- Promote messages such as the ABCs of Safe Sleep to improve knowledge, attitudes and behaviors about safe sleep practices.
- Ensure providers and family members are knowledgeable about safe sleep recommendations.
- Collect input from the community to better understand why some women do not put their babies on their back to sleep or why some caregivers choose to bedshare.
- Develop or use existing campaigns to support and promote safe sleep practices based on community input.

Health care providers

- Talk with women during pregnancy and after birth about their sleep practices with their baby.
- Listen to women and caregivers and ask questions.
- Model safe sleep practices at all times while the infant is in your care in the hospital.
- Provide parents with educational safe sleep information.
- Encourage women to breastfeed their babies and practice safe sleep and breastfeeding together.
- Provide parents and caregivers with the tools and resources to quit smoking.
- •Use materials from the NYSDOH Safe to Sleep Campaign in waiting rooms and exam rooms to reinforce the safe sleep message. <u>Materials Order</u> Form







NYS Maternal and Child Health Block Grant 2015-2020 State Action Plan

NYS Maternal and Child Health Block Grant Application 2020

The Maternal and Child Health Services Title V Block Grant provides funding to States to improve the health and wellness of women, children and families. New York's Title V State Action Plan focuses on reducing health disparities and improving the health of all New Yorkers across the life span in the areas of maternal and women's health, perinatal and infant health, child health including children with special health care needs, and adolescent health.

Additional Resources:

Baby Safe Sleep Coalition Safe Sleep Coalition

New York State Department of Health Safe Sleep for Baby

Sudden Unexpected Infant Death and Sudden Infant Death Syndrome for Parents and Caregivers (CDC)

<u>Learn What Parents and Caregivers can do to</u> <u>Help Babies Sleep Safely</u>

National Institute of Health Safe to Sleep Campaign

Safe to Sleep Campaign

American Academy of Pediatrics

A Parent's Guide to Safe Sleep

Healthy People 2020 Healthy People 2020

Centers for Disease Control and Prevention

Maternal and Infant Health
Parents and Caregivers

New York State Department of Health SIDS and SUID

Pregnancy Risk Assessment Monitoring System (PRAMS)

PRAMS

National Institute of Child Health Quality

Infant Mortality CollN
NAPPSS-IIN

Contact: For more information, please send an email to NYSIMCollN@health.ny.gov.

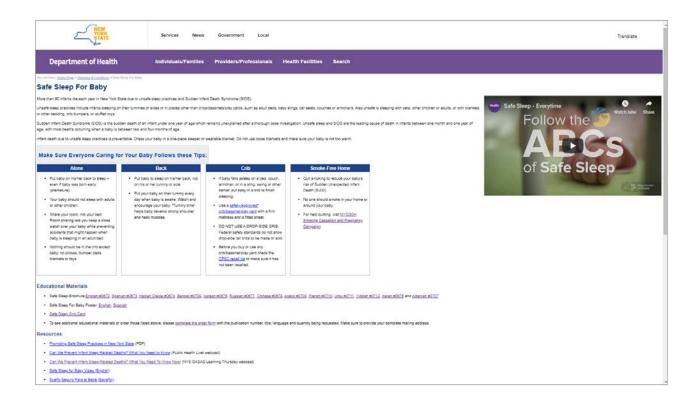
NEW YORK STATE DEPARTMENT OF HEALTH







NYSDOH Web Links



NYSDOH Safe Sleep for Baby www.health.ny.gov/safesleep





Safe Sleep for Baby Brochure - English #0672

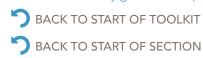
Follow the **Other Tips** of Safe Sleep Make sure TIPS everyone · Use a one-piece caring for blanket, Don't use your baby follows · Be sure baby is not too warm. these tips! · Breastfeed your baby · Try using a pacifier for sleep but health.ny.gov/safesleep don't force baby to take it. · Get your baby immunized. · If your baby is in a front or back baby carrier, be sure that baby's face is always visible. · Never use a car seat, baby swing, carriage or other carrier without properly fastening all the straps. Baby should sleep Alone partially fastened straps and died. · Make sure no one smokes in your home or around your baby. Put baby on their Back. · Don't use alcohol or drugs. · Don't rely on home baby monitors



CLICK HERE FOR WEB VERSION







Safe Sleep for Baby Brochure - Albanian #0707

Këshilla tjera

KËSHILLA

- Përdorni kominoshe gjumi ose batanije në formë xhepi. Mos përdorni batanije të lirshme.
- Sigurohuni që foshnja të mos ketë shumë vapë.
- Ushqejeni foshnjën me gji.
- Përdorni një biberon për gjumë por mos e detyroni foshnjën ta përdorë atë.
- Vaksinojeni foshnjën tuaj.
- Nëse e vendosni foshnjën në një mbajtëse kangur për bebe të përparme ose të pasme, sigurohuni që fytyra e foshnjës të jetë gjithmonë e dukshme.
- Mos e përdorni asnjëherë sexholinon, karrigen djep të lëkundshme për foshnja, karrocën apo çfarëdo lloj mbajtëse tjetër pa i lidhur ashtu siç duhet të gjithë rripat. Ka pasur raste në të cilat foshnjat janë kapur në rripa pjesërisht të lidhur dhe kanë vdekur.
- Sigurohuni që askush të mos pijë cigare në shtëpi ose pranë foshnjës
- Mos përdorni alkool ose droga
- Mos u besoni shumë pajisjeve vëzhguese për foshnja.

Sigurohuni që kushdo që kujdeset për foshnjën tuaj t'i ndjekë këto këshilla!

health.ny.gov/safesleep





Alone (Vetëm).

Foshnjat duhet të flenë Vetëm

Back (kurriz).

Vendoseni foshnjën me Kurriz

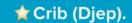
Crib (Djep).

Vendoseni foshnjën në një Djep të sigurt.

★Alone (Vetëm).



NEW PORK STATE of Health



Çdo vit, në shtetin e Nju Jorkut vdesin rreth 90 foshnja vetëm për shkaqe që lidhen me gjumin. Që në fillim, ndihmojeni foshnjën tuaj të ketë një gjumë të qetë sa herë që fillon procesi i fjetjes.

ALONE (VETËM)

- Vendoseni foshnjën të flejë me kurriz mbi shtrat – edhe nëse foshnj ka lindur para kohe (me lindje e parakohshme).
- Foshnja juaj nuk duhet të flejë me të rritur apo fëmijë të tjerë.
- Ndani dhomën, por jo shtratin. Ndarja e dhomës ju mundëson ta vëzhgori foshnjën tuaj duke parandaluar aksidentet që mund të ndodhin teksa foshnja juaj fle në një krevat për të rritur.
- Në djep nuk duhet të ketë asgjë përveç foshnjës suaj. Nuk duhet të ketë asnjë jastëk, ndarëse, batanije apo lodra.

ARREST DE LA CONTRACTOR DE LA CONTRACTOR



BACK (KURRIZ)

- Vendoseni foshnjën me kurriz, jo me bark ose anash.
- Kthejeni foshnjën tuaj nga barku çdo ditë kur të zgjohet dhe të jetë nën vëzhgim. "Koha e kthimit nga barku" e ndihmon foshnjën tuaj të forcojë muskujt e shpatullave dhe të qafës.



CRIB (DJEP)

- Nëse foshnjën e zë gjumi në krevat, kolituk, karrige, mbajtëse të lëkundshme apo çfarëdo lloj ndenjëse tjetër, vendoseni foshnjën në djep për ta përfunduar procesin e gjumit.
- Përdorni një djep/djep shportë/djep të mbyllur me siguri të certifikuar*, ku dysheku të jetë i qëndrueshëm dhe çarçafi i puthitur.
- MOS PERDORNI DJEP ME PJESË ANËSORE QË ULET. Standardet federale të sigurisë ndalojnë prodhimin ose shtijen e djepeve me parmakë me pjesë anësore që ulet.
- Pérpara se të blini ose të përdorni ndonjë krevuldjejn/rethore, kontrolloni listën e artikujve të tërhequr të Komisionit për Sigurinë e Produkteve për Konsumatorin (Consumer Product Safety Commission, CPSC) në adresën: www.cpsc.gov/Recalls/ për 1'u siguruar që artikulli nuk është tërhequr nga tregu.

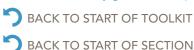
*Për sigurinë e djepit, vizitoni Komisionin e Sigurisë së Produktit të Konsumatorit:

www.cpsc.gov/en/Safety-Education/ Safety-Education-Centers/Cribs

CLICK HERE FOR WEB VERSION







Safe Sleep for Baby Brochure - Arabic #0708





CLICK HERE FOR WEB VERSION

nyspec

www.health.ny.gov/safesleep **BACK TO START OF TOOLKIT BACK TO START OF SECTION**



Safe Sleep for Baby Brochure - Bengali #0709

লিরাপদ ঘুমের অন্যান্য প্রামর্শ প্রাথমিক বিষ্য়গুলি (ABC) অনুসরণ করুন নিশ্চিত প্রামর্শ করুল আপলার একটি ওয়ান-পিস ব্লিপার বা পরিধানযোগ্য বাচ্চার কম্বল ব্যবহার করুল। টিলেটালা কম্বল ব্যবহার করবেন না। পরিচর্যাকারী সবাই যেন এই পরামর্শ • নিশ্চিত করুল বাদ্যার গা যেন থুব গরম না থাকে। অনুসরণ করে! আগদার বাদ্তাকে বুকের দুধ থাওয়ান। ঘুম পাড়াতে একটি প্যাসিফায়ার (চুর্বিকাঠি) ব্যবহার করার চেষ্টা করুল কিন্তু এটা health.ny.gov/safesleep নিতে বাদ্যাকে জোর করবেন না। আগনার বাদ্যাকে টিকা দিন। বান্চার মুখ (যল সবসম্ম দেখা যায় এমলভাবে আপনার বান্চাকে সামলের বা পিছলের বেবি ক্যারিয়ারে রাখুন। সমস্ত ফিভা সঠিকভাবে লা বেঁধে কথলো গাড়ির সিট, বাছার দোলনা, ক্যারেজ বা অন্যান্য ক্যারিয়ার ব্যবহার করবেন না। অনেক বাছা আংশিকভাবে বাঁধা ফিভায় 🛕 একা (অ্যালোন)। আটকা পড়ে মারা গেছে। বাদ্ধা যেল <mark>একা</mark> ঘুমায়। কেউ যেন আপনার বাডিতে বা আপনার বান্ডার আশেপাশে ধূমণান না করে তা নিশ্চিত করুন। বাচ্চাকে <mark>চিৎ</mark> কবে শোয়াবেল NEW TORK Department of the of Children and Facility Services of State Comment of State of Health মদ্যপান বা মাদক সেবন করবেন না। ক্রিব (শিশুশয্যা)। হোম বেবি মনিটরের উপর নির্ভর করবেন বাদ্ধাকে নিরাপদ শিশুশম্যায় শোয়াবেল



CLICK HERE FOR WEB VERSION







Safe Sleep for Baby Brochure - Chinese #0678

其他小贴士

小贴士

- 给宝宝穿连体睡衣 或防踢睡袋。不要 盖宽松的毯子。
- · 确保宝宝不会觉得 太暖和。
- · 用母乳喂养宝宝。
- 尝试用安抚奶嘴帮助宝宝入睡, 但不要强迫宝宝吮吸安抚奶嘴。
- 给宝宝接种疫苗。
- 使用前抱式或后背式婴儿背带时, 确保宝宝的脸始终露出。
- 在安全带没有全部系好的情况下, 切勿使用汽车座椅、婴儿摇篮、婴 儿车或其他载具。宝宝可能会被部 分系起的安全带缝住而导致死亡。
- 确保家中或宝宝周围无人吸烟。
- 不要使用酒精或药物。
- 不要依赖婴儿监护器。

确保**看护** 您宝宝的**每个人** 都遵循这些小贴士!

health.ny.gov/safesleep



Alone (独自)

宝宝应独自睡眠

Back(仰卧)。 让宝宝仰卧。

Crib(婴儿床)。 将宝宝放入安全的婴儿床。





★仰卧。

在纽约州,每年约有90 名婴儿死于和睡觉相关的事故。 从出生开始,帮助您的宝宝夜夜享受安全睡眠。

独自

- 即使宝宝是早产儿,也要仰卧 睡觉。
- 宝宝不应和成人或其他儿童一起 睡觉。
- 分享您的卧室,而不是床。分享 卧室可以让您在密切关注宝宝的同时,避免宝宝睡在成人床上时会发 生的危险。
- · 婴儿床上只放婴儿,不要堆放枕头、 床围垫、毯子或玩具。

ARRESERES.



仰卧

- 让宝宝仰卧, 不要趴着或侧躺。
- 每天当宝宝醒着时,要多趴着。 看护并鼓励宝宝。"肚皮时间"帮助宝宝锻炼强壮的肩颈肌肉。





婴儿床

- 如果宝宝在大床、沙发、扶手椅、 婴儿背带、摇篮或其他载具中睡着 了,将其抱入婴儿床继续睡。
- 使用具备坚固床垫和专用床单(四 边有松紧带、可包住床垫)的、经 安全认证*的婴儿床、摇篮、游戏床。
- 请勿使用下拉式婴儿床。根据联邦安全标准,不允许制造或出售下拉式围栏婴儿床。
- 在购买或使用任何婴儿床、摇篮、 游戏床前,务必访问 www.cpsc.gov/ Recalls/ 查看 CPSC 产品召回清单, 以确保上述物品不在召回产品之列。
- *关于婴儿床的安全认证,请转至美 国消费品安全委员会网站:

www.cpsc.gov/en/Safety-Education/ Safety-Education-Centers/Cribs

CLICK HERE FOR WEB VERSION







Safe Sleep for Baby Brochure - French #0710

Autres conseils

CONSEILS

- Utilisez une grenouillère ou une turbulette. Ne mettez pas de couvertures larges.
- votre bébé n'a pas trop chaud.
- Allaitez votre bébé.
- Essayez d'utiliser une tétine pour dormir, mais ne forcez pas votre bébé à la prendre.
- Faites vacciner votre bébé.
- Si votre bébé est dans un porte-bébé ventral ou dorsal, assurez-vous que son visage est toujours visible.
- son voage es noujours visious.

 N'utilisez jamais de siège auto, de
 balançoire pour bébé, de landau ou
 d'autre type de support sans attacher
 correctement toutes les sangles.
 Certains bébés se sont pris dans des
 sangles partiellement attachés, ce
 qui a provoqué leur décès.
- Assurez-vous que personne ne fume dans votre maison ou à proximité de votre bébé.
- · Ne consommez ni alcool ni drogues.
- Ne vous fiez pas aux systèmes d'écoute-bébé à domicile.

Assurez-vous que toutes les personnes qui veillent sur votre bébé suivent ces conseils!

health.ny.gov/safesleep

Suivez les règles de base pour un sommeil en toute sécurité.



Back (Dos).

Placez le bébé sur le dos.

Le bébé doit dormir seul.

Crib (Berceau).

Placez le bébé dans un





🎓 Alone (Seul).





Environ 90 bébés meurent chaque année dans l'État de New York de causes liées au sommell. Prenez tout de suite de bonnes habitudes pour aider votre bébé à dormir en toute sécurité en toute occasion.

ALONE (SEUL)

- Placez le bébé sur le dos pour dom même si le bébé est né prématuré.
- Votre bébé ne doit pas dormir avec des adultes ou avec d'autres enfants.
- Partagez votre chambre, pas votre lit. Le fait de partager votre chambre vous permet de surveiller attentivement votre bébé tout en évitant les accidents qui pourraient survenir lorsque le bébé dort dans le lit d'un adulte.
- Le berceau ne doit contenir que le bébé ; n'y mettez ni oreiller, ni bordure de protection, ni couverture, ni jouets.

ARREST DE LA CONTRACTOR DE LA CONTRACTOR



BACK (DOS)

- Placez le bébé sur le dos pour dormir, ni sur son ventre ni sur le côté.
- Placez votre bébé sur le cote.

 Placez votre bébé sur le ventre chaque jour lorsqu'il est éveillé et surveillé. Le « temps sur le ventre » aide le bébé à développer ses épaules pour les renforcer ainsi que les muscles de son cou.



CRIB (BERCEAU)

- · Si le bébé s'endort sur un lit, un canapé, un fauteuil ou dans une écharpe de portage, sur une balançoire ou dans tout autre type de support, placez le bébé dans son berceau pour dormir.
- · Utilisez un berceau/couffin/pare approuvé du point de vue de la sécurité* avec un matelas ferme et un drap bien ajusté.
- N'UTILISEZ PAS DE BERCEAU À BARRIÈRE COULISSANTE. Les normes de sécurité fédérales n'autorisent ni la fabrication ni la vente de berceaux à barrière coulissante
- · Avant d'acheter ou d'utiliser un berceau/couffin/parc, consultez la liste des rappels de la CPSC à l'adresse www.cpsc.gov/Recalls/ n'a pas fait l'objet d'un rappel.

*Pour connaître les rèales de sécurité site de la Consumer Product Safety Cammission (Commission de sécurité des produits de consommation); www.cpsc.gov/en/Safety-Education/ Safety-Education-Centers/Cribs

CLICK HERE FOR WEB VERSION







Safe Sleep for Baby Brochure - Haitian Creole #0674

Lòt Ti Konsèy

KÈK TI KONSÈY

- Itilize yon kouchèt konplè oswa kouvèti li ka mete sou li tankou rad. Pa itilize kouvèti ki lach.
- · Asire tibebe a pa two cho.
- · Bay tibebe ou tete.
- Eseye itilize yon tetin pou tibebe ou dômi, men pa fôse li pran tetin nan.
- · Vaksinen tibebe ou.
- Si tibebe ou devan oswa dèyè yon pòt-bebe, asire figi tibebe a toujou vizib.
- Pa janm itilize yon chèz vwati, balanswa bebe, materyèl pou pote bebe oswa löt pöt-bebe san ou pa byen tache tout bretèl yo. Tibebe bloke nan bretèl ki tache anpati epi yo mouri.
- Asire moun pa fimen lakay ou oswa toutotou tibebe ou.
- Pa bwè alkòl oswa pa pran dwòg.
- Pa konte sou entèfon tibebe a lakay ou

Asire tout moun k ap pran swen tibebe ou swiv ti konsèy

Sa yo! health.ny.gov/safesleep





Alone (Poukont Li).

Tibebe a ta dwe dòmi Poukont II.

Back (Sou do).

Mete tibebe a sou Do II.

Crib (Kabann Timoun).

Mete tibebe a nan yon Kabann





🎓 Poukont Li.



Apeprè 90 tibebe mouri chak ane nan Eta New York akòz pwoblèm ki gen pou wè ak dòmi. Apre tibebe ou fè, ede li dòmi an sekirite chak fwa li kòmanse dòmi.

POUKONT LI

- Mete tibebe a sou do li pou li dòmi – menmsi tibebe a te fet bonè (anvan lè).
- Tibebe ou pa ta dwe dòmi avèk adilt oswa lòt timoun,
- Dòmi nan menm chanm, pa sou kabann ou. Si ou dòmi nan menm chanm avèk tibebe ou sa ap pèmèt siveye tibebe ou deprè pandan w ap evite aksidan ki ta ka rive lè tibebe a ap dòmi sou yon kabann adilt.
- Ou pa ta dwe mete anyen nan kabann timoun nan, sof tibebe a; pa mete zòrye, bòdi pou pwoteje tibebe a, kouvreli oswa jwèt.





SOU DO

- Mete tibebe a dòmi sou do, men pa ni sou vant ni sou kote.
- Mete tibebe ou sou vant li chak jou lè tibebe a je klè. Gade tibebe w la epi ankouraje li. "Tan sou vant" ede tibebe a devlope miskilati solid nan zèpòl ak nan kou.





KABANN TIMOUN

- Si tibebe a pran somèy sou yon kabann, kanape, fotèy, oswa sou yon echap pou pote bebe, balanswa oswa lòt pòt-bebe, mete li sou yon kabann bebe pou li fin dòmi.
- Itilize yon kabann timoun/bèso/pak tibebe apwouve* ki gen yon matla solid ak yon dra fouwo.
- PA ITILIZE BÈSO KI KA LOUVRI SOU KOTE. Estanda sekirite federal yo pa pèmèt yo fabrike oswa vann bèso ki ka louvri sou kote yo.
- Avan ou achte oswa itilize nenpôt kabann timoun/bèso/pak tibebe, gade sou lis rapèl CPSC a nan: www.cpsc.gov/Recalls/ pou w ka sèten yo pa te raple li.

*Pou sekirite kabann bebe a, ale nan Komisyon Sekirite Pwodui Konsomasyon: www.cpsc.gov/en/ Safety-Education/Safety-Education-Centers/Cribs

CLICK HERE FOR WEB VERSION







Safe Sleep for Baby Brochure - Italian #0675

Altri consigli

CONSIGLI

- Usa un pigiamino intero o una coperta indossabile, Non usare coperte troppo ampie.
- Accertati che il bambino non sia troppo caldo.
- · Allatta il bambino
- Prova a usare un ciuccio per la nanna, ma non forzare il bambino.
- · Fai vaccinare il tuo bambino.
- Se il bambino è in un passeggino frontale o posteriore, accertati che il suo volto sia sempre visibile.
- Non usare mai seggiolini per auto, altalene per neonati, passeggini o altri supporti senza allacciare correttamente le cinture. Vi sono stati casi di morte dovuti al fatto che i bambini sono rimasti impigliati in cinture parizialmente allacciate.
- Accertati che nessuno fumi nell'abitazione o vicino al bambino.
- Non usare alcol o droghe.
- Non fare affidamento sui baby



health.ny.gov/safesleep

segua questi consigli!





Alone (so

Il bambino deve dormire solo.

Back (schiena).

Adagia il bambino sulla schie

Crib (lettino).

Adagia il bambino in un lettin





* Schiena.

Nello Stato di New York, circa 90 bambini muoiono ogni anno per cause correlate al sonno. Aiuta il tuo bambino a dormire in sicurezza fin dal momento in cui si addormenta.

SOLO

- Quando arriva il momento della nanna, adagia il bambino sulla schiena – anche se è nato prematu
- Il neonato non deve dormire con adulti o altri bambini.
- Condividi la tua camera, non il tuo letto. Condividere la camera ti consente di sorvegilare attentamen il bambino e di evitare gli incidenti che potrebbero verificarsi se dormisse in un letto per adulti.
- Nel lettino deve esserci solo il bambino: togli cuscini, paracolpi, coperte o diochi.

ARRESTEED AND ADDRESS OF THE PARTY OF THE PA



SCHIENA

- Adagia il bambino sulla schiena quando arriva il momento della nanna, non a pancia in giù o sul fianco.
- Ogni glorno, quando il bambino è svegilo, stendilo per un po' a pancia in giù. Senza perderlo di vista, incoraggialo a muoversi. Passare del tempo a pancia in giù aluta il bambino a sviluppare i muscoli di collo e spalle.





- Se il bambino si addormenta su un letto, un divano, una poltrona, una fascia porta-bebè, una sdraietta o qualsiasi tipo di marsupio, spostalo su un lettino non appena possibile.
- Usa lettini, culle e box conformi alle norme di sicurezza*, muniti di un materasso rigido e di lenzuola con gli angoli.
- NON USARE LETTINI CON SPONDE MOBILI. Gli standard di sicurezza federali vietano la produzione e la vendita di lettini a sbarre con sponde mobili.
- Prima di acquistare o usare un lettino, una culla o un box, assicurati che non siano stati ritirati dal mercato.
 Puoi consultare la lista del prodotti richiamati, stilata dalla CPSC, su www.cpsc.gov/Recalls/.

*Per informazioni sulla sicurezza dei lettini, consulta il sito della Consumer Product Safety Commission (Commissione per la sicurezza dei prodotti di consumo): www.cpsc.gov/ en/Safety-Education/Safety-Education-Centers/Cribs









Safe Sleep for Baby Brochure - Korean #0676

그밖의 요령

요령

- 원피스형 잠옷 또는 입는 담요를 이용하세요. 늘어진 담요는 사용하지 마세요.
- 아기가 너무 덥지 않게 주의하세요.
- 아기에게 모유를 수유하세요
- 고무 젖꼭지를 물려 재워보세요. 하지만 강제로 물리지는 마세요.
- 아기에게 예방접종을 하세요.
- 앞이나 뒤로 아기띠를 해 아기를 안은 경우, 아기 얼굴이 보이는지 항상 확인하세요.
- 카시트, 아기 그네, 유모차 등 기타 캐리어를 사용할 때는 항상 모든 곤옥은 따)을 적절히 매어 주세요. 아기들이 다 채우지 않은 스트랩에 절려 사망하는 경우도 있습니다.
- 집안이나 아기 근처에서 담배를 피우는 사람이 없도록 하세요.
- 알코올이나 약물을 하지 마세요.
- 가정용 아기 모니터에 의존하지

아기를 돌보는 **모든**

사람이 이러한 요령을 따를 수 있게 하세요!

health.ny.gov/safesleep





Alone(혼자)


아기는 혼자 자야 합니다.

Back(등을 뒤로).

아기를 뒤로 눕히세요. Crib(아기 침대에).

아기를 안전한 아기 침대에 눕히





★ 혼자.

ু 등을 뒤로.

🌟 아기 침대에.

뉴욕 주에서는 해마다 약 90명의 아기가 수면과 관련된 원인으로 사망합니다. 처음부터 아기가 잠을 자기 시작할 때마다 안전하게 잘 수 있게 도와주십시오.

혼지

- 아기가 일찍 태어난 경우에도 (조산) -등을 뒤로하여 아기를 눕히세요.
- 성인이나 다른 아동과 함께 재우지 마십시오.
- 방을 함께 써도 침대는 함께 쓰지 마십시오. 방을 함께 쓰면 아기를 가까이에서 지켜보면서 아기가 성인용 침대에서 잘 때 발생할 수 있는 사고를 예방할 수 있습니다.
- 아기 침대에는 아기 외에 베개, 범퍼 패드, 담요나 장난감 등 다른 아무것도 없어야 합니다.

ARRESTEED AND ADDRESS OF THE PARTY OF THE PA



등을 뒤로

- 아기를 재울 때는 엎드리거나 옆으로가 아니라 등을 뒤로 하여 눕히십시오.
- 아기가 깨어 있을 때는 매일 아기의 배를 대고 었으므려 눌게 하십시오. 아기의 얼굴을 보고 용적이도록 독려하십시오. "터미 타임(Tummy time)"은 아기의 어깨와 목 근육을 강하게 발달시키는 데 도움이 됩니다.



아기 침대에

- 아기가 침대, 소파, 안락의자 또는 슬링, 그네 혹은 기타 운반대 위에서 잠이 들었다면, 아기를 아기침대에 눕혀 재우십시오.
- 안전성 인증을 받은 아기 침대/요람/ 플레이야드에 단단한 매트리스와 안을 넣은 시트를 사용하십시오.
- 상하 여닫이식 아기침대는 사용하지 마십시오. 연방 안전 기준에 따르면 상하 여닫이식 아기침대는 제작하거나 판매할 수 없습니다.
- 아기침대/요럼/플레이야드는 구입하거나 사용하기 전에 www.cpsc.gov/Recalls/에서 CPSC 리골 목록을 확인하여 리콜 기록이 있는지 확인하십시오.
- *아기침대 안전에 대한 사항은 소비재 안전 위원회(Consumer Product Safety Commission)사이트를 방문하십시오. www.cpsc.gov/en/Safety-Education/ Safety-Education-Centers/Cribs



CLICK HERE FOR WEB VERSION





Safe Sleep for Baby Brochure - Russian #0677

Следуйте правилам Другие советы безопасного сна Убедитесь, что **COBETЫ** каждый, Используйте детский ночной комбинезон кто ухаживает за или комбинезон-конверт Не используйте одеяла вашим малышом следует • Кормите малыша грудью. этим советам! • Предложите ребенку пустышку для брать пустышку вопреки его желанию. health.ny.gov/safesleep • Если ребенок сидит в сумке-кенгуру впереди или позади вас, убедитесь, что его лицо всегда находится в зоне видимости. При использовании автокресла, детских качелей, коляски или другого приспесобления для транспортирова, детей, всегда закрепляйте должным образом все ремни, Малыш может запутаться в частично закрепленных ремнях и погибнуть. Малыш должен спать один. Васк (на спине) • Убедитесь, что никто не курит в доме Положите малыша на спину или возле ребенка. NEW YORK OF Health Office of Children of State Ordered of Health Crib (в кроватке) • Не употребляйте алкоголь или



CLICK HERE FOR WEB VERSION

Не полагайтесь на радионяню.







Safe Sleep for Baby Brochure - Spanish #0673

Otras sugerencias

SUGERENCIAS

- Utilice un pijama de una sola pleza o un saco de dormir. No utilice cobertores holgados.
- Asegurese de que el bebé no esté muy callente
- Amamante a su bebé.
- Intente utilizar un chupón pero no fuerce al bebé a aceptarlo.
- Vacune a su bebé.
- Si su bebé está en un portabebé delantero o trasero, asegúrese de que su rostro siempre esté visible.
- Nunca use un asiento para bebé, columpio para bebé, carruaje u otro portabebé sin ajustar correctamente todas las correas.
 Ha ocurrido que los bebés quedan atrapados entre las correas parcialmente ajustadas y han muento.
- Asegúrese de que nadie fume en su casa o cerca de su bebé.
- · No consuma alcohol ni drogas.
- No confie plenamente en los monitores para bebé.

¡Asegúrese de que todas las personas que cuidan a su bebé sigan estas

sugerencias! health.ny.gov/safesleep





- Alone (solo).
- El bebé debe dormir solo.
- Back (sobre su espalda).

 Recueste al bebé sobre su espalda
- C College of Debe 30010 50 CS

Coloque al bebé en una cuna segura



0673 (Spenkh)

5/19



olo.



Aproximadamente 90 bebés mueren cada año en el estado de Nueva York por causas relacionadas con el sueño. Desde el principio, ayude a su bebé a dormir de manera segura cuando llegue la hora de descansar.

SOLO

- Recueste al bebé sobre su espalda para dormir, incluso si el bebé nació antes de tiempo (prematuro).
- Su bebé no debe dormir con los adultos ni con otros niños.
- Comparta su habitación, no su cama. Compartir la habitación le permite vigilar de cerca a su bebé a la vez que evita que puedan ocurrir accidentes si el bebé duerme en una cama para adultos.
- No coloque nada en la cuna excepto a su bebé; ni almohadas, ni cojines protectores, ni cobertores o juguetes.

ARREST HERED



SOBRE SU ESPALDA

- Recueste al bebé sobre su espalda para dormir, no boca abajo ni de costado.
- Recueste boca abajo al bebé todos los días cuando esté despierto. Supervise y motive a su bebé.
 "Ponerlo boca abajo" ayuda al bebé a fortalecer los músculos del hombro y del cuello.





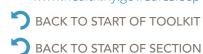
- Si el bebé se queda dormido en una cama, sofá, sillón o en un columpio u otro portabebé, traslade al bebé a una cuna para que siga durmiendo.
- Utilice una cuna/molsés/corralito de seguridad aprobado* con colchón firme y una sábana a medida.
- NO UTILICE UNA CUNA EN LA QUE PUEDAN QUITARSE LOS BARANDALES. Las normas federales de seguridad no permiten la fabricación ni la venta de cunas en las que pueden quitarse los barandales.
- Antes de comprar o utilizar una cuna/ moisés/corralito, consulte la lista de artículos retirados del mercado de la Comisión de Seguridad de Productos del Consumidor (Consumer Product Safety Commission, CPSC) en www. cpsc.gov/Recalls/ para asegurarse de que no se haya retirado del mercado.

"Para obtener información sobre la seguridad de las cunas, dirijase a la Comisión de Seguridad de Productos del Consumidor: www.cpsc.gov/en/ Safety-Education/Safety-Education-Centers/Cribs

CLICK HERE FOR WEB VERSION







Safe Sleep for Baby Brochure - Urdu #0711





CLICK HERE FOR WEB VERSION

nyspec





Safe Sleep for Baby Brochure - Yiddish #0712





גלייך פונעם אנהויב, העלפט אייער בעיבי שלאפן אויף א פארזיכערטן אופן יעדעס מאל עס הייבט אן שלאפן.

(אליין) ALONE

- לייגט אייער בעיבי אויפן רוקן צום שלאפן אפילו אויב אייער בעיבי איז געבוירן געווארן פרי (פרימאטשור).
- ערוואקסענע מענטשן אדער אנדערע קינדער.
- שלאפט אין איין צימער, נישט איין בעט. שלאפן אין איין צימער לאזט אייך האלטן א נאנטע אויג אויף אייער בעיבי בטעת־ן פארמיידן עקסידענטן וואס קעען געשען ווען א בעיבי שלאפט אין א בעט פון אן ערוואקסענעם.
- גארנישט זאל זיין אינען קריב אויסער די בעיבי: נישט קיין קישנס, באמפער פעדס, דעקעס אדער שפילצייג.





- אויב די בעיבי שלאפט איין אויף א בעט. קאוטש, בענקל, אדער אין א סלינג, סווינג, אדער אנדערע קעריער, לייגט די בעיבי אין א קריב צו ענדיגן שלאפן.
- נוצט א סעיפטי-באשטעטיגטע קריב/ באסינעט/שפיל יארד מיט א הארטע מאטראץ און א געפאסטע ליילעך.
- נוצט נישט קיין דראפ-זייט קריב. פעדעראלע זיכערהייט סטאנדארטן ערלויבן נישט קיין דראפ-זייט רעיל קריבס צו געווארן געמאכט אדער פארקויפט.
- איידער איר קויפט אדער נוצט סיי וועלכע קריב\בעסינעט\פלעי יארד, קוקט דורך די CPSC ריקאל ליסטע אויף /www.cpsc.gov/Recalls זיכער צו מאכן אז עס איז נישט געווארן ריקאל'ד.
- פאר קריב זיכערהייט, גייט צו קאנסומער * פראדוקט זיכערהייט קאמיסיע: www.cpsc.gov/en/Safety-Education/ Safety-Education-Centers/Cribs



(רוקן) BACK

- . לייגט אייער בעיבי אויפן רוקן צום שלאפן. נישט אויפן בויך אדער זייט.
- לייגט אייער בעיבי אויפן בויך יעדן טאג ווען די בעיבי איז אויף און ווערט אויפגעפאסט. "בויך צייט" העלפט די בעיבי אנטוויקלען שטארקע אקסל און גענאק מוסקלען.



CLICK HERE FOR WEB VERSION

nyspuc







Safe Sleep for Baby Poster - English #0671



▶ CLICK HERE FOR WEB VERSION

www.health.ny.gov/safesleep

BACK TO START OF TOOLKIT

BACK TO START OF SECTION





Safe Sleep for Baby Poster - Spanish #0669



CLICK HERE FOR WEB VERSION

www.health.ny.gov/safesleep


BACK TO START OF TOOLKIT

BACK TO START OF SECTION





Safe Sleep for Baby Crib Card - #0682



CLICK HERE FOR WEB VERSION





Anatomical Diagram

The NYSDOH adapted an **anatomical diagram** from the Eunice Kennedy Shriver National Institute of Child Health and Human Development (NICHD), to be used by organizations as a patient education tool regarding infant safe sleep. The anatomical diagram specifically portrays the importance of putting babies on their backs to sleep. Throughout our projects, we heard that new parents often ask providers, "Won't my baby choke if he is placed on his back for sleep?" This tool was developed in response, and to continue our efforts to educate all new parents on the importance of safe sleep for every sleep. The diagram, which is intended to be printed as a two-sided document, features an anatomical diagram on the front side for parents and caregivers to view, and a paragraph form description on the back for providers to reference when educating parents and caregivers.

NEWARK WAYNE COMMUNITY HOSPITAL



We have adopted the NYSDOH Safe Sleep Anatomical Diagram as part of the discharge information for families.





Anatomical Diagram - English #0686



Won't my Baby Choke Sleeping on their Back?



Tummy Sleeping

On the tummy, the windpipe is below the food tube. Anything that is spit up will flow down by gravity to the lowest point. It is now easier for spit up to be breathed into the lungs.



Back Sleeping

On the back, the windpipe is above the food tube. Anything that is spit up will be pushed back down by gravity to the lowest point. The windpipe is protected.

Adapted from the National Institute of Child Health



6/17









Anatomical Diagram - Albanian #0713


Vendosini foshnjat shtrirë me kurriz për të fjetur.

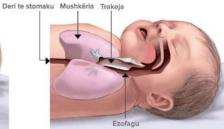




Fjetja shtrirë me kurriz







Foshnjat janë më të sigurta nëse trakeja është sipër.

A nuk do të mbytet foshnja ime nëse fle shtrirë me kurriz?



Fjetja shtrirë me bark

Fjetja shtrirë me kurriz

Gjatë qëndrimit shtrirë me bark, trakeja gjendet poshtë ezofagut. Gjithë të vjellat do të qarkullojnë poshtë deri në pikën më të ulët për shkak të forcës së rëndesës. Tani është më të lehtë që e vjella të shkojë në mushkëri.

Gjatë qëndrimit shtrirë me kurriz, trakeja gjendet sipër ezofagut. Gjithë të vjellat do të shtyhen poshtë deri në pikën më të ulët për shkak të forcës së rëndesës. Trakeja është e mbrojtur.

ed from the National Institute of Child Health and Human Development (NICHD) ishtatur nga Instituti Kombëtar i Shëndetit të Fëmijës dhe Zhvillimit të Njeriut)



Department of Health Office of Children and Family Services

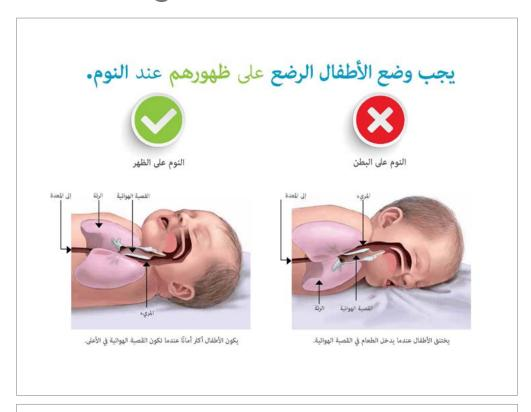




0713 (Albanian)



Anatomical Diagram - Arabic #0695



ألن يختنق طفلي الرضيع عند النوم على ظهره؟



V

النوم على الظهر

عند النوم على الظهر، تكون القصبة الهوائية فوق المريء. أي شيء يتم بصقه فسيتم دفعه مرة أخرى إلى أسفل عن طريق الجاذبية إلى آدنى نقطة. القصبة الهوائية تكون محمية.

النوم على البطن

عند النوم على البطن, تكون القصية الهوائية تحت المري». أي شيء يتم يصقه سوف يتدفق لأسفل عن طريق الجاذبية إلى أدنى نقطة. الآن من الأسهل الآن تنض البصق.

The National Institute of Child Health and Human Development متبنى متبادل (NICHD متبنى المراحل المنافلة والتعالية المراحل المنافلة والتعالية المنافلة والتعالية المنافلة والتعالية المنافلة الم

nyspQc

6/17







Anatomical Diagram - Bengali #0696







উপুড করে শোয়ালো

<mark>উপুড় করে শোমালে,</mark> শ্বাসনালী থাদ্যনালীর নিচে খাকে। টুকরো হয়ে যাওয়া যে কোনো কিছু মহাকর্মের কারণে নিচের দিকে চলে যাবে। ফুসফুসে এথন বায়ু চলাচল করা সহজ।



চিৎ করে শোয়ালো

চিৎ করে শোয়ালে, শ্বাসনালী থাদ্যনালীর উপরে থাকে। টুকরো হয়ে যাওয়া যে কোলো কিছু মহাকর্ষের কারণে পিছনে ধাক্কা থেয়ে নিচের দিকে চলে যাবে। শ্বাসনালী সরস্কিভ

National Institute of Child Health and Human Development (জাতীয় শিশু স্বাস্থ্য ও মালব উল্লয়ন প্রতিষ্ঠান, NICHD) এর খেকে নেওয়া যুয়েছে



6/17





D696 (Bengali)



Anatomical Diagram - Chinese #0688

让婴儿在睡眠期间保持仰卧姿势。







食物进入气管会导致婴儿呛咳。



气管在上时,婴儿会更安全。

婴儿不会在仰卧睡眠时呛咳吗?





俯卧时,气管低于食管,婴儿呛吐的任何东西将因重力流向最低点。此时,呛吐的东西更容易被吸入

仰卧时, 气管高于食管, 婴儿呛吐的任何东西将 被重力推回至最低点,因而气管可以得到保护。



Department of Health of Health











Anatomical Diagram - French #0714





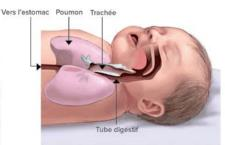
Position sur le ventre



Position sur le dos



Les bébés s'étouffent lorsque les aliments retombent dans la trachée.



Les bébés sont plus en sécurité lorsque la trachée est orientée vers le haut.

Est-ce que mon bébé peut éviter de s'étouffer en dormant sur le dos?



Position sur le ventre



Position sur le dos

Dans la position sur le ventre, la trachée est en dessous du tube digestif. Tout ce qui est régurgité s'écoulera vers le bas sous l'effet de la gravité jusqu'au point le plus bas. Il est ainsi plus risqué que les aliments régurgités finissent dans les poumons.

Dans la position sur le dos, la trachée est audessus du tube digestif. Tout ce qui est régurgité sera poussé vers le bas sous l'effet de la gravité jusqu'au point le plus bas. La trachée est donc protégée.

dapted from the National Institute of Child Health and Human Development (NICHD) Adaptation du Institut national de la santé de l'enfant et du développement humain)



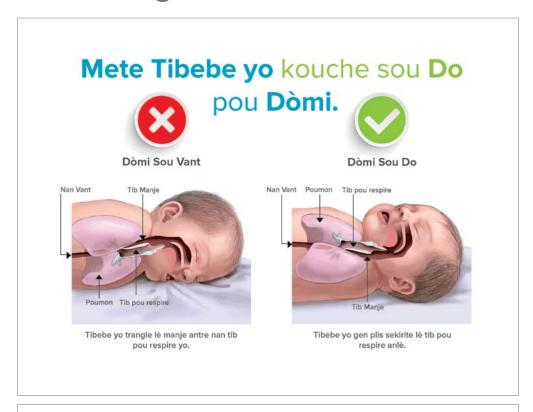
Department of Health of Health







Anatomical Diagram - Haitian Creole #0689



Èske Tibebe mwen p ap Trangle si li Dòmi sou Do?



Dòmi Sou Vant

Sou vant, tib pou respire a anba tib manje a. Gravite ap rale nenpòt bagay li rann desann nan pwen ki pi ba a. Kounye a li pi fasil pou sa li rann yo ale nan poumon an.



Dòmi Sou Do

Sou do, tib pou respire a aniè tib manje a. Gravite ap pouse nenpôt bagay li rann desann nan pwen ki pi ba a. Tib pou respire a pwoteje.



Department of Health of Health





0689 (Haltan-Creole)



Anatomical Diagram - Italian #0690

Far addormentare il bambino in posizione supina.





Sonno in posizione prona



Se nel tubo di alimentazione viene introdotto del cibo, il bambino rischia di soffocare.

Sonno in posizione supina



Per motivi di sicurezza, è preferibile posizionare in alto il tubo di alimentazione.

Il mio bambino non rischia di soffocare dormendo in posizione supina?



Sonno in posizione prona

In posizione prona, la trachea si trova più in basso rispetto al tubo di alimentazione. Eventuali rigurgiti rifluirebbero verso il basso a causa della forza di gravità fino a raggiungere il punto più basso possibile. In questa situazione, aumenta il rischio che il rigurgito possa finire nei polmoni.



Sonno in posizione supina

In posizione supina, la trachea si trova più in alto rispetto al tubo di alimentazione. Eventuali rigurgiti verrebbero spinti verso il basso dalla forza di gravità fino a raggiungere il punto più basso possibile. In questo caso, la trachea è adeguatamente protetta.

Adapted from the National Institute of Child Health and Human Development (NICHD) Adattato dall'Istituto nazionale per la salute dell'infanzia e lo sviluppo dell'uomo



Department of Health of Health

Department of Health





Anatomical Diagram - Korean #0691

등이 바닥에 닿게 아기를 재우세요.



엎드려 재우기



똑 바로 재우기



음식이 호흡 기관에 들어가면 아기가 질식합니다.



호흡 기관이 맨 위에 있으면 아기는 더 안전합니다.

등을 바닥에 닿게 재우면 아기가 잘 때 질식하지 **않을까요?**



엎드려 재우기



똑 바로 재우기

엎드려서 자는 자세에서, 호흡 기관은 식도 밑에 위치 합니다. 입으로 뱉는 것은 무엇이든 중력에 의해 가장 낮은 위치로 흐르게 됩니다. 입으로 뱉어내기가 페로 호흡하기에 더 쉽습니다.

똑 바른 수면 자세에서, 호흡 기관은 식도 위에 위치 합니다. 입으로 뱉는 것은 무엇이든 중력에 의해 가 장 낮은 위치로 내려가게 됩니다. 호흡 기관에 아무 런 영향을 미치지 않습니다.

Adapted from the National Institute of Child Health and Human Development (NICHD) 국립 마동 건강 인간 개발 연구소 에서 발해



Department of Health of Health







Anatomical Diagram - Russian #0692



Не задохнется ли мой малыш, если будет спать на спине?



В положении на животе трахея находится под пищеводом. Все, что срыгивает ребенок, будет отброшено силой тяжести в самую низкую точку. И в этом случае срыгиваемой массе проще проникнуть в легкие при вдохе ребенка.



Сон на спине

В положении на спине трахея находится над пищеводом. Все, что срыгивает ребенок, будет отброшено силой тяжести в самую низкую точку, не попадая в трахею.

Adapted from the National Institute of Child Health and Human Development (NICHD) снове материалов Национального института детского здоровья и развития челог



NEW YORK Department Office of Children and Family Services



0692 (Russian)





Anatomical Diagram - Spanish #0687

Coloque a los bebés boca arriba para dormir.





Boca abajo

Boca arriba





Los bebés se ahogan cuando los alimentos ingresan en la tráquea.

Los bebés están más seguros cuando la tráquea se encuentra arriba.

¿Mi bebé podría ahogarse si duerme boca arriba?





Boca abajo

Boca arriba

Boca abajo, la tráquea se encuentra debajo del tubo alimenticio. Cualquier regurgitación irá hacia el punto más bajo por acción de la gravedad. De esta manera, es más fácil que la regurgitación ingrese a los pulmones.

Boca arriba, la tráquea se encuentra por encima del tubo alimenticio. Cualquier regurgitación se empujará hacia el punto más bajo por acción de la gravedad. De esta manera, la tráquea se encuentra protegida.

Adapted from the National Institute of Child Health and Human Development (NICHD) Adaptado del Instituto Nacional de la Salud Infantil y Desarrollo Humano



NEW YORK Department of Health Office of Children and Family Services



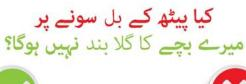


0687 (Spanish)



Anatomical Diagram - Urdu # 0697







پیٹھ پر، ہوا کا پائپ کھانے کی نائی کے اوپر ہوتا ہے۔ جو بھی چیز اوپر کی طرف ٹھوکی جاتی ہے کشش ٹقل کے ذریعے واپس ہو جاتی ہے۔ ہوا کا پائپ محفوظ ہے۔



پیٹ پر، ہوا کا پائپ کہانے کی نالی کے نیچے ہوتا ہے۔ جو بیں چیز اوپر کی طرف نہوکی جاتی ہے وہ کشش ثقل کے ذریعے نیچے کر جاتی ہے۔ اٹن کا سانس کے زریعے لنکز میں چلا جاتا اب کافی آسان ہے

ہے اخذ nal Institute of Child Health and Human Development

NEW YOUR Department of Health Office of Children and Family Services



0697 (Urdu)







Anatomical Diagram - Yiddish #0715



קען זיך מיין בעיבי דערשטיקן ביים שלאפן אויפן רוקן?



שלאפן אויפן רוקן

אויפן רוקן, איז דער לופט רער העכער דעם עסן רער. אלעס וואס די בעיבי ברעכט וועט ווערן אראפגעשטופט דורך גראוויטי צום נידריגסטן פונקט. דער לופט רער איז באשיצט. שלאפן אויפן בויך

אויפן בויך, איז דער לופט רער אונטערן עסן רער. אלעס וואס די בעיבי ברעכט וועט אראפפליסן דורך גראוויטי צום נידריגסטן פונקט. יעצט איז גרינגער אז ברעכאץ זאל ווערן .אריינגעאטעמט אין די לונגען

Adapted from the National Institute of Child Health and Human Development (NICHD) (אראפטירס פונעם מאניאמאלן אינסטיטוס אוו סשיילד העלס און היומען דעוועלאפטענס)

NEW YORK Department of Health Office of Children and Family Services

0715 (Yiddish)





NYSDOH Infant Safe Sleep Materials Order Form



Infant Safe Sleep Materials Order Form

Instructions:

- Complete the order form below.
 - In the quantity field, type/write a quantity where there are no options to choose from, and/or circle an amount where options are provided.
- Complete the address label on page 2. Please type or print clearly.
- All orders must include a street address. Note: Orders cannot be delivered to post office boxes.
- E-mail orders to ogs.sm.gdc@ogs.ny.gov or phone orders to 518-675-3004.

All materials listed below are also available electronically. To request a digital copy, e-mail <a href="mailto:nyspec-mailto:ny

Title	Language	Pub. Number	Quantity (type/write in or circle one)
Poster: ABCs of Safe Sleep	Spanish	0669	25 50 100 200
Poster: ABCs of Safe Sleep	English	0671	25 50 100 200
Brochure: ABCs of Safe Sleep	English	0672	25 50 100 200
Brochure: ABCs of Safe Sleep	Spanish	0673	25 50 100 200
Brochure: ABCs of Safe Sleep	Haitian Creole	0674	25 50 100 200
Brochure: ABCs of Safe Sleep	Italian	0675	25 50 100 200
Brochure: ABCs of Safe Sleep	Korean	0676	25 50 100 200
Brochure: ABCs of Safe Sleep	Russian	0677	25 50 100 200
Brochure: ABCs of Safe Sleep	Chinese	0678	25 50 100 200
Magnet: ABCs of Safe Sleep	English	0679	25 50 100 200
Cling: ABCs of Safe Sleep	English	0680	25 50 100 200
Crib Card: ABCs of Safe Sleep	English	0682	25 50 100 200
Magnet: ABCs of Safe Sleep	Spanish	0683	25 50 100 200
Cling: ABCs of Safe Sleep	Spanish	0684	25 50 100 200
Anatomical Diagram: Safe Sleep for Baby	English	0686	1 2 5
Anatomical Diagram: Safe Sleep for Baby	Spanish	0687	1 2 5
Anatomical Diagram: Safe Sleep for Baby	Chinese	0688	1 2 5
Anatomical Diagram: Safe Sleep for Baby	Haitian-Creole	0689	1 2 5
Anatomical Diagram: Safe Sleep for Baby	Italian	0690	1 2 5
Anatomical Diagram: Safe Sleep for Baby	Korean	0691	1 2 5
Anatomical Diagram: Safe Sleep for Baby	Russian	0692	1 2 5

1







NYSDOH Infant Safe Sleep Materials Order Form



Title	Language	Pub. Number	Quantity (type/write in or circle one)
DVD: Never, Ever Shake a Baby / Follow the ABCs of Safe Sleep		0693	1 2 5
Flash Drive: Never, Ever Shake a Baby / Follow the ABCs of Safe Sleep		0694	1 2 5
Anatomical Diagram: Safe Sleep for Baby	Arabic	0695	1 2 5
Anatomical Diagram: Safe Sleep for Baby	Bengali	0696	1 2 5
Anatomical Diagram: Safe Sleep for Baby	Urdu	0697	1 2 5
Brochure: ABCs of Safe Sleep	Albanian	0707	25 50 100 200
Brochure: ABCs of Safe Sleep	Arabic	0708	25 50 100 200
Brochure: ABCs of Safe Sleep	Bengali	0709	25 50 100 200
Brochure: ABCs of Safe Sleep	French	0710	25 50 100 200
Brochure: ABCs of Safe Sleep	Urdu	0711	25 50 100 200
Brochure: ABCs of Safe Sleep	Yiddish	0712	25 50 100 200
Anatomical Diagram: Safe Sleep for Baby	Albanian	0713	1 2 5
Anatomical Diagram: Safe Sleep for Baby	French	0714	1 2 5
Anatomical Diagram: Safe Sleep for Baby	Yiddish	0715	electronic version only

Name:			
Organization:			
Street Address:			
City:	State:	Zip:	
Email Address:			

Revised 12/19

2







Safe Sleep for Baby Videos



Safe Sleep Video 1 (English) https://www.youtube.com/watch?v=vjwazF35fJl&feature=youtu.be



Sueño Seguro Video 1 (Spanish) https://www.youtube.com/watch?v=RCbgFgUW0QU&feature=youtu.be





NYSDOH Commissioner Letter to Providers – July 2016



ANDREW M. CUOMO Governor HOWARD A. ZUCKER, M.D., J.D. Commissioner

SALLY DRESLIN, M.S., R.N. Executive Deputy Commissioner

July 5, 2016

Dear Provider:

Each year about 90 New York State (NYS) infants die from sleep-related causes, many of which are preventable. To eliminate sleep-related deaths in infants, the New York State (NYS) Department of Health (Department), in partnership with the NYS Office of Children and Family Services, has joined a national collaboration of state health departments, state agencies, and our professional and community partners.

The Department is working to update and deliver safe sleep messages to parents and caregivers across the state. In 2011, the Department adapted the American Academy of Pediatrics guidelines for educational materials related to Sudden Infant Death Syndrome and safe sleep in a consumer brochure entitled "Follow the ABCs of Safe Sleep." The message is: Babies should sleep Alone, on their Backs, and in a safe Crib, right from the start. The "ABC" message is simple and effective to help introduce safe sleep basics to parents and caregivers.

A recent study showed the more often mothers heard advice about safe sleep practices, the more likely they were to follow the advice¹. Your role in providing safe sleep education early and often to parents and caregivers of infants is critical to reducing these preventable deaths. My vision is that **every** child in NYS will have the opportunity to reach his or her first birthday and grow up healthy. Please help to make this vision a reality by sharing safe sleep materials and education at every opportunity.

These materials, available in English and six other languages, are free of charge for your use. Use this link to order copies of these publications. Please visit www.health.ny.gov/safesleep for additional safe sleep information, including a brochure and poster that you can share with families in your practice.

If you have questions, please contact Eric Cleghorn at the Bureau of Child Health at 518-474-1961 or by electronic mail at https://www.ny.gov.ny.gov.

Thank you for your commitment to New York's families.

Sincerely

Howard Sucker, M.D., J.D.

Commissioner of Health

¹ Smith L, Geller N, Kellams A, Colson E, Rybin D, Heeren T, Corbin M. Infant Sleep Location and Breastfeeding Practices in the United States, 2011-2014. Academic Press online February 4, 2016.

Empire State Plaza, Corning Tower, Albany, NY 12237 | health.ny.gov







NYSDOH/OCFS Commissioner Letter to Providers – May 2019





May 24, 2019

Dear Provider:

Each year in the United States, there are more than 3,500 sleep-related infant deaths. Many of these sleep-related deaths are preventable. Governor Cuomo has designated May as Infant Safe Sleep Month in New York State (NYS). To reduce the occurrence of sleep-related deaths in infants, the NYS Department of Health (Department) and NYS Office of Children and Family Services (OCFS) encourage you to continue to emphasize infant safe sleep practices in caregiver education you provide, including discussion of those risk factors associated with sudden unexpected infant death (SUID). A recent study estimated that 22% of SUID cases in the United States can be directly attributed to maternal smoking during pregnancy. Smoking cessation is essential to reducing infant sleep-related deaths.

To assist your efforts with family and caregiver education, the Department and OCFS have developed several educational materials related to Sudden Infant Death Syndrome and infant safe sleep for use in your practice. These materials are informed by the American Academy of Pediatrics (AAP) 2016 recommendations that urge caregivers to "Follow the ABCs of Safe Sleep." The message is: Babies should sleep Alone, on their Backs, and in a safe Crib right from the start! The "ABC" message is simple and effective to help introduce safe sleep to parents and caregivers.

In addition, we encourage your organizations to model infant safe sleep in print and digital media, including websites and advertisements to reinforce the "ABC" message. The AAP 2016 recommendations cite concerns that images portraying infants in unsafe sleep conditions may create misinformation among caregivers thus putting infants at risk. The images families see on their health care providers' websites, communication materials, or social media should reflect behaviors that will keep babies safe.

Research has shown that the more frequently caregivers heard about safe sleep practices, the more likely they were to follow the adviceⁱⁱ. Your role in providing safe sleep education early and often to infant caregivers and supporting women with smoking cessation is critical to reducing infant mortality. Our vision is that every child in New York State will have the opportunity to reach his or her first birthday and grow up healthy. Please help make this vision a reality by modeling infant safe sleep and sharing safe sleep materials and education at every opportunity.

The materials developed by the Department, available in English and six other languages, are free of charge for your use. Please visit www.health.ny.gov/safesleep for additional safe sleep information and a printable brochure to share with the families you serve. Select materials (i.e.: magnets, mirror clings, posters, crib cards, and videos) can be ordered by completing the form available here:

https://www.health.ny.gov/forms/order forms/safe sleep for baby.pdf







148

NYSDOH/OCFS Commissioner Letter to Providers – May 2019

If you have questions, please contact Kristen Lawless at the Office of the Medical Director, Division of Family Health, at (518) 473-9883 or by email at NYSPQC@health.ny.gov.

Thank you for your commitment to New York's families.

Sincerely,

Howard Commissioner of Health

New York State Department of Health

Acting Commissioner

New York State Office of Children

and Family Services





Anderson T, Ferres J, Ren S, Moon R, Goldstein R, Ramirez J, Mitchell E. Maternal Smoking Before and During Pregnancy and the Risk of Sudden Unexpected Infant Death. Pediatrics. 2019; 143(4):e20183325.

^{*} AAP Task Force on Sudden Infant Death Syndrome. SIDS and Other Sleep-Related Infant Deaths: Updated 2016
Recommendations for a Safe Infant Sleeping Environment. Pediatrics. 2016;138(5):e20162938.

* Smith L, Geller N, Kellams A, Colson E, Rybin D, Heeren T, Corbin M. Infant Sleep Location and Breastfeeding Practices in the United States, 2011-2014. Academic Press online February 4, 2016.

NYSDOH Commissioner Letter to Obstetric/Childbirth Providers – October 2016



Department of Health

ANDREW M. CUOMO Governor HOWARD A. ZUCKER, M.D., J.D. Commissioner

SALLY DRESLIN, M.S., R.N. Executive Deputy Commissioner

October 7, 2016

Dear Provider:

Each year, about 90 New York State (NYS) infants die from sleep-related causes, many of which are preventable. To eliminate sleep-related deaths in infants, the New York State Department of Health (Department), in partnership with the New York State Office of Children and Family Services, has joined a national collaboration of state health departments, state agencies, and professional and community partners.

The Department is working to update and deliver safe sleep messages to parents and caregivers across the state. The Department adapted the 2011 American Academy of Pediatrics guidelines for educational materials related to Sudden Infant Death Syndrome and safe sleep in a consumer brochure entitled "Follow the ABCs of Safe Sleep." The message is: Babies should sleep Alone, on their Backs, and in a safe Crib right from the start! The "ABC" message is simple and effective to help introduce safe sleep to parents and caregivers.

A recent study showed that the more often caregivers heard about safe sleep practices, the more likely they were to follow the advice¹. Your role in childbirth education, including preparing women to be mothers, is invaluable. Incorporate safe sleep messages early and often, because encouraging parents to practice safe sleep from the start is essential to reducing these preventable deaths.

My vision is that **every** child in New York State will have the opportunity to reach his or her first birthday and grow up healthy. Please help make this vision a reality by sharing safe sleep materials and education at every opportunity.

These materials, available in English and six other languages, are free of charge for your use. Use this <u>link</u> to order copies of these publications. Please visit www.health.ny.gov/safesleep for additional safe sleep information including a brochure and poster, that you can share with families you serve.

If you have questions, please feel free to contact Eric Cleghorn at the Bureau of Child Health at 518-474-1961 or by email at <a href="https://www.nysukunus.com/nysukunus

Thank you for your commitment to New York's families.

Sincerely

Howard A Zucker M.D. J.

Howard A. Zucker, M.D., J.D. Commissioner of Health

¹ Smith L, Geller N, Kellams A, Colson E, Rybin D, Heeren T, Corbin M. Infant Sleep Location and Breastfeeding Practices in the United States, 2011-2014. Academic Press online February 4, 2016.

Empire State Plaza, Corning Tower, Albany, NY 12237 | health.ny.gov







5

Infant Safe Sleep in the Birthing Hospital

This section is organized to follow the NYSPQC Safe Sleep Project's driver diagram, a visual display of the overall aim of the project, the primary drivers that contribute to achieving the project aim, and the specific change ideas to test for each driver. For each project driver, there are educational presentations, hospital tools, and insights from birthing hospital teams.



Go to the complete

NYSPQC Safe Sleep

Project Driver Diagram







Contents Click on titles/page numbers to go to directly to each section

DRIVER

Health care professionals understand, actively endorse and model safe sleep practices.

a. Educational Presentations

i. Grippi C. Overview of a Program to Educate Pediatric Residents About Safe Sleep. NYSPQC Safe Sleep Project Coaching Call Webinar. March 2017. Intended audience: Hospitals. ii. Canter J. Evidence Based Approach to Sleep Related Fatality Prevention. NYSPQC Safe Sleep Project Learning Session. September 2015. Intended audience: Health care professionals.

156

ii. Canter J. Evidence Based Approach to Sleep Related Fatality Prevention. NYSPQC Safe Sleep Project Learning Session. September 2015. Intended audience: Health care professionals. Click Here to view in section 2

b. Tools

iii. Albany Medical Center - Safe Sleep Crib Card	161
iv. Albany Medical Center - Safe Sleep Club	163
v. From the Hospitals	165

DRIVER

Infant caregivers have the knowledge, skills and self-efficacy to practice safe sleep for every sleep.

c. Educational Presentations

 i. Carlin R. Safe Infant Sleep Practices: Convincing Mothers to Make Cribs Less Cushy. NYSPQC Safe Sleep Project Learning Session. September 2016. Intended audience: Public health and health care professionals. 	167
a. Children's National Medical Center - Infant Safe Sleep Brochure	175
ii. Miltsch N. Creating a Successful Grandparent Class. NYSPQC Safe Sleep Project Learning Session. September 2016. Intended audience: Public health and health care professionals.	177





Contents Click on titles/page numbers to go to directly to each section

d. Tools

iii. Albany Medical Center – Grandparent Class Instructor Outline	181
iv. Albany Medical Center – Grandparent Class Objectives	183
v. Catskill Regional Medical Center - Infant Safety Commitment Form	184
vi. Catskill Regional Medical Center – Safe Sleep Brochure	185
vii. Crouse Hospital – Rooming in and Safe Sleep Patient Room Sign	188
viii. Glens Falls Hospital – Family Newborn Safety Partnership Agreement	189
ix. Montefiore Medical Center - Parent's Guide to Practicing Safe Sleep at Home (English)	190
x. Montefiore Medical Center - Parent's Guide to Practicing Safe Sleep at Home (Spanish)	192
xi. Montefiore Medical Center - Safe Sleep Ticket	193
xii. Mt. Sinai Hospital – Safe Sleep Top Ten List	194
xiii. Orange Regional Medical Center - Infant Safety Commitment Form - English	195
xiv. Orange Regional Medical Center - Infant Safety Commitment Form – Spanish	196
xv. Strong Memorial Hospital - Safe Sleep Initiative Parent Signature Form	197
xvi. United Memorial Medical Center - Infant Safety Guidelines	202
xvii. Westchester Medical Center - Safe Sleep Bedside Ticket (English and Spanish)	203
xviii. From the Hospitals	204

DRIVER

Hospital policies support/facilitate safe sleep practices.

e. Educational Presentations

audience: Hospitals.

i. Goodstein M. National Cribs for Kids® Safe Sleep Hospital Certification
 Program Webinar. NYSPQC Safe Sleep Project Webinar. February 2016.
 Intended audience: Hospitals.

 ii. Heinrich P. First Do No Harm: Co-Sleeping. NYSPQC Safe Sleep Project
 Coaching Call. March 2016. Intended audience: Hospitals.

 iii. Campbell D. Early Newborn Transition: SSC, Breastfeeding, Safe Sleep
 & Sudden Unexpected Postnatal Collapse. November 2016. Intended





221

Contents Click on titles/page numbers to go to directly to each section

f. Modeling Safe Sleep: Hospital Policies	
iv. First Candle – Hospital Safe Sleep Policy Template	242
v. WellSpan Health York Hospital - Safe Sleep Policy	249
g. Tools	
vi. Adirondack Medical Center - Safe Sleep Practices for Infants Policy	257
vii. Albany Medical Center - Safe Sleep for Hospitalized Infants Policy	261
viii. BronxCare Health System – Safe Sleep (SIDS/SUDS) Policy	264
ix. Crouse Hospital – Safe Sleep for Newborns Policy	270
x. Glens Falls Hospital – Infant Safe Sleep Practices Policy	272
xi. Good Samaritan Hospital Medical Center - Safe Sleep/Crib Safety Policy	274
xii. HealthAlliance and Westchester Medical Center Health Network - Infant Positioning / Safe Sleeping Practice Policy	277
xiii. Kaleida Health - Safe to Sleep Practices and Sudden Infant Death Syndrome (SIDS) Prevention for the Neonate/Infant Policy	280
xiv. Kaleida Health – Developmental Care of the Infant Policy	282
xv. Montefiore Medical Center - Safe Sleep Guideline Policy	286
xvi. Mt. Sinai Hospital - Safe Sleep Discharge Instructions	294
xvii. New York-Presbyterian Hospital – Safe Sleep Policy	295
xviii. Northwell Health – Safe Sleep Practices Clinical Practice Guideline	299
xix. NYCHHC Kings County Hospital Center - Safe Infant Sleep Environment Policy	304
xx. NYP Columbia University Medical Center & Weill Cornell Medical Center - Safe Sleep Policy and Algorithm	315
xxi. Olean General Hospital – Safe Sleep Practice/Infant Positioning Policy	319
xxii. Rochester General Hospital - Infant Safe Sleep Policy	322
xxiii. St. Mary's Healthcare – Infant Positioning/Safe Sleeping Policy	328
xxiv. Stony Brook Medicine Children's Hospital – Infant Sleep Position Safe Sleep Policy	330
xxv. Strong Memorial Hospital - Back to Sleep Policy	333
xxvi. United Memorial Medical Center - Safe Sleep for Babies Policy	338
xxvii. Westchester Medical Center - Infant Positioning for Safety Policy	341
xxviii. Winthrop University Hospital - Safe Infant Sleep Policy	345





359

Contents Click on titles/page numbers to go to directly to each section

i, Campbell D. Kacica M. Carson K. Shapiro K. Gillen G. Safer Sleep for Babies

NICU policies support/facilitate safe sleep practices.

h	Educational	Presentations
	Laucational	1 1 6361164610113

(Part 2): Initiatives & Challenges in the NICU. New York State Perinatal Association Conference. June 2017. Intended audience: Hospitals and NICUs.	347
ii. LaGamma E. Promoting Change – an Example: Improving Compliance with	

Safe Sleep in the NICU. NYSPQC Safe Sleep Project Coaching Call. January 2016.
Intended audience: Hospitals and NICUs.

iii. Rajegowda BK. Transitioning of Infants in NICU from Prone Position to Supine Position. NYSPQC Safe Sleep Project Coaching Call. April 2017.Intended audience: Hospitals and NICUs.

iv. Hanke S. Safe sleep is hard. Our babies are worth it. Promoting safe sleep in the NICU. NYSPQC Safe Sleep Project Coaching Call. December 2017.Intended audience: Hospitals and NICUs.

i. Modeling Safe Sleep: Hospital NICU policies

v. First Candle – Sample F	Policy & Procedures Safe Sleep Practices for NICU	373
vi WallSpap Haalth Vark	Safa Claon Bolicy (Saction VP Infants in the	

vi. WellSpan Health York - Safe Sleep Policy (Section VB. Infants in the Neonatal Intensive Care Nursery)

381

j. Tools

vii. BronxCare Health System – Safe Sleep (SIDS/SUDS) Policy	389
viii. Crouse Hospital – Safe Sleep for Newborns Policy	395
ix. Good Samaritan Hospital Medical Center - Safe Sleep/Crib Safety Policy	397

x. Montefiore Medical Center - Safe Sleep Guideline Policy

400

xi. Nassau University Medical Center - Back to Sleep NICU Policy

xii. Northwell Health – Safe Sleep Practices Clinical Practice Guideline

408

xii. Northwell Health – Safe Sleep Practices Clinical Practice Guideline
xiii. NYCHHC Kings County Hospital Center - Safe Infant Sleep

Environment Policy

414

xiv. Olean General Hospital – Safe Sleep Practice/Infant Positioning Policy

425

DRIVER

Spread bright spots.

i. Cribs for Kids National Safe Sleep Certification NYS Hospitals

428

ii. Section 10: Success Stories & Lessons Learned Click Here for Section 10





Health care professionals understand, actively endorse and model safe sleep practices **Grippi C.** *Overview of a Program to Educate Pediatric Residents About Safe Sleep* NYSPQC Safe Sleep Project Coaching Call Webinar. March 2017. Intended audience: Hospitals



OVERVIEW OF A PROGRAM TO EDUCATE PEDIATRIC RESIDENTS ABOUT SAFE SLEEP

Christine Grippi, RN,MSN Clinical Nurse Specialist, NICU/NBN Maimonides Medical Center

OUR DATA COLLECTION TEAM

- Natasha Nurse Clarke RN
- Vivian Lopez RN, NNP
- Christine Grippi, RN, CNS
- Hira Δhmed MD
- Zubin Amarsi MD
- Anna Sullivan RN, NICU

INTRODUCTION

- Maimonides Medical Center has been participating in the NYSPQC Safe Sleep Initiative since its inception
- The focus was primarily on education of nurses and parents
- Safe Sleep education was introduced to nurses and parents in both of the well newborn nurseries and the NICU that included both verbal and written instructions (brochure and magnet)

SUMMARY OF OUR PDSA CYCLES

- Nursing documentation was not consistently entered regarding safe sleep education so did focused education, announcements at unit briefs and surveillance regarding this parameter with improvement
- © Crib Checks were also not consistent with safe sleep practices, particularly regarding flat cribs and no objects in cribs. Again, focused education, announcements at unit briefs and surveillance resulted in improvement, although we still struggle with objects (mostly feeding bottles) in the the bottom of the crib.

SUMMARY OF PDSA CYCLES (CONT.)

- Caregiver surveys were notable for a percentage of caregivers reporting that they had NOT received safe sleep education.
- Focused education, announcements at briefs and surveillance were again employed with the nurses in well baby nurseries and NICU
- Rates continued to be low:
- January-August 2016: 59% of caregivers reported getting safe sleep education
- 41% DID NOT get safe sleep education according to this self report







Health care professionals understand, actively endorse and model safe sleep practices **Grippi C.** *Overview of a Program to Educate Pediatric Residents About Safe Sleep* NYSPQC Safe Sleep Project Coaching Call Webinar. March 2017. Intended audience: Hospitals

PLAN TO IMPROVE CAREGIVER REPORT OF SAFE SLEEP EDUCATION

- Hira Ahmed and Zubin Amarsi, pediatric residents at MMC, have been educated regarding the safe sleep project and have been assisting with data collection.
- They suggested that the pediatric residents should be educated about safe sleep to reinforce education in the hospital and also to be prepared for their roles as pediatricians after graduation

THE FOLLOWING SLIDES
WERE DEVELOPED BY HIRA
AND ZUBIN AND PRESENTED
AT PEDIATRIC GRAND ROUNDS
IN SEPTEMBER 2016 TO ALL
OF THE PEDIATRIC RESIDENTS
AT MAIMONIDES MEDICAL
CENTER

NY STATE PERINATAL QUALITY COLLABORATIVE SAFE SLEEP PROJECT

Hira Ahmed Zubin Amarsi

INTRODUCTION

- Focuses on improving safe sleep practices to reduce infant mortality in NY
- Working with 82 hospitals across state to improve safe sleep practices by implementing hospital policies to support and facilitate safe sleep, educating health care workers and providing infant caregivers education on safe sleep

SIDS

- Sudden death which occurs before 1 year of age, usually in a previously healthy infant
- Cause of death unexplained after thorough investigation; including complete autopsy, death scene investigation, and review of child's health history
- A diagnosis of exclusion
- SIDS is not predictable
- Leading cause of death from 1month-12months

SUID

- Sudden unexpected infant death
- Explained vs unexplained
- Sleep related infant deaths-
 - 6 Risk factors-suffocation, asphyxia and entrapment
 - Seasonal trend: there are more SIDS deaths in winter months
 - More male babies die of SIDS
 - Unaccustomed tummy sleeping increases risk as much as 18 times







Health care professionals understand, actively endorse and model safe sleep practices **Grippi C.** *Overview of a Program to Educate Pediatric Residents About Safe Sleep* NYSPQC Safe Sleep Project Coaching Call Webinar. March 2017. Intended audience: Hospitals



AAP POLICY STATEMENT

- Back to sleep for every sleep
- Use a firm sleep surface
- Room-sharing without bed-sharing is recommended
- Keep soft objects and loose bedding out of the crib

AAP POLICY STATEMENT

- Avoid smoke exposure during pregnancy and after birth
- Avoid alcohol and illicit drug use during pregnancy and after birth
- Breastfeeding is recommended
- Consider offering a pacifier at nap time and bedtime
- Avoid overheating
- Do not use home cardiorespiratory monitors as a strategy for reducing the risk of SIDS

AAP POLICY STATEMENT

• Expand the national campaign to reduce the risks of SIDS to include a major focus on the safe sleep environment and ways to reduce the risks of all sleep related infant deaths, including SIDS, suffocation, and other accidental deaths; primary care providers should actively participate in this campaign!!

WHERE ARE WE WITH SIDS

- Incidence of SIDS has declined by more than 50 percent since the mid-1980s
- Greatest reduction occurred after 1992, when AAP issued a recommendation to reduce the risk of SIDS by placing infants in a supine position for sleep
- Between 1992 and 2001, SIDS rate fell from 1.2 to 0.56 per 1000 live births
- Proportion of infants sleeping in the supine position increased from 13 to 72 percent

COMMON COMPLAINTS OF BACK TO SLEEP

- ⊙ On back, baby startles easily and wakes up
 - can be protective for the baby
- Flat head
- Temporary and positional
- Bald spot
 - Supervised tummy time
- · Hair will grow back
- Delay in development
 - · Within normal range
 - Supervised Tummy Time!!!







Health care professionals understand, actively endorse and model safe sleep practices **Grippi C.** *Overview of a Program to Educate Pediatric Residents About Safe Sleep* NYSPQC Safe Sleep Project Coaching Call Webinar. March 2017. Intended audience: Hospitals

















Health care professionals understand, actively endorse and model safe sleep practices **Grippi C.** *Overview of a Program to Educate Pediatric Residents About Safe Sleep* NYSPQC Safe Sleep Project Coaching Call Webinar. March 2017. Intended audience: Hospitals



SAFE SLEEP INITIATIVE

- Our study involves Mother Baby unit and NICU- focus on parents and provider education on Safe Sleep concepts, documentation of safe sleep education in EMR and observation of safe sleep practices in MBU and NICU
- We are using 3 parameters to collect data from:
- 1. Documentation of education
- 2. Caregiver surveys
- 3. Crib checks



REFERENCES

- Infant Safe Sleep Illustrations. Alleghany County Health Department.
- http://www.achd.net/childhth/pubs/pdf/M D toolkit2 final safesleep050510ts new.pdf
- ® SIDS and Other Sleep Related Infant Deaths: Keeping Babies Safe. Healthy Child Care America: AAP. 2012.
- SIDS and Other Sleep-Related Infant Deaths: Expansion of Recommendations for a Safe Infant Sleeping Environment. AAP. 2011

OUTCOME

- After the Pediatric Grand Rounds
 Presentation, we noticed that the caregiver surveys showed improvement in % of caregivers reporting receiving safe sleep education
- From 10/1/16 through 3/15/17,

96% of caregivers reported that they had received safe sleep education on caregiver surveys.

IN CONCLUSION

- We saw improvement in our education of parents regarding safe sleep when Pediatric Residents were educated about safe sleep practices and our participation in the project.
- Recommend that all health care providers working in perinatal/neonatal settings receive safe sleep education so that they can provide and reinforce this topic with parents

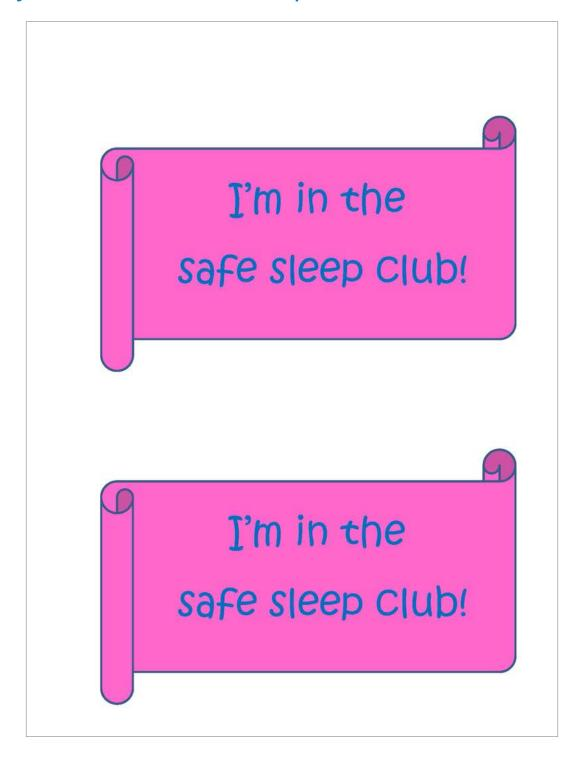






Driver:

Health care professionals understand, actively endorse and model safe sleep practices Albany Medical Center - Safe Sleep Crib Card







Health care professionals understand, actively endorse and model safe sleep practices Albany Medical Center - Safe Sleep Crib Card

Safe Sleep Readiness:

- 32 weeks or greater corrected gestational age.
- In room air or on nasal cannula/high flow nasal cannula.
 - No congenital anomalies of the face, skull or airway (collaborate with provider).
 - · Collaborate with provider if infant is on IV fluids.

Guidelines:

- Baby always sleeps supine.
- · No blanket rolls, loose bedding or stuffed toys.
- · Head of bed flat (elevate HOB during and for 1 hour after, tube feeding).
- "Tummy time" should be directly supervised and done only while infant is awake.
 - · "Reflux precautions" are not indicated.

Safe Sleep Readiness:

- 32 weeks or greater corrected gestational age.
- In room air or on nasal cannula/high flow nasal cannula.
 - No congenital anomalies of the face, skull or airway (collaborate with provider).
 - Collaborate with provider if infant is on IV fluids.

Guidelines:


- · Baby always sleeps supine.
- No blanket rolls, loose bedding or stuffed toys.
- · Head of bed flat (elevate HOB during and for 1 hour after, tube feeding).
- "Tummy time" should be directly supervised and done only while infant is awake.
 - · "Reflux precautions" are not indicated.







Health care professionals understand, actively endorse and model safe sleep practices **Albany Medical Center - Safe Sleep Club**







Health care professionals understand, actively endorse and model safe sleep practices

Albany Medical Center - Safe Sleep Club

Criteria to begin Safe Sleep:

- Infant is greater than 32 weeks corrected gestational age.
- · Infant is stable on room air or a low flow nasal cannula
- Infant has no congenital anomaly or neurological impairment requiring special positioning (e.g. micrognathia, myelomeningocele)
- · Infant is on full feeds (oral or gastronomy)

Transition to Safe Sleep Environment:

- Transition occurs based on developmental maturation
- Once infant reaches 50% oral intake, head of bed needs to be flat after each oral feed
- Once infant maintains temperature for 24 hours after being weaned from heat, the infant should be swaddled with one blanket OR
- Swaddled with commercial sleep sack (i.e. Zaks)
- Hats should not be used during sleep once thermoregulation is achieved Children's Hospital
- No additional blankets or positioning rolls should be used





Bernard & Millie Duke



ALBANY MEDICAL CENTER

Criteria to begin Safe Sleep:

- Infant is greater than 32 weeks corrected gestational age.
- · Infant is stable on room air or a low flow nasal cannula
- Infant has no congenital anomaly or neurological impairment requiring special positioning (e.g. micrognathia, myelomeningocele)
- Infant is on full feeds (oral or gastronomy)

Transition to Safe Sleep Environment:

- Transition occurs based on developmental maturation
- Once infant reaches 50% oral intake, head of bed needs to be flat after each oral feed
- Once infant maintains temperature for 24 hours after being weaned from heat, the infant should be swaddled with one blanket OR
- Swaddled with commercial sleep sack (i.e. Zaks)
- Hats should not be used during sleep once thermoregulation is achieved Children's Hospital
- No additional blankets or positioning rolls should be used











From the Hospitals

THE UNIVERSITY OF VERMONT HEALTH NETWORK CHAMPLAIN VALLEY PHYSICIANS HOSPITAL



Lessons Learned:

- Education done on even a limited basis can have a huge impact. After educating just two nurses to provide education to infant caregivers about infant safe sleep practices, we saw immediate improvement in all the ABCs of infant safe sleep.
- · Consistent information from everyone increases compliance. Reeducation of the pediatricians showed that it is important to give information in more than one form and from more than one source. The mesh bag that we attached to the cribs also included an informational card developed by the hospital which reinforced existing education. The bag gives infant caregivers a way to keep the crib free of objects while still being able to display gifts for the infant that have been brought to the hospital.

To read more about Champlain Valley Physicians Hospital's story, see **Section 10**.







From the Hospitals

SARATOGA HOSPITAL

Tips for Healthcare Provider Safe Sleep Education:

- · Utilize a modality that is easily accessible to all staff and can track completion of education (i.e. Healthstream).
- · Assess nurses' knowledge post-education to identify knowledge deficits.
- · Provide real-time feedback to staff. Correct unsafe sleep practices in real-time with nursing staff.

To read more about Saratoga Hospital, see **Section 10**.

STONY BROOK MEDICINE



We hosted an in-service training for all staff on proper swaddling. For the training, we utilized the International Hip Dysplasia Institute's instructional video available for free online here: https://www.youtube.com/watch?v=LLqfRQdUP7k.

To read more about Stony Brook Children's Hospital, see **Section 10.**



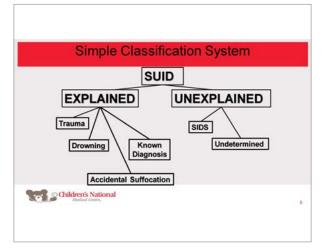









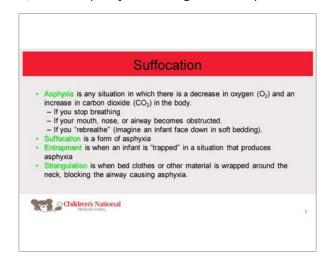


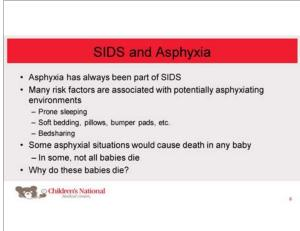


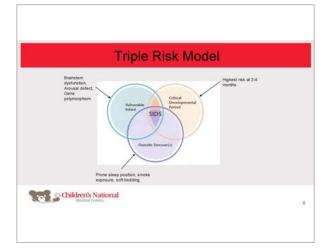


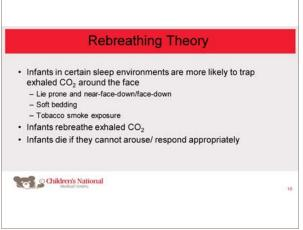





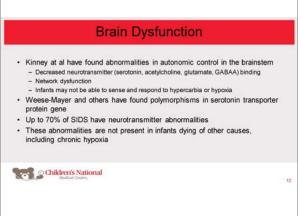






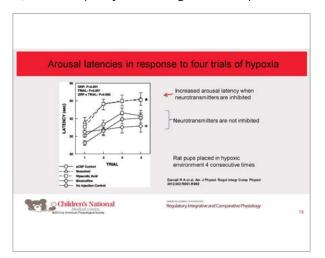


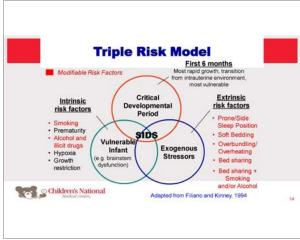






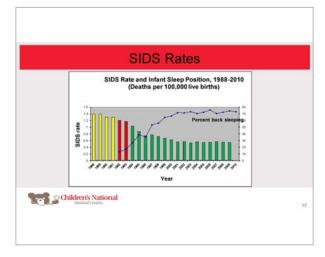


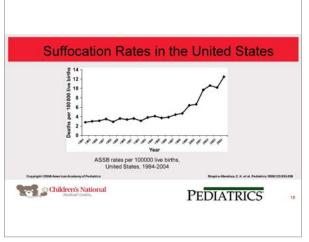








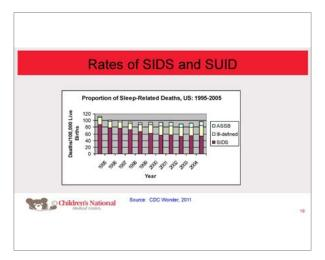


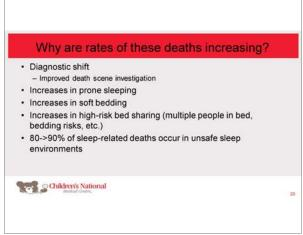




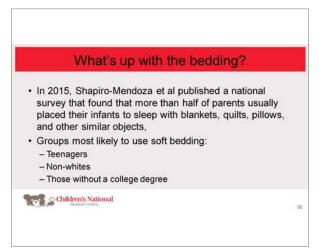


Infant caregivers have the knowledge, skills and self-efficacy to practice safe sleep for every sleep Carlin R. Safe Infant Sleep Practices: Convincing Mothers to Make Cribs Less Cushy NYSPQC Safe Sleep Project Learning Session. September 2016. Intended audience: Public health and health care professionals.

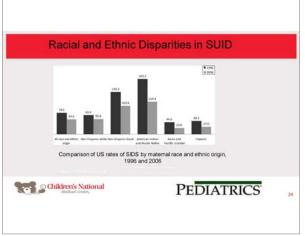




What's up with the bedding? • A 2014 analysis of infant sleep-related deaths reported to state child death review teams identified soft bedding as an important risk factor for SIDS and accidental sleep-related deaths as infants will roll into the bedding - Risk of bedding as a contributing factor was higher between 4 and 12 months of age



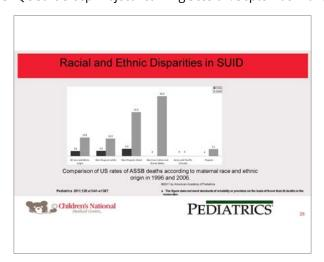


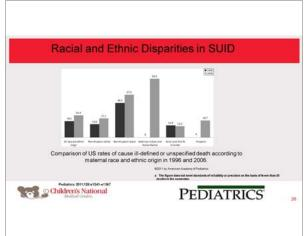






Infant caregivers have the knowledge, skills and self-efficacy to practice safe sleep for every sleep Carlin R. Safe Infant Sleep Practices: Convincing Mothers to Make Cribs Less Cushy NYSPQC Safe Sleep Project Learning Session. September 2016. Intended audience: Public health and health care professionals.





Why Disparities Exist

- Our qualitative data suggest that:
 - African American parents have a high degree of self-efficacy with regard to preventing infant suffocation.
 - African American parents have a lower degree of selfefficacy with regard to SIDS risk reduction.
- Many of the risk factors for SIDS and other preventable sleep related deaths are the same.



Nothing I do can make a difference

"SIDS occurs, and that's something that must have been meant to happen. I wouldn't blame myself. I just feel like I'm doing the best thing for my son and that whatever I feel comfortable with doing for him. Because you can't listen to everybody, you can't listen to statistics, and you have to do what's comfortable. As long as you know your baby, and know what your baby likes, and how he reacts to things, then I feel that's the best way. For me, the stomach; that's the best way."



SIDS vs. Suffocation

"For suffocation, yes, [I would believe sleeping on the back is best]. SIDS, they still don't know what causes it. That's why I said, not SIDS, but the fact of suffocation. They can suffocate if they sleep on their stomach."



Objective

To compare African-American parental behaviors with regard to infant sleep when given the standard "SIDS risk reduction" message or an enhanced "SIDS and suffocation risk reduction" message.

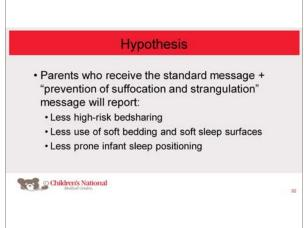


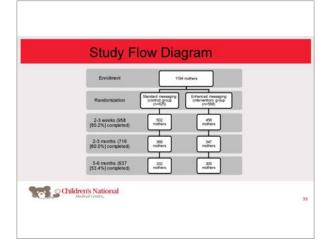




















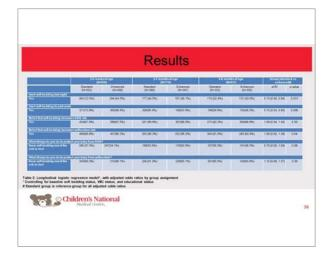


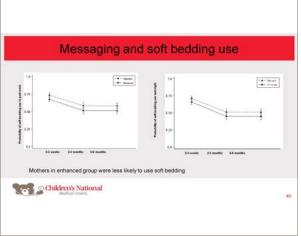
Infant caregivers have the knowledge, skills and self-efficacy to practice safe sleep for every sleep Carlin R. Safe Infant Sleep Practices: Convincing Mothers to Make Cribs Less Cushy NYSPQC Safe Sleep Project Learning Session. September 2016. Intended audience: Public health and health care professionals.






Pamphlet available on Page 175 and 176














Infant caregivers have the knowledge, skills and self-efficacy to practice safe sleep for every sleep Carlin R. Safe Infant Sleep Practices: Convincing Mothers to Make Cribs Less Cushy NYSPQC Safe Sleep Project Learning Session. September 2016. Intended audience: Public health and health care professionals.





Bedsharing

- Mothers who bedshare to prevent SIDS are more likely to use soft bedding
 - Parents worried infant will fall off the bed of another bedsharer will roll into the infant
 - Use soft bedding to build a barrier to protect the infant
- Risk of SIDS while bedsharing is increased when soft bedding is present
- Soft bedding may need to be addressed with parents even in the setting of bed sharing



Demographic variance from national surveys of African-American Women from a single geographic area less likely to attend college more likely to be unmarried more likely to have Medicaid health insurance more likely to have Socioconomic status have been found to be less likely to adhere to sleep recommendations Attrition rate over 6 months was high (47%) and mothers who completed all interviews were demographically different than baseline Inherent limitations in parental reporting Potential for social desirability bias as mothers receiving the enhanced message may have had a different reporting tendency than those receiving standard message Self efficacy questions may impact maternal willingness to be forthcoming about actual practices

Conclusions

- Enhanced messaging against both SIDS and suffocation decreased the use of soft bedding in African American mothers when compared to standard messaging and should be used as a tool to help decrease the rate of SIDS in this population
- Enhanced messaging did not affect maternal self efficacy, bedsharing, sleep location, breast feeding or positioning of infants









Infant caregivers have the knowledge, skills and self-efficacy to practice safe sleep for every sleep

Children's National Medical Center - Infant Safe Sleep Brochure



Sudden Infant Death Prevent Suffocation, Strangulation, and Syndrome (SIDS)



Goldberg Center for Community Pediatric Health Phone: 202-476-3113 (Rosalind Oden) Children's National Medical Center Washington, DC 20010 111 Michigan Ave., NW Fax: 202-467-3386



It is recommend that nursing mothers

breastfeed their baby. Research

shows that breastfeeding reduces the

risk of Sudden Infant Death

Syndrome (SIDS).

Research studies show that pacifiers may prevent SIDS.

and nighttime.

If you are breastfeeding, wait pacifier, this will help prevent month old before offering a until your child is at least 1 nipple confusion.


Don't worry about putting the mouth if it falls out after he or pacifier back in your baby's she falls asleep.



















Infant caregivers have the knowledge, skills and self-efficacy to practice safe sleep for every sleep


Children's National Medical Center - Infant Safe Sleep Brochure

What can you do to prevent

infant. Remove bibs when your baby is placed Don't use a string or anything else to attach a Don't put necklaces or headbands on your pags or purses on cribs, because a baby can n his or her crib for sleep. Don't hang diaper pacifier around your baby's neck or clothing. become entangled in the straps or strings. strangulation

drawstrings. Drawstrings can get caught on play equipment and furniture. Cut drawstrings Don't dress your baby in clothing that has out of the hoods, jackets, and waistbands of our infant's clothing. Cut strings off mittens.

Don't leave your infant alone in a stroller. Babies can slide down and trap their head. Don't use cribs that have cutouts in the neadboard or footboard Make sure your baby's mattress is the right size and fits snugly in the crib. This will prevent the baby from getting caught between he mattress and the crib.



What can you do to prevent SIDS?

who die of SIDS are found in their cribs, but Sudden Infant Death Syndrome (SIDS) is the term used when a baby dies suddenly from no known reason. Some people call SIDS "crib death" because many babies cribs don't cause SIDS.

babies who sleep on their backs. The back Babies who sleep on their stomachs are Always place your baby on his or her back to sleep, for naps, and at night. much more likely to die of SIDS than sleep position is the safest.

baby to sleep on pillows, quilts, sheepskins Place your baby on a firm sleep surface, such as a safety approved crib mattress. covered by a fitted sheet. Never put your or other soft surfaces.

baby's sleep area, and keep all items away bedding out of your baby's sleep area. Don't use pillows, blankets, quilts, sheepskins, or pillow-like crib bumpers in your Keep soft objects, toys, and loose rom your baby's face.

Don't smoke before or after the birth of your Do not allow smoking around your baby. baby, and don't let others smoke around









for sleep. Newborn and young infants can't Never place your baby on the stomach easily raise their heads, so they need special protection from suffocation.

nyspe

soft bedding, avoid pillow-like bumpers, and Never place an infant on a mattress covered consider removing crib bumpers altogether. Never put your infant in a crib with soft your baby's face and head are clear of all bedding like blankets, pillows, stuffed animals, or plush toys. Make sure that

Infants should not sleep in the same bed breastfeeding, but never let the baby sleep with other children because it's dangerous. oring the baby into bed for cuddle time and with other children. It is okay for mom to

with plastic

Make sure your baby's crib sheet fits



Infant caregivers have the knowledge, skills and self-efficacy to practice safe sleep for every sleep Miltsch N. Creating a Successful Grandparent Class NYSPQC Safe Sleep Project Learning Session. September 2016. Intended audience: Public health and health care professionals.

The NYSPQC Safe Sleep Project participants found that grandparents are very influential on safe sleep practices once the baby returns home from the hospital. Through the project's listserv, and during an in-person Learning Session, hospitals shared educational materials used in their grandparent education programs to ensure that grandparents understood and were practicing safe sleep with infants.



ROCHESTER GENERAL HOSPITAL

- 526 Bed community hospital
- One of the highest concentrations of poverty and children living in poverty
- · Level II nursery
- · Approximately 2,500 births per year



Marketing Strategies

- Birth center brochures sent to all pregnant women in preadmission packets
- Call center representatives making recommendations, staff knowledgeable about class content
- Bundle discounts for multiple classes
- Class schedules reviewed during all prenatal classes
- Recommendation for class from attending physicians
- · Cost: \$25 per family
- No fee for clinic patients
- Discounted parking
- Not restricted to RRH patients
- Raffle gift certificate for grandparent class







Infant caregivers have the knowledge, skills and self-efficacy to practice safe sleep for every sleep **Miltsch N.** *Creating a Successful Grandparent Class* NYSPQC Safe Sleep Project Learning Session. September 2016. Intended audience: Public health and health care professionals.



















Infant caregivers have the knowledge, skills and self-efficacy to practice safe sleep for every sleep Miltsch N. Creating a Successful Grandparent Class NYSPQC Safe Sleep Project Learning Session. September 2016. Intended audience: Public health and health care professionals.





Teaching Style

- Open table forum (lecture style not conducive to participation)
- Promote and support honest dialog and feedback from participants
- $\circ\operatorname{Focus}$ on evidence-based information & desire to be updated
- Provide rationale for practice changes
- Reinforce the value of a strong grandparent relationship

Teaching Style Continued

- Reinforce that what grandparents did in the past was not wrong
- Time allotted for questions and reassurance
- Teach by example at the hospital-education trumps patient satisfaction
- · Video, demonstration, handouts
- \circ Opportunity for "seasoned" grandparents to share previous experience




- Open, frank conversation in a receptive environment
- Birth plans
- Hospital routines
- Agree to listen & respect opinions
- Bharing education with anyone who will be caring for infant
- ${\scriptstyle \circ}$ Being sensitive to grandparents feeling like they did wrong
- · Avoid conflict by formulating a clear plan
- Do not pressure
- Establishment of own traditions
- Reality check: How much did new parents know 1 year ago?







Infant caregivers have the knowledge, skills and self-efficacy to practice safe sleep for every sleep Miltsch N. Creating a Successful Grandparent Class NYSPQC Safe Sleep Project Learning Session. September 2016. Intended audience: Public health and health care professionals.



Long Distance Grandparenting

- · Class provides opportunity for grandparents to feel connected during pregnancy
- Technology (FaceTime, cell phones)
- Keeping family traditions alive
- · Repetition
- · Your grandchildren will know you!
- · Sending gifts does not necessarily equal involvement
- Taking a class eliminates pressure for parents to give a crash-course on safety during the grandparent's visit



Congratulations! Your children have entrusted their child to you!

Now what?!

- Establish ground rules
- How will disagreements be handled?
- Will this be a paid position?
- Setting aside "grandparent time'
- Review safety education as baby progresses developmentally
- Grandparent vs. care provider

 «Safety is not a luxury, but a necessity









Infant caregivers have the knowledge, skills and self-efficacy to practice safe sleep for every sleep Albany Medical Center – Grandparent Class Instructor Outline

The Birth Place at Albany Med GRANDPARENT UPDATE

Class Outline

OUTLINE	OUTCOME		
O O TELL (E	CONTENT (5 minutes)	COLOUNE	
I. Introduction	I. Distribute class packets as participants enter classroom. Introduction of instructor and participants.	Participants will begin to feel more comfortable. Instructor can begin to assess knowledge and experience base of participants.	
II. Update of expectant couples childbirth preparation and hospital experience today. Contrast this to previous generation's experience.	(10 minutes) II. Introduction Goals of childbirth preparation and other prenatal classes. Partner participation. Family centered care philosophy. Mother baby nursing care. Visitation policies throughout hospital experience. Infant security.	Participants will become more familiar with changes in obstetrical experience over recent years. Participants will be able to verbalize one change in birthing experience.	
III. Changes in infant care.	(10 minutes) III. Mother Baby Care Cord blood Circumcision Hearing screening Immunizations Vitamin K and antibiotic ointment in eyes	 Participants become familiar with changes in infant care. 	
IV. Infant feeding: • Breastfeeding.	(15 minutes) IV. Review of basics of breastfeeding. • Advantages of human milk. • Frequency of feedings. • How to determine if breastfeeding is going well and baby is "getting enough". 4.1 Review basics of formula feeding.	Participants will be able to state one advantage of breastfeeding.	
Bottle-feeding.	Physician to recommend formula type. Formula and bottle preparation (differences from techniques used in the past). Positioning infant for feeding and burping. Refrigeration. Discarding unused formula. Paced bottle feeding	Participants will be able to state one fact regarding bottle-feeding.	
Introduction of solid foods.	4.2 Discussion of current recommendations of introducing solid foods and reasons for these recommendations (4-6 months of age). • Following pediatrician's recommendations.	 Participants will discuss introduction of solid foods. 	

2019







Infant caregivers have the knowledge, skills and self-efficacy to practice safe sleep for every sleep Albany Medical Center – Grandparent Class Instructor Outline

OUTLINE	CONTENT	OUTCOME
V. Sleeping positions for newborn infants.	(5 minutes) V. Introduce and demonstrate with baby dolls the current recommended sleeping positions for infants. • Discuss recent studies of sleep positions and relationship to SIDS. • Handout "Infant Sleep Positions and SIDS".	 Participants will understand reasons for changes in recommended sleeping positions. Participants can demonstrate positioning with baby dolls.
VI. Immunizations.	(5 minutes) VI. Importance of immunizations. Current recommended immunization schedule. Handout "Immunization Schedule "CDC – 2019". Handout "Hepatitis B". Handout "Tdap"	
VII. Infant safety.	(10 minutes) VII. Discussion of general infant safety issues: Never leave infant unattended. Supervision of children with infant. Car seats, baby furniture and equipment. Toy safety. Clothes (flame retardants, buttons etc.).	Participants will be able to identify two safety recommendations.
VIII. Soothing techniques.	(15 minutes) VIII. Discuss infant soothing and calming techniques. • Show Harvey Karp video on 5"s.	
IX. Infant care and working parents.	(15 minutes) IX. Discussion of infant care and parents returning to work. Differences in statistics of mothers returning to work after birth of an infant in last several decades. Special needs working parents have when both return to work. Group brainstorm ways they can offer support to working parents. Consents to pick up children at daycare and to authorize emergency medical care if baby-sitting.	Participants will be able to identify one need working parents may experience when returning to work
X. Role of grandparents in supporting new family.	X. Discussion of how grandparents see their role in supporting new family. Discussion of grandparents need to have clear thoughts/guidelines regarding how involved they will become and how they will know their limits. Communicating and discussing role with new parents.	
XI. Tour of The Birth Place.	(15 minutes) XI. Tour.	
XII. Summary.	(5 minutes) XII. Summary and class evaluation.	

2019







Infant caregivers have the knowledge, skills and self-efficacy to practice safe sleep for every sleep Albany Medical Center – Grandparent Class Objectives

The Birth Place at Albany Med

GRANDPARENT UPDATE Objectives

Objectives of the Program:

As a result of this class participants will:

- Have the opportunity to discuss current maternal and infant care practices during their hospital stay (from admission, through labor, childbirth, and during the post-partum period).
- Have the opportunity to review and update their information regarding infant feedings, infant care, immunizations and infant safety
- 3. Have the opportunity to discuss infant care and working parents.

Target Group:

Parents of expectant parents who desire to update their information regarding current hospital obstetrical and newborn care.

Materials Required:

- Healthy Newborn Appearance Procedures and Reflexes (photo flip chart by Childbirth Graphics)
 Growth and Development Chart AMC
- Harvey Karp video Show the 5 S's

Information packet for participants includes:

- Class outline (AMC) (2016)
- · Family Bibliography (AMC) (2016)
- Universal Hearing Screening Letter (AMC) (2015)
- Immunizations Birth to 6 Years Old (CDC) (2019)
- Hepatitis B Vaccine (CDC) (2018)
- Tdap Vaccine (CDC) (2015)
- Breastfeeding Mothers' Bill of Rights (NYS) (2010)
- Breastfeeding Information (AMC) 2016
- What Grandparents Can Do To Support a Breastfeeding Mother (ILCA) (2004)
- Car Seat Recommendations (NHTSA) (2014)
- Capital Region Child Safety Fitting Stations (2015)
- What Does a Safe Sleep Environment Look Like? (U.S. Department of Health and Human Services) (2018)
- Community Resource List (AMC) (2016)
- Tips for Grandparents of A Newborn (Healthychildren.org) (2015)
- Program Evaluation (AMC) (2016)
- Childbirth Options Brochure (AMC)
- Circumcision (AAP) (2013)
- Keeping Sleeping Babies Safer ((NYS Office of Children & Family Services) (2008)
- Shaken Baby Syndrome (DOH) (2015)
- Skin to Skin (AMC) (2018)
- Safe Babies NY (NYS Office of Children & Family) (2016)

Instructor:

An experienced RN or Childbirth Educator with experience in newborn care employed by the Department of Women and Children Nursing. Experience working with families on the Mother/Baby Unit is preferred.

Class Structure:

A two hour class will be offered 4 times per year. Each class consists of up to eight families. All families will pre-register for the program

Class Format:

The class consists of a combination of lecture and discussion. Group participation is a vital component of the program.





Infant caregivers have the knowledge, skills and self-efficacy to practice safe sleep for every sleep Catskill Regional Medical Center - Infant Safety Commitment Form

Please complete, sign, and return this survey before you leave the hospital. Your responses are confidential and will only be used to evaluate our program. If you prefer not to answer some of the questions to will not affect your or your baby's care. Prevent Shaken Baby Syndrome - Commitment Statement	GH'	VHS		Patient Label
Congratulations on the birth of your new baby! Since we share your commitment to keeping your baby safe, we ask that you watch two short videos — one on abusive head trauma prevention and the other on safe ideep. We also ask that youtake our brochure(s) home to read and share with other people who will carefor your baby. Please complete, sign, and return this survey before you leave the hospital. Your responses are confidential and will only be used to evaluate our program. If you prefer not to answer some of the question: twill not affect your or your baby's care. Baby's Birth Date: Prevent Shaken Baby Syndrome - Commitment Statement have watched the video(s) and I am aware of the dangers of shaking infants and young children and the symptoms of Shaken Baby Syndrome/Abusive Head Trauma. will use my best efforts to share this information with others. Signature: Date: Signature: Date: Mother/ Father/ Other: Mother/ Father/ Other: Date: Signature: Date: Signature: Date: Signature: Date: Signature: Date: Safe Sleep - Commitment Statement I have watched the video and reviewed the handouts on keeping my baby safe I am aware my baby should sleep (1) Alone on their (2) Back in a safe (3) Crib right from the start I will use my best efforts to share this information with others Signature: Date: Signature: Signature: Date: Signature: Date: Signature: Signature: Signatu	GREATER HOUSEN VALLET	I NEALIN STSIEM	L	
Prevent Shaken Baby Syndrome - Commitment Statement have watched the video(s) and I am aware of the dangers of shaking infants and young children and the symptoms of Shaken Baby Syndrome/Abusive Head Trauma. will use my best efforts to share this information with others. Signature: Date: Signature: Date: Wother/ Father/ Other: Mother/ Father/ Other: Video Waiver The hospital has requested that I watch the video on the dangers of shaking infants and young children, and the symptoms of Shaken Baby Syndrome/Abusive Head Trauma.	safe, we ask that you watch sleep. We also ask that you your baby. Please complete, sign, confidential and will only b	birth of your new ba h two short videos — o utake our brochure(s and return this surve be used to evaluate ou	by! Since we share your comone on abusive head trauma phone to read and share with	orevention and the other on safe nother people who will care for ital. Your responses are
have watched the video (s) and I am aware of the dangers of shaking Infants and young children and the symptoms of Shaken Baby Syndrome/Abusive Head Trauma. will use my best efforts to share this information with others. Signature: Date: Signature: Date: Mother/ Father/ Other: Wother/ Father/ Other: Wother/ Father/ Other: Wother/ Father/ Other: Video Waiver The hospital has requested that I watch the video on the dangers of shaking infants and young children, and the symptoms of Shaken Baby Syndrome/Abusive Head Trauma.	Hospital Name:		Baby's Birth	Date:
Video Waiver The hospital has requested that I watch the video on the dangers of shaking infants and young children, and he symptoms of Shaken Baby Syndrome/Abusive Head Trauma. I decline to watch this video. Signature: Date: Signature: Date: Date: Mother/ Father/ Other: Date: Mother/ Father/ Other: Date: Safe Sleep - Commitment Statement I have watched the video and reviewed the handouts on keeping my baby safe I am aware my baby should sleep (1) Alone on their (2) Back in a safe (3) Crib right from the start I will use my best efforts to share this information with others Signature: Date: Signature: Date: Signature: Date: Date: Date: Signature: Date:	have watched the video (s symptoms of Shaken Baby	i) and I am aware of th Syndrome/Abusive H	he dangers of shaking infants lead Trauma.	
Video Waiver The hospital has requested that I watch the video on the dangers of shaking infants and young children, and the symptoms of Shaken Baby Syndrome/Abusive Head Trauma. I decline to watch this video. Signature: Date: Signature: Date: Wother/ Father/ Other: Mother/ Father/ Other: Safe Sleep - Commitment Statement I have watched the video and reviewed the handouts on keeping my baby safe I am aware my baby should sleep (1) Alone on their (2) Back in a safe (3) Crib right from the start I will use my best efforts to share this information with others Signature: Date: Signature: Date: Mother/ Father/ Other: Mother/ Father/ Other: Date: I watched this video previously and have reviewed the handouts on keeping my baby safe I decline to watch this video I have reviewed the handouts on keeping my baby safe I decline to watch this video I have reviewed the handouts on keeping my baby safe Signature: Date:	Signature:	Date:	Signature:	Date:
he hospital has requested that I watch the video on the dangers of shaking infants and young children, and he symptoms of Shaken Baby Syndrome/Abusive Head Trauma. I decline to watch this video. Ignature: Date: Signature: Date: Safe Sleep - Commitment Statement I have watched the video and reviewed the handouts on keeping my baby safe I am aware my baby should sleep (1) Alone on their (2) Back in a safe (3) Crib right from the start I will use my best efforts to share this information with others Signature: Date: Signature: Date: Wother/ Father/ Other: Mother/ Father/ Other: Date: I watched this video previously and have reviewed the handouts on keeping my baby safe I decline to watch this video I have reviewed the handouts on keeping my baby safe I decline to watch this video I have reviewed the handouts on keeping my baby safe Date: Signature: Date: Date: Date: Date: Date: Date: Date: Date: Date:				
I have watched the video and reviewed the handouts on keeping my baby safe I am aware my baby should sleep (1) Alone on their (2) Back in a safe (3) Crib right from the start I will use my best efforts to share this information with others Signature: Date: Signature: Date: Mother/ Father/ Other: Mother/ Father/ Other: Video Waiver The hospital has requested that I watch the video on safe sleep practices: I watched this video previously and have reviewed the handouts on keeping my baby safe I decline to watch this video I have reviewed the handouts on keeping my baby safe Signature: Date: Signature: Date:	500 BO		Video Waiver	A.15 ex 40 Artificio 84
Wother/ Father/ Other:	The hospital has requested the symptoms of Shaken B Signature:	that I watch the vide aby Syndrome/Abusi Date:	Vide o Waiver so on the dangers of shaking i ve Head Trauma. <i>I deci</i> Signature:	nfants and young children, and ine to watch this video. Date:
Vide o Waiver The hospital has requested that I watch the video on safe sleep practices: I watched this video previously and have reviewed the handouts on keeping my baby safe I decline to watch this video I have reviewed the handouts on keeping my baby safe Signature: Date: Date:	The hospital has requested the symptoms of Shaken B Signature: Mother/ Father/ Other: I have watched the I am aware my bab	Safe Sleep video and reviewed to	Vide o Waiver so on the dangers of shaking is we Head Trauma. I deci Signature: Mother/ Father/ Other: - Commitment Statement the handouts on keeping my Alone on their (2) Back in a sa	nfants and young children, and ine to watch this video. Date: baby safe
The hospital has requested that I watch the video on safe sleep practices: I watched this video previously and have reviewed the handouts on keeping my baby safe I decline to watch this video I have reviewed the handouts on keeping my baby safe Signature: Date: Signature: Date:	he ho spital has requested he symptoms of Shaken B ignature: fother/ Father/ Other: I have watched the I am aware my bab I will use my best ef	Safe Sleep video and reviewed ty should sleep (1) / fforts to share this inf	Video Waiver on the dangers of shaking is we Head Trauma. I deci Signature: Mother/ Father/ Other: - Commitment Statement the handouts on keeping my Alone on their (2) Back in a said	nfants and young children, and ine to watch this video. Date: D
	The hospital has requested he symptoms of Shaken B Signature: Mother/ Father/ Other: I have watched the I am aware my babit of I will use my best ef	Date: Safe Sleep Video and reviewed to should sleep Date: Date: Date: Date: Date: Date: Date: Date: Date:	Vide o Waiver so on the dangers of shaking if we Head Trauma. I dect Signature: Mother/ Father/ Other: - Commitment Statement the handouts on keeping my Alone on their (2) Back in a sa ormation with others Signature:	nfants and young children, and ine to watch this video. Date: baby safe fe (3) Crib right from the start
Mother / Father / Other: Mother / Father / Other:	The hospital has requested the symptoms of Shaken B Signature: I have watched the I am aware my bab I will use my best ef Signature: Mother/ Father/ Other: The hospital has requested I watched this video	Safe Sleep video and reviewed by should sleep Date: Date: Other by should sleep Date: Date: Date: d that I watch the vide previously and have	Video Waiver on the dangers of shaking invertee Head Trauma. I decide the Mother / Father / Other: - Commitment Statement the handouts on keeping my Alone on their (2) Back in a sate formation with others Signature: Mother / Father / Other: Video Waiver ee on safe sleep practices: reviewed the handouts on keeping my Alone on safe sleep practices: reviewed the handouts on keeping my Alone on safe sleep practices: reviewed the handouts on keeping my Alone on safe sleep practices: reviewed the handouts on keeping my Alone on the safe sleep practices: reviewed the handouts on keeping my Alone on the safe sleep practices: reviewed the handouts on keeping my Alone on the safe sleep practices:	nfants and young children, and ine to watch this video. Date: Date: Date: Date: Date: Date: Date:
	The hospital has requested the symptoms of Shaken B Signature: I have watched the I am aware my bab' I will use my best ef Signature: Mother/Father/Other: The hospital has requested I watched this video I decline to watch the	Safe Sleep Safe Sleep video and reviewed to should sleep (1) of the stock share this information. Date: Date: Date: Date: d that I watch the vide previously and have new mis video I have rev	Vide o Waiver so on the dangers of shaking if we Head Trauma. I dect Signature: Mother/ Father/ Other: - Commitment Statement the handouts on keeping my Alone on their (2) Back in a saformation with others Signature: Mother/ Father/ Other: Vide o Waiver eo on safe sleep practices: reviewed the handouts on keepidewed the handouts on keepi	nfants and young children, and ine to watch this video. Date: Dabby safe fe (3) Crib right from the start Date: Date: Date:







Infant caregivers have the knowledge, skills and self-efficacy to practice safe sleep for every sleep Catskill Regional Medical Center - Safe Sleep Brochure





A member of the Greater Hudson Valley Health System

www.crmcny.org

New York State Child Abuse and Maltreatment To Report Child Abuse or Maltreatment in New York State Call: Reporting Center

800-342-3720

New York Parent Helpline Child Abuse Support and Prevent Child Abuse Resource Centers: 800-244 -5373

 Take your baby for a ride in a car or stroller. · Play soft music, sing or hum to your baby.

(Trained specialist available 9 a.m. to 10 p.m., voicemail available after hours)

Shaken Baby Syndrome National Center on 801-447-9360

Sit down, close your eyes and take deep

 Call a friend or family member to talk. Have someone come over to give you

sides up, close the door and walk away. · Put the baby in his or her crib with the

If nothing seems to work:

Do something to relax: take a bath or

shower, watch TV, listen to music.

anyone who cares for your baby. Let them knov that it is okay to ask for help, and that they Share the information in this brochure with should call you if they get frustrated



www.crmcny.org

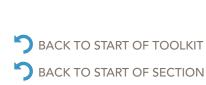
68 Harris Bushville Road Harris, NY 12742 845-794-3300

A member of the Greater Hudson Valley Health System

No baby has never died from crying it is better to let babies cry









· Give your baby a pacifier or let your baby

 Rock your baby. breastfeed.



Check to see if your baby is sick or has a fever

Feed your baby slowly and burp often.

Check to see if your baby is hungry, is too

To calm a crying baby:

hot or too cold or needs a diaper change.

Infant caregivers have the knowledge, skills and self-efficacy to practice safe sleep for every sleep Catskill Regional Medical Center - Safe Sleep Brochure

What is Shaken Baby Syndrome (SBS)?

vou cope. child, the brain and body are seriously When anyone shakes a baby or young

anybody who cares for your child.

Why does SBS happen?

What happens when a child is shaken?

When a baby or young child is violently shaken, the head rolls back and forth, causing his or her bleeding of the brain – even the eyes can bleed. It only takes a few seconds of shaking to cause brain to hit the skull. This causes swelling and

may get so upset that they lose control and shake

relationships can add to this frustration. Adults

Outside stresses like money, work or personal

feeding a baby or problems toilet training.

become frustrated by nonstop crying, difficulty care are not trying to hurt the child. They may

Most people who shake a baby in their

may be too hot or cold, want attention, be tired or normal! Crying is how babies communicate. They

It is important to understand that crying is

hungry or need a diaper change. If your baby is

crying, check all of these things first.

Shaking can result in:

- Permanent brain damage
- Seizures
- Paralysis



Caring for a baby is stressful!

sometimes. If you get upset, there are things you It is normal to feel frustrated and overwhelmed can do for yourself and the baby that can help

Anyone may shake a child, even a mother, father or babysitter. Make sure to share this important information on Shaken Baby Syndrome with

permanent damage to a child.

- Blindness
- Cerebral palsy
- Developmental disability · Death (1 in 4 die)

How can I prevent these injuries?

- Nevér, ever shake a child.
- Make sure that everyone who cares for your child knows not to shake him or her.
- - Learn what to do when your baby cries

of Shaken Baby Syndrome Signs and symptoms

- Baby is very stiff or like a rag doll Extreme irritability
- Not eating or poor appetite Seizures

Lethargy

- Feeding problems Dilated pupils
- Difficulty breathing · Vomiting
- Blood spots in eyes

If you think your child has been shaken, call 911 or bring your baby to the nearest emergency room immediately. Getting medical attention right away could save your child's life.

What can I do to make my baby stop crying?

All babies cry a lot during the first few months of life. Crying does not mean that your baby is being bad or that your baby is angry with you. Sometimes, babies just need to cry.





injured.



Infant caregivers have the knowledge, skills and self-efficacy to practice safe sleep for every sleep Catskill Regional Medical Center – Safe Sleep Brochure

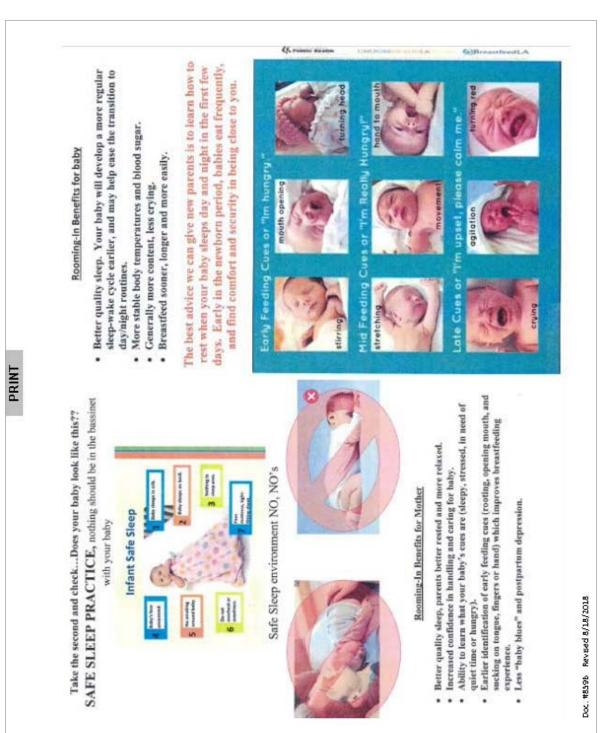








Infant caregivers have the knowledge, skills and self-efficacy to practice safe sleep for every sleep Crouse Hospital – Rooming in and Safe Sleep Patient Room Sign









Infant caregivers have the knowledge, skills and self-efficacy to practice safe sleep for every sleep Glens Falls Hospital – Family Newborn Safety Partnership Agreement

Parents and staff sign the safety agreement during the recovery period before the infant is left in room alone without nurse.

GLENS FALLS HOSPITAL

Patient Identification

Snuggery Family Newborn Safety Partnership Agreement

Congratulations from The Snuggery on the birth of your newborn!

Your baby's safety is a priority at all times in The Snuggery. Your baby's safety depends on hospital staff and parents working together to keep your newborn safe.

The Snuggery staff and parents promise to:

- Instruct all persons handling your baby to perform hand washing or sanitizing before handling your baby.
- Make sure the security tag is applied to your baby's ankle at all times.
- Match baby identification bands whenever the baby is separated from you.
- Never leave the baby unattended.
- Place the baby safely in the bassinet when sleeping or moving outside your room.
- Never handle the baby outside of the bassinet or in a chair without assistance when you are drowsy.
- * Never leave the baby in bed with you when you are drowsy or sleeping.
- Follow A- B-Cs of safe sleep practices for the baby at all times.


As a parent I recognize that leaving the Snuggery unit at any time during my hospital admission is not safe for me and therefore not in the best interest of my baby.

Parent Signature	Date:	Time:
Support Person	Date:	Time:
RN Signature	Date:	Time:





Infant caregivers have the knowledge, skills and self-efficacy to practice safe sleep for every sleep Montefiore Medical Center - Parent's Guide to Practicing Safe Sleep at Home (English)



PARENT GUIDE TO PRACTICING SAFE SLEEP AT HOME







Sudden Infant Death Syndrome (SIDS) and sleep related death are two common health worries for babies between 1 month and 1 year of age. Making sure your baby has a safe sleep space is one important way to protect your baby. Below are the "ABCs" of safe sleep.

A-ALONE

- Share your ROOM with your baby... not your BED
- Sharing a bed with your baby increases the chance of a baby dying by 40 times
- Adult beds and bedding are soft and are a suffocation (smothering) danger
- Keep the room a comfortable temperature (ideally between 70-77°F or 21-25°C)

B - On my BACK

- Lying on the back is the safest position to protect baby from aspiration (choking) episodes.
- The windpipe (airway) is in front of the esophagus (feeding tube). Gravity keeps milk away from baby's airway when a baby is on the back.
- Being on the side or on the belly makes it EASIER for milk to get into the windpipe.

C-Ina CRIB

- Your baby's crib should have a firm mattress covered by a tight-fitting sheet. No stuffed animals, loose or fluffy blankets, crib bumpers, toys, or other similar items should be in the crib.
- Extra items in the crib increases the chance baby can be smothered.
- Don't use infant positioners
- · You can swaddle a fussy baby.
- You can use a pacifier in a baby more than 1 month old to help baby fall asleep, but don't clip the pacifier to baby's clothes. Baby can be strangled by the cord or ribbon.





Infant caregivers have the knowledge, skills and self-efficacy to practice safe sleep for every sleep Montefiore Medical Center - Parent's Guide to Practicing Safe Sleep at Home (English)

HOW TO SWADDLE

Swaddling is a soothing technique used during the newborn stage to help babies calm and sleep. Swaddling should be stopped after 2 months of age, before baby starts to roll. Parents should know that swaddling may decrease a baby's arousal, making the baby sleep more soundly and making it harder for the baby to wake up.



HIP SWADDLING USING DIAMOND SHAPE TECHNIQUE

- Fold one corner of a square blanket down and place the baby with its head in the center above the folded corner.
- · Fold the right corner of the blanket over the baby between the left arm and under the left side.
- Then fold the left corner of the blanket over the baby and under the right side.
- Fold or twist the bottom of the blanket loosely and tuck it under one side of the baby.
- . Legs should be able to bend up and out.



HIP SWADDLING WHEN USING COMMERCIAL SWADDLING BLANKETS





Infant caregivers have the knowledge, skills and self-efficacy to practice safe sleep for every sleep Montefiore Medical Center - Parent's Guide to Practicing Safe Sleep at Home (Spanish)



Guía para Padres Practicar Formas seguras de dormir para el bebé en su casa.









Síndrome de Muerte Súbita Infantil (SIDS) y la muerte relacionada con el sueño son dos preocupaciones comunes de salud para los bebés de 1 mes a 1 año de edad. Asegurarse de que su bebé tiene un espacio seguro para dormir es una manera importante de proteger a su bebé. A continuación se presentan el "ABC" de sueño seguro.

A - ALONE (SOLO)

- Comparte su habitación con su bebé ... no su cama. Compartir la cama con su bebé aumenta la probabilidad de que un bebé muera por 40 veces.
- Las camas de adultos y ropa de cama son suaves y pueden causar una (sofocación) peligro de asfixia
- Mantenga la habitación una temperatura agradable (lo ideal es entre 70-77°F o 21-25°C)

B – On my BACK (En mi ESPALDA)

- Acostado sobre la espalda es la posición más segura para proteger al bebé de la aspiración (episodios de asfixia).
- La tráquea (vía aérea) se encuentra en frente del (tubo de alimentación) esófago. La gravedad mantiene la leche fuera de las vías respiratorias del bebé cuando un bebé está en la parte posterior.
- Estar en el lado o en el vientre hace que sea más fácil para la leche entrar en la tráquea.

C — In a CRIB (En una CUNA)

- La cuna del bebé debe tener un colchón firme cubierto por una sábana ajustada. Sin animales de peluche, mantas sueltas o esponjosas, protectores de cuna, juguetes u otros artículos similares deben estar en la cuna.
- Los elementos adicionales en la cuna del bebé aumenta la probabilidad que él bebe pueda sofocarse.
- · No utilice los posicionadores infantiles.
- · Se puede envolver a un bebé inquieto.
 - Se puede utilizar un chupete en un bebé más de 1 mes de edad para ayudar al bebé a dormirse, pero no sujetar el chupete a la ropa del bebé. El bebé puede ser estrangulado por el cordón o cinta.







Infant caregivers have the knowledge, skills and self-efficacy to practice safe sleep for every sleep Montefiore Medical Center - Safe Sleep Ticket

Weiler Safe Sleep Ticket





▼ REMIND your nurses and doctors that your baby sleeps flat on the back in an empty crib at all times. If your baby needs to be placed in the crib a special way, ask your doctor or nurse for more information.

At home:

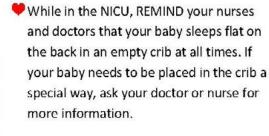
- **KEEP** the room at a temperature that is comfortable. Your baby should not need extra blankets to stay warm.
- NEVER bed share or sleep with your baby. Place your baby in a separate crib where he/she can sleep alone.

I Sleep Safest





Weiler Safe Sleep Ticket





- KEEP the room at a temperature that is comfortable. Your baby should not need extra blankets to stay warm.
- ▼ NEVER bed share or sleep with your baby. Place your baby in a separate crib where he/she can sleep alone.







Infant caregivers have the knowledge, skills and self-efficacy to practice safe sleep for every sleep Mt. Sinai Hospital – Safe Sleep Top Ten List





Safe Sleep Top Ten List

Safety

The National Institute of Child Health and Human Development makes the following recommendations to reduce the risk of Sudden Infant Death Syndrome (SIDS):

Safe sleep top 10 list:

- 1. Always place your baby on their back to sleep at all times for naps during the day and sleeping at night (even if you are watching him/her!)
- Place your baby on a firm sleep surface, such as on a safety-approved crib mattress, covered by a fitted sheet. Never place the baby to sleep on pillows, quilts, sheepskins, or other soft surfaces.
- Keep soft objects, toys, and loose bedding out of your baby's sleep area. Don't use pillows, blankets, quilts, and stuffed animals in baby's sleep area, and keep any other items away from the face.
- 4. Do not smoke around your baby or let others smoke around him/her either.
- 5. Keep your baby's bed close to, but separate from, where you and others sleep. The baby shouldn't sleep in a bed with adults or other children, but can sleep in the same room as you. If you bring the baby into bed with you to breastfeed, put him/her back in a separate sleep area, such as a bassinet, crib, cradle, or bedside co-sleeper (infant bed that attaches to an adult bed) when finished.
- Think about using a clean, dry pacifier when placing your baby down to sleep (because it has been shown to decrease the risk of SIDS), but don't force the baby to take it.
- 7. Do not let your baby get too hot during sleep. Dress the baby in light pajamas, and keep the room at a temperature that is comfortable for an adult.
- Avoid products like infant positioners and pillows that say they reduce the risk of SIDS.
 Most have not been tested for usefulness or safety.
- Do not use home monitors to reduce the risk of SIDS. If you have questions about using monitors for other medical reasons talk to your pediatrician.
- 10. Reduce the chance that flat areas will develop on your baby's head: give "tummy time" when the baby is awake and someone is watching closely; change how you place the baby in the crib from one week to the next to avoid the baby always looking in the same direction; and avoid too much time in car seats, carriers, and bouncers.





Infant caregivers have the knowledge, skills and self-efficacy to practice safe sleep for every sleep Orange Regional Medical Center - Infant Safety Commitment Form - English

OR ORANGE MC REGIONAL	
MEDICAL CENTER	Infant Safety Commitment Form
Congratulations on the birth of your ne	ew baby! Since we share your commitment to keeping your
	ort video on safe sleep. We also ask that you take our
prochure(s) home to read and share w	ith other people who will care for your baby.
이 아이들은 사람이 이번 사람이 되었다면 가장 이렇게 하는데 하는데 보다 되었다면 하다 하나 없는데 하다 하다.	survey before you leave the hospital. Your responses are valuate our program. If you prefer not to answer some of the r baby's care.
Hospital Name:	
Foday's Date:	Baby's Birth Date:
	Commitment Statement
I have watched the video and re	eviewed the handouts on keeping my baby safe
I am aware my baby should slee	р
(1) Alone on their (2) Back in a sa	afe (3) Crib right from the start
I will use my best efforts to shar	re this information with others
Signature: Date:	Signature: Date:
Nother/ Father/ Other:	Mother/ Father/ Other:
	Video Waiver
The hospital has requested that I watch	h the video on safe sleep practices
I decline to watch this video I	have reviewed the handouts on keeping my baby safe
Signature: Date:	Signature: Date:
Nother/ Father/ Other:	Mother/Father/ Other:





Infant caregivers have the knowledge, skills and self-efficacy to practice safe sleep for every sleep Orange Regional Medical Center - Infant Safety Commitment Form - Spanish

Etiqueta del paciente



Formulario de compromiso para la seguridad del bebé

¡Felicitaciones por el nacimiento de su nuevo bebé! Dado que compartimos su compromiso de mantener seguro a su bebé, le rogamos que vea un video breve sobre el sueño seguro. Le pedimos también que lleve nuestros folletos a su hogar para leerlos y compartirlos con las demás personas que cuidarán a su bebé.

Tenga a bien completar, firmar y enviar de vuelta esta encuesta antes de dejar el hospital. Sus respuestas son confidenciales y solo se utilizarán para evaluar nuestro programa. Si prefiere no responder alguna de las preguntas, eso <u>no</u> lo afectará a usted ni al cuidado de su bebé.

			-
Fecha de hoy:	Fech	na de nacimiento del bebé	:
	Declara	ción de compromiso	
He visto el vide	eo y he examinado los f	olletos sobre cómo mante	ener seguro a mi bebé
Soy consciente	e de que mi bebé debe	dormir	
(1) Acostado so	olo (2) B oca arriba en ur	na (3) Cuna segura desde	el primer día
Me esforzaré r	por compartir esta info	rmación con otras persona	as
Firma:	Fecha:	Firma:	Fecha:
Madre / Padre / Otro:		Madre / Padre / Otro:	
El hospital me solicitó	ó que viera el video sob r el video He exami		eguro mo mantener seguro a mi bebe
	E b		
Me negué a ver Firma: Madre / Padre / Otro:		Firma: Madre / Padre / Otro:	





Infant caregivers have the knowledge, skills and self-efficacy to practice safe sleep for every sleep Strong Memorial Hospital - Safe Sleep Initiative Parent Signature Form



Infant Safe Sleep Environment

General Information:

Sudden Infant Death Syndrome (SIDS) is the sudden death of an infant less than 12 months of age that cannot be explained after a thorough investigation is conducted, including an autopsy, investigation of the place of death and review of the clinical history. Sudden Unexpected Infant Death (SUID) is a term used to describe any sudden and unexpected death, regardless of whether or not it is caused by SIDS. SUIDs can be attributed to several preventable causes including suffocation, asphyxia, and entrapment.

In 1994, the American Academy of Pediatrics initiated the "Back to Sleep" campaign to promote supine sleep for the prevention of SIDS. In 1996, the campaign was updated to encourage supine sleep in premature as well as term infants. In 2011 the AAP expanded recommendations beyond "Back to Sleep" to include additional recommendations for a Safe Infant Sleeping Environment. In 2016 the AAP updated their recommendations for a safe infant sleeping environment.

Purpose:

It is essential for staff that cares for infants to promote safe sleep practices through implementation, role modeling and patient education. These guidelines outline the 2016 AAP safe infant sleep environment recommendations that should be implemented by all staff that provide care to infants.

AAP 2016 Safe Infant Sleeping Environment:

Unless medically contraindicated the following A-Level recommendations should be in place for all infants to promote a safe sleep environment.

- Place the infant in a supine position for sleep for all naps and at night. Once an infant can roll from prone
 to supine and supine to prone, the infant can be allowed to remain in their assumed position.
- 2. Use a firm sleep surface, such as a mattress in a safety-approved crib, covered by a secured or fitted sheet. Area should be free of hazards such as dangling cords (including balloons), electric wires, and window-covering because they might present a strangulation risk. (Infants should NOT sleep in swings that are in an upright position, infant seats or car seats as they might assume positions that can create risk of suffocation or airway obstruction).
- 3. Breastfeeding is recommended
- Room-sharing without bed-sharing. A separate but proximate sleeping environment is recommended. An
 infant should not share a bed, sleeper chair or chair with another adult or child while asleep. If an infant is

Infant Safe Sleep Environment. Retrieved 06/25/2019. Official copy at http://urmc-smh.policystat.com/policys5870379/. Copyright © 2019 University of Rochester - Strong Memorial Hospital

Page 1 of 5





Infant caregivers have the knowledge, skills and self-efficacy to practice safe sleep for every sleep Strong Memorial Hospital - Safe Sleep Initiative Parent Signature Form

found bed sharing with a sleeping adult, the infant will be returned to their crib, re-education will be provided to the caregiver and documented. Reeducation along with documentation will occur with repeated instances of bed sharing.

- Keep soft objects and loose bedding out of the crib, including bumper pads, pillows, blankets, quilts and stuffed toys.
- 6. Consider offering a pacifier at naptime and bedtime once breastfeeding is firmly established and after discussion with parent/caregiver. Pacifiers should be one piece construction with an easily grasped handle and a flange large enough to prevent mouth entry. Pacifiers that have the stuffed animals or attached strings can be dangerous.
- Avoid smoke exposure (including changing clothes prior to handling infant after being exposed to smoke) and use of alcohol or illicit drug use around infant.
- Avoid overheating. Infant should be dressed appropriately for the environment, with no more than one layer more than an adult would wear to be comfortable in that environment.. Infant sleep clothing that is designed to keep the infant warm without the possible hazard of head covering or entrapment can be used.
- 9. Infants should be immunized in accordance with AAP and CDC recommendations.
- 10. Home cardiopulmonary monitors should not be used as a strategy reduce the risk of SIDS.
- 11. Health care providers, staff in newborn nurseries and NICU's and child care providers should endorse and model the SIDS, risk-reduction recommendations from birth. Parents/caregivers of infants will be proved safe sleep education.
- 12. Media should follow safe sleep guidelines in messaging.
- If medical contraindications are present that prevents implementing AAP recommendations on pediatric general care units, a provider order should be requested.
- 14. Swaddling. AAP 2016 cautions that there is a high risk of death if a swaddled infant is placed in or rolls to the prone position. If swaddling used the AAP recommends the following:
 - · Infant should be placed supine.
 - Swaddling should be snug around the chest but allow room at hips and knees to avoid exacerbation
 of hip dysplasia.
 - · Once the infant attempts to roll, swaddling should be discontinued.

Healthy Newborn Guidelines:

- Mothers' are educated about safe sleep practices during their postpartum stay. Written safe sleep information is provided and mother is encouraged to view Safe Sleep video.
- Mother signs Safe Sleep Initiative (form SH 2110) prior to discharge, indicating commitment to safe sleep practices and acknowledging if she viewed safe sleep video during her postpartum stay.

NICU Specific Guidelines:

- Begin transitioning the infant to a supine sleep position by at least 32 weeks gestational age unless the infant's clinical status prevents them from lying supine (eg. medical condition/incision which prevents them from supine positioning, advanced respiratory support, etc).
- 2. The transition should include:

Infant Safe Sleep Environment. Retrieved 06/25/2019. Official copy at http://urmc-smh.policystat.com/policy/5870379/. Copyright © 2019 University of Rochester - Strong Memorial Hospital

Page 2 of 5





Infant caregivers have the knowledge, skills and self-efficacy to practice safe sleep for every sleep Strong Memorial Hospital - Safe Sleep Initiative Parent Signature Form

- Parent education
- · Supine sleep position for all sleep (daytime and nighttime)
- · Head of the bed flat
- Wearable blanket (eg. Halo Sleepsack) may be needed to help maintain infant in a normal temperature range.
- Often, preterm infants require additional layer to support thermoregulation as infants are weaning to an open crib. If additional blankets/layers are required, a blanket should be placed INSIDE the sleep sack on the torso/legs only with the infant's arms out and through the sleep sack. For example: At most, infants should only be dressed in the following:
 - · An onesie
 - · An outfit/ pajama
 - · One blanket with infant's arms bundled out
 - · One sleep sack with arms through armpit holes
- If patient continues to have temperatures below normal range, the infant should be placed in an isolette per the "Transfer of Preterm Infants from Incubator to Open Crib" policy.
- Rationale: NICU infants have the potential to be ready for discharge as early as 34 weeks corrected gestational age. By initiating the supine sleeping position at 32 weeks this allows for a period of adaptation, evaluation as well as the opportunity to educate parents and caregivers. The AAP recommends placing infants supine as soon as medically stable.¹
- If a medical contraindication exists for not placing an infant in the supine position for sleep, a provider order is needed.
- 4. If after 32 weeks corrected gestational age the infant needs to maintain an elevated head of bed, a provider order is required. Ongoing evaluation by the team during rounds should continue until such time as the infant meets criteria.
- Infants who are diagnosed with gastro esophageal reflux disease (GERD) should be evaluated on a case by case basis for keeping the head of the bed elevated and should only have an order to do so if it is felt the risk of complications from GERD is greater than the risk from SIDS.
- 6. Parents and caregivers should be educated about safe sleep practices during their NICU stay. Discussion should start prior to 32 week gestation. Provide parents with Safe Sleep information and offer them opportunity to view safe sleep video. Educational materials are available in English or Spanish. Parents should be encouraged to share safe sleep practices with family members or caregivers of their infant.
- 7. For infants who are weaning from the incubator please follow the guidelines for bundling or Halo Sleeper use. Halo Sleepers are available in either premature or newborn size. If the infant must be bundled with a blanket, bundling should be done with one blanket and the top blanket between the nipples and shoulders tucked under the mattress with their feet at the bottom of the bed.

Rationale: Loose bedding should not be used in the infant's sleeping environment.

Infants in incubators should be weaned from all developmental positioning products **PRIOR** to being placed in an open crib unless there is a medical indication. If there is a medical indication for the use of a position aide, a provider order is required.

Infant Safe Sleep Environment. Retrieved 06/25/2019. Official copy at http://urmc-smh.policystat.com/policy/5870379/. Copyright © 2019 University of Rochester - Strong Memorial Hospital

Page 3 of 5





Infant caregivers have the knowledge, skills and self-efficacy to practice safe sleep for every sleep Strong Memorial Hospital - Safe Sleep Initiative Parent Signature Form

Documentation:

- · Need for order (provider or nursing driven) for positioning outside of these guidelines
- · Rationale for alternate positioning must be documented
 - Notes from OT or providers
- · Education for parents must be documented (written material, video prescribed/viewed)
- · Parental non-compliance must be documented via EMR.

References:

- American Academy of Pediatrics. (2011) SIDS and Other Sleep-Related Infant Deaths: Expansion of Recommendations for a Safe Infant Sleeping Environment. Task Force on Sudden Infant Death Syndrome. Pediatrics 28(5). 1030-1040
- American Academy of Pediatrics. (2016) SIDS and Other Sleep-Related Infant Deaths: Updated 2016 Recommendations for a Safe Infant Sleeping Environment. Task Force on Sudden Infant Death Syndrome. Pediatrics 138 (5)
- Kuhlmann, S., Athlers-Schmidt, C.R, Lukasiewicz, G., & Macasiray-Truong, T.M (2016). Interventions to Improve Safe Sleep Among Hospitalized Infants at Eight Children's Hospitals. Hospital Pediatrics 6 (2). 88-94.
 - McMullen, S.L. (2013). Transitioning Premature Infants Supine: State of the Science. MCN. 38(12) p.8-12
- Vandenplas, Y; Rudolph, C.D; Di Lorenzo, C; Hassal, E.; Liptak, G; Mazur, L.; Sondheimer, J.; Staiano, A.; Thomson, M.; Veereman-Wauters, G.; Wenzl, T.G. (2009). Pediatric Gastroesophageal Reflux Clinical Practice Guidelines: Joint Recommendations of the North American Society for Pediatric Gastroenterology, Hepatology, and Nutrition (NASPGHAN) and the European Society for Pediatric Gastroenterology, Hepatology, and Nutrition (ESOGHAN). Journal of Pediatric Gastroenterology and Nutrition. 49, 498-547.
- Healthy People 2020. https://www.healthychildren.org

Parent Education Materials

- Safe Sleep Video
- · Safe Sleep Brochure

Statement

Guidelines are intended to be flexible. They serve as reference points or recommendations, not rigid criteria. Guidelines should be followed in most cases, but there is an understanding that, depending on the patient, the setting, the circumstances, or other factors, guidelines can and should be tailored to fit individual needs.

Attachments:

No Attachments

Approval Signatures

Approver	Date
Ann Ottman: Assistant Quality Officer	3/22/2019
Ann Ottman: Assistant Quality Officer	3/12/2019

Infant Safe Sleep Environment. Retrieved 06/25/2019. Official copy at http://urme-smh.policystat.com/policy/5870379/. Copyright © 2019 University of Rochester - Strong Memorial Hospital

Page 4 of 5







Infant caregivers have the knowledge, skills and self-efficacy to practice safe sleep for every sleep Strong Memorial Hospital - Safe Sleep Initiative Parent Signature Form

Approver	Date
Tracy June	3/4/2019
Matthew Allen	3/4/2019
Ann Ottman: Assistant Quality Officer	3/4/2019
Applicability	
University of Rochester - Strong Memoria	l Hospital



 $In fant Safe Sleep \ Environment. \ Retrieved \ 06/25/2019. \ Official \ copy \ at \ http://urmc-smh.policystat.com/policy/5870379/. \ Copyright \ @ \ 2019 \ University \ of \ Rochester - Strong \ Memorial \ Hospital$

Page 5 of 5





Infant caregivers have the knowledge, skills and self-efficacy to practice safe sleep for every sleep United Memorial Medical Center - Infant Safety Guidelines

ROCHESTER Infant Safety Guidelines

The nursing staff at United Memorial Medical Center want to encourage you to be with your baby as much as possible throughout your stay. We practice 24 hour rooming in to help you and your baby get used to each other's sleep cycles and feeding cues, however the baby may go to the nursery at any time if you feel the need.

Some guidelines we would like you to follow during your stay include:

- Recognize the pink hospital badge worn by the nurses that identifies them as maternity staff and know who your nurse is on each shift.
- Realize that once you are admitted to the hospital you will not be allowed to leave the floor for any reason until discharge.
- 3. Your baby will be wearing numbered ID bands on his/her ankles before leaving the delivery room. The band numbers will correspond with bands that you and the father (or your support person) will also have on. Any time the baby is taken to the nursery or leaves your room for any reason, upon returning the numbered ID bands should be checked to ensure that the numbers match. If any of the bands are missing, fall off or appear too snug please let your nurse know.
- 4. The baby cannot be left alone in the room or left with other un-banded visitors, one of the parents (or the support person) with the ID band needs to be with baby at all times for safety reasons.
- Restrict visitors to your closest family and friends over the age of 14 (siblings of the baby that do not display signs or symptoms of illness regardless of age <u>are</u> allowed).
- 6. Practice good hand hygiene by washing your hands or using hand sanitizer foam before handling the baby, encourage the father and other visitors to do the same.
- The baby must be placed on his/her back in the open crib, alone, without any soft items (stuffed toys, pillows, loose bedding etc.) whenever you are napping, sleeping or using the bathroom.
- 8. The baby should never be put to sleep or left alone on an adult bed, sofa/couch, chair, recliner, pillows or any other soft surfaces. Infants sleep Alone on his/her Back in a Crib.
- 9. Sleeping with the baby or "co-sleeping" is not permitted in the hospital, as it can be dangerous.
- When the baby is in the room with you, keep the open crib beside your bed and away from the door.
- Ensure safe transport of your infant at all times via the open crib whenever he/she leaves your room, the baby should never be carried in your arms in the hallway.
- 12. UMMC promotes and encourages breastfeeding as the optimal way to feed a baby. As such every mother will be provided an educational pamphlet that will outline the benefits of breastfeeding for both mother and baby as well as the risks of formula feeding and supplementation.

By signing below I confirm that a nurse has reviewed the above information with me, I have been provided the described educational material, been given the chance to ask questions and agree to abide by these guidelines.

Mother's Signa	ture:	Time:	Date:	
Registered Nur	se Signature:	Time:	Date:	_
96232	White – Chart	Yellow – Mother	09/2018	





Infant caregivers have the knowledge, skills and self-efficacy to practice safe sleep for every sleep Westchester Medical Center - Safe Sleep Bedside Ticket (English and Spanish)









From the Hospitals

GOOD SAMARITAN HOSPITAL OF SUFFERN



Lessons Learned:

Know your patient population and how they learn best. We learned from community-based partners that the Hasidic culture utilizes extended family to care for newborn infants so the mothers may rest. So we extended our safe sleep education to grandmothers as well as the mothers. We also learned that many of our patients do not watch DVDs or television. In the hospital our patients preferred to be taught 1:1 by their nurse rather than watch the safe sleep DVD.

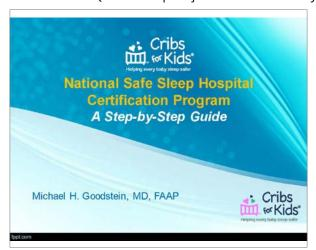
To read more about Good Samaritan Hospital of Suffern, see **Section 10.**



Hospital policies support/facilitate safe sleep practices

Goodstein M. National Cribs for Kids® Safe Sleep Hospital Certification Program

Webinar. NYSPQC Safe Sleep Project Webinar. February 2016. Intended audience: Hospitals.



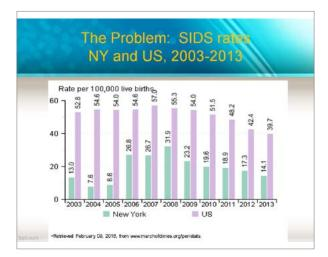


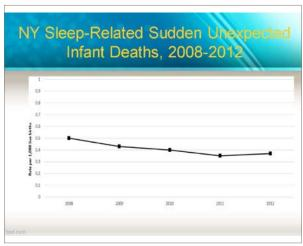
Objectives

- Provide education on developing a hospital-based safe sleep program
- II. Provide a step-by-step review of the National Hospital Certification Program

Objectives

- Provide education on developing a hospital-based safe sleep program
- II. Provide a step-by-step review of the National Hospital Certification Program









Hospital policies support/facilitate safe sleep practices

Goodstein M. National Cribs for Kids® Safe Sleep Hospital Certification Program

Webinar. NYSPQC Safe Sleep Project Webinar. February 2016. Intended audience: Hospitals.

The Problem

- · 3,500 SUID per year
- Lack of consistent messaging
 - -- Verbal
 - - Visual
- · Where do you even begin?
 - -- Inertia
 - -- Helplessness
 - - Disbelief

Not Following the Evidence

- · IOM study: How long for HCP's to incorporate new EBM into practice?
- 2006: 52% routinely provide discharge instructions that promote supine sleep at home
- 2015: 53% strongly agreed recommendations make a difference in preventing SIDS
- · 20% strongly agreed that parents would model nurses' behaviors at home. Aris: Adv Neonatal Care. 2006 Oct;6(5):281-94

Transtheoretical or Stages of Change Model

- · New knowledge/innovations pass through predictable stages:
 - Knowledge
 - Persuasion
 - Decision
 - Implementation
 - Confirmation



Diffusion of Innovation Theory

- · Key players:
 - Opinion leaders
 - Change agents
 - Change aids

Diffusion of Innovation Theory

- People respond differently to change:
 - -Innovators
 - -Early adopters
 - -Early majority
 - -Late majority
 - -Laggards

Patient Safety Issue

- · Premise: Do no harm
- Harm in the hospital:
 - Hospital Associated Infections
 - · CLABSI, UTI's
 - "Never events" (wrong site surgery, retained foreign bodies)
 - Falls and fall-related injuries
 - Readmissions

Department of Health

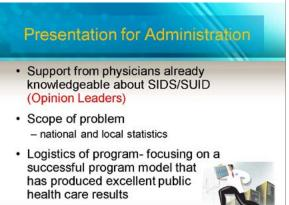


Hospital policies support/facilitate safe sleep practices

Goodstein M. National Cribs for Kids® Safe Sleep Hospital Certification Program

Webinar. NYSPQC Safe Sleep Project Webinar. February 2016. Intended audience: Hospitals.





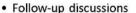
Staff Acceptance "Buy-In"

- Pediatric and NBN nurses with knowledge about SIDS make quick allies (change agents)
- Resistance to "another program" is easily overcome by:
 - Concept of a program to reduce local infant mortality
 - Use of Statistics
 - Use of Evidence-Based Medicine



Nursing Buy-In: Initial Discussions

- Nurse Managers (Change Agents)
- Discussions at staff organizational levels (Change Aids):
 - Multidisciplinary committees
 - Nursing counsels
 - Nurse leaders: support dissemination of program concept to general staff



· Cost-effectiveness

Timing is important!

Challenge Your Staff Why are our babies dying???

Staff Education

- Intensive education to develop expertise to talk to families
- Nurses are reluctant sleep safety advocates because:
 - Lack of formal training
 - Lack of time to review research
 - Disbelief that changing their behavior will make a difference
 - Discomfort with back to sleep (fear of aspiration)







Hospital policies support/facilitate safe sleep practices

Goodstein M. National Cribs for Kids® Safe Sleep Hospital Certification Program

Webinar. NYSPQC Safe Sleep Project Webinar. February 2016. Intended audience: Hospitals.

Healthcare Provider Education

- Develop an infant sleep safety policy for the hospital:
 - Set the standard of care at the institution
 - Sample policies in the Hospital Initiative Toolkit
 - Finalized through newborn and pediatric hospital committees



Hospital Nursing Education

- In-service lectures vs. computer-based training
- Lecture compliance may be difficult if not mandatory
- Computer-based easier to do, but teaching may be less effective
- · Provided CME credits

s21CM48 Mesoarch.com

Avoiding Potential Pitfalls

- · Fear of Aspiration
- · Claims made against the program:
 - Anti-bonding
 - Anti-breastfeeding





- · Safe sleep toolkit at nurses' stations
 - 0.00
 - Hospital safe sleep policy
 - Review of appropriate practices
 - Discussion points to review with families
- · Informational flip charts
- Computer-based review course with test as part of yearly competencies

Healthcare Provider Education In the Community

- Went into local physician offices to lecture during staff meetings
 - Pediatric and obstetrical
 - OB offices focused on prenatal educators
 - Provided posters and teaching materials
 - Discussed bad information in free magazines
- · Family Practice Grand Rounds
- · Emergency Department Education
- \/N\A
- · Red Cross Educators
- · Prenatal Class Educators



- Replicate Shaken Baby Program (now called abusive head trauma)
- 50% reduction in shaken baby injuries reported by Dr. Dias (Peds April 2005)
- · Program Components:
 - DVD presentation on infant sleep safety
 - Face to face review with nursing staff
 - Sign voluntary acknowledgement statement










Hospital policies support/facilitate safe sleep practices

Goodstein M. National Cribs for Kids® Safe Sleep Hospital Certification Program

Webinar. NYSPQC Safe Sleep Project Webinar. February 2016. Intended audience: Hospitals.





Infant Safe Sleep Program: Supplemental Components

- Place posters prominently in every labor, maternity, and pediatric room, offered to all OB, Peds, and FP offices
- Have wearable blankets available for purchase at discount at gift shop and lactation center
- · Display nursery at entrance to maternity
- Hospital phone service (on-hold message)

Voluntary Acknowledgement Statement

By signing this statement I agree that I have received this information and understand that:

"My baby should sleep on the back; sleeping on the side or tummy is dangerous."

"Sleeping with my baby increases the risk of my baby dying from suffocation or SIDS."



Voluntary Acknowledgement Statement

- An acknowledgement form only
- Focuses family on the importance of the information
- · Not for legal purposes
- Protects the hospital from potential legal action in event of a later SUID event at home







Hospital policies support/facilitate safe sleep practices

Goodstein M. National Cribs for Kids® Safe Sleep Hospital Certification Program

Webinar. NYSPQC Safe Sleep Project Webinar. February 2016. Intended audience: Hospitals.







Qualitative Study Results (n = 17)

- Overall 94% of sites were pleased with their progress on safe sleep:
 - 11/17 very well
 - 5/17 relatively successful, helped significantly, making progress, fairly well
 - 1 hospital failed to maintain the program

Achieving Cultural Change

- · "Nurses hold each other accountable"
- "Rarely find things in the crib"
- "Nurses come to report incidents of unsafe sleep"
- "We have convinced both nursing staff and the patients that this is an important topic."
- "The sustainability of this initiative is remarkable."

Five Themes to Successful Culture Change: Infant Sleep Safety

- LEADERSHIP
- EDUCATION
- PERSISTENCE
- PERSONALIZE
- INSTITUTIONALIZE

NEW YORK Department of Health



Hospital policies support/facilitate safe sleep practices

Goodstein M. National Cribs for Kids® Safe Sleep Hospital Certification Program

Webinar. NYSPQC Safe Sleep Project Webinar. February 2016. Intended audience: Hospitals.

Reasons for Success

- Leadership: people to promote and sustain the program; multidisciplinary
 - "the nurses know that physicians will back them in discussions around safe sleep"
- Education
 - "a lot of the educational support we received from the program promoted buy-in"
 - "what has made this program work is education, continued education of staff... and education of patients and community"

Reasons for Success

- Persistence
 - "It took patience and consistency to make the change happen"
 - · Takes more than one time education
 - · Maintenance of competency
 - · Changing personnel
- Personalize
 - "making SIDS a personal issue for us and convincing us of the need to get serious about patient education has been the key"

Reasons for Success

- · Institutionalize
 - Ownership/internalization
 - Standard of care
 - Expectations
 - Repercussions
- Moral Imperative
 - "the numbers speak for themselves"
 - "sharing with staff the number of babies that die per year... was alarming to people and they pay attention"

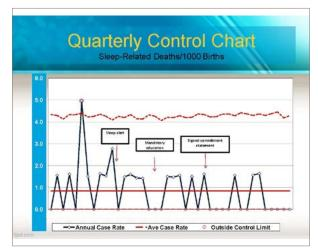
Roadblocks

- Nurses
 - Fear of choking
 - · Overcome with education and time
- Parents
 - Bed sharing and attachment parenting
 - Need for patient satisfaction
- · Cultural barriers
- · Time and commitment

Results of HCP Education

- Understanding of the AAP guidelines increased from 75% to 99% (p < 0.01)
- Agreement with all of the AAP guidelines increased from 88% to 94% (p = 0.049)
- Staff education on ISS increased from 47% to 99% (p < 0.01)
- Staff adequately trained about ISS increased from 43% to 99% (p < 0.01)











Hospital policies support/facilitate safe sleep practices

Goodstein M. National Cribs for Kids® Safe Sleep Hospital Certification Program

Webinar. NYSPQC Safe Sleep Project Webinar. February 2016. Intended audience: Hospitals.

ISS Study: Phase 1 Results

- · After education with the ISS program:
 - Intention to always sleep the baby supine increased from 82% to 97% (p < 0.01)
 - Intention to always place the baby in the crib or bassinet increased from 81% to 92% (p < 0.01)



Conclusions from Other Health Systems

- Hospital based safe sleep is a practical, cost-effective and reproducible model
- The program has positive impact on providers and families
- · Successful implementation requires:
 - Leadership (identify champions)
 - Education and reinforcement
 - Sweat equity (time and effort)
- Experience of each hospital may vary, but common process can be used
- · Long term cultural change is achievable

Coordinated Education Efforts Work!

- TN- 17% reduction in infant sleep-related deaths in 1 year
- SD- Over 4,300 Pack 'n Plays distributed. Infant mortality rate decreases from 8.6 (2012) to 6.5 (2013).
- S. Carolina Department of Health and Environmental Control (DHEC) 2013 data: 41% drop in accidental sleep-related deaths

Coordinated Education Efforts Work!

- · Baltimore B'more for Healthy Babies:
 - 2012 lowest infant mortality rate ever recorded
 - -decreased 28% to 9.7 per 1000.
 - Racial disparity decreased almost 40%.
 - Biggest contributor was decrease in number of sleep-related deaths.

The National Safe Sleep Hospital Certification Program: WHY?

- Systematic way to promote consistent messaging and modeling
- · Provide a road map for success
- Develop and maintain a culture of sleep safety
- · Monitor progress
- · Reward for achieving goals

The National Safe Sleep Hospital Certification Program

- Recognize hospitals with commitment to community leadership
 - Best practices
 - Education
- Flexibility to individualize to specific local needs
- 3 Levels = Step-wise goals
 - Achievable
 - Expand at your own pace

topt.com







Hospital policies support/facilitate safe sleep practices

Goodstein M. National Cribs for Kids® Safe Sleep Hospital Certification Program

Webinar. NYSPQC Safe Sleep Project Webinar. February 2016. Intended audience: Hospitals.

The National Safe Sleep Hospital Certification Program

- · All materials available on-line
 - No major costs to the hospital
- · Easy on-line access for documentation
- NO FEE FOR PARTICIPATION



Leadership Requirement

- Two people identified as responsible for the program (Opinion Leaders)
- At least one person listed must be:
 - Physician
 - Nurse manager
 - Nurse educator

Safe Sleep Hospital Bronze Certification Level

Requirements:

- Develop a safe sleep policy statement incorporating the AAP's Infant Safe Sleep guidelines.
- Train staff on safe sleep guidelines, your hospital's safe sleep policy, and the importance of modeling safe sleep for parents.
- Educate parents on the importance of safe sleep practices, and implement these practices in the hospital setting.



Safe Sleep Hospital Bronze Certification Level

- Policy
 - Should cover all hospital areas with infant care
 - Samples available at:
 - · Cribs for Kids»
 - · Central Ohio Hospital Council
 - Other
 - What about harm reduction messaging?

NEW YORK Department of Health



Safe Sleep Hospital Bronze Certification Level

- Staff Education
 - NICHD Curriculum for Nurses on SIDS Risk Reduction (CEU)
 - Cribs for Kids learning module
 - Maintenance of skills
- · Parent Education
 - DVD
 - Modeling
 - Not just handing out a brochure

pot.com



Hospital policies support/facilitate safe sleep practices

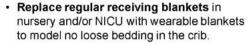
Goodstein M. National Cribs for Kids® Safe Sleep Hospital Certification Program

Webinar. NYSPQC Safe Sleep Project Webinar. February 2016. Intended audience: Hospitals.

Safe Sleep Leader Silver Certification Level

Requirements:

- Develop a safe sleep policy statement
- Train staff
- Educate parents



 Audit - Record your progress and report your successes to Cribs for Kids®

successes to Cribs for Kids

Safe Sleep Leader Silver Certification Level

- · Use of wearable blankets
 - Will not completely replace receiving blankets
 - Blankets needed in the delivery room
 - Transition after first bath
 - Any brand is allowable
 - NEW: alternative gift program
- · Appropriate swaddling is acceptable

toot.com

Safe Sleep Leader Silver Certification Level

- Audits
 - Numerous tools available
 - Cribs for Kids (thanks to UAMS)
 - Can be used as part of a PDSA cycle








Hospital policies support/facilitate safe sleep practices

Goodstein M. National Cribs for Kids® Safe Sleep Hospital Certification Program

Webinar. NYSPQC Safe Sleep Project Webinar. February 2016. Intended audience: Hospitals.















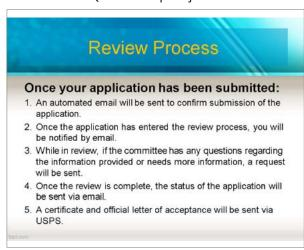




Hospital policies support/facilitate safe sleep practices

Goodstein M. National Cribs for Kids® Safe Sleep Hospital Certification Program

Webinar. NYSPQC Safe Sleep Project Webinar. February 2016. Intended audience: Hospitals.













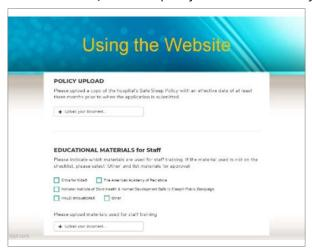


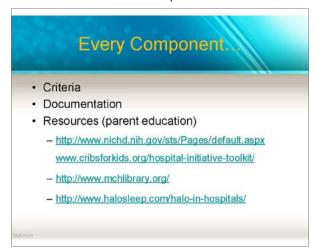


Hospital policies support/facilitate safe sleep practices

Goodstein M. National Cribs for Kids® Safe Sleep Hospital Certification Program

Webinar. NYSPQC Safe Sleep Project Webinar. February 2016. Intended audience: Hospitals.





• Cribs for Kids® provides a robust suite of comprehensive support materials and tools to aid you in implementing this certification program in your hospital, including: - sample policy statements; - training materials; - posters, door hangers, certificates, brochures; - a public relations kit, and more. - Visit www.cribsforkids.org/hospital-certification-toolkit/










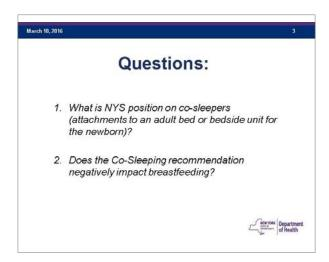
Hospital policies support/facilitate safe sleep practices

Heinrich P. First Do No Harm: Co-Sleeping.

NYSPQC Safe Sleep Project Coaching Call. March 2016. Intended audience: Hospitals.















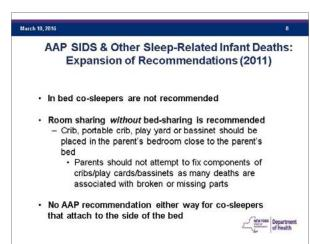


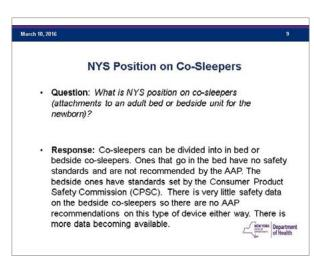
Hospital policies support/facilitate safe sleep practices


Heinrich P. First Do No Harm: Co-Sleeping.

NYSPQC Safe Sleep Project Coaching Call. March 2016. Intended audience: Hospitals.

















Hospital policies support/facilitate safe sleep practices

Heinrich P. First Do No Harm: Co-Sleeping.

NYSPQC Safe Sleep Project Coaching Call. March 2016. Intended audience: Hospitals.





The Study

March 10, 2016

March 10, 2016

- The Study of Attitudes and Factors Effecting Infant Care Practices was published online in Academic Pediatrics and conducted by researchers at Boston University, the University of Virginia and Yale University
- Reporting a nationally representative survey of more than 3,000 mothers and found that the majority (65.5 percent) reported room sharing without bed sharing, while 20.7 percent reported bed sharing. Thirty percent of women reported exclusively breastfeeding. Among these women, 58.2 percent roomshared and did not bed-share.
- The authors asked the women to complete questionnaires when the infant was between 2 and 6 months of age on advice they received from their infant's doctor, birth hospital nurses, their family members, and the news media. In addition to finding out whether or not these sources had provided advice on infant care, the questionnaires sought to determine whether the advice was consistent with the recommendations of practitioner groups

Lessons Learned

feared

March 10, 2016

Lessons Learned

- The authors also found that mothers were more likely to follow the recommendations for room sharing and exclusive breastfeeding if they had received advice to do so. The women were asked if they received advice from any of these sources: family, baby's doctors, nurses at the hospital where the baby was born, and the media. The greater the number of sources a mother had heard from the more likely she was to follow the recommendations.
- This survey shows that physicians have an opportunity to provide new mothers with much-needed advice on how to improve infant health and even save infant lives



Lessons Learned

- African American women, Hispanic women and first time mothers were more likely to receive advice from their physicians than were white women and mothers of two or more children
- "As a physician, these findings made me stop and really think about how we communicate important information to new parents," said the study's first author, Staci R. Elsenberg, M.D., a pediatrician at Boston Medical Center. "We may need to be clearer and more specific in telling new mothers about safe sleep recommendations. From a public health perspective, there is a real opportunity to engage families and the media to promote infant health."

March 10, 2016 17

Cultural Competence vs Cultural Humility

- Cultural competence is "best defined not as a discrete end point but as a commitment and active engagement in a lifelong process that individuals enter into on an ongoing basis with patients, communities, colleagues, and with themselves
- Cultural humility is the "ability to maintain an interpersonal stance that is other-oriented (or open to the other) in relation to aspects of cultural identity that are most important to the [person]."







Hospital policies support/facilitate safe sleep practices

Campbell D. Early Newborn Transition: SSC, Breastfeeding, Safe Sleep & Sudden

Unexpected Postnatal Collapse. November 2016. Intended audience: Hospitals.





New York State Perinatal Quality Collaborative (NYSPQC)

Safe Sleep Project
Coaching Call Webinar – November 2016

November 10, 2016







Hospital policies support/facilitate safe sleep practices **Campbell D.** Early Newborn Transition: SSC, Breastfeeding, Safe Sleep & Sudden Unexpected Postnatal Collapse. November 2016. Intended audience: Hospitals.

November 10, 2016 2

Early Newborn Transition: SSC, Breastfeeding, Safe Sleep & Sudden Unexpected Postnatal Collapse

Deborah Campbell, MD, FAAP Professor of Clinical Pediatrics Albert Einstein College of Medicine Chief, Division of Neonatology Children's Hospital at Montefiore







Hospital policies support/facilitate safe sleep practices **Campbell D.** Early Newborn Transition: SSC, Breastfeeding, Safe Sleep & Sudden Unexpected Postnatal Collapse. November 2016. Intended audience: Hospitals.

November 10, 2016 3

Poll Question

- Has your facility experienced any cases of Sudden Unexpected Postnatal Collapse?
 - Yes
 - No
 - Not sure







Hospital policies support/facilitate safe sleep practices **Campbell D.** Early Newborn Transition: SSC, Breastfeeding, Safe Sleep & Sudden Unexpected Postnatal Collapse. November 2016. Intended audience: Hospitals.

November 10, 2016

Sudden Unexpected Postnatal Collapse

- Rare, but potentially fatal event in otherwise healthy-appearing term newborns
- BAPM (2011): ≥ 35 w GA
 - Well at birth w/ normal 5-minute Apgar and deemed well enough for routine care
 - Collapses unexpectedly in a state of cardiorespiratory extremis such that resuscitation with intermittent positive-pressure ventilation is required
 - Collapses within the first 7 days of life
 - Either dies, goes on to require intensive care or develops encephalopathy







Hospital policies support/facilitate safe sleep practices

Campbell D. Early Newborn Transition: SSC, Breastfeeding, Safe Sleep & Sudden

Unexpected Postnatal Collapse. November 2016. Intended audience: Hospitals.

November 10, 2016

Sudden Unexpected Postnatal Collapse

- 2.6 to 133 cases per 100,000 newborns (Herlenius, Kuhn, 2013)
 - Potentially preventable SUPC etiologies
 - · Infection, cardiac, PPHN/respiratory, metabolic, anemia
- Pejovic & Herlenius (2013):
 - 1/3 SUPC events occurring in the first 2 hours of life
 - 1/3 occurring between 2 and 24 hours of life
 - 1/3 occurring between 1 and 7 days of life
 - 57% occur during SSC
- Becher (2012):
 - 73% events in the 1st 2 hours







Hospital policies support/facilitate safe sleep practices

Campbell D. Early Newborn Transition: SSC, Breastfeeding, Safe Sleep & Sudden

Unexpected Postnatal Collapse. November 2016. Intended audience: Hospitals.

November 10, 2016

SUPC Documented Risk Factors

Maternal	Environmental	Infant
Obesity	Bedsharing	Late preterm
Primiparity, lack education re: proper positioning, what's "normal" for NB	Head totally covered	Infant sleeping after feeding (decreased arousal response to airway obstruction)
Analgesia, sedation (narcotics, mag sulfate)	Side-lying BF position or unsupervised BF	Occluded position mouth and nose, neck bent
Postnatal fatigue (mother falls asleep)	Prone position during SSC or BF (up against breast)	Immature/decreased sympathetic responses to potentially asphyxiating position
	Maternal/parental distractions (phone, visitors, TV)	
	Mother unobserved	Ludington, NAINR 2014



Hospital policies support/facilitate safe sleep practices

Campbell D. Early Newborn Transition: SSC, Breastfeeding, Safe Sleep & Sudden Unexpected Postnatal Collapse. November 2016. Intended audience: Hospitals.

November 10, 2016

Safe Sleep and Skin-to-Skin Care in the Neonatal Period for Safe Positioning Healthy Term Newborns

Lori Feldman-Winter, MD, MPH, FAAP, Jay P. Goldsmith, MD, FAAP, COMMITTEE ON FETUS AND NEWBORN, TASK FORCE ON SUDDEN INFANT DEATH SYNDROME



Checklist

- 1. Mother or provider of SSC is in reclining position, not flat
- 2. Infant's back is covered and hair is dry
- 3. Infant is well-flexed on provider's chest
- Infant's shoulders are flat against 4. provider's chest
- Infant is chest-to-chest with provider, 5. not over a breast
- Infant's head is turned to one side 6.
- 7. Infant's face can be seen
- Infant's nose and mouth are visible and uncovered
- 9. Infant's neck is straight, not bent



Pediatrics 2016; 138(3):e20161889





Hospital policies support/facilitate safe sleep practices

Campbell D. Early Newborn Transition: SSC, Breastfeeding, Safe Sleep & Sudden Unexpected Postnatal Collapse. November 2016. Intended audience: Hospitals.

November 1	0, 2010						8
Criteria Birth time	Date Time	_ Date _ Time	Date Time	Date Time	Date Time	Date Time	
Respirations		+	+			_	
Easy	+	+					
Grunting/Flaring							
Retractions							
Tachypneic							Respiratory,
Activity							r (Copilatory,
Sleep	1		1				A (* *)
Quiet Alert							Activity,
Active alert							, totivity,
Crying							Daufinalan
Breastfeeding							Perfusion, and
Non-responsive							
Perfusion							Docition (DADD
Pink							Position (RAPP
Acrocyanosis							7/27
Pale							tool (Ludington-Hoe,
Dusky							(Ludington-Hoe,
Position/Tone							
Head turned to one side							Morgan, 2014)
Neck straight							
Nares/mouth visible							
Well flexed							
Some flexion				1			
Limp/flaccid							
No recoil							
RN Action*							
Continue SSC							
Stop SSC; to Radiant Warmer							NEW YORK STATE OF Health
Time KC ends							of Health
Duration of SSC	RN	RN	RN	RN	RN	RN	P





Hospital policies support/facilitate safe sleep practices

Campbell D. Early Newborn Transition: SSC, Breastfeeding, Safe Sleep & Sudden Unexpected Postnatal Collapse. November 2016. Intended audience: Hospitals.

November 10, 2016

Birth Kangaroo Care Competency Checklist

Step	Action	Complet		
Step 1 Prior to birth	Inform parents and discuss the process of Birth Kangaroo Care	0		
Step 2	a. Lift the mother's gown so her abdomen is exposed, or if gown is on backwards, open the gown			
Just prior to the birth	b. Place a warm blanket over her abdomen			
Step 3 Immediately after birth	 Place the nude infant supine on the blanket on the mother's abdomen so that the infant's head is at or above the mother's umbilicus or the infant can be placed transfer across the mother's lower abdomen 	0		
	b. Place mom semi-upright (about 30-40 degrees inclined)			
Step 4	a. Bulb suction the mouth and nose only as necessary for mucus			
Within the first minute of life the following events should occur	 b. Thoroughly dry the baby's head and body with the warm blanket that is on the mother's abdomen 			
ereno situato occur	 Remove the wet blanket and dry the mother's abdomen. (If her abdomen is wet it will interfere with temperature regulation) 	0		
	d. Place a head cap and blanket on the infant			
	 You may give blow-by FiO2 to the infant with mother's face mask, just as you would on the radiant warmer, if needed during this time 			
	f. Assign the 1-minute APGAR score			
Step 5 During the next 2-5	Once cord is cut. Lift infant up and remove wet blanket that infant was lying on and dry mother's abdomen with it	0		
minutes the following events should occur	b. Turn infant prone and place on mother's abdomen or between breasts			
easing burning occur	c. Assess the infant while he'she is on the mother's abdomen			
	d. Assign the 5 minute APGAR score			
	 e. Place a diaper on the infant and cover the infant's back with a receiving blanket folded into fourths 	8		
	Be sure that the infant's shoulders are flat and not constricted throughout skin-to-skin contact with the parent	0		
Step 6 Leave infant alone	DO NOTHING! Allow time for the infant to spontaneously crawl towards the breasts (takes 20-50 minutes)			
SCORE HINGH GISTIE	 Explain to the mother that the infant should remain on her abdomen for the first 60-90 minutes of life 	0		
	 C. Observe infant's progress toward breast (the 9 instinctual stages) and comment to mother on how clever is her baby 	. 0		
Step 7 Observe the following behaviors ALLOW SELF-	a. Infant's hand caresses breast, mouthing action begins	- 6		
	 Comment to mother that these actions are signs of breastleeding readiness, infant's natural instincts, and infant's intuition. They are pre-feeding behaviors 	0		
LATCH (RN is to state these observations)	 The infant will crawl to approach the breast. Again inform mom that this is exactly what should occur 			
	d. Infant will spontaneously lunge at breast and attempt to latch onto nipple. It may take 2 or 3 attempts before a successful latch is obtained. DO NOT HELPII A spontaneous latch provides a secure, leak-free, and pain-free latch!	0		
	 Listen for air leaks and watch cheek rise and fall with swallows and confirm swallowing movements in neck 			
Step 8 Check for safe position	a. Nose (and mouth if not sucking) uncovered by breast tissue			
of infant's head	b. Face of infant is visible	0		
	c. Neck is straight, not bent forward nor backward			

Step	Action	Complete		
Step 9 Tell mother to closely	a. Color of baby's face is pink, not pale, gray, blue			
watch infant so infant does not accidentally suffocate against mother's skin by checking these	b. Nose and mouth are uncovered so baby can breathe	0		
	c. Head is turned to one side or another, not facing toward maternal tissue	0		
	d. Infant's arms and legs are bent and with tone, NOT LIMP			
	e. Looking for rise and fall of upper back or shoulder with each breath (checking for breathing)	0		
	If mother is sleepy, tell her to have someone watch them both, especially baby, while she sleeps in skin-to-skin contact or PUT THE INFANT ON BACK in OWN COT			
Step 10	Change infant to other nipple after 20 minutes of sucking			
Step 11	Provide continuous, uninterrupted skin-to-skin contact until the first feeding is complete or through 60-90 minutes post birth, whichever is longer, even if the inflant does not go to breast and even if the inflant is not going to be breast-fied	0		
Step 12	Turn the infant supine at end of feeding and/or skin-to-skin contact period	0		
Step 13 Proceed with the following while infant is on mother	a. Eye prophylaxis	0		
	b. Vitamin K injection (ideally given while in KC)	- 0		
	c. Length measurement	0		
	d. Identification banding			
Step 14	a. Weight			
Proceed with the following where	b. Other measurements (i.e. oxygen saturation to rule out congenital heart defect)	- 0		
possible.	 Other routine care in the setting of choice (i.e. the L6D suite or mother's postpartum room or norsery) 	0		
Step 15	Return infant to mom for continuous skin-to-skin while transferring to postpartum care	10		

Assessing the Infant's Tolerance to Birth KC

The infant is pink (perhaps has mild acrocyanosis), NOT PALE, GRAY, BLUE
 The respiratory effort is easy, no audible grunting or visible intercostal retractions.
 The infant is alert, demonstrating feeding cues or the nine stages of instinctial behavior, or sleeping IN SAFE POSITION on the mother's abdomentchest.
 Well-flexed posture with good tone, NOT LIMP NOR FLACCIO.

Documenting the Birth KC Session 1. Length of Birth KC session including starting and

- Leegin of eirfn K., sesson including starting and ending time
 Did the baby feed during KC? If yes, write type and length/amount of feed.
 Infant's loterance of KC.
 Chart infant temperature at end of KC.
 Chart metant loterance and comments during KC.
 Chart metant loterance and comments during KC.
 Chart "Step 4 of Baby Friendly completed"

Tube Top for Post-partum Kangaroo Care

- Before the KC session begins, instruct the mother to wear the tube top with nothing underneath. Over the tube top she may wear a blouse or robe that opens in the front.

 Lower the tube top and properly place the baby in Kangaroo Position (*), between the breasts, and well flexed in *sniffin
- position."

 Uit the tube top up covering the baby up to the ear providing full support to the body, neck, and head.

 Make sure the size of the tube top is appropriate: tight enough to provide the baby with full body support and containment, and loose enough to facilitate breathing.

 Mother may get up and walk around while providing KC as the tube top will hold the baby in place.

 The providing the place and the place and area fixed and head in a lateral protein on the nother; streat, is allow maximum exposure of the body are







Hospital policies support/facilitate safe sleep practices

Campbell D. Early Newborn Transition: SSC, Breastfeeding, Safe Sleep & Sudden Unexpected Postnatal Collapse. November 2016. Intended audience: Hospitals.

November 10, 2016 10

Checklist for Newborn Infants in the First 2 Hours of Life, Particularly during Skin-to-Skin Contact

Family NameName					
Date of Birth:	Time after Birth				
Parameters to be Assessed or Events to be Registered	10 min ^a	30 min	60 min	90 min	120 min
 Infant positioned with visible and unobstructed mouth and nose (Yes/No) 					
Pink color (skin and/or mucous membranes) (Yes/No)					
 Normal breathing (no retractions or grunting or flaring of the nares) (Yes/No) 					
 Normal respiratory rate: 30-60 breaths/min (Yes/No) 					
 Normal SpO₂: > 90% (if deemed necessary) (Yes/No) 					
 Subaxillary temperature at 60 and 120 minutes after birth (Normal range: 36.5°C-37.5°C) 					
 Mother never left alone with her infant (Yes/No) 					
First breastfeeding attempt (time)					
Comments					

Davanzo, et al., JHL 2015





Hospital policies support/facilitate safe sleep practices

Campbell D. Early Newborn Transition: SSC, Breastfeeding, Safe Sleep & Sudden Unexpected Postnatal Collapse. November 2016. Intended audience: Hospitals.

November 10, 2016

11

Advice to Health Care Professionals: First 2 Hours of Life

- · Do not leave mothers unattended, especially if primigravidas.
- Ensure (and verify) appropriate infant position during skin-to-skin contact (SSC), with nose and mouth uncovered and well visible.
 The prone position should be accepted if the infant is chest-to-chest (not over a breast, between breasts, or over the abdomen), with the head turned to I side, the neck straight, and mouth and nose uncovered.
- Prone position of the newborn should be accepted only during supervised SSC.
- Avoid SSC when mothers have been given analgesics and/or appear tired unless staff can provide continuous monitoring of the mother-newborn dyad.
- First breastfeeding attempt should be supervised.

Advice to Health Care Professionals: After the First 2 Hours of Life

- Bed sharing should be discouraged, if the mother is sleepy/sleeping and the mother-newborn dyad is unattended.
- Babies found bed sharing with a sleepy/sleeping mother should be placed in their cots.
- Side and prone position of the newborn should be discouraged.
- Prone position of the newborn should be accepted only during supervised SSC.
- Recurrent checks of the mother and the infant are required and, if needed, position of the infant should be corrected.

Advice to Mothers

- Supine position is recommended when the infant is sleeping in the bassinet or the crib/cot.
- Avoid placing infants in prone/side position.

Prone position is accepted only during SSC and if the mother is not sleepy/sleeping.

During SSC, nose and mouth should be visible and uncovered at all times: the head should be turned to I side; neck should be straight and not bent; the infant should be chest-to-chest and not over a breast, between breasts, or over the abdomen.

Avoid distraction, particularly the use of electronic devices such as smart phones, during SSC and breastfeeds If mother feels tired and/or sleepy, the infant should be placed in his or her crib.

Ask for supervision for first and subsequent breastfeeding attempts.

Davanzo, et al., JHL 2015







Hospital policies support/facilitate safe sleep practices **Campbell D.** Early Newborn Transition: SSC, Breastfeeding, Safe Sleep & Sudden Unexpected Postnatal Collapse. November 2016. Intended audience: Hospitals.

November 10, 2016 12

Improving Rooming-In Safety

- Patient safety contract
- Monitor mothers according to their risk assessment
- Use fall risk assessment tools
- Implement maternal egress (ambulation stability) testing

- Review motherinfant equipment
- Publicize information about how to prevent newborn falls
- Use risk assessment tools to avoid hazards of SSC and rooming-in practices







Hospital policies support/facilitate safe sleep practices

Campbell D. Early Newborn Transition: SSC, Breastfeeding, Safe Sleep & Sudden

Unexpected Postnatal Collapse. November 2016. Intended audience: Hospitals.

November 10, 2016 13

Components of Safe Positioning

- Mother-infant dyad is monitored continuously by staff in the delivery environment and regularly on the postpartum unit
- When mother wants to sleep, infant is placed in bassinet or with another support person who is awake and alert

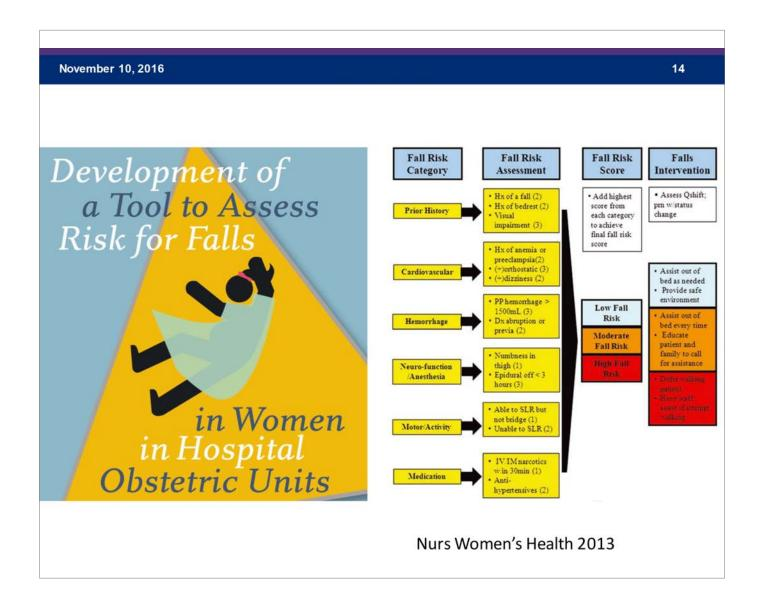






Hospital policies support/facilitate safe sleep practices

Campbell D. Early Newborn Transition: SSC, Breastfeeding, Safe Sleep & Sudden Unexpected Postnatal Collapse. November 2016. Intended audience: Hospitals.







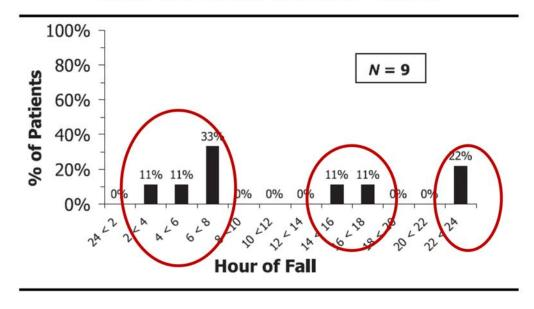
Hospital policies support/facilitate safe sleep practices

Campbell D. Early Newborn Transition: SSC, Breastfeeding, Safe Sleep & Sudden Unexpected Postnatal Collapse. November 2016. Intended audience: Hospitals.

November 10, 2016 15

Newborns experience in-hospital falls at a rate of approximately 1.6–4.14/10,000 live births, resulting in an estimated 600–1,600 falls per year in the United States (TJC, 2010, Sentinel Event Alert)

Time of Fall for the Nine Cases

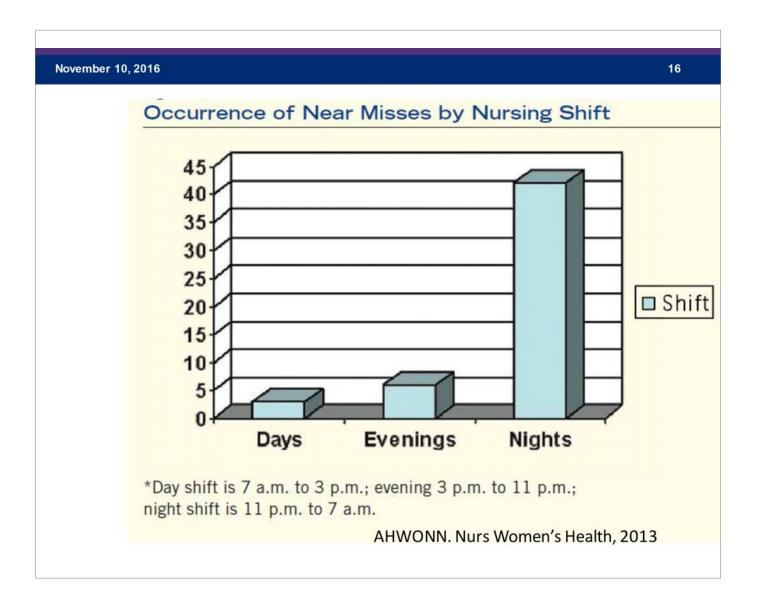






Hospital policies support/facilitate safe sleep practices

Campbell D. Early Newborn Transition: SSC, Breastfeeding, Safe Sleep & Sudden Unexpected Postnatal Collapse. November 2016. Intended audience: Hospitals.







Hospital policies support/facilitate safe sleep practices

Campbell D. Early Newborn Transition: SSC, Breastfeeding, Safe Sleep & Sudden Unexpected Postnatal Collapse. November 2016. Intended audience: Hospitals.


and the second	0, 2016				17	
58842	Newborn Fall	UOR Debrief Form	ľ			
mographics	20.0		,	Type of Newborn Fall involving partner,	family as visited (See	
ate of Event (MM/DD/YY)	O Medford O Minauke		O Ambulation	Family member/visitor walking with	Factors in ambulation fall/drops:	
me (24 Hour)	O Niraberg		Ambulation	newborn & fell/ripped with newborn	Equipment (IV lines, phone cord, call light cord, etc) Room conditions (Flaids on foor, furniture in the way, bedding on the floor, etc)	
ported Location	○ Seaside ○ St.Vncent ○ Willamete Falls		Partner, family member, visitor in Rocking Chair or Room Chair, fell asleep &	Cot Recking Chair		
	- Seminary	(Account # and Medical Record #)	Other event leading to fall		Constrair's	
ation (Describe the even	om fall?		or drop of the newborn		Community of	
pe of Delivery:	☐ Vagnal ☐ Cesarean Section					
ernal medications at the time of	a de la reconstruir	al Anbien, other "sleeper" Magnesium Other medication: List.	Complete the following sections for	all newborn fail types		
Time medication last administrated prior to Time (24-Hour) : Nor Applicable, if none checked above evaluon fall		Identification that newbors had failer: Michre assists or voice up when nesbors feld				
imated time between newborn b imated time out of line of vision	reing placed in the maternal bed and the fall/drop (i.e. behind privacy acreens, etc.) (PSVMC NICU	? in minutes	Newborn injuries identified?	☐ Yes ☐ No If yes, ☐ Describe	njuy	
	Mother of Newborn (Chasse one)	Bed detail	Estimated distance newborn fell:	Inches: OR Feet	Date (MMDD/YY)	
From Maternal Hospital Bed	Mother fell asleep, newborn fell off bed onto the floor Mother awake, newborn fell off bed onto the floor	Bed model: Stryker L & D Bed Stryker Postparham Bed Hill Rome Postparham Bed Hill Rome Postparham Bed Side rails up Yes No	Newborn provider notified? Newborn on frequent observation?	☐ Yes ☐ No Care Provider Name		
		Bed height	Newborn moved to Nursery/NICU?	☐ Yes ☐ No		
		Head of Bed Elevated Yes No	Were there any diagnostic tests comple Newborn safety contract reviewed and			
	☐ Mother ambulating with newborn and	Pillows lining bod rails Yes No Factors in ambulation fall/drops: Equipment (IV lines, shore cord, call light cord, etc.)	signed on admission?? No co-sleeping policy verbally reinforced by nursing staff to	☐ Yes ☐ No		
Ambulation	felitripped with newborn	Room conditions (Fluids on floor, furniture in the way, bedding on the floor, etc.)	mother and family members? Visual reminders of no	☐ Yes ☐ No		
Ambilation		way: begoing on the 1001, etc)	co-sleeping policy in the maternal			
Ambulation Mother is Rocking Chair or Room Chair, fell saleep & newborn lell to floor	☐ Rocking Chair ☐ Room Chair	way, beading on the foot, etc)	hospital room Fall appropriately documented in the medical rocord (event, physical exam,	□ Yes □ No		
Mother in Rocking Chair or Room Chair, fell asleep & newborn fell to floor Other event leading to fall	☐ Rocking Chair	way bedong on the loot, etc) Comments	hospital room Fall appropriately documented in the	□ Yes □ No		
Mother in Rocking Chair or Room Chair, fell saleep & newborn fell to floor	☐ Rocking Chair ☐ Room Chair		hospital room Fall appropriately documented in the medical record (event, physical exam, interventions, MD notification, no		erge RN (Finase Friet)	





Hospital policies support/facilitate safe sleep practices

Campbell D. Early Newborn Transition: SSC, Breastfeeding, Safe Sleep & Sudden Unexpected Postnatal Collapse. November 2016. Intended audience: Hospitals.



Baby Safety Sheet Information

Infant security strategies Identification policy

Safe sleep tips:

- · Baby "back to sleep"
- No holding baby while sleepy
- Request staff to help put baby back in bassinet

Babies are not to be carried in hallways/ must be in bassinet

Risk Factors Assessed by Nurses

High level of fatigue in the new mother

Recent pain medication

Night shift hours

Prior near miss with this patient

Woman > 2 days postpartum

Woman with history of narcotic substance use and/or in methadone treatment program







Hospital policies support/facilitate safe sleep practices **Campbell D.** Early Newborn Transition: SSC, Breastfeeding, Safe Sleep & Sudden Unexpected Postnatal Collapse. November 2016. Intended audience: Hospitals.

November 10, 2016 19

Transitioning to Home and Safe Sleep Beyond Discharge

- AAP recommendations & guidance on breastfeeding and safe sleep
 - Pacifier introduction
 - Maternal smoking
 - Use of alcohol
 - Sleep positioning
 - Bed-sharing
 - Appropriate sleep surfaces, especially when practicing SSC.

- Emphasis on practices that increase the risk of sudden and unexpected infant death
 - Smoking
 - Use of alcohol
 - Placing the infant in a non-supine position for sleep
 - Non-exclusive breastfeeding
 - Placing the infant to sleep (with or without another person) on sofas or chairs







Hospital policies support/facilitate safe sleep practices **Campbell D.** *Early Newborn Transition: SSC, Breastfeeding, Safe Sleep & Sudden Unexpected Postnatal Collapse.* November 2016. Intended audience: Hospitals.

November 10, 2016 20

Summary Best Practices

- Develop standardized methods and procedures
 - Immediate and continued SSC with attention to continuous monitoring and assessment
- Standardize the sequence of events immediately after delivery to promote safe transition:
 - Thermoregulation
 - Uninterrupted SSC
 - Direct observation of the first breastfeeding session

- Document maternal and newborn assessments
- Provide direct observation of the mother-infant dyad while in the delivery room setting
- 5. Position the newborn in a manner that provides an unobstructed airway







Hospital policies support/facilitate safe sleep practices **Campbell D.** Early Newborn Transition: SSC, Breastfeeding, Safe Sleep & Sudden Unexpected Postnatal Collapse. November 2016. Intended audience: Hospitals.

November 10, 2016 21

Summary Best Practices

- Conduct frequent assessments & monitoring mother-infant dyad during PP rooming-in settings
 - Particular attention to high-risk situations such as nighttime and early morning hours
- 7. Assess the level of maternal fatigue periodically
 - If the mother is tired or sleepy, move the infant to a separate sleep surface (e.g., side-car or bassinet) next to the mother's bed
- 8. Avoid bed-sharing in the immediate postpartum period
 - Assisting mothers to use a separate sleep surface for the infant

- Promote supine sleep for all infants
 - SSC may involve the prone or side position of the newborn, especially if the dyad is recumbent
 - Imperative that the mother/caregiver who is providing SSC be awake and alert
- Train all health care personnel in standardized methods of providing:
 - Immediate SSC after delivery
 - Mother-infant dyad transition
 - Throughout rooming-in period





Driver: Hospital policies support/facilitate safe sleep practices

First Candle - Hospital Safe Sleep Policy Template

One challenge encountered by the NYSPQC Hospital-based Safe Sleep Project participating hospital teams while modeling safe sleep in hospitals was that compliance in keeping soft items out of cribs plateaued at 90%, while other components of safe sleep were able to reach almost 100%. In your hospital policies, be sure your hospital policy specifies frequency of staff education and frequency of room checks.



Research | Education | Advocacy | Family Support

HOSPITAL SAFE SLEEP POLICY TEMPLATE

INTRODUCTION.

First Candle/National SIDS Alliance, in conjunction with the Eunice Kennedy Shriver National Institute on Child Health and Development (NICHD) are seeking national and local organizations to partner with as we promote our hospital infant safe sleep policy template.

This template is designed as a resource for hospitals, to be used as they develop or update their infant safe sleep policy and protocol. It reflects the most current evidence-based research and 2011 AAP guidelines. Included are recommendations for NICU and well-baby nurseries, as well as teaching points for staff and patient education. References are cited at the end of this document.

We understand most hospitals have their own specific standards and format for their written policies. It is not our intent to dictate how a hospital will develop and implement such a policy; this document was written to offer a template, technical assistance and support in the process.

Our goal is for every birthing hospital to have an infant safe sleep policy. We are excited to work with hospitals across the country to bring this goal to fruition. We hope you will join our efforts.

In the belief that every baby deserves a first birthday and beyond,

Barb Himes
Director of Education and Training
barb@firstcandle.org

2105 Laurel Bush Road, Suite 201 Bel Air, Maryland 21015 phone 443,640,1049 fax 443,640,1031

www.firstcandle.org

THE SIDS ALLIANCE, INC.





Hospital policies support/facilitate safe sleep practices

First Candle - Hospital Safe Sleep Policy Template

HOSPITAL SAFE SLEEP POLICY (Evidence-Based)

GOALS.

- To provide a uniform model hospital policy for healthcare providers in the newborn, Level II/ III/IV nurseries and pediatric settings
- To ensure that all recommendations are modeled and understood by caregivers/parents with consistent instructions given prior to discharge

RATIONALE.

A major decrease in the incidence of sudden infant death syndrome (SIDS) occurred when the American Academy of Pediatrics (AAP) released its initial recommendation in 1992 that infants be placed in a non-prone position for sleep. The incidence of SIDS has leveled off in recent years, while the incidence of other causes of sudden unexpected infant death that occur during sleep (including suffocation, asphyxia and entrapment) has increased. The AAP has expanded its recommendations to include a safe sleep environment, which reduces the risk of all sleep-related infant deaths, including SIDS. Research has shown that SIDS is not caused by vomiting, choking and immunizations.

DEFINITIONS.

Bed Sharing The practice of a parent, sibling or other individual sleeping together with the infant on a shared sleep

surface, i.e. a bed, sofa, recliner, etc. (not recommended).

Co-sleeper A three-sided crib that attaches to the parent's bed. Safety standards have not yet been established for

these devices.

Health Care Provider Physicians, nurse practitioners, certified nurse midwives, nurses, lactation consultants

Plagiocephaly The appearance of a persistent flat spot on an infant's head.

Room Sharing Infant sleeping in a crib or other separate and safe surface in the same room as the parent/caregiver

(recommended).

SIDS Sudden Infant Death Syndrome - the sudden death of an infant under 1 year of age, which remains

unexplained after a thorough case investigation, including performance of a complete autopsy,

examination of the death scene, and review of the clinical histories.

Tummy Time Infants are placed on tummy when they are awake and someone is supervising. Tummy time helps

strengthen the infant's head, neck and shoulder muscles, and helps to prevent flat spots on the head.

POLICY AND PROCEDURE.

Sleep Position.

- All infants > 32weeks will be placed on their back to sleep during every nap and nighttime for the first year unless
 otherwise ordered by the physician. Side sleeping is no longer advised and should be used only if there is a physician
 order.
- The flat supine sleeping position does not increase the risk of choking and aspiration in infants, even those with
 gastroesonbageal reflux.
- Level II/III/IV nurseries will start to transition to back sleeping as soon as the infant is medically stable, well in advance
 of discharge.

Teaching Points:

- Teach parents to place infants on their backs to sleep for every sleep. Have parents communicate this "back to sleep" message with everyone who cares for their infant.
- Use visual aids to show parents that the supine position does not increase the risk of choking and aspiration.



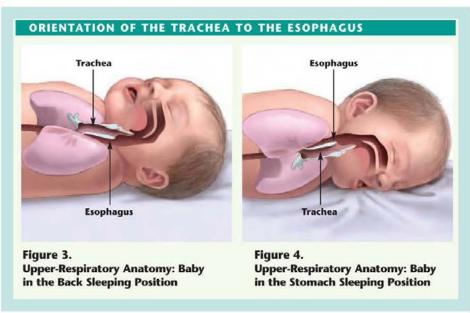






Hospital policies support/facilitate safe sleep practices

First Candle - Hospital Safe Sleep Policy Template



In fact, babies may actually clear secretions better when placed on their backs. The figures above show the orientation of the trachea to the esophagus in the back sleeping (Figure 3) and stomach sleeping (Figure 4) positions. When a baby is in the back sleeping position, the trachea lies on top of the esophagus. Anything regurgitated or refluxed from the esophagus must work against gravity to be aspirated into the trachea. Conversely, when a baby is in the stomach sleeping position, anything regurgitated or refluxed will pool at the opening of the trachea, making it easier for the baby to aspirate.

- The risk of SiDS is 7 to 8 times higher among infants who normally sleep on their backs when placed on their stomachs to sleep.
- Side lying is an unstable sleeping position because the infant can more easily roll to the prone position. Side positioning
 is not recommended.
- Once an infant can roll from supine to prone and from prone to supine, the infant can be allowed to remain in the sleep position that he or she assumes.

Sleep Surface.

- Mattresses should be firm and maintain their shape. There should be no gaps between the mattress and the side of the crib, bassinet, portable crib or play yard.
- . Only mattresses and tightly-fitted sheets designed for the specific type of product should be used.

Teaching Point:

- Pillows or cushions should not be substituted for mattresses or in addition to a mattress. Couches, adult mattresses, futons, etc. are not considered a firm sleeping surface.
- Soft materials or objects such as pillows, quilts, comforters or sheepskins, even if covered by a sheet, should not be
 placed under a sleeping infant.
- If an additional waterproof pad is used, it should be thin and tightly fitted.
- Sitting devices, such as car safety seats, strollers, swings, infant carriers and infant slings are not recommended for routine sleep in the hospital or at home.









Hospital policies support/facilitate safe sleep practices

First Candle - Hospital Safe Sleep Policy Template

Bedding.

Keep all soft objects and loose bedding out of the crib

Teaching Point:

- No bumper pads, stuffed toys or any other objects in the crib. "NOTHING BUT BABY."
- Appropriately sized sleep sacks/blanket sleepers are optimal; avoid blankets and other loose bedding.

Smoking, Drugs and Alcohol.

- Do not expose babies to secondhand smoke.
- Second to sleep position, smoke exposure is the largest contributing risk factor for SIDS.
- · Avoid alcohol and illicit drug use.

Teaching Point:

- Clothing exposed to secondhand smoke should be changed, or a cover gown provided, prior to handling infants.
- · Wash hands after smoking and before touching infant.
- Encourage families to set strict rules for smoke-free homes and cars to eliminate secondhand smoke.
- Anyone who is sleep deprived or using alcohol or medications causing diminished responsiveness in combination with bed sharing also places an infant at high risk.
- Share smoking cessation resources in your institution or community.

Sleeping Environment.

- Room sharing without bed sharing is recommended.
- Keep the infant's sleep area close to, but separate from, where parents sleep.

Teaching Points

- Bed sharing with anyone, including parents, other children and particularly multiples is not safe. Pets also pose a threat to sleeping infants.
- Infants may be brought into bed for feeding or comforting but should be returned to their own bed when the parent is ready to return to sleep.
- The infant's crib, portable crib, play yard or bassinet should be placed in the parent's room, close to their bed, making
 it more convenient for feeding and contact.
- Infants should not be fed/held on a couch, armchair or in bed when there is a high risk that the parent might fall asleep.

Sleeping on a couch, recliner or armchair with an infant is not safe.

Pacifier Use.

 Pacifier use is recommended throughout the first year of life when placing infant down to sleep unless contraindicated or refused by parents.

Teaching Points

- For breastfed infants, avoid pacifier use until breastfeeding is firmly established (approx. 1 month).
- · It is not necessary to reinsert a pacifier once the infant falls asleep.
- · Do not force an infant to take a pacifier.
- Educate parents that pacifiers should not be coated in any sweet solution, hung around the infant's neck or attached to clothing while sleeping.

Overheating/Over-bundling.

- · Avoid overheating or over-bundling infant.
- Infants should be dressed appropriately for the environment, with no more than one additional layer than an adult
 would wear to be comfortable.









Hospital policies support/facilitate safe sleep practices

First Candle - Hospital Safe Sleep Policy Template

Teaching Points:

- · Appropriately sized sleep sacks /blanket sleepers are optimal; avoid blankets and other loose bedding.
- Suggest layering clothing as a secondary choice.
- Acknowledge cultural beliefs and how it affects safe sleeping.
- · If swaddling is needed for comfort or thermoregulation, swaddle below the axilla.
- Kangaroo Care or skin-to- skin is another method of thermoregulation but should be used only when mother is awake.
- Teach parents to evaluate infants for signs of overheating, such as sweating or the chest feeling hot to touch.
- · Do not cover the infant's face or head.

NICU/Special Care (Level II/ III/IV).

Infants should be placed in the supine position for sleep as soon as medically stable and significantly before
anticipated discharge (by 32 weeks postmenstrual age).

Teaching Point:

· Endorse safe-sleeping guidelines with parents from the time of admission.

Positioning Aids/Commercial Devices.

- Staff in Level II/ III/IV nurseries should model and implement all SIDS risk reduction recommendations as soon as the
 infant is clinically stable and significantly before anticipated discharge. Remove developmental aids as appropriate.
- Avoid commercial devices marketed to reduce the risk of SIDS—these include wedges, positioners, special mattresses, and special sleep surfaces.

Teaching Points:

- Inform parents to avoid commercial devices marketed to reduce the risk of SIDS, plagiocephaly and acid reflux (products include wedges, positioning aids, rolled blankets).
- There is no evidence that these devices reduce the risk of SIDS or suffocation, or that they are safe.

Monitoring Devices.

- · Infants with cardio/respiratory instability may require a cardiopulmonary monitor.
- · No monitoring device can identify, predict or prevent SIDS.

Teaching Point:

• Educate parents and caregivers that monitors are only machines and are not substitutes for direct observation.

Tummy Time.

Supervised, awake tummy time is recommended on a daily basis, beginning as early as possible, to promote motor
development, facilitate development of the upper body muscles, and minimize the risk of positional plagiocephaly.

Teaching Points:

- Avoid plagiocephaly by:
 - limiting time in car seats, carriers, bouncers, and other devices.
 - encouraging "cuddle time" (bonding) by holding infant.
 - changing the infant's orientation in the bed.

Back to Sleep.

- Educate parents on the importance of following all of the AAP Policy Statement Recommendations for Safe Sleep well before discharge.
- · Document that safe sleep education was provided.









Hospital policies support/facilitate safe sleep practices

First Candle - Hospital Safe Sleep Policy Template

Teaching Point:

- Request that parents share safe sleep message with EVERYONE coring for their infant (grandparents, babysitters, child care providers, etc).
- Readmission of infants under 1 year of age is an excellent opportunity to ask where the infant normally sleeps and to re-enforce AAP safe sleep recommendations.

Breastfeeding.

- Breastfeeding is recommended.
- Breastfeeding is associated with a reduced risk of SIDS. If possible, mothers should exclusively breastfeed or feed
 with expressed human milk (i.e., not offer any formula or other non-human milk-based supplements) for six months,
 in alignment with AAP recommendations.

Teaching Point:

 The protective effect of breastfeeding increases with exclusivity. However, any breast milk feeding has been shown to be more protective against SIDS than formula feeding.

Immunization.

Infants should be immunized in accordance with recommendations of the AAP and the Centers for Disease Control
and Prevention.

Teaching Points:

- There is no evidence that there is a causal relationship between immunizations and SIDS.
- Recent evidence suggests that immunization might have a protective effect against SIDS.

-For guidelines on current crib safety standards, visit www.ipma.ora

- -For information on swaddling, visit http://pediatrics.aappublications.org/cgi/content/full/120/4/e1097
- -To download a "Safe Nursery" booklet, go to http://www.cpsc.gov/cpscpub/pubs/202.pdf









Hospital policies support/facilitate safe sleep practices

First Candle - Hospital Safe Sleep Policy Template

REFERENCES.

American Academy of Pediatrics, Task Force on Sudden Infant Death Syndrome. (2011). SIDS and Other Sleep-Related Infant Deaths: Expansion of Recommendations for a Safe Infant Sleeping Environment. *Pediatrics*, 128(5), 1030-1039.

Baddock SA, Galland BC, Bolton DP, Williams SM and Taylor BJ. (2012). Hypoxic and Hypercapnic Events in Young Infants During Bed-sharing. Pediatrics, 130, 237-244

Deaths and Injuries Attributed to Infant Crib Bumper Pads. Journal of Pediatrics. Volume 151, Issue 3. September 2007.

Fu LY, Colson ER, Corwin MJ and Moon RY. (2008). Infant Sleep Location: Associated Maternal and Infant Characteristics with Sudden Infant Death Syndrome Prevention Recommendations. *Journal of Pediatrics*, 153, 503-508

Helsley L, McDonald JV and Stewart VT. (2010) Addressing In-Hospital Falls of Newborn Infants. The Joint Commission Journal on Quality and Patient Safety, 36 (7),327-333

Images and source: Continuing Education Program on SIDS Risk Reduction: Curriculum for Nurses. National Institutes of Health, 2006. Available at http://www.nichd.nih.gov/publications/pubs/upload/Cont_Ed_Prog_Nurses_SIDS.pdf

Merenstein G and Gardner S (2011) Handbook of Neonatal Intensive Care (7th ed). Maryland Heights MO: CV Mosby/Elsevier

Monson SA, Henry E, Lambert DK, Schmutz N and Christensen RD. (2008) in-Hospital Falls of Newborn Infants: Data From a Multihospital Health Care System. *Pediatrics*, 122(2), e277-e280

Moon RY, Oden RP, Joyner BL and Ajao Tl. (2010) Qualitative Analysis of Beliefs and Perceptions about Sudden Infant Death Syndrome in African American Mothers: Implications for Safe Sleep Recommendations. *Journal of Pediatrics*, 157, 92-7

National Association of Neonatal Nurses position statement on co-bedding of twins and higher-order multiples. Retrieved 2/4/13 from http://www.nann.org/uploads/files/Cobedding of Twins or Higher-Order Multiples 2011.pdf

Schnitzer PG, Covington TM and Dykstra HK. (2012) Sudden Unexpected Infant Deaths: Sleep Environment and Circumstances. American Journal of Public Health, 102(6), 1204-1212

Shaefer SJ, Herman SE, Frank SJ, Adkins M and Terhaar M. Translating Infant Safe Sleep Evidence into Nursing Practice (2010) Journal of Obstetric, Gynecologic and Neonatal Nursing, 39, 618-626

Shapiro-Mendoza CK, Kimball M, Tomashek KM, Anderson RN and Blanding S. (2009), US Infant Mortality Trends Attributable to Accidental Suffocation in Bed from 1984-2004: Are Rates Increasing?, *Pediatrics*, 123,533-539

Trachtenberg FL, Haas EA, Kinney HC, Stanley C and Krous HF. (2012) Risk Factor Changes for Sudden Infant Death Syndrome After Initiation of Back-to-Sleep Campaign. *Pediatrics*, 129,630-638

Vandenplas Y, Rudolph CD, Di Lorenzo C, et al. Pediatric gastroesophageal reflux dinical practice guidelines: joint recommendations of the North American Society for Pediatric Gastroenterology, Hepatology, and Nutrition (NASPHGAN). J Pediatr Gastroenterol Nutr. 2009;49(4):498-547

Vennemann MM, Hense HW, Bajanowski T. Blair PS, Complojer C, Moon RY, and Kiechl-Kohlendorfer U. (2012) Bed Sharing and the Risk of Sudden Infant Death Syndrome: Can We Resolve the Debate? Journal of Pediatrics, 160, 44-48

Verklan MT and Walden M (2010). Core Curriculum of Neonatal Intensive Care Nursing (4th ed). Philadelphia PA: Saunders.

Developed 2009/Revised 2010/2012/2013









Hospital policies support/facilitate safe sleep practices

WellSpan Health York Hospital - Safe Sleep Policy

This policy from York Hospital is the model used by Cribs for Kids.

WELLSPAN HEALTH- YORK HOSPITAL NURSING POLICY AND PROCEDURE

DATES: Original Issue: August, 1995 Annual Review: August, 2016 Revised: August, 2017

Owner: M. Goodstein Approved by: WCSL Council

TITLE: INFANT SAFE SLEEP POLICY

I. Purpose

- A. Establish guidelines and parameters for infant positioning.
- B. Establish appropriate and consistent parental education on safe sleep positions and environment.
- Establish consistent safe sleep practices by healthcare professionals for infants prior to discharge.
- D. To comply with Pennsylvania ACT 73 which mandates that provision of education for parents relating to sudden infant death syndrome and sudden unexpected death of infants.

II. Definitions

Infant Mortality Rate: Number of deaths in infants aged under 1 year of life per 1,000 live births in a given geographic location.

Neonatal Mortality Rate: Number of deaths in infants aged under 29 days of life per 1,000 live births in a given geographic location.

Post-neonatal Mortality Rate: Number of deaths in infants aged 29 to 364 days of life per 1,000 live births in a given geographic location.

SIDS (Sudden Infant Death Syndrome): The sudden death of an infant younger than one year of age that remains unexplained after a complete investigation.

SUID (Sudden Unexpected Infant Death): The death of an infant less than one year of age that occurs suddenly and unexpectedly, and whose cause of death is not immediately obvious before the investigation. Most SUIDs are reported as one of three types:

- SIDS
- Accidental suffocation or strangulation in bed
- Unknown Cause

SUPC (Sudden Unexpected Postnatal Collapse) Any condition resulting in temporary or permanent cessation of breathing or cardiorespiratory failure in a well-appearing, full-term newborn with Apgar scores of eight or more, occurring during the first week of life. Many, but not all, of these events are related to suffocation or entrapment.





Hospital policies support/facilitate safe sleep practices WellSpan Health York Hospital - Safe Sleep Policy

NAS (Neonatal Abstinence Syndrome): Is a constellation of symptoms that occur in a **newborn** who has been exposed to addictive opiate drugs. This is most commonly due to prenatal or maternal use of substances that result in withdrawal symptoms in the newborn. It may also be due to discontinuation of medications such as fentanyl or morphine used for pain therapy in the newborn (postnatal NAS).

III. Policy Statement

The infant mortality rate is a widely-used indicator of the nation's health. In 2010, the United States (U.S.) ranked 26th in infant mortality among industrialized nations, with an overall infant mortality rate of 6.1 deaths per 1,000 live births. ¹ The leading causes of infant mortality in the U.S. are a) congenital malformations, b) short gestation/low birth weight, c) sudden infant death syndrome (SIDS), d) maternal complications, and e) unintentional injuries (mostly suffocations)². Although the infant mortality rate in the U.S. decreased to 5.96 deaths per 1,000 live births in 2015, this still represents approximately 24,000 deaths per year, of which, about 3,500 are sudden unexpected infant deaths (SUID).

In 1992 the American Academy of Pediatrics (AAP) recommended that infants no longer sleep in the prone position. By 1994, the National Institutes of Health, introduced the Back to Sleep campaign. Over the next 10 years, the sudden infant death syndrome (SIDS) rate in the U.S. fell 53%, correlating with an increase in exclusive supine sleep.

Despite these advances, approximately 1,500 infant deaths occur due to SIDS each year. SIDS is the third-leading cause of infant mortality overall, and it is the leading cause of post-neonatal mortality. And although the incidence of SIDS continues to decline, other deaths (including accidental suffocation and strangulation in bed and undetermined deaths) have increased, suggesting a possible "diagnostic coding shift," resulting in little change in the incidence of SUID in recent years.

The AAP recommends "Health care professionals, staff in newborn nurseries and NICUs, and child care providers should endorse and model the SIDS risk reduction recommendations from birth. All physicians, nurses, and other health care providers should receive education on safe infant sleep. Hospitals should ensure that hospital policies are consistent with updated safe sleep recommendations and that infant sleep spaces (bassinets, cribs) meet safe sleep standards."

However, studies show that many hospitals do not currently provide consistent and accurate information or model appropriate behavior in the hospital. In one study, parents reported receiving instruction on sleep position from either nurses and doctors less than 50% of the time and only 37% of parents reported seeing their infant placed exclusively in the supine position in the nursery. Yet parents who reported both receiving instruction and observing their infant put to sleep in the supine position were most likely to keep their babies in the supine position for sleep at home (70%), while parents who received no instruction and did not see their babies' supine in the nursery were least likely to report using the supine position at home (22%). Parents are less likely to believe that infant safe sleep practices are important when the hospital staff is inconsistent with their message and behavior.

² (MacDorman, Hoyert, & Matthews, 2013).





¹ (MacDorman, Matthews, Mohangoo, & Zeitlin, 2014).

Hospital policies support/facilitate safe sleep practices WellSpan Health York Hospital - Safe Sleep Policy

Healthcare professionals play a vital role by showing mothers/caregivers a positive model for safe sleep practices in the hospitals or office settings, and educating parents and caregivers on the importance of infant sleep safety. The challenge for hospitals is to provide education about reducing the potential for accidental injury or death while still promoting methods for mothers/caregivers to bond with their newborns. Healthcare providers should have open, frank, nonjudgmental conversations with families about their sleep practices. Healthcare facilities can make a difference by providing education for staff and families, and promoting and monitoring safe sleep behaviors that can reduce the risk of injury or infant death.

IV. Equipment

Open cribs/bassinets, isolettes or infant warmers

V. Procedure

A. Infants in the Newborn Nursery:

- Place all infants on their backs to sleep and the head of the bed flat. Infants with a medical
 contraindication to supine sleep position -- i.e. congenital malformations, upper airway
 compromise, severe symptomatic gastroesophageal reflux -- should have a physician's order
 along with an explanation documented.
- A firm sleep surface should be used (firm mattress with a thin covering). Use of soft bedding such as pillows, quilts, blanket rolls, and stuffed animals should not be used.
- 3. If an infant is found in bed with a sleeping mother/parent, the infant should be placed in their bassinet and can be returned to the newborn nursery at the discretion of the nurse. The mother/parent should then be re-educated on safe sleep practices as soon as practical. If this continues to be a reoccurring problem an "Infant Safe Sleep Non-Compliance" release form should be signed by the parent that he or she has been educated and understands that sleeping with an infant is dangerous with the most serious consequence being death.
- 4. Infants should be swaddled/bundled no higher than the axillary or shoulder level. A "wearable blanket" may be used. If temperature instability occurs, an additional layer of clothing can be used. Swaddling the baby with an additional blanket or wearable blanket is also acceptable.

The following measures are to be discouraged, since they are not consistent with the AAP Guidelines:

- i. Use of extra blankets should be discouraged. If a baby cannot maintain temperature with normal clothing and swaddling materials, it is preferable to place the infant in an incubator or under a radiant warmer. Alternatively, the baby may be covered transiently with an extra blanket tucked in under the mattress. If this is required, please remove prior to discharge and re-educate the mother/caregiver on the importance of "no loose" or "bulky blankets" in the crib or bassinet.
- ii. If a hat is still needed for thermoregulation at discharge, educate the parents/caregivers to monitor baby's temperature, and to attempt to discontinue using the hat after 2-3 days of stable temperatures at home. If the baby maintains a normal temperature without the hat, then it can be permanently discontinued. Generally, a hat should not be needed after a few days in home environment.
- 5. Environmental temperature should be maintained at 72-78 degrees Fahrenheit.





Hospital policies support/facilitate safe sleep practices

WellSpan Health York Hospital - Safe Sleep Policy

- The following recommendations for skin to skin bonding, when the mother is awake and fully alert, will decrease the risks of SUPC (see page 1 for definition.)
 - · Infant's face can be seen
 - Infant's head is in "sniffing" position
 - · Infant's nose and mouth is not covered
 - · Infant's head is turned to one side
 - · Infant's neck is straight, not bent
 - · Infant's shoulders and chest face mother's
 - · Infant's legs are flexed
 - Infant's back is covered with blanket
 - Mother-infant dyad is monitored continuously by the staff in the delivery environment and regularly on the postpartum unit
 - When mother want to sleep, infant is placed in bassinet or with another support person who is awake and alert.

B. Infants in the Neonatal Intensive Care Nursery (NICU): Please see home safe sleep environment algorithm

- Infants who are ill and do not meet the criteria for the home safe sleep environment should have the Therapeutic Positioning Card at their bedside stating: "Infant is not ready for the Home Sleep Environment (HSE)"
- 2. Place all infants on their backs to sleep and the head of the bed flat, using the Home Sleep Environment guidelines (HSE). NICU infants should be placed exclusively on their backs to sleep when stable and in the convalescent stage of their development (see #5 for guidelines). The placement of NICU infants on their back to sleep should be done well before discharge, to model safe sleep practices to their families.

The following exceptions should be noted:

- Infants with upper airway compromise, life-threatening GE reflux (not mild to moderate apnea/bradycardia), respiratory distress, or a greater degree of prematurity may be placed prone or side lying until resolution of symptoms.
- Preterm infants and ill newborns may benefit developmentally and physiologically from prone or side lying positioning and may be positioned in this manner when continuously monitored and observed.
- Infants with Neonatal Abstinence Syndrome (NAS) with difficult to control symptoms may be placed in a prone position for brief periods of time (see addendum for guidelines).
- The following recommendations for skin to skin when mother is fully awake, and alert will decrease the risks of SUPC (see page 1 for definition):
 - · Infant's face can be seen
 - · Infant's head is in "sniffing" position
 - Infant's nose and mouth is not covered
 - · Infant's head is turned to one side
 - Infant's neck is straight, not bent
 - Infant's shoulders and chest face parent's







Hospital policies support/facilitate safe sleep practices WellSpan Health York Hospital - Safe Sleep Policy

- · Infant's legs are flexed
- · Infant's back is covered with blanket
- · Parent-infant dyad is monitored continuously by the staff in the NICU
- If the parent becomes drowsy, infant is placed back in the incubator, warmer or bassinet, or with another support person who is awake and alert.
- iv. A firm sleep surface should be used (firm mattress with a thin covering). Soft bedding and objects such as pillows, quilts, blanket rolls, bumpers and stuffed animals should not be present. Positioning devices (such as snugglies) may be used for developmentally sensitive care of any infant in the NICU (premature infant, infant with neurologic or orthopedic abnormalities) as determined by the team (including occupational and physical therapy).
- v. Infants should be swaddled/bundled no higher than the axillary or shoulder level. A "wearable blanket" may be used. If temperature instability occurs, an additional layer of clothing can be used. Swaddling the baby with an additional blanket or wearable blanket is also acceptable.

The following measures are to be discouraged, since they are not consistent with the AAP Guidelines:

- i. Use of extra blankets should be discouraged. If a baby cannot maintain temperature with normal clothing and swaddling materials, it is preferable to place the infant in an incubator or under a radiant warmer. Alternatively, the baby may be covered transiently with an extra blanket tucked in under the mattress. If this is required, please remove prior to discharge and re-educate the mother/caregiver on the importance of "no loose" or "bulky blankets" in the crib or bassingt.
- ii. If a hat is still needed for thermoregulation at discharge, educate the parents/caregivers to monitor baby's temperature, and to attempt to discontinue using the hat after 2-3 days of stable temperatures at home. If the baby maintains a normal temperature without the hat, then it can be permanently discontinued. Generally, a hat should not be needed after a few days in home environment.
- 4. Environmental temperature should be maintained at 72-78 degrees Fahrenheit.
- The following guidelines should be used to transition NICU patients to the Home Sleep Environment (HSE):
 - Babies with a gestational age of 33 weeks <u>and</u> beyond AND greater than 1500 grams without respiratory distress should be placed in HSE.
 - Babies with gestational age 34 weeks and beyond with respiratory distress may be positioned prone until respiratory symptoms are resolving.
 - Babies with gestational age under 34 weeks should be assessed when reaching a post-conceptional age of 33 weeks and weight greater than 1500 grams:
 - iv. If the baby has respiratory distress, staff may continue with prone positioning until respiratory symptoms are resolving. Safe sleep modeling can be performed with an infant on Low flow nasal cannula or High Flow Nasal Cannula <2. LPM.</p>
 - v. If the baby has no respiratory symptoms, then the primary nursing team should





Hospital policies support/facilitate safe sleep practices WellSpan Health York Hospital - Safe Sleep Policy

discuss the infant's neuromuscular status with Occupational Therapy. Once the baby no longer requires positioning devices, begin HSE protocol.

- Once it is determined that an infant is ready for home sleep environment, the following actions should be completed:
 - i. Apply the HSE card/safe sleep ticket to the baby's bedside.
 - ii. Fill out the graduation certificate with the baby's name.
 - At the parent's next visit, have them watch the safe sleep DVD and then provide modeling and review of the appropriate home sleep environment.
 - iv. After completion of the training, present the family with the graduation certificate.

Also educate the mother/caregiver on the following:

- i. No burp cloth under infant.
- No sleeping in swing or car seats. It is acceptable to place a fussy baby in a swing to calm down, then transfer to the bassinet for sleeping.
- Prior to discharge the MD/NNP to give the "Sleep Baby Safe and Snug" book to family and review education.

C. Infants in the Pediatric Unit (Infants less than 1 year of age):

- Follow the guidelines for the Newborn Nursery
- 2. If an infant is found in bed with a sleeping mother/parent, the infant should be placed in their bassinet or crib. The mother/parent should then be re-educated on safe sleep practices as soon as practical. If this continues to be a reoccurring problem an "Infant Safe Sleep Non-Compliance" release form should be signed by the parent that he or she has been educated and understands that sleeping with an infant is dangerous, with the most serious consequence being death.

VI. Documentation

- A. Document the infant's position on the Newborn Nursery, or Pediatric Flow sheets.
- B. Family/Parental teaching: All parents will be educated on SIDS and safe sleep environments and positioning. Additionally, other caregivers (daycare workers, grandparents, and babysitters) should be encouraged to participate in this education.
 - All healthy infants should be placed on their backs to sleep.
 - All infants should be placed in a separate but proximate sleeping environment (in a safety approved crib, infant bassinet, or Pack 'n Play/play yard).
 - All infants should be placed on a firm sleep surface. Remove all soft-loose bedding, quilts, comforters, bumper pads, pillows, stuffed animals and soft toys from the sleeping area.
 - Never place a sleeping infant on a couch, sofa, recliner, cushioned chair, waterbed, beanbag, soft mattress, air mattress, pillow, synthetic/natural animal skin, or memory foam mattress.
 - 5. Avoid bed sharing with the infant.

Note the risk of bed sharing:

- Adult beds do not meet federal standards for infants. Infants have suffocated by becoming trapped or wedged between the bed and the wall/bed frame, injured by rolling of the bed, and infants have suffocated in bedding.
- Infants have died from suffocation due to adults rolling over on them.
- · Sleeping with an infant when fatigued, obese, a smoker, or impaired by alcohol or drugs





Hospital policies support/facilitate safe sleep practices

WellSpan Health York Hospital - Safe Sleep Policy

(legal or illegal) is extremely dangerous and may lead to the death of an infant.

- If a blanket must be used, the preferred method is to swaddle/bundle the infant no higher than the axillary or shoulder level.
 - · Swaddling should be discontinued when the infant shows signs of rolling over.
- 7. The use of a "wearable blanket" may be used in place of a blanket.
- 8. Avoid the use of commercial devices marketed to reduce the risk of SIDS.
- Avoid overheating. Do not over swaddle/bundle, overdress the infant, or over heat the infant's sleeping environment.
- 10. Consider the use of a pacifier (after breastfeeding has been well established) at sleep times during the first year of life. Do not force an infant to take a pacifier if he/she refuses.
- 11. Avoid maternal and environmental smoking.
- 12. Avoid alcohol and drug use.
- 13. Breastfeeding is beneficial for infants.
- 14. Home monitors are not a strategy to reduce the risk of SIDS, this includes both Medical grade and direct to consumer devices/monitors.
- 15. Encourage tummy time when the infant is awake, to decrease positional plagiocephaly.
- C. Document all parental teaching (note if the contract was signed and whether the Safe Sleep DVD was viewed) related to sleep safe practices on the parental teaching portion of the plan of care.
- D. For additional information please refer to the Cribs for Kids® tool kit on Safe Sleep Practices.

NAS & Prone Positioning

Infant Irritable

Comfort Measures

- Rocking (including use of swings/Mamaroo)
- · Holding (volunteers)
- Swaddling
- White noise
- Appropriate Skin-to-skin care
- Infant massage

Irritability continues > 12 hours that necessitates prone positioning at times Consult with MD/NNP to review scores and meds

Re-assess need for prone positioning and ALWAYS use comfort measures BEFORE placing an infant prone!

Getting ready for home-

- · Discontinue prone positioning if used.
- · Discuss with primary nursing team, PT/OT, MD/NNP

Begin Home Sleep Environment (if not done earlier) when-

- Morphine dose 0.16mg every 3 hours
- Average abstinence scores of < 6 over 24 hours
- · No scores > 10 in the last 24 hours







Hospital policies support/facilitate safe sleep practices

WellSpan Health York Hospital - Safe Sleep Policy

· No prn doses needed in the previous 24 hours

Implement the "home sleep environment" <u>at least 1 week before discharge if not sooner.</u> <u>KEY POINT -implement when infant is ready for "home sleep" and not earlier in the hospitalization</u>

- View video
- Post Safe sleep ticket
- Post-Graduation card make this a "special" day for parents!
- · Review information and safe sleep DVD with parents
- · Swing time limited to awake/fussy times.
- · Safe Sleep baby book given to parents by MD, NNP

Family Education

- · Need extra education when prone
- <u>DO NOT say</u>, "I couldn't get him to sleep so I put him on his belly". "She was very fussy last
 night and slept better being on her belly", "belly sleeping is okay here in the NICU because our
 babies are monitored don't do this at home"
- <u>DO say</u>, "to help her calm I put her on her belly for a brief time. This special therapy is sometimes needed to help with withdrawal symptoms".
- Be consistent with messages.

Considerations

- · Staffing try to avoid clustering NAS babies in 1 area
- · Avoid triage assignments if possible
- · Consistent care givers are important
- Maintain positivity
- · Communicate with charge nurse any concerns with assignments
- · Safe Sleep Notes
- · May begin in isolette, bassinet, or open crib
- No washcloths under infant

References: "Portions of the following resources may have been consulted as part of the development of this policy. These resources are not authoritative."

Moon RY and AAP TASK FORCE ON SUDDEN INFANT DEATH SYNDROME. SIDS and Other Sleep-Related Infant Deaths: Evidence Base for 2016 Updated Recommendations for a Safe Infant Sleeping Environment. Pediatrics. 2016;138(5): e20162940

AAP TASK FORCE ON SUDDEN INFANT DEATH SYNDROME. SIDS and Other Sleep-Related Deaths: Updated 2016 Recommendations for a Safe Infant Sleeping Environment. *Pediatrics*. 2016;138(5): e20162938

Feldman-Winter L, Goldsmith JP, AAP COMMITTEE ON FETUS AND NEWBORN, AAP TASK FORCE ON SUDDEN INFANT DEATH SYNDROME. Safe Sleep and Skin-to-Skin Care in the Neonatal Period for Healthy Term Newborns. *Pediatrics*.2016;138(3): e20161889





Hospital policies support/facilitate safe sleep practices

Adirondack Medical Center - Safe Sleep Practices for Infants Policy

ADIRONDACK HEALTH

TITLE:	Safe Sleep Practices for Infants		POLICY #: PCS-0799-37
FOLDER NAME:	Perinatal Services		PAGE: 1 OF: 4
PREPARED BY:	Paula McGreevy, RN	С	
EFFECTIVE DATE	: August 7, 2015	REVIEWED/REVISE	ED:
APPROVED BY: Linda McClarigan, f	RN, BSN, MSHA (Chief	Nursing Officer And	Ducad do

POLICY STATEMENT:

All healthcare professionals will reinforce infant safe sleep practices as outlined by NIH/ Eunice Kennedy Shriver National Institute of Child Health and Human Development. The healthcare professional staff is responsible for teaching and role modeling infant safe sleep practices to parents/ caregivers during both formal {i.e. childbirth, breastfeeding and newborn care classes; discharge instructions} and informal teaching opportunities {i.e., general conversation and demonstrations regarding infant care and safety}.

PROCEDURE(S) FOR IMPLEMENTATION:

A separate bed and bed space must be set up for each infant. No equipment, blankets or objects should be near the infant's face while in the crib/bed. When bundling infants, the top of the blanket should be kept at neck level or lower. If available, a sleep sac may be used.

When a mother-baby-dad is observed sleeping in a situation that is unsafe, such as the infant in the bed with mother or on a pillow, the nurse will move the child to the crib and teach the safe technique as soon as practical.

When performing bath demonstrations, the nurse will state that when at home after bathing to place infant in crib, on back, and within same room as a parent or caregiver. Nurse will model placing infant on back with no loose items in the isolette/crib. After placing infant on his/her back to sleep in isolette/crib, nurse will encourage "tummy time" when infant is awake and mother/caregiver is able to supervise.

Nurse will ask if mother/caregiver has a safe sleep environment (safety approved crib) for infant at home. Nurse will ask if parent/caregiver knows about the Consumer Product Safety Commission (CPSC) standards for a safe crib. For those who have not received this information, the nurse will provide an information sheet with the correct information. If parent/caregiver does not have safety-approved crib at home, nurse will provide appropriate referral. Nurse will also discuss the importance of using a tight fitting crib sheet.

Nurse will demonstrate the following to the parents:

- Proper swaddling.
- · Proper "tummy time".
- Proper use of blanket in a crib. (i.e., place baby with feet to foot of the crib, tuck a thin blanket around the crib mattress, cover baby only as high as his/her chest.)







Hospital policies support/facilitate safe sleep practices

Adirondack Medical Center - Safe Sleep Practices for Infants Policy

TITLE: Safe Sleep	DEPARTMENT: Perinatal Services	POLICY #: PCS-0799-37	
----------------------	--------------------------------	--------------------------	--

<u>Note</u>: Nurse should encourage parent/caregiver to use an infant sleeper or sleep sack instead of blanket, to dress the infant in a manner to avoid over-bundling or over-heating, and to set room temperature at a comfortable level.

Nurse will ask if parent/caregiver about plans to bed share. Nurse should remember that some families wish to practice bed sharing based on their cultural beliefs, environmental situation or other personal reasons. However, the nurse should educate all families about the risks involved with sleeping in the same bed with their infant.

Key points to review with parents:

- ► Adult beds are not designed to meet federal safety standards for infants.
- ▶ Babies have been suffocated by becoming trapped or wedged between the bed and the wall or bed frame, have been injured by rolling off the bed, or have been suffocated by bedding. Infants have died when an adult rolled onto and suffocated them.
- ▶ Bed sharing **must** be avoided at all times when a mother or any other person is extremely fatigued, obese, a smoker, impaired by alcohol or drugs, legal or illegal. Sleeping with a baby under these conditions is extremely dangerous and may lead to the baby's death.
- ▶ Never place an infant to sleep on a couch, sofa, recliner, cushioned chair, waterbed, beanbag chair, soft mattress, pillow, synthetic or natural animal skins (such as lambskins), or other soft surface such as "memory" foam mattress toppers and pillows designed for adults. Many studies have shown parent/infant room sharing is protective against Sudden Infant Death Syndrome (SIDS).

If a mother desires to bed share despite the above warnings, continue to discuss and stress the importance of room sharing as an alternative to bed sharing:

- Use a crib or "sidecar" next to mother's bed. A sidecar is a crib-like infant bed that attaches securely and safely next to the parent's bed; with this nighttime nurturing device, parents have their own sleeping space, baby has his or her own sleeping space, and baby and parents are in close touching and nursing distance to one another.
- Place infant back to crib after comforting or breastfeeding and/or when the parent is ready
 to sleep. Keep crib in the same room as parent/caregiver. Parents have their own sleeping
 space, baby has his or her own sleeping space, and baby and parents are still in close
 touching and nursing distance to one another.

Reinforce concepts with parents:

Infants should be breastfed for at least the first six months; infants should always sleep in a smoke-free home or environment; prone (on stomach) positioning when awake, often called supervised "tummy time", is essential for development of shoulder girdle and arm strength, head control and stability of the trunk.

Remind parent/caregiver that these infant care practices and standards apply for all nap times and sleeping at night; Mother/caregiver should provide these directions to others who will be providing care to the infant.

2





Hospital policies support/facilitate safe sleep practices

Adirondack Medical Center - Safe Sleep Practices for Infants Policy

TITLE:	DEPARTMENT:	POLICY #:
Safe Sleep	Perinatal Services	PCS-0799-37

Discharge Instructions (oral) to Parent/Caregiver:

- ▶ Place healthy infant on his/her back to sleep; change the direction that the infant lies in the crib weekly.
- ▶ Set up the infant's own safe sleeping area in the same room with the parents/caregivers especially during the infant's early months. If a mother decides to bed share despite the warnings, provide additional guidance.
- ▶ Place healthy infant in a crib that meets the minimum federal safety standards as established by the Consumer Product Safety Commission. Additionally, staff will instruct parents/caregivers to use a firm, tight-fitting mattress and a tight-fitted bottom sheet specifically made for the crib.
 - Remove all soft or loose bedding including quilts, comforters, bumper pads, pillows, stuffed animals and soft toys from the infant's sleeping area.
 - Use an infant sleeper or sleep sack instead of blankets. If a blanket must be used, instruct parent to place infant with feet to foot of the crib and tuck a thin blanket around the crib mattress, covering infant only as high as infant's chest.
 - Dress the infant in a manner to avoid over-bundling or over-heating; set room temperature, if possible, at a comfortable level.
 - Review other updated crib safety guidelines as listed by the Consumer Product Safety Commission.
- ▶ Never place an infant to sleep on a couch, sofa, recliner, cushioned chair, waterbed, beanbag chair, soft mattress, pillow, synthetic or natural animal skins (such as lambskins), or other soft surface such as "memory" foam mattress toppers and pillows designed for adults.
- ▶ Encourage mother to breastfeed her infant for at least the first six months.
- ► Keep infant in a smoke-free home or environment.
- ▶ Position infant prone (on stomach) when awake (i.e. supervised tummy time)
- ▶ Advise parent/caregivers that infant sleep practices and standards apply for all nap times and sleeping at night, including time the infant is cared for by other family members, baby sitters or child care providers.

Written Discharge Instructions to Parent/Caregiver:

▶ Safe Sleep for Your Baby {NIH Pub No. 12-5759 June 2013 and Safe Sleep for Your Baby {First Candle}.

Documentation:

All verbal and written instructions will be documented in the Patient Record.

REFERENCES:

CFR (Code of Federal Regulations): NYCRR: HFAP:







Hospital policies support/facilitate safe sleep practices

Adirondack Medical Center - Safe Sleep Practices for Infants Policy

TITLE: Safe Sleep	DEPARTMENT: Perinatal Services	POLICY #: PCS-0799-37
----------------------	--------------------------------	--------------------------

American Academy of Pediatrics Policy Statement, Task Force on Sudden Infant Death Syndrome. The Changing Concept of Sudden Infant Death Syndrome: Diagnostic Coding Shifts, Controversies Regarding Sleeping Environment, and New Variables to Consider in Reducing Risk. Pediatrics. 2005; 116 (5): 1245-1255.

http://aappolicy.aappublications.org/cgi/content/full/pediatrics;116/5/1245

Blair PS, Fleming PJ, Smith IJ, et al. CESDI SUDI research group. Babies sleeping with parents: case control study of factors influencing the risk of the sudden infant death syndrome. BMJ. 1999; 319:1457-1462.

Scragg RK, Mitchell EA, Stewart AW et al. Infant room-sharing and prone sleep position in sudden infant death syndrome. New Zealand Cot Death Study Group. Lancet. 1996; 347:7-12.

Blair P, Platt MPW, Smith IJ and Fleming PJ. Sudden Infant Death Syndrome and sleeping position in pre-term and low birthweight infants: An opportunity for targeted intervention. Arch Dis Child. May 2005 doi: 1136 adc. 2004.070391.

Tappin D, Ecob R, Stat S, Brooke MA. Bed sharing, room sharing, and sudden infant death syndrome in Scotland: A case-control study. J Pediatr. 2005; Jul; 147 (1): H3, PMID 16027679.

Eunice Kennedy Shriver National Institute of Child Health and Human Development, NIH, DHHS. (2012). Safe Sleep for Your Baby: Reduce the Risk of Sudden Infant Death Syndrome (SIDS) and Other Sleep - Causes of Infant Death (12-7040). Washington, DC: U.S. Government Printing Office. www.Halosleep.com, Safe Sleep for Your Baby 2014 Halo Innovations, Inc. Form 1016 Rev. 6/14

4







Hospital policies support/facilitate safe sleep practices

Albany Medical Center - Safe Sleep for Hospitalized Infants Policy

Safe Sleep for Hospitalized Infants (AMC Specific)

OVERVIEW

- To establish consistent safe sleep practices by health care professionals for all infants admitted to Albany Medical Center.
- To provide a guideline for modeling Safe Sleep in the hospital environment based on the American Academy of Pediatrics (AAP) recommendations.
- To provide consistent discharge information related to Safe Sleep.

BACKGROUND

Sudden Unexpected Infant Death (SUID) affects nearly 4000 families in the United States each year. Although the cause of these deaths cannot be explained, most occur while the infant is sleeping in an unsafe environment.

There are three types of SUIDs:

- Sudden Infant Death Syndrome (SIDS) Sudden death of an infant, less than 1 year of age, that
 cannot be explained after a thorough investigation (i.e. autopsy, death scene investigation, case
 history review)
- Unknown Cause Sudden death of an infant, less than 1 year of age, that cannot be explained because a thorough investigation was not conducted and cause of death could not be determined.
- 3. Accidental suffocation /strangulation Death of an infant due to accidental suffocation/strangulation. Mechanisms that lead to accidental suffocation include, but are not limited to: suffocation by soft bedding, overlay (person rolls on top of or against an infant), wedging or entrapment (infant becomes trapped between two objects, i.e. wall or mattress) or strangulation (infant's head and neck become caught between crib railings)

Health Care Professionals provide a vital role in modeling Safe Sleep practices for infants and providing current, consistent education for parents and families.

Definition of bed:

- In the hospital: infant's own sleep space (bassinet, crib or isolette)
- At home: infant's separate sleep space (from other family members) with a firm mattress (crib, bassinet, pack 'n play)

Definition of Co-bedding:

- Co-bedding is placing infant in environment for sleep with the parent, a twin/ triplet, a sibling
 or pet.
- · Co-bedding is NOT recommended
- · Infants require a separate sleep space from the parent or siblings sleep space.
- · Initially, keeping the bassinet or crib in the same room as the parents should be considered.

PROCEDURE

 Hospitalized infants meeting eligibility criteria must be placed on their backs to sleep in a safe sleep environment.

Criteria for Safe Sleep Initiation:

- · Infant is greater than 32 weeks corrected gestational age
- · Infant is stable on room air or a low flow nasal cannula
- Infant has no congenital anomaly or neurological impairment requiring special positioning: e.g. micrognathia, myelomeningocele,

3/16; 6/17







Hospital policies support/facilitate safe sleep practices

Albany Medical Center - Safe Sleep for Hospitalized Infants Policy

Safe Sleep for Hospitalized Infants (AMC Specific)

· Infant is on full feeds (oral or gastrostomy)

Transition to safe sleep position/ environment occurs with developmental maturation:

- Once the infant reaches 50% oral intake for the day, the head of bed needs to be flat after each
 oral feed.
 - The head of bed can remain elevated after the tube feeding per AMC tube feeding procedure.
- Once the infant maintains temperature 24h after birth or 24h after being weaned from supplemental heat, the infant is swaddled with one blanket.
 - Swaddling (wrapping the infant in a light blanket) encourages the supine position
 - Commercial sleep sac can be used
 - Hats should not be used once thermoregulation achieved
 - No additional blankets/ positioning rolls in the bed

Infants with severe GE reflux are eligible for Safe sleep positioning & environment with the following recommendations:

- Parent/caregiver should hold the infant upright for 30 minutes after a feeding, if possible, and then place infant supine for sleep with the head of bed flat.
- GE reflux is not an indication for prone positioning.
- Guidelines for care at discharge should be made in collaboration with the medical team for infants with symptomatic GE reflux.

MONITORING AND CARE

Safe Sleep Environment in the hospital consists of:

- · Alone: Infant sleeping alone; No bed -sharing with parent or sibling
- · Back: Infant supine; No side-lying/ prone
- · Head of bed flat
- · Crib: No extra bedding, blankets or crib bumpers; No soft fluffy blankets
- · No stuffed toys in bed
- No developmental positioning aids (rolls, pillows, nests, wedges, Zflo)
- Use of a commercial sleep sack is preferred (over swaddling for providing warmth or once infant able to get out of swaddle blanket ~ 2 months of age)
- Swaddle should be with one blanket
- · Avoid overheating. Hats and headbands should not be used after initial transition period.
- Use pacifier once breastfeeding is established; Avoid using pacifier clips that attach to clothing

3. Healthcare professionals (RN, LPN, PCA, RT, Medical Providers, consultants (OT, PT, Speech), parents, caregivers and volunteers should:

- · Model Safe Sleep practices
- Educate parents/caregivers about Safe Sleep practices throughout the infant's hospitalization
- Consult Social Worker if parent states they have no separate sleep space available at home;
 There are programs available in some NYS counties to provide a pack 'n play.

3/16; 6/17







2

Hospital policies support/facilitate safe sleep practices

Albany Medical Center - Safe Sleep for Hospitalized Infants Policy

Safe Sleep for Hospitalized Infants (AMC Specific)

4. Parent/Caregiver Safe Sleep education includes:

- Alone
- Back
- · Crib environment
- Pamphlet: Follow the ABC's of Safe Sleep
- Video on Education channel

5. The following are additional recommendations that should be discussed during SIDS/SUID education with parents

- Share your room NOT your bed
 - o Infant requires own separate safe sleep space
 - o Infant should not co-bed with an adult, sibling or family pet.
 - Recommend initially keeping the bassinet or crib in the same room as the parents.
 - o Accidental suffocation can occur when infant sleeps in adult bed
- Only mattresses designed for specific product should be used; mattresses should be firm with no gap between mattress and the wall of the crib, pack 'n play or bassinet;
- Sitting devices (car seats, strollers, infant carriers) are not recommended for routine sleep, particularly for infants < 4 months of age
- · When infant exhibits signs of attempting to roll, swaddling should no longer be used.
- Breastfeeding is recommended and has been shown to reduce risk of SUID/SIDS. Consider pacifier use for nap time & bedtime once breastfeeding has been established
- Avoid smoking exposure around infant or their environment.
 - Exposure to second hand smoke is associated with increased risk of SIDS
 - Avoid alcohol and illicit drug use; in conjunction with bed-sharing, it places the infant at high risk of SIDS
- · Avoid use of commercial devices that are inconsistent with safe sleep recommendations
- Prematurity is a risk factor for SIDS
- · Immunizations reduce risk
- Frequent supervised tummy time should be provided when the infant is awake. Tummy Time helps the infant's head, neck, and shoulder muscles get stronger and helps to prevent flat spots on the head
- Once infant can independently roll over, the infant may remain in the sleep position they
 assume.

DOCUMENTATION

RN to document safe sleep practices and caregiver education in infant's medical record

3



3/16; 6/17





Hospital policies support/facilitate safe sleep practices

BronxCare Health System - Safe Sleep (SIDS/SUDS) Policy

BRONXCARE HEALTH SYSTEM PATIENT CARE SERVICES DEPARTMENT

Manual Code No: PCS-L&D-S-001

Page No: 1 of 6

Title: Safe Sleep (SIDS/SUDS)

Issued By: Patient Care Services Department

Effective Date: 2/2016 | Last Review Date: 9/18, | Last Revised Date: 9/18, 7/19

7/19

Distribution: Patient Care Services Manual, NICU, Maternity, Labor and Delivery, Pediatric,

Pediatric Ed & Ambulatory Clinics

PURPOSE:

- To establish and model consistent safe sleep practices for all Healthcare Professionals as recommended by the American Academy of Pediatrics (AAP)
- To provide parents and all infant caregivers with consistent education recommended by the American Academy of Pediatrics on safe sleep positions and environment.

POLICY:

- All healthcare professionals and personnel will adhere to safe sleep practices in all
 Maternal Child Health units and the Pediatric ED. Education for parents/caregivers will
 be initiated in the prenatal period (Prenatal ambulatory clinics), continued during the
 mother's maternal hospitalization and throughout the infants first year of life and
 reinforced at each pediatric outpatient visit for Bronx Care Health System patients.
- All education must be documented with validation of understanding from parent/caregiver.
- All Nursing staff hired to work in the Maternal Child Health departments will be
 educated on the AAP recommendations of Safe Sleep and the Safe Sleep education that
 will be provided to all parents/caregivers on orientation and annually.
- Nurse rounding on in-patient units; Maternity, NICU and Pediatrics will include ensuring nothing but baby is in bassinet/crib.

DEFINITION:

Sudden Infant Death Syndrome (SIDS) - infant death up to 1 year of age, that cannot be explained after a thorough case investigation, including autopsy

Sudden Unexpected Infant Death (SUID) - term used to describe any sudden and unexpected death, whether explained or unexplained (including SIDS) during infancy. Explained cases includes, suffocation, asphyxia, entrapment, infection, ingestions, metabolic diseases, cardiac channelopathies and trauma.





Hospital policies support/facilitate safe sleep practices

BronxCare Health System - Safe Sleep (SIDS/SUDS) Policy

Safe Sleep (SIDS/SUDS)

PROCEDURE:

Labor & Delivery and Maternity:

- All infants > 32 weeks will be placed on their "back to sleep" with head of the bed flat. Note: Exception: Physician order with documented explanation.
- 2. Nothing should be in the bassinet except baby.
- 3. Rooming- in is recommended without bed sharing.
- If a baby is found in bed with a sleeping mother/parent, the baby should be placed in the bassinet, or brought to the Nursery and safe sleep reeducation should be done and documented.
- 5. Encourage exclusive breastfeeding.
- 6. Promote skin to skin bonding while mother/parent is awake, but ensure the following
 - Baby's face can be seen
 - · Head is in "sniffing" position
 - Nose and mouth is not covered head is turned to one side
 - · Neck is straight, not bent
 - · Shoulder's and chest face mother's
 - Legs are flexed
 - Baby's back is covered with a blanket
 - While in delivery room, mother/baby is continuously monitored and regularly on post-partum
- Pacifier use is recommended throughout infancy during sleep time.
 Note: For Breastfed Infants, avoid pacifier until breastfeeding is firmly established.
- 8. Infant swaddling should be no higher than shoulder level.
- Infants should be placed as close to the foot (feet to foot) of the bassinette as possible to prevent the blanket from covering the infants face.
- 10. Hats should not be placed on infant's head, unless needed for temperature instability.
- 11. All healthcare professionals must emulate safe sleep practices.
- All mother's/parents/caregivers must receive verbal and written safe sleep education and must view the safe sleep video prior to discharge.







Hospital policies support/facilitate safe sleep practices

BronxCare Health System - Safe Sleep (SIDS/SUDS) Policy

Safe Sleep (SIDS/SUDS)

Safe Sleep Practices Specific to NICU

- All NICU babies that are medically stable (in bassinet) should be placed "back to sleep" as soon as possible, as they are at increased risk of SIDS.
- Education for "Safe Sleep" practices will be initiated and documented at the time of admission for all NICU parents/caregivers. Preterm parents must be counseled about the importance of supine sleeping in preventing SIDS.
- Some NICU babies may require special positioning due to medical/neurological/ congenital anomalies. Parents/caregivers should be told why the infant is not on their back. Infant position should be documented in the EMR.

Documentation

- Document the infant's sleep position every shift on the Newborn Nursery, NICU and Pediatric Flow sheet.
- 2. Any position other than "back to sleep" must be accompanied by a documented rationale.
- 3. Document all parental/caregiver education, including Safe Sleep video was viewed.
- 4. Document parental/caregiver understanding of Safe Sleep practices.

Parent/Caregiver Education: The following recommendations must be provided to all parents/caregivers with its rationale as to how it affects safe sleep. All Safe sleep education provided to parents/caregivers must be documented in the EMR with parent/caregivers acknowledgement of understanding or lack of understanding.

- Back to sleep for every sleep until 1 year of birth. While infants will always be placed on their backs to sleep, when an infant can easily turn over from back to front and front to back, they can remain in whatever position they prefer to sleep
- Inform parents that the supine position, "back to sleep" does not increase the risk of choking and aspiration.
- 3. Side lying is not safe, as the risk of rolling to the prone position is increased.
- 4. Use a firm sleep surface, no gaps between mattress and side of bassinet/crib.
- Keep soft objects and loose bedding away from the infant's sleep area; reduces SIDS, suffocation and entrapment, enforce nothing but baby in sleep area.
- Room sharing without bed sharing is recommended for the first year of life, but at least for the first 6 months.
- 7. Pregnant women should receive regular prenatal care.

Page 3





Hospital policies support/facilitate safe sleep practices

BronxCare Health System - Safe Sleep (SIDS/SUDS) Policy

Safe Sleep (SIDS/SUDS)

- Sitting devices, such as car seats, strollers, swings, infant carriers and infant slings should not be used for routine sleep, particularly for infants younger than 4 months.
- When infant slings or cloth carriers are used, ensure that the infant's head is visible, and the nose and mouth are clear of obstructions.
- Avoid smoke exposure during pregnancy and after birth; smoking is the second most frequent cause of SIDS/SUIDS.
- 11. Avoid alcohol and illicit drug use during pregnancy and after birth.
- Encourage exclusive breastfeeding for 6 months; breastfeeding has been shown to reduce the risk of SIDS.
- 13. Inform parents to offer a pacifier at nap time and bedtime; however do not force on infant. For breastfed infants, pacifier introduction should be delayed until breastfeeding is firmly established.
- 14. Avoid overheating, no more than one extra layer than an adult.
- Instruct mother/parent to swaddle baby no higher than axillary and to stop swaddling once baby can roll over.
- Awake Tummy time is recommended, but must be supervised at all times.
- 17. Only one infant will be placed to sleep in each crib/bassinet.
- 18. Bibs and pacifiers should not be tied around an infant's neck or clipped to clothing when sleeping.
- 19. Infants should be immunized in accordance with AAP and CDC recommendations.
- 20. Do not use home cardiorespiratory monitors as a strategy to reduce the risk of SIDS.

REFERENCES:

The American Academy of Pediatrics Policy Statement, October 2016

SIDS and Other Sleep-Related Infant Deaths: Updated 2016 Recommendations for a Safe Infant Sleeping Environment

Task Force on Sudden Infant Death Syndrome

Page 4





Hospital policies support/facilitate safe sleep practices

BronxCare Health System - Safe Sleep (SIDS/SUDS) Policy

SIGNATURE PAGE	
RECOMMENDED BY:	
Theresa Uva, MS, RN Director of Nursing, MCH/Med-Surg	
APPROVED BY:	
Patricia Cahill, MPA, RN Vice President, Patient Care Services/CNO	8/27/19 Date
Peter Sherman, MD, MPH Chairman, Department of Pediatrics	8/19/19 Date
Magdy Mikhail, MD, FACOG, FACS, FRCOG, FRCS(Ed) Director of Neonatal Intensive Care Unit	8/15/19 Date
Barbara K. Russell, D.O. Chief of Clinical Neonatology	8/1/2519 Date
Mairead O'Regan, RN Director of Nursing, Emergency Services	08- 20- 2019 Date
Page 5	





Hospital policies support/facilitate safe sleep practices

BronxCare Health System - Safe Sleep (SIDS/SUDS) Policy

8/20/19 Date 8/20/19 Date
8/20/19 Date





Hospital policies support/facilitate safe sleep practices

Crouse Hospital - Safe Sleep for Newborns Policy

Crouse Hospital Policy & Procedure Sleep Safe for Newborns Lead Author: Marti Stoecker PPPG #: P0092 Effective Date: 01/04/17 Page 1 of 2

General Information

Policy Name: Safe Sleep for Newborns

PPPG Category: Area Specific: Women's and Children's Services

Applies To: Units where infants reside

Key Words: Safe Sleep, Bed Sharing, Co-Bedding Associated Forms & PPPGs: Breastfeeding Policy

Original Effective Date: 02/22/16

Current Version's Effective Date: 1/4/2017 Review & Revision Dates: 01/04/17

Policy

Safe sleeping practices will be implemented, role modeled and educated to while the infant is hospitalized.

Procedure

The American Academy of Pediatrics recommends for prevention of death from sleep related causes including Sudden Infant Death Syndrome (SIDS) that an infant sleeps in his/her own crib, as close to parent as possible, but not in the parent's bed.

All infants will be placed supine, with the head of the crib flat for all naps and night time sleep, unless there is a specific provider order to do otherwise.

Infants need to sleep on firm surface with a tightly fitted sheet.

Avoid overheating infants; recommendations include one layer more than adult is comfortable in. Sleep Sacks are recommended. We model safe sleep in the hospital, by utilizing the Sleep Sack when able. If infant is not maintaining temperature you may swaddle baby in receiving blanket and then in place sleep sack.

Multiples will not be allowed to co-bed.

If primary care giver has used medications impairing their ability to arouse, the baby can either stay in the room with another adult or may go to the nursery so the primary caregiver can rest.

Pacifiers have been proven to help with prevention of SIDS. Breastfeeding infants are only given pacifiers in the newborn period to decrease pain during procedures, for specific medical reasons or upon specific request of the mother. The NICU also uses pacifiers for non nutritive sucking see breastfeeding policy for specifics.

If breastfeeding, pacifiers should not be introduced until breastfeeding is established roughly 2-4 weeks of age.

Parents of all infants discharged from the newborn nursery or NICU are educated on safe sleep and given information on safe sleep, and will be given an opportunity to ask questions about safe sleep during their stay and at discharge. Parents will be given information on interventions that may reduce the risk of SIDS, such as immunizations and breast feeding.





Hospital policies support/facilitate safe sleep practices

Crouse Hospital - Safe Sleep for Newborns Policy

Crouse Hospital Policy & Procedure Sleep Safe for Newborns Lead Author: Marti Stoecker PPPG #: P0092 Effective Date: 01/04/17 Page 2 of 2

Tenants for Home:

Environment should be non smoking.

An infant should not share a bed or sleeper chair with another adult, child or animal.

Infants less than one year old should sleep alone, on their back, and in a crib with firm mattress and fitted sheet in the parents room.

Remove all blankets, comforters, and toys from your baby's sleep area (this includes but is not limited to loose blankets, bumpers, pillows and positioners).

The American Academy of Pediatrics states importance of using wearable blanket (sleep sack) instead of loose blankets.

Offer pacifier when putting baby to sleep. If breastfeeding introduce pacifier after one month, when breastfeeding is established.

After feedings put baby back to sleep in separate safe sleep area.

Parents will be educated on the benefits of "tummy time" to promote motor development, facilitate upper body muscles and avoid positional plagiocephaly. The infant should be observed at all times during "tummy time".

Area should be free of hazards such as dangling cords, wires, or window coverings to prevent strangulation risk. Infants should NOT sleep in infant swings, car seats, infant seats due to the risk of positional obstruction of their airways.

NICU Specific Guidelines:

Begin transitioning infants to a supine sleep position at 32 weeks, when medically appropriate. Transition includes:

- · Head of the bed flat
- Safe sleep clothing (onesie, and/or sleeper and swaddled with 1 receiving blankets and/or a sleep sack)
- Weaned from all developmental care products <u>PRIOR</u> to being placed in an open crib, unless medically indicated.

Primary Sources

AAP Task Force on Sudden Infant Death Syndrome. SIDS and Other Sleep-Related Infant Deaths: Updated 2016 Recommendations for a Safe Infant Sleeping Environment. *Pediatrics*. 2016; 138(5):e20162938.

Moon, R., Darnell, R., Goodstein, M., & Hauck, F. (2011). SIDS and other Sleep-related Infant Deaths: Expansion of the recommendations for a safe infant sleeping environment. Pediatrics, 128 (5), e1341-e1367.

Varghese, S., Gasalberti, D., Ahern, K., & Chang, J. (2015). An analysis of attitude toward infant sleep safety and SIDS risk reduction behavior among caregivers of newborns and infants. *Journal of Perinatology*, 1-4.

Definitions

- SIDS (Sudden Infant Death Syndrome): the sudden death of an infant less than 1 year of age that cannot be
 explained after a thorough investigation is conducted, including an autopsy.
- Tummy Time: the practice of placing an infant prone during awake periods in order to promote upper body strength and development of core muscles.

Diagrams & Illustrations

Not Applicable







Hospital policies support/facilitate safe sleep practices

Glens Falls Hospital - Infant Safe Sleep Practices Policy



Title: Safe Sleep Practices, Infant

Area: Women's & Children's Services Page: 1 of 2

Effective Date: March 27, 2017

Scope: Independent

Purpose: To insure that all parents are taught required Safe Sleep practices in an effort to reduce

sleep-related infant deaths

Definitions: Safe Sleep is a term referring to evidence based measures related to newborn sleep

positions and environments that reduce the risk of sleep related infant deaths.

Policy

Providers and staff will provide education to all parents and model infant safe sleep practices as recommended by the American Academy of Pediatrics. Staff responsible for the care of infants will be educated on and accountable for practicing infant safe sleep practices.

Procedure:

All infants will be placed in cribs in a manner consistent with the ABC's of safe sleep. Infants in the Special Care Nursery may be placed in positions other than supine when determined to be necessary and are on continuous cardio-respiratory monitoring.

Parents will be taught the ABC's of safe sleep prior to the nurse leaving parents unattended with their newborn at the conclusion of the recovery period.

Safe sleep practices should be reinforced throughout the hospital stay through modeling and use of educational materials.

Safe sleep should be reinforced at the time of discharge using teach back method of validating understanding.









Hospital policies support/facilitate safe sleep practices

Glens Falls Hospital - Infant Safe Sleep Practices Policy

FOR INTERNAL USE ONLY

Policy Tracking Form:

Name of Policy: Safe Sleep Practices, Infant

Replaces Policy:

Contact Person Name: Diane Kerchner, RN, MS

Title: Director, Women's & Children's Service

Effective Date: March 27, 2017

References: SIDS Risk Reduction: Curriculum for Nurses

US Department Health and Human Services; National Institutes of Health; Eunice Kennedy Shriver National Institute of Child Health and Human

Development

Moon, R.Y. (updated 2016) SIDS and Other Sleep-Related Infant Deaths

American Academy of Pediatrics (2016, October), Recommendation for Safe Infant Sleeping Environment; (Task Force on Sudden Infant Death Syndrome)

Origination Date: March 27, 2017

Revision Dates: Reviewed Dates:

Signature(s): Donna J. Kirker, RN, MS, NEA-BC

Title: Vice President Patient Services/Chief Nursing Officer

2







Hospital policies support/facilitate safe sleep practices

Good Samaritan Hospital Medical Center - Safe Sleep/Crib Safety Policy

GOOD SAMARITAN HOSPITAL MEDICAL CENTER NURSING DEPARTMENT POLICY AND PROCEDURE MANUAL

TITLE: Safe Sleep/ Crib Safety

ORIGINAL DATE OF ISSUE: 0 9/15
Presented at Clinical Practice Council: 09/15
Approved by Executive Council: 01/16

PAGE 1 of 3

Physician Order: Yes □ No X

Consent: Yes □ No X

<u>Purpose:</u> To expand the Recommendations from the American Academy of Pediatrics safe sleep environment and to reduce the risk of all sleep related infant deaths to include SIDS. To provide a uniform model hospital policy for healthcare providers that serves the newborn and pediatric population under 1 year old

Policy Statements: A major decrease in the incidence of SIDS occurred when the American Academy of Pediatrics released its initial recommendation in 1992 that infants be placed in a non-prone position for sleep. The AAP has expanded its recommendations to include a safe sleep environment, which reduces the risk of all sleep-related infant deaths, including SIDS. GSHMC supports the safe infant sleep environment by training the staff caring for infants under 1 year old and educating the parents as recommended by the New York State DOH and the AAP/

SAFE SLEEP

PROCEDURE	KEY POINT	
Sleep Position: The nurse will access all infants > 32 weeks for placing the infant on his/her back for the first year unless otherwise ordered by the physician. The nurse will educate the caretaker of this sleep position.	 Side sleeping is no longer advised and should be used only if there is a physician order. The flat supine sleeping position does not increase the risk of choking and aspiration in infants, even those with GE reflux. 	
Sleep Surface: The nurse will make sure Mattress is firm and maintained its shape and fits snuggly in the crib. Nurse will educate the caregiver that any gaps around crib mattress will provide areas that a baby can become trapped in and/or suffocate	 Mattresses should be firm. Soft mattresses will change shape or conform to the weight of the baby's head and body and become an obstruction to the airway. Infant should not sleep on waterbed, sofa or pillow. 	

1





Hospital policies support/facilitate safe sleep practices

Good Samaritan Hospital Medical Center - Safe Sleep/Crib Safety Policy

Bedding: The nurse will maintain the bassinette/crib free of all soft objects and loose bedding. No stuffed animals, blankets, quilts, sheepskins, pillows, blanket rolls. The nurse will educate the care giver to keep infants crib free of clutter.	 Soft objects can easily change position in a crib and become an obstruction to the airway. Without proper neck control and maturity of the airway, an infant is not able to change position away from these obstructions while asleep.
Overheating/Over-bundling Healthcare providers will avoid overheating or over-bundling infant. Infants should be dressed appropriately for the hospital environment, with no more than one additional layer than an adult would wear to be comfortable If swaddling is needed for comfort or thermoregulation, swaddle below the axilla. Kangaroo Care or skin —to-skin is another method of thermoregulation but should be used only when mother is awake. Infant's head should be uncovered during sleep. The healthcare provider will educate caretakers on overheating/ over bundling methods. Sleeping Environment: Nurses will ensure room sharing without bed sharing is maintained. (Rooming In) Nurses will encourage the infant's sleep area close to, but separate from, where patient sleeps and that the Infant is be placed in bassinette to sleep. Nurses will educate the caregivers the importance	 Infants are sensitive to extremes in body temperature and cannot easily regulate body temperatures well Infants who are overheated with heavy clothes, blankets have increased risk of SIDS Teach parents to evaluate infants for signs of overheating, such as sweating or the chest feeling hot to touch. Hats and bonnets can promote heat retention and CO2 accumulation around the face from increased breath rate while asleep. Bed sharing with anyone, including parents, other children and particularly multiples is not safe. Pets also pose a threat to sleeping infants. Adult beds are not designed to meet federal safety standards for infants
NICU: Healthcare providers should model and implement all SIDS risk reduction recommendations as soon as the infant is clinically stable and significantly before anticipated discharge. Remove developmental aids as appropriate. Avoid commercial devices marketed to reduce the risk of SIDS .i.e. wedges, positioners, special	Inform parents that there is no evidence or that these devices reduce the risk of SIDS or suffocation, or that they are safe.
Back to Sleep Healthcare providers will educate caregivers/parents on the importance of following all recommendations for Safe Sleep	Sleeping on the back carries the lowest risk for SIDS. Ensure all recommendations are understood by caregivers/parents with





Hospital policies support/facilitate safe sleep practices

Good Samaritan Hospital Medical Center - Safe Sleep/Crib Safety Policy

well before discharge will ensure that prior to discharge, all parents/caregivers are provided with educational material approved by hospital. Nurses will document in EMR all verbal and written instruction to parents/caregivers.	consistent instructions given prior to discharge.
--	---

Reference:

- M American Academy of Pediatrics, Task Force on Sudden Infant Death Syndrome. (2011). SIDS and other sleep-Related Infant Deaths: Expansion of Recommendations for Safe Infant Sleeping Environment. *Pediatrics*, 128 (5), 1030-1039
- * www.Healthy?Children.org;Pediatrics Journal/a-Parents Guide-to- Safe-Sleep.aspx (2012)
- M Infant Death Syndrome After Initiation of Back –to-Sleep Campaign. Pediatrics, 129, 630-638
- ※ U.(2012) Bed Sharing and the Risk of Sudden Infant Death Syndrome: Can We Resolve the Debate: Journal of Pediatrics, 160, 44-48

3







Hospital policies support/facilitate safe sleep practices

HealthAlliance and Westchester Medical Center Health Network - Infant Positioning / Safe Sleeping Practice Policy



Policy: Infant Positioning / Safe Sleeping Practice

Approver: OB Nurse Director

Initiated: 4/2013 Last Approved Date: 5/2017

Reference: SIDS and Other Sleep-Related Infant Deaths: Evidence Based for 2016 Updated

Recommendations for a Safe Infant Sleeping Environment. American Academy

of Pediatrics.

NYS Department of Health Safe Sleep for Baby. https://www.health.ny.gov/publications/0672/

Responsible Department(s): OB Nursing

1.0 **DEFINITIONS:** None

2.0 POLICY:

- 2.1 To establish guidelines and parameters for infant positioning.
- 2.2 To establish appropriate and consistent parental education on safe sleep positions and environment.
- 2.3 To establish consistent safe sleep practices by healthcare professionals for infants prior to discharge.
- 2.4 To comply with AAP Guidelines for infant safe sleep practices and providing education for parents relating to sudden infant death syndrome and sudden unexpected death of infants.
- 2.5 Policy Statement:
 - 2.5.1 Sudden unexpected infant death (SUID), also known as sudden unexpected death in infancy (SUDI), is a term used to describe any sudden and unexpected death, whether explained or unexplained (including sudden infant death syndrome [SIDS] and ill-defined deaths), occurring during infancy. SIDS remains the leading cause of postneonatal (28 days to 1 year of age) mortality.
 - 2.5.2 Healthcare professionals have a vital role in educating parents and families regarding Safe Sleep practices. As important role models, healthcare professionals are critical in communicating SIDS risk reduction strategies to parents and families, and by practicing safe sleep practices while infants are still in the hospital.
 - 2.5.3 The American Academy of Pediatrics recommends a safe sleep environment that can reduce the risk of all sleep-related infant deaths. Recommendations for a safe sleep environment include supine positioning, use of a firm sleep surface, room-sharing without bed-sharing, and avoidance of soft bedding and overheating. Additional recommendations for SIDS risk reduction include avoidance of exposure to smoke, alcohol, and illicit drugs; breastfeeding; routine immunizations; and use of a pacifier.







Hospital policies support/facilitate safe sleep practices

HealthAlliance and Westchester Medical Center Health Network - Infant Positioning / Safe Sleeping Practice Policy

3.0 RELATED POLICIES: None

4.0 PROCEDURE:

- 4.1 Infants in the Newborn Nursery or Rooming-in:
 - 4.1.1 Place all infants on their backs to sleep.
 *Infants with a medical contraindication to supine sleep position (i.e. congenital malformations, upper airway compromise, and severe symptomatic gastroesophageal reflux) should have a physician's order along with an explanation documented.
 - 4.1.2 A firm sleep surface should be used (firm mattress with a thin covering).
 - 4.1.3 Keep soft objects, such as pillows, pillow-like toys, quilts, comforters, sheepskins, and loose bedding, such as blankets and non-fitted sheets, away from the infant's sleep area to reduce the risk of SIDS, suffocation, entrapment, and strangulation.
 - 4.1.4 If an infant is found in bed with a sleeping mother/parent, the infant should be placed in their bassinet. The mother/parent should then be re-educated on safe sleep practices.
 - 4.1.5 All efforts should be made to assist mom in remaining skin-to-skin for as long as she desires as mother/baby separation can impact breastfeeding success.

5.0 DOCUMENTATION/EDUCATION:

- 5.1 Document the infant's position on the Newborn EMR documentation
- 5.2 Family/Parental Teaching: All parents/caregivers will be educated on SIDS and safe sleep environment and positioning:
 - 5.2.1 All healthy infants should be placed on their backs to sleep.
 - 5.2.2 It is recommended that infants sleep in the parents' room, close to the parents' bed, but on a separate surface. A safety-approved infant's crib, portable crib, bassinette, or play yards should be placed in the parents' bedroom, ideally for the first year of life, but at least for the first 6 months.
 - 5.2.3 All infants should be placed on a firm sleep surface. Mattress should be firm with a well fitted sheet. Nothing should be in the crib, portable crib, bassinette, play yards except for the baby keep soft objects such as pillows, pillow-like toys, quilts, comforters, sheepskins, and loose bedding, such as blankets and non-fitted sheets, away from the infant's sleep area to reduce the risk of SIDS, suffocation, entrapment, and strangulation.
 - 5.2.4 Bumper pads are not recommended; they have been implicated in deaths attributable to suffocation, entrapment and strangulation and, with new safety standards for crib slats, are not necessary for safety against head entrapment.
 - 5.2.5 Never place or leave a sleeping infant on a couch, sofa, recliner, cushioned chair, waterbed, beanbag, soft mattress, air mattress, pillow, synthetic/natural animal skin, or memory foam mattress.
 - 5.2.6 Sitting devices, such as car seats, strollers, swings, infant carriers, and infant slings, are not recommended for routine sleep in the hospital or at home, particularly for young infants.
 - 5.2.7 Breastfeeding is associated with a reduced risk of SIDS
 - 5.2.8 Avoid bed sharing with the infant.

Risk of bed sharing:

- 5.2.8.1 Adult beds do not meet federal standards for infants. Infants have suffocated by becoming trapped or wedged between the bed and the wall/bed frame, injured by rolling off the bed, and infants have suffocated in bedding.
- 5.2.8.2 Infants have died from suffocation due to adults rolling over on them.





Hospital policies support/facilitate safe sleep practices

HealthAlliance and Westchester Medical Center Health Network - Infant Positioning / Safe Sleeping Practice Policy

- 5.2.8.3 Sleeping with an infant when fatigued, obese, a smoker, or impaired by alcohol or drugs (legal, or illegal) is extremely dangerous and may lead to the death of an infant.
- 5.2.9 Use one-piece sleepers, do not use blankets.
- 5.2.10 There is no evidence to recommend swaddling as a strategy to reduce the risk of SIDS. If swaddling is used, infants should always be placed on the back. When an infant exhibits signs of attempting to roll, swaddling should no longer be used.
- 5.2.11 Avoid the use of commercial devices marketed to reduce the risk of SIDS.
- 5.2.12 Do not rely on home baby monitors.
- 5.2.13 Avoid overheating and head covering.
- 5.2.14 Try using a pacifier (after breastfeeding has been well established) at nap times and at bedtime. Do not force an infant to take a pacifier if he/she refuses. If the pacifier falls out after the infant is asleep, it does not need to be put back in.





Hospital policies support/facilitate safe sleep practices

Kaleida Health - Safe to Sleep Practices and Sudden Infant Death Syndrome (SIDS) Prevention for the Neonate/Infant Policy

Kalei	da Health	Title: Safe to Sleep Practices and Sudden Infant Death Syndrome (SIDS) Prevention for the Neonate/Infant	# NEO.10
0 0	POLICY	Owner: Newborn/Neonatal Standards	Issued: 12/8/08

Statement of Purpose

Sudden infant death syndrome (SIDS) is a sudden and unexplained death that usually occurs while the infant is asleep during the first year of life. An infant between the ages of 1 and 4 months is at the highest risk. Although there is no conclusive research on the cause(s) of SIDS, safety measures such as placing the neonate/infant on his or her back when sleeping and other safe sleep guidelines have been shown to reduce the incidence of SIDS.

II. Audience

All staff providing care for neonates/newborn and infants up to a year of age

III. Instructions

- A. Recommendations for safe sleep
 - Place infant in supine position for every sleep period until 1 year of age. Side
 sleeping is not considered safe and is not recommended. Once infant can roll
 from supine to prone and prone to supine, do not disturb infants' sleep. However,
 continue to place infant supine to initiate sleep. Do not use rolled up blankets or
 other positioning devices to prevent infant from rolling.
 - **Keypoint: The supine position may be contraindicated in certain conditions such as spina bifida.
 - **Keypoint: In the hospital, while on monitors infants may be placed prone to improve ventilation and for the purpose of repositioning an infant with little movement. When deemed appropriate by the provider, the infant will be placed supine to model best practice for the parents in preparation for discharge.
 - Infant should sleep in a crib by him or herself. The crib should be covered with a
 fitted sheet and be free of soft or loose materials such as pillows, sheepskin,
 stuffed animals, quilts, bumper pads, and other positioning devices.
 - Infants who are swaddled should have the blanket come no higher than the shoulders with the hands free near the face. The blanket should be loosely wrapped to avoid reducing functional lung capacity.
 - **Keypoint: Once the infant can roll over on its own do not swaddle.
 - Avoid overheating. If the infant's chest feels warm to the touch or the infant is sweating, the infant is likely overheated and should be less layered. Avoid covering of the face or head.
 - Room sharing without bed sharing is recommended. Parents should be instructed to place the infant in his or her crib if the parent becomes drowsy.
 When rooming in, the neonate needs to sleep in the crib and not in the parent's bed.
 - Smoke exposure is known to be associated with SIDS. Avoid placing infant in crib with blankets or stuffed animals with a smoke odor. Parents should be educated to avoid holding an infant while wearing clothes that smell like smoke.

Page 1 of 2







Hospital policies support/facilitate safe sleep practices

Kaleida Health - Safe to Sleep Practices and Sudden Infant Death Syndrome (SIDS) Prevention for the Neonate/Infant Policy

Title: Safe to Sleep Practices and Sudden Infant Death Syndrome (SIDS) Prevention for the Neonate/Infant

NEO.10

A patient gown can be provided to shield the infant from third hand smoke exposure.

- Offer a pacifier to the infant for sleep times. If the pacifier falls out of mouth after the infant is asleep, do not replace.
 - **Keypoint: For the breast feeding infant, pacifiers should not be offered until breastfeeding has been established, typically 2-3 weeks of age.
- Parents should be educated that immunizations and breastfeeding are associated with lower SIDS rates.
- B. Document education provided to parents or caregivers regarding safe sleep practices.
- IV. Approved by
 Nurse Policy Council
 Nurse Executive Committee

11/08, 1/14, 6/8/16 12/08, 5/6/14, 6/15/16

V. References (Include evidence based research, Kaleida Health policy, and regulation as applicable) March of Dimes. (June 2015). Safe sleep for your baby. Retrieved April 27, 2016.

Moon, R., Darnall, R., Goodstein, M., and Hauck, F. (2011). SIDS and other Sleep-Related Infant Deaths: Expansion of Recommendations for a Safe Infant Sleeping Environment. *Pediatrics*. 128(5), 1341-1358.

Safe to Sleep Public Education Campaign (Updated September 23, 2013) National Institutes of Health Eunice Kennedy Shriver National Institute of Child Health and Human Development. Retrieved November 26,2013.

Version History:

Effective Date:	Reviewed/ Revised	
7/5/16	Revised	
10/13	Revised	

Kaleida Health developed these Policies, Standards of Practice, and Process Maps in conjunction with administrative and clinical departments. These documents were designed to aid the qualified health care team, hospital administration and staff in making clinical and ono-clinical decisions about our patients' care and the environment and services we provide for our patients. These documents should not be construed as dictating exclusive courses of treatment and/or procedures. No one should wew these documents and their bibliographic references as a final authority on patient care. Variations of these documents in practice may be warranted based on individual patient characteristics and unique clinical and non-clinical circumstances. Upon printing, this document will be valid for 6/26/2019 only. Please contact Taylor Healthcare regarding any associated forms.

Page 2 of 2





Hospital policies support/facilitate safe sleep practices

Kaleida Health - Developmental Care of the Infant Policy

Kaleid	a Health	Title: Developmental Care of the Infant	# PED.13
Na raicia	POLICY	Owner: Pediatric Standards Committee	Issued: 9/10/01

I. Statement of Purpose

This policy outlines the nursing management of the infant (under one year of age) while hospitalized, focusing on the developmental needs of the child in a family centered environment. Erikson's developmental stage for infants is Trust vs. Mistrust. This stage covers the ages of birth to 18 months. During this period children develop a sense of trust when caregivers provide reliability, care, and affection.

II. Audience

Acute, Critical and Long Term Care

III. Instructions - (Outline necessary steps for consistent completion of process/ procedure)

A. Supportive Data

Infancy (birth-12 months) is a time of great physical and cognitive growth. The infant's nervous system and other organ systems become more closely regulated and less variable in function than at birth. The primary caregiver and the infant establish a bond and a mutually satisfying relationship that enables the infant to learn to trust.

B. Assessment/Data Collection

- 1. Assessment
 - Utilize treatment room for procedures to maintain the infant's room as a safe place.
 - Prioritize care, performing the least invasive procedure first (i.e. obtain a respiratory rate prior to disturbing the child.

2. Data Collection

- Use appropriately sized equipment (i.e. a blood pressure cuff should be 2/3 the length of the child's upper arm and wrap around the circumference of the arm).
- Interpret lab values and vital signs based on age and size appropriate parameters.
- c. Use a pain scale appropriate to the child's developmental level (i.e.
- Use PÁWS scales during assessment to determine immediate awareness of patient deterioration.

C. Care and Management

- Encourage the development of trust
 - Provide a sense of security by holding, cuddling, swaddling and/or cooing.
 - b. Allow active participation of the primary caregiver.
 - **Keypoint: Stranger anxiety begins around 6 months of age.
 - c. Provide consistency in staff to allow for continuity of care.
 - Meet physical needs immediately.

Page 1 of 4







Hospital policies support/facilitate safe sleep practices

Kaleida Health - Developmental Care of the Infant Policy

Title: Developmental Care of the Infant

#PED.13

- e. Offer facial and simple verbal clues.
- f. Maintain a calm, relaxed and reassuring manner.
- g. Attempt to keep routines unchanged (i.e. naptime, diet, meal time as appropriate).
- Encourage age-appropriate developmental skills (i.e. holding a bottle, fingerfoods crawling)
 - a. Offer age-appropriate distractive toys (i.e. rattles, mobiles, soft toys)
 - b. Provide a variety of bright colored toys with musical sounds
 - Use age-appropriate positioning alternatives (i.e. nip-nap, high chair, swing)

Manage pain

- Avoid intrusive procedures when possible (i.e. axillary temperatures are the preferred method).
- Pain in a newborn is demonstrated by a total body reaction. The newborn is easily distracted. Later in infancy, pain is a localized reaction. The infant may become uncooperative and offer physical resistance.

D. Safety

Environment

- Constant vigilance, awareness, and supervision are essential as the child gains increased motor and manipulative skills that are coupled with an insatiable curiosity about the environment.
- Do not leave the infant unsecured (i.e. use straps between the legs and around the lap).
- Prevent access to unsafe areas (i.e. stairways, tubs, medications, cleaning supplies, plastic bags, water).
- d. Never leave an infant on a raised, unguarded surface.
- e. Assure appropriate size crib and mattress. When the infant is not under close supervision side rails should be in full up position. If the infant is in a climber crib upper side rails should be in the down position.
 - **Keypoint: Any infant that is developmentally capable of pulling themselves to an upright position or crawl is placed in a climber crib whenever not under direct supervision.
- Monitor for risk of strangulation from objects in the environment (i.e. tubes, cords). Never attach a pacifier to the patient with a string.

g. Inspect toys for small, removable parts. Nutrition

- a. Hold infant in an upright position during feeding. Do not prop bottle.
- Exercise caution when feeding solid foods, large chunks can be aspirated

Sleep

2.

- a. Always place the infant (up to 1 year of age) on their back to sleep.
- b. Crib should be free of pillows, blankets and other soft objects.
 - Infants should not sleep in bed with adults

Nursing Care

- Utilize arm boards (appropriate size) for intravenous sites to prevent accidental dislodgement.
- Do not refer to medications as candy.

E. Infection Control

 Wash hands, minimally, prior to entering the room, before and after patient care interventions and when exiting the room.

Page 2 of 4







Hospital policies support/facilitate safe sleep practices

Kaleida Health - Developmental Care of the Infant Policy

Title: Developmental Care of the Infant

#PED.13

- 2. Adhere to standard precautions and any additionally required isolation.
- Convey the importance of good hand washing for all caregivers, including parents or guardians.

F. Patient/Family Education

- . Environment
 - Teach parents to use the side rails and assure they are securely up before leaving the child's side.
 - Reinforce the importance of proper supervision.
 - Reinforce safety in the home/hospital environment and the importance of a childproof environment.
 - Instruct on car seat safety.
- 2. Sleep Review safe sleep with parents/caregiver
 - a. Firm mattress and fitted sheet
 - b. Do not use pillows, blankets, crib bumpers, etc.
 - c. Keep soft objects, toys and loose bedding out of sleep area
 - d. Do not smoke or let anyone else smoke around the infant
 - e. Do not cover the infant's head
 - f. Always place infants up to one year of age on their back to sleep
 - g. Dress the infant in warm clothes do not use a blanket
 - h. Infants should NOT sleep in the same bed, couch, chair, etc. as adults

G. Documentation

Include the developmental level in the individual plan of care in the electronic medical

IV. Approved by - (Include date)

 Pediatric Standards
 8/01, 7/07, 2/12

 Nurse Policy Council
 8/14/07, 3/12

 Nurse Executive Committee
 9/01, 9/7/07, 4/12

V. References (Include evidence based research, Kaleida Health policy, and regulation as applicable) Ball, J. W., Binder, R.C., & Cowen, K. J. (2014). Child health nursing: Partnering with children

and Families (3rd ed.). Upper Saddle River, NJ: Pearson Education.

Hockenberry, M. J. & Wilson, D. (2011). Wong's nursing care of infants and children (9th edition). St. Louis, MO: Elsevier

Mosby's Nursing Skills Online. Elsevier. Revised 2015.

Version History:

Effective Date:	Reviewed/ Revised
8/21/17	Reviewed no changes
6/22/15	Reviewed no changes
2/12	Reviewed no changes
7/07	Revised
1/04	Reviewed no changes

Kaleida Health developed these Policies, Standards of Practice, and Process Maps in conjunction with administrative and clinical departments. These documents were designed to aid the qualified health care team, hospital administration and staff in making clinical and on-clinical decisions about our patients' care and the environment and services we provide for our patients. These documents should not be construed as dictating exclusive courses of treatment and/or procedures. No one should view these documents and their bibliographic references as a final authority on patient care. Variations of these documents in practice may be warranted based on individual patient characteristics and unique clinical and non-clinical circumstances. Upon printing, this document will be valid for 6/26/2019 only. Please contact Taylor Healthcare regarding any associated forms.

Page 3 of 4







Hospital policies support/facilitate safe sleep practices

Kaleida Health – Developmental Care of the Infant Policy

Title: Developmental Care of the Infant

#PED.13

ERIKSON DEVELOPMENTAL STAGES:

Stage	Basic Conflict	Important Events	Outcome
Infancy (birth to 18 months)	Trust vs. Mistrust	Feeding	Children develop a sense of trust when caregivers provide reliability, care, and affection. A lack of this will lead to mistrust.
Early Childhood (2 to 3 years)	Autonomy vs. Shame and Doubt	Toilet Training	Children need to develop a sense of personal control over physical skills and a sense of independence. Success leads to feelings of autonomy, failure results in feelings of shame and doubt.
Preschool (3 to 5 years)	Initiative vs. Guilt	Exploration	Children need to begin asserting control and power over the environment. Success in this stage leads to a sense of purpose. Children who try to exert too much power experience disapproval, resulting in a sense of guilt.
School Age (6 to 11 years)	Industry vs. Inferiority	School	Children need to cope with new social and academic demands. Success leads to a sense of competence, while failure results in feelings of inferiority.
Adolescence (12 to 18 years)	Identity vs. Role Confusion	Social Relationships	Teens need to develop a sense of self and personal identity. Success leads to an ability to stay true to yourself, while failure leads to role confusion and a weak sense of self.
Young Adulthood (19 to 40 years)	Intimacy vs. Isolation	Relationships	Young adults need to form intimate, loving relationships with other people. Success leads to strong relationships, while failure results in loneliness and isolation.
Middle Adulthood (40 to 65 years)	Generativity vs. Stagnation	Work and Parenthood	Adults need to create or nurture things that will outlast them, often by having children or creating a positive change that benefits other people. Success leads to feelings of usefulness and accomplishment, while failure results in shallow involvement in the world.
Maturity(65 to death)	Ego Integrity vs. Despair	Reflection on Life	Older adults need to look back on life and feel a sense of fulfillment. Success at this stage leads to feelings of wisdom, while failure results in regret, bitterness, and despair.

Page 4 of 4





Hospital policies support/facilitate safe sleep practices

Montefiore Medical Center - Safe Sleep Guideline Policy



S-13

PATIENT CARE MANUAL Newborn Services

MANUAL CODE: S-13

SUBJECT: Safe Sleep Guideline

DATE ISSUED: 7/09

DATE REVISED: 10/16

SUPERSEDES:

CROSS REFERENCES: D-03; D-08; F-02; P-12

PURPOSE:

- To establish consistent safe sleep practices for health care professionals to provide to all infants prior to discharge.
- To ensure that American Academy of Pediatrics (AAP) safe sleep recommendations are modeled for and understood by parents and caregivers with consistent instructions given prior
- to discharge.

BACKGROUND:

Nearly 4,000 US infants die suddenly and unexpectedly each year. We often refer to these deaths as sudden unexpected infant death (SUID). Although the causes of death in many of these children can't be explained, most occur while the infant is sleeping in an unsafe sleeping environment. Most SUIDs are reported as one of three types of infant deaths.

1. Sudden Infant Death Syndrome (SIDS)

SIDS is defined as the sudden death of an infant less than 1 year of age that cannot be explained after a thorough investigation is conducted. Although the incidence of SIDS has declined since 1992, it remains the leading cause of death in infants 1 to 12 months old.

2. Unknown Cause

The sudden death of an infant less than 1 year of age that cannot be explained because a thorough investigation was not conducted and cause of death could not be determined.

3. Accidental Suffocation and Strangulation in Bed

Mechanisms that lead to accidental suffocation include:

- i. Suffocation by soft bedding—such as a pillow or waterbed mattress.
- Overlay—when another person rolls on top of or against the infant while sleeping.

Page 1 of 8





Hospital policies support/facilitate safe sleep practices

Montefiore Medical Center - Safe Sleep Guideline Policy



S-13

- Wedging or entrapment—when an infant is wedged between two objects such as a mattress and wall, bed frame, or furniture.
- Strangulation—such as when an infant's head and neck become caught between crib railings.

Health care professionals provide a vital role in modeling and educating safe sleep practices for neonates.

Special considerations for NICU:

Premature, low birth weight and ill infants have an increased risk of SIDS after discharge from the NICU. The AAP recommends infants in the NICU to be placed predominantly supine, at least from 32 weeks onward, so that they may become acclimated to supine sleeping prior to discharge.

POLICY

- Hospitalized infants, who meet criteria, must be placed on their backs to sleep, in a safe sleep environment.
- 2. A Safe Sleep Environment consists of:
 - Head of bed flat
 - Infant supine at all times
 - · A firm sleep surface
 - Remove soft objects such as stuffed animals, extra bedding, and pillows.
 - · Remove developmental positioning devices: Zflo pillow, blanket rolls, wedges.
 - Use of sleep sack is preferable to using a blanket
 - If the infant is swaddled, swaddle below the shoulders. Positioning of the arms when swaddled should be as following:
 - o If infant is <32 weeks GA or postmenstrual age (PMA), then he/she should be swaddled with the arms in the blanket and arms should be in a neutral position favoring flexion (i.e. as if the baby is hugging himself/herself). Avoid straightening or extending the arms as that counteracts the natural and more developmental-appropriate newborn tone, which favors flexion.</p>
 - o If the infant is >32 weeks GA or PMA, then he/she should be assessed on their ability to be swaddled with the arms out. If arms-out swaddling can be tolerated, then it should be done in order to allow the infant to advance their development through varying sensory experiences with their hands. However, if the infant is not developmentally ready (i.e. problems with overstimulation, unable to self-soothe, etc.), then continue swaddling with arms in and reassess again as the infant matures.
 - Avoid overheating, Assess infant as to the need for additional blankets or hat for warmth, a sleep sack can be used in place of blankets. In general, infants should be dressed with no greater than 1 layer more than an adult would wear to be comfortable in that environment.

Page 2 of 8





Hospital policies support/facilitate safe sleep practices

Montefiore Medical Center - Safe Sleep Guideline Policy



S-13

Continue to assess infant and intervene as appropriate so that infant remains comfortable and in safe sleep milieu. Tuck blanket into mattress and place blanket below shoulder level. If using sleep sack, extra blankets are not needed.

- · Avoid hats and headbands for sleep, unless necessary for thermoregulation.
- Do not cover infant's head or face with blanket.
- Avoid pacifiers that attach to infant's clothing.
- Infant should be placed as close to the foot ("feet to foot") of the basinette/crib as possible, to prevent the blanket, if used, from covering the face or head.

3. Criteria for Safe Sleep Initiation for NICU patients:

- · Greater than 32 weeks' gestation postmenstrual age
- In an open crib/bassinette
- On room air or nasal cannulae (< 1.5 LPM flow)
- · Taking a minimum of 50% of feedings by mouth for three consecutive days
- If infant has not been weaned to a crib/bassinette, then baby must meet all other criteria and be >1600 grams.

4. Exceptions to Safe Sleep guidelines as noted above may include:

- Infants with continued respiratory distress, airway issues requiring prone positioning or who require respiratory support (any type of positive pressure)
- Infants with congenital anomalies such as myelomeningocele, micrognathia, spina bifida, and skeletal anomalies and/or neurologic impairment requiring specialized positioning

Conditional Safe Sleep guidance for infants with severe (symptomatic) gastroesophageal reflux as evidenced by the presence of all of the following:

- Apnea, bradycardia, desaturation associated with nipple and/or enteral feeding
- Greater than 4 emesis events in a 24 hour period or more than 1 emesis event that is at least 20% of the feeding volume
- Back arching, crying, and/or poor weight gain (less than 20g/day or less than 10g/kg/day in a week) plus at least one of the symptoms mentioned above

Recommendations for infants with symptomatic GE reflux:

- Elevate crib 30 degrees for 20 to 30 minutes after a feeding or have parent/caregiver hold infant upright if possible, then place the baby supine with the crib head of the bed flat (safe sleep mode).
- Guidelines will be provided by the medical providers for the appropriate sleep positioning at home for infants with symptomatic GE reflux
- Infants with severe reflux who require alternative sleep positioning require home monitoring.
- Healthcare professionals (nurses, nurse's aides, medical professionals, respiratory therapists, physiatry staff [speech, OT, PT]), parents and volunteers should:

Page 3 of 8





Hospital policies support/facilitate safe sleep practices

Montefiore Medical Center - Safe Sleep Guideline Policy



S-13

- · Model safe sleep practices
- Educate the infant's parent(s)/caregivers about safe sleep practices throughout the infant's hospitalization

7. Parental/Caregiver Education includes:

- Always place the infant on his or her back to sleep for every sleep.
- Infants should sleep in the parents' room, close to the parents' bed, but on a separate surface designed for infants, at least for the first 6 months of life (up to a year).
- Do not place your child in a location besides a crib or bassinet for sleep (i.e. do not place
 your child in a car seat or stroller). There is a concern for an increased risk of sleeprelated death.
- · Communicate the "safe to sleep" message to everyone who cares for the infant.
- Place the infant on a firm sleep surface, such as a safety-approved mattress, covered by a
 fitted sheet in a crib. Provide current crib safety standards web: www.jpma.org. There is
 no in using mattresses that prevent/minimize rebreathing as long as they meet standard
 safety requirements; However, there is no evidence that they reduce the risk of SIDS.
 Any commercial devices that are inconsistent with safe sleep recommendations should be
 avoided. For more information, please see: www.cpsc.gov.
- Ensure that there are no gaps between the mattress and crib.
- Never place the infant to sleep on pillows, quilts, sheepskins, or other soft surfaces, such as a couch or water bed.
- Keep soft objects, toys, pillows, and loose bedding away from the infant's sleep area.
- Do not use crib bumpers.
- Do not use heavy or loose blankets.
- Avoid overheating the infant- dress the infant in light sleep clothing and keep the room at
 a temperature that is comfortable for an adult. The infant should be in no greater than 1
 layer more than an adult would wear to be confortable in that environment.
- Avoid hats and headbands for sleeping.
- If a blanket is used in the crib, the blanket is to be tucked under the mattress and placed only as high as the infant's chest.
- . The baby should never sleep in the same bed or on a couch with another child or adult.
- Breastfeeding is associated with a decreased risk of SIDS. Therefore, breastfeeding or giving expressed breastmilk is recommended for 6 months.
- If your baby has significant reflux, hold your baby upright for 20-30 after feeding before
 placing on his/her back for sleeping. If the infant is placed in an infant seat immediately
 after feeding then the infant seat should be partially reclined to 45° elevation. Having the
 infant sitting fully upright (60-90°) increases pressure on the baby's abdomen and
 increases the chances of reflux and vomiting.

8. Additional information for family:

- Breastfeeding reduces the risk of SUID/SIDS.
- Avoid smoking around the infant; this is the second most frequent cause of SUID/SIDS

Page 4 of 8





Hospital policies support/facilitate safe sleep practices

Montefiore Medical Center - Safe Sleep Guideline Policy



S-13

besides positioning.

- Avoid alcohol and illicit drug use around the infant. This causes a particularly high risk
 of SIDS when used in combination with bed-sharing.
- Provide frequent tummy time for the infant-only when the infant is awake and the caregiver is watching.
- Once an infant can roll from supine to prone and from prone to supine the infant can be allowed to remain in the sleep position that he or she assumes.
- Immunizations may have a protective effect against SUID/SIDS.
- · Avoid attaching pacifiers to the infant's clothing during sleep.
- Supervised, awake tummy time is recommended to facilitate development and minimize positional plagiocephaly.

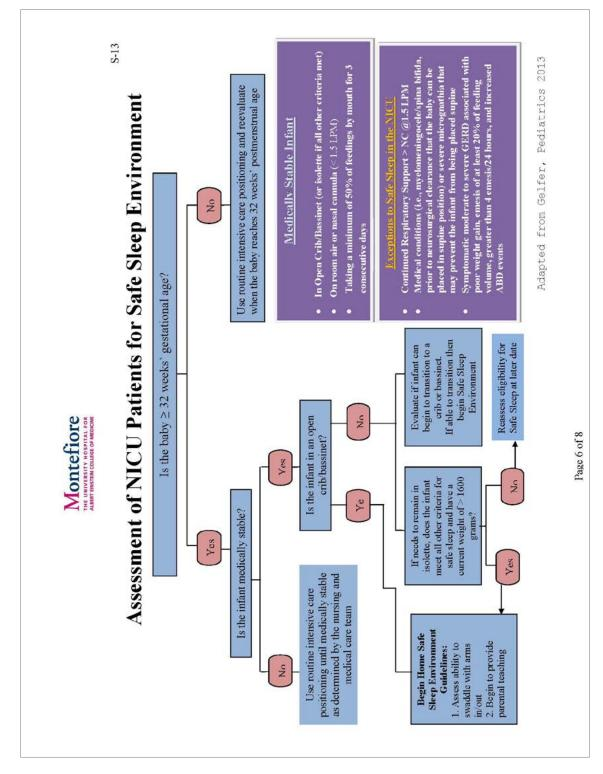
Document safe sleep practice and education in infant medical record.

Page 5 of 8





Hospital policies support/facilitate safe sleep practices Montefiore Medical Center - Safe Sleep Guideline Policy







Hospital policies support/facilitate safe sleep practices

Montefiore Medical Center - Safe Sleep Guideline Policy



S-13

References:

American Academy of Pediatrics Task Force on Sudden Infant Death Syndrome. (2011). SIDS and other sleeprelated infant deaths: Expansion of recommendations for a safe infant sleeping environment. *Pediatrics*, 128, (5), e1341-e1367.

American Academy of Pediatrics Task Force on Sudden Infant Death Syndrome. (2016) SIDS and Other Sleep-Related Infant Deaths: Updated 2016 Recommendations of a Safe Infant Sleeping Environment. *Pediatrics*, 138, (5), 1-12.

Gelfer, P., Cameron, R., Masters, K., & Kennedy, K.A. (2013). Integrating "back to sleep" recommendations into neonatal ICU practice. *Pediatrics*, 131, (4), e1265-e1270.

Jeffery, H.E., Megevand, A. & Page, H. (1999). Why the prone position is a risk factor for Sudden Infant Death Syndrome. *Pediatrics*, 104 (2 PI 1), 263-9.

Kassa, H., Moon, R.Y., and Colvin, J.D. Risk Factors for Sleep-Related Infant Deaths in In-Home and Out-of-Home Settings. Pediatrics, 138 (5); 2016.

Kenner, C., & Lott, J.W. (2014). Comprehensive Neonatal Nursing Care. 5th edition. Springer Publishing Company, NY.

Macklin, J.R., Gittleman, M.A., Denny, S.A., et al. (2016). The EASE Quality Improvement Project: Improving Safe Sleep Practices in Ohio Children's Hospitals. Pediatrics, 138 (4), e1-e8.

McMullen, S., L., Wu, Y., Austin-Ketch, T., & Carey, M.G. (2014). Transitioning the premature infant from nonsupine to supine position prior to hospital discharge. *Neonatal Network*, 33, (4), 194-198.

Pease, AS, Fleming, PJ, Hauck, FR, et al. (2016). Swaddling and the Risk of Sudden Infant Death Syndrome: A Meta-analysis. *Pediatrics*, 137(6).

SIDS and Kids. National Scientific Advisory Group (NSAG). (2013). Information Statement: Sleeping position for babies with gastro-oesophageal reflux (GOR). Melbourne, National SIDS Council of Australia. This information statement was first posted in March, 2013.

Vernacchio, L et al. (2003). Sleep Position of Low Birth Weight Infants. Pediatrics, 111(3).

Verklan, M.T. & Walden, M. (2010). Core Curriculum for Neonatal Intensive Care Nursing. 4th edition. Saunders, MI.

Reviewed by:

Zahava Cohen, RNC, ANM Deborah Campbell, MD Lindsay Murray-Keane MS-CCC-SLP Suhas Nafday, MD

Page 7 of 8





Hospital policies support/facilitate safe sleep practices

Montefiore Medical Center - Safe Sleep Guideline Policy



S-13

Sheri Nemerofsky, MD Jenna Noonan MS OTR/L Brittany Reid, MD

Page 8 of 8







Hospital policies support/facilitate safe sleep practices

Mt. Sinai Hospital - Safe Sleep Discharge Instructions

Mt. Sinai Hospital Discharge Instructions

are reviewed prior to discharge and the patient signs an acknowledgment of having received and Our new mothers also have additional statements included in their discharge instructions. These understood the information provided:

Newborn Activity:

Sleeping: Healthy babies are safest when sleeping on their backs at nightlinne and during naps. No side sleeping and no furniny sleeping. Remove soft, fluffy bedding and stuffed toys from the baby's crib. Place newborns in their own crib but near their caregiver. Do not smoke around the baby, Offer a pacifier at nap time and bedding. Turniny Time; Turniny Time; Turniny time; To babies who are wake and being watched. Babies need this to develop strong muscles, for a minimum of 15 minutes a day.

Crying: Babse cry when they are burging, well cold, unconflortable, or lonely. If crying lasts more than two hours, call your pediatric health care provider.

Tremox: This can happen when a baby cries. This is normal.







Hospital policies support/facilitate safe sleep practices

New York-Presbyterian Hospital - Safe Sleep Policy

NewYork-Presbyterian Hospital

Sites: All Campuses, except NYP/CU & NYP/WD Department of Nursing, Children's Practice Manual

Number: PEDS 1219

Page 1 of 4

TITLE: SAFE SLEEP POLICY

POLICY:

- Hospitalized infants, less than 1 year old, greater than 32 weeks gestational age and medically stable (on full feedings, room air or nasal cannula, and in open crib or bassinette) must be placed on their backs to sleep in a safe sleep environment.
- The RN will provide the parents with safe sleep education during the hospital stay and at discharge.
- RNs and other healthcare providers will model safe sleep while infants are in the hospital setting.

PURPOSE:

To establish consistent safe sleep practices for all healthcare providers for infants in the hospital setting and implement the American Academy of Pediatrics safe sleep recommendations

APPLICABILITY:

Population Served:

- □ Adult
- □ Psychiatry
- X Obstetrics
- X Pediatrics

Care Setting

- Ambulatory Care (clinic based)
- X Critical Care
- □ Emergency Department
- X Inpatient Non Critical Care
- Procedure/Diagnostic Area
- X Periop
- X Step-down

SUPPORTIVE EVIDENCE -BASED DATA:

Deaths from Sudden Infant Death Syndrome have declined dramatically since the American Academy of Pediatrics (AAP) recommendation that all babies be placed on their backs to sleep in 1992. In an updated policy statement and technical report, the AAP is expanding its guidelines on safe sleep for babies, with additional information for parents on creating a safe environment for their babies to sleep. www.healthychildcare.org/pdf/SIDSPARENTSAFESLEEP.PDF Accessed on March 6, 2018

EQUIPMENT (IF AVAILABLE)

- Halo Sleep Sack (NICU) (MSCH only)

Policy Dates: New: N/A

Department of Health

Supersedes Policy Number: PEDS 1219

Revised: 4/2018 Reviewed: N/A Date Approved: 4/2018







Dated: 4/2016

Hospital policies support/facilitate safe sleep practices

New York-Presbyterian Hospital - Safe Sleep Policy

NewYork-Presbyterian Hospital

Sites: All Campuses, except NYP/CU & NYP/WD Department of Nursing, Children's Practice Manual

Number: PEDS 1219

Page 2 of 4

SAFE SLEEP POLICY, CONT'D

NURSING ASSESSMENT AND CARE:

- Remove toys, clothing, diapers and other articles from patient's crib
- 2. Place head of bed flat
- 3. Follow algorithm to determine if infant qualifies for safe sleep
- 4. Utilize HALO safe sleep sack (MSCH only)
- 5. Use one blanket to cover mattress

PROCEDURE:

- 1. Hospitalized infants who meet the criteria as defined by the AAP must be placed A. Safe Sleep Criteria

 - 1) > 32 weeks' gestational age 2) Medically Stable
 - (a) On Room Air or Nasal Cannula
 - (b) Tolerating Full Enteral Feeds
 - (c) In an open crib/bassinet
 - 3) See Attached Algorithm
- 2. Safe Sleep Environments Consist of
 - A. Head of bed flat
 - B. Infant sleeping on their back
 - C. Toys, clothes, diapers, sleeping and developmental aids removed from crib
 - D. One flat sheet on mattress
 - E. Blanket positioned so it stays below the shoulders or using the HALO sleep sack
 - F. Twins and multiples need to be placed in separate sleeping areas
 - G. Removing infant hats or headbands
- 3. Exceptions to Safe Sleep Guidelines
 - A. Any infant with a medical contraindication and a written order.

PATIENT TEACHING:

- 1. Using teach-back, instruct families on importance of safe sleep & what safe sleep practices encompasses.
- 2. Staff model safe sleep practices for parents.
- 3. Encouraging parents to breastfeed.
- 4. Immunizations according to AAP and CDC
- http://www.healthychildcare.org/pdf/sidsparentsafesleep.pdf
- 6. http://www.cdc.gov/sids/parents-caregivers.htm

DOCUMENTATION:

- Document sleeps safe halo sack used under the patient education flow sheet.
- 2. Document that education given to the parent on halo sleep sack use.

Policy Dates: New: N/A

Supersedes Policy Number: PEDS 1219

Revised: 4/2018 Reviewed: N/A Date Approved: 4/2018







Dated: 4/2016

Hospital policies support/facilitate safe sleep practices

New York-Presbyterian Hospital - Safe Sleep Policy

NewYork-Presbyterian Hospital

Sites: All Campuses, except NYP/CU & NYP/WD Department of Nursing, Children's Practice Manual

Number: PEDS 1219

Page 3 of 4

SAFE SLEEP POLICY, CONT'D

RESPONSIBILITY: PEDIATRICS

REFERENCES:

American Academy of Pediatrics Task Force on Sudden Infant Death Syndrome. (2011). SIDS and other sleep related infant deaths: Expansion of recommendations for a safe infant sleeping environment. *Pediatrics*, 128, (5), e1341-e1367.

Centers for Disease Control and Prevention, HHS. (2012). Sudden infant death syndrome. Retrieved March 26, 2018, from http://www.cdc.gov/sids.

Eunice Kennedy Shriver National Institute of Child Health and Human Development. (2016). Safe to sleep campaign. Retrieved March 26, 2018, from https://www.nichd.nih.gov/sts/Pages/default.aspx

Gelfer, P., Cameron, R., Masters, K., & Kennedy, K.A. (2013). Integrating "back to sleep" recommendations into neonatal ICU practice. *Pediatrics*, 131, (4), e1265-e1270.

SIDS and Other Sleep-Related Infant Deaths: Updated 2016 Recommendations for a Safe Infant Sleeping Environment TASK FORCE ON SUDDEN INFANT DEATH SYNDROME

Pediatrics Oct 2016, e20162938; DOI: 10.1542/peds.2016-2938

Retrieved on March 29, 2018 at

http://pediatrics.aappublications.org/content/pediatrics/138/5/e20162938.full.pdf

KEY WORDS: Safe sleep, neonatal, infant, NICU

APPROVAL METHOD:

Department	Approver's Name	Title	Signature	Date
Nursing	Wilhelmina Manzano, MA, RN, NEA-BC	Senior Vice President, Chief Nursing Executive & Chief Quality Officer	Wilhelmins Manzana	4/2018

Committee	Date Approved	
Cross Campus Nursing Practice Council	4/2018	

Policy Dates:

New: N/A

Supersedes Policy Number: PEDS 1219

Revised: 4/2018 Reviewed: N/A Date Approved: 4/2018 Dated: 4/2016





Hospital policies support/facilitate safe sleep practices

New York-Presbyterian Hospital - Safe Sleep Policy

NewYork-Presbyterian Hospital Sites: All Campuses, except NYP/CU & NYP/WD Department of Nursing, Children's Practice Manual Number: PEDS 1219 Page 4 of 4 SAFE SLEEP POLICY, CONT'D Algorithm to Initiate Safe Sleep Practice Is the infant > 32 weeks gestational age? NO YES Continue routine intensive care positioning IS THE INFANT & reassess safe sleep when infant is more MEDICALLY STABLE? stable & 32 weeks YES SAFE SLEEP Is the infant in a crib or INCLUDES: NO bassinette? Head of bed flat Infant sleeping on NO Continue routine intensive care YES positioning & reassess safe sleep Toys, clothes, diapers, when infant is more stable valuate if infant can transition sleeping aids removed to crib & begin Safe Sleep from crib Medically Stable One flat sheet on BEGIN SAFE SLEEP mattress PRACTICES! On Room air or nasal Blanket positioned so cannula it stays below the Tolerating full enteral shoulders or use HALO *infants with congenital anomalies (Myelomeningocele, Pierre Robin feedings (PO/NG/GT) Sleep Sack syndrome, etc) do not qualify as medically stable Policy Dates: New: N/A Supersedes Policy Number: PEDS 1219 Dated: 4/2016 Revised: 4/2018 Reviewed: N/A Date Approved: 4/2018







Hospital policies support/facilitate safe sleep practices

Northwell Health - Safe Sleep Practices Clinical Practice Guideline

Northwell Health Neonatal Service Line

CLINICAL PRACTICE GUIDELINE

Safe Sleep Practices

GENERAL STATEMENT of PURPOSE

General information: Sudden infant death (SIDS) is the sudden death of an infant less than one year of age that cannot be explained after a thorough investigation is conducted including an autopsy, assessment of the place and circumstances of death, and review of the clinical history. Sudden unexpected infant death (SUID) is a term used to describe any sudden and unexpected death regardless of whether or not it is caused by SIDS. SUID can be caused by potentially preventable causes including suffocation, asphyxia and entrapment. Since initiation of the "Back to Sleep" program by the AAP for full term babies in 1994, the incidence of SIDS has decreased. The recommendation has since been extended to premature infants as well. In 2011, the program was further expanded to include recommendations for a safe sleep environment.

Purpose: To ensure that staff caring for infants promote safe sleep practices through implementation, role modeling, and patient education for the hospital stay. Parent education regarding continued adherence to safe sleep guidelines is required for safe discharge. These guidelines outline the AAP 2011 safe infant sleep environment recommendations that should be implemented by all staff that provide care to infants.

SCOPE

This policy applies to all staff of the Northwell Health System, including but not limited to medical staff, nursing staff, respiratory therapists, physical, occupational and speech therapists, child life specialists and other persons performing work for or at Northwell Health System.

GUIDELINE STATEMENT

I. Guidelines for healthy term infants in the hospital

- A. Place infants in the supine position with the bed flat for sleep for all naps and at night.
- B. Infant bassinettes should have a firm sleep surface covered by a tightly fitted secure sheet.
 - Infants should not sleep in swings, car seats or infant seats as they might assume a position which could lead to airway obstruction.
 - 2. There should be no gaps between the mattress and the side of the crib.
 - 3. There should be no toys, blankets, bumpers or pillows in the crib.
- C. Infant should be dressed in light sleep clothing such as a one-piece sleeper (eg: stretchie or sleep sac) without a head covering or other possible hazard of entrapment.
 - Infants who require a hat for warmth in the first 24 hours, may use a properly fitted hat which cannot become dislodged and does not cover the mouth or nose.
- D. Infants may be swaddled in the supine position based on AAP recommended swaddling techniques so the hips remain flexed.

This document is intended as a general guideline. The healthcare professional must use the appropriate judgment dependent on the particular clinical situation

12/10/2015







Hospital policies support/facilitate safe sleep practices

Northwell Health - Safe Sleep Practices Clinical Practice Guideline

- E. Infant should not share a bed, sleeper chair, or chair with another person while asleep. Avoid co-bedding for twins and higher order multiples.
- F. If an infant sling or soft carrier is used, ensure that the head is up and above the fabric, the face is visible and the nose and mouth are free of obstruction.
- G. Skin to skin care should be encouraged to facilitate breast feeding, but only when the caregiver is awake. The mother should be properly positioned with the HOB elevated, and the infant's head should be on the mother's chest and the infant's nose and mouth should be free and unobstructed. Caregivers should be taught to stay attuned to the infant's breathing pattern and advised to place the infant back in the crib if the caregiver becomes fatigued.

II. Guideline for NICU infants who are ill or preterm

A. Begin transitioning the infant to supine sleep position at 32 weeks gestation or as soon as clinical status warrants, ideally at least 2 weeks prior to discharge. Infants who have medical contraindications to being placed supine for sleep require an order in the medical record. Discussion should be held during rounds until such time as the infant meets criteria for safe sleep positioning.

- 1. Supine sleep with head of bed flat.
 - a. Infant should not sleep in car seats or swings
 - b. There should be no toys, pillows or bumpers in the crib.
- Halo sleeper or swaddle, and a well-fitting hat which does not slip off or cover the nose or mouth may be used to maintain temperature.
- If an additional blanket is needed, the infant should be placed with the feet at the end of the crib
 and the blanket should be placed with the edge between the nipples and shoulders and tucked in
 on the sides and the bottom of the crib.
- Remove developmental care supports one item at a time when transitioning to open crib unless there is a medical indication.

III. Special circumstances

- A. Infants who are diagnosed with gastro-esophageal reflux should be evaluated on a case by case basis for the need to keep the head of the bed elevated. They should be placed with the head of the bed elevated only if the risk of GER is greater than the risk of SIDS (eg: those infants in whom airway protective mechanisms are impaired).
- B. Infants with airway malformations may require prone or side-lying positioning and home apnea and pulse oximetry monitoring should be considered for these infants.

IV. Guidelines for discharge teaching

- A. Place infants in a crib in the supine position with the bed flat for sleep for all naps and at night.
- B. Use a firm sleep surface covered by a tightly fitted secure sheet.
 - The area should be free of cords, dangling objects including balloons, window coverings and electrical cords that might create strangulation or suffocation.
 - Infants should not sleep in swings, car seats or infant seats as they might assume a position which could lead to airway obstruction.
 - 3. There should be no gaps between the mattress and the side of the crib.
 - 4. Keep soft objects such as pillows, bumpers, blankets, quilts and stuffed toys out of the crib.
- C. Avoid overheating. Infant should be dressed in light sleep clothing such as a one-piece sleeper (eg: stretchie or sleep sac) without a head covering or other possible hazard of entrapment. The infant should have no more than one layer of extra clothing than that used by an adult to be comfortable in the environment.
 - 1. Hats should not be used during sleep.

This document is intended as a general guideline. The healthcare professional must use the appropriate judgment dependent on the particular clinical situation 2



12/10/2015



Hospital policies support/facilitate safe sleep practices

Northwell Health - Safe Sleep Practices Clinical Practice Guideline

- 2. Infants up to 2 months of age may be swaddled and placed on their back.
- D. Room sharing without bed sharing. A separate infant crib with 4 side rails in the same room as the caregiver is recommended. An infant should not share a bed or sleeper chair, with another child or adult while asleep. Avoid co-bedding for twins and higher order multiples.
- E. Avoid commercial devices marketed to reduce the risk of SIDS such as wedges, positioners, special mattresses and sleep surfaces or home monitors. There is no evidence that these devices reduce the risk of SIDS or suffocation or that they are safe.
- F. Consider offering a pacifier at naptime and at bed time if bottle feeding or once breastfeeding is well-established (usually 3-4 weeks of age). The pacifier should not be hung around the infant's neck. Detach the pacifier from the infant's clothing for sleep.
- G. Avoid smoking around the infant and avoid use of alcohol and illicit drugs.
- H. Encourage tummy time to promote motor development, facilitate development of upper body strength and avoid plagiocephaly. The infant should be awake and supervised at all times during tummy time.
- If an infant sling or soft carrier is used, ensure that the head is up and above the fabric, the face is visible and the nose and mouth are free of obstruction
- J. Encourage good prenatal care for subsequent pregnancies

V. Parent education and documentation:

- A. Prior to discharge from the NICU or regular nursery, parents must be provided with education about safe sleep practices as outlined above, as well as about interventions such as breastfeeding and immunizations which may reduce the risk of SIDS.
 - 1. Distribute safe sleep materials to parents
- B. Document parent teaching regarding safe sleep practices in the medical record.
- C. Encourage parents to view a video such as "SIDS and safe sleep" or other videos available from NYS Office of Child and Family Services (Safe sleep as simple as A,B,C)
- D. Document in the medical record when parents have watched the video.

REFERENCES

- American Academy of Pediatrics (2011) SIDS and other sleep related infant deaths: expansion of recommendations for a safe sleeping environment. Task force on Sudden Infant death Syndrome. Pediatrics 28(5) 1030-1040.
- Trachtenberg FL et al (2012) Risk factor changes for sudden infant death syndrome after initiation of back-to-sleep campaign. Pediatrics 129(4) 630-638.
- NASPGHAN/ESPGHAN Pediatric GER Guideline Committee (2009) Pediatric gastroesophageal reflux clinical practice guidelines. J Pediatr Gastroenterol Nutr 49(4) 498-547.
- Malloy MH, (2002) Trends in post-neonatal aspiration deaths and re-classification of sudden infant death syndrome: impact of the "back to sleep" program. Pediatrics 109(4) 661-665.
- Kemp JS, Nelson VE, Thach BT (1994) Physical properties that may increase risk of sudden infant death syndrome in prone-sleeping infants. Pediatr Res 36(1) 7-11.
- 6. Cote A, et al (2008) Sudden infant deaths in sitting devices. Arch Dis Child 93, 384-389.
- Blair PS et al (2008) Head covering- a major modifiable risk factor for sudden infant death syndrome: a systematic review. Arch Dis Child 93, 778-783.
- 8. Van Sleuwen BE et al (2007) Swaddling: a systematic review. Pediatrics 120(4) e1097-e1106.
- Richardson HL et al (2009) Minimizing the risks of sudden infant death syndrome: to swaddle or not to swaddle? J Pediatr 155(4) 475-481.

This document is intended as a general guideline. The healthcare professional must use the appropriate judgment dependent on the particular clinical situation







Hospital policies support/facilitate safe sleep practices

Northwell Health - Safe Sleep Practices Clinical Practice Guideline

- Thach BT (2009) Does swaddling decrease or increase the risk for sudden infant death syndrome? J Pediatr 155 (4) 461-462.
- Gerard CM, Harris KA, Thach BT (2002) Physiologic studies on swaddling: an ancient child care practice which may promote the supine position for infant sleep. J Pediatr 141((3) 398-404.
- Blair PS et al (1999) Babies sleeping with parents: case control study of factors influencing the risk for sudden infant death syndrome. BMJ 319, 1457-1462.
- Sheers NJ et al (2003) Where should infants sleep? A comparison of risk for suffocation of infants sleeping in cribs, adult beds and other sleeping locations. Pediatrics 112(4) 883-889.
- 14. Hauck FR et al (2003) Sleep environment and the risk of sudden infant death syndrome in an urban population: the Chicago infant mortality study. Pediatrics 111(5) 1207-1214.
- Thach BT, Rutherford GW, Harris K (2007) Deaths and injuries attributed to infant crib bumper pads. J Pediatr 151, 271-274.
- Ponsonby A, et al (1998) Association between use of a quilt and sudden death syndrome: a case control study. BMJ 316, 195-196.
- Fleming PJ et al (1999) pacifier use and sudden infant death syndrome: results of the CESDI/SUDI
 case control study. Arch Dis Child 81, 112-116.
- Paris CA, Remler R, Daling JR (2001) Risk factors for sudden infant death syndrome: changes associated with sleep position recommendations. J Pediatr 139 (6) 771-777.
- 19. Vernacchio L et al (2003) Sleep position of low birth weight infants. Pediatrics 111(3) 633-640.
- Levy J et al (2006) Prone versus supine positioning in the well preterm infant: effects on work of breathing and breathing patterns. Pediatr Pulmonol 41, 754-758.
- Hwang SS et al (2015) Implementation of safe sleep practices in the neonatal intensive care unit. Journal of Perinatology 35, 862-866.
- McMullen, SL.(2013) Transitioning premature infants supine: state of the science. MCN 38 (12), 8-12.

FORMS/APPENDIX

<u>Order set</u>	New	Modified	Existing	Date

FOCUS GROUP LEAD:

Role	Team Member
Content Experts	Regina Spinazzola MD,
	Nancy Pupke RN, DNP
Nursing (1 from each hospital area)	Neonatal ICU/Newborn nursery

This document is intended as a general guideline.

The healthcare professional must use the appropriate judgment dependent on the particular clinical situation

4



12/10/2015



Hospital policies support/facilitate safe sleep practices

Northwell Health - Safe Sleep Practices Clinical Practice Guideline

Pediatric Chief Resident	
Pharmacy & Therapeutics	
Radiology	
Laboratory	
Voluntary Pediatrician	
Family Advisory Council	

APPROVALS: (as applicable)	Date Presented	Date Approved
Pediatric Clinical Effectiveness Committee		10/10/2015
Performance Improvement Coordinating Group (PICG), Medical/Surgical		
PICG, Emergency Medicine		
PICG, Pediatric Critical Care		
PICG, Neonatology		
PICG, Perioperative/Surgical		
Pediatric Service Line		
Neonatal Service Line		

This document is intended as a general guideline.

The healthcare professional must use the appropriate judgment dependent on the particular clinical situation





12/10/2015



Hospital policies support/facilitate safe sleep practices

NYCHHC Kings County Hospital Center - Safe Infant Sleep Environment Policy

NYC HEALTH + Kings County POLICY AND PROCEDURE MANUAL		HOSPITAL MANUAL (HM) Page 1 of 11	
DEPT/SERVICE: PATIENT CARE SERVICES			
CATEGORY: Provision of Care, Treatment and Services		KEY WORDS: Safe Sleep (SIDS)	
SUBJECT: Safe Infant Sleeping Environ	nment		
DATE FIRST ISSUED: 6/17/2013 DATE		AST REVISED: 1/14, 1/15, 5/15, 5/18	
DATE EFFECTIVE: 6/8/15 SUPE		RCEDES: 5/15	

POLICY STATEMENT:

According to the (CDC, 2017), "In 2015, there were about 3,700 sudden unexpected infant death (SUID) in the United States. These deaths occur among infants less than 1 year old and have no immediate obvious cause". Since the 1990's data has shown, an unsafe sleeping environment is a contributing factor for SUIDS/SIDS. Accidental suffocation and strangulation in bed, SIDS, and unknown causes, were the common reported types of sudden unexpected infant death.

A major decrease in the incidence of sudden infant death syndrome (SIDS) occurred when the American Academy of Pediatrics (AAP) released its initial recommendation in 1992 that infants be placed in a non-prone position for sleep. The incidence of SIDS has leveled off in recent years, while the incidence of other causes of sudden unexpected infant death (SUID) that occur during sleep (including suffocation, asphyxia and entrapment) has increased.

As healthcare providers, practicing and educating parents and caregivers on maintaining safe sleep environments, is integral in reducing risk factors related to SIDS/SUIDS.

PURPOSE:

- To help maintain a safe sleep environment and reduce the risk of SIDS and other sleeprelated causes of infant death.
- Establish guidelines and parameters for infant positioning.
- To provide parents and caregivers with standard evidence-based guidelines to promote safe sleep practices prior to discharge.

1

SCOPE: M.D's, CNM's, NP's, PA's, RN's, LPN's, PCA's/PCT's







Hospital policies support/facilitate safe sleep practices

NYCHHC Kings County Hospital Center - Safe Infant Sleep Environment Policy

KINGS COUNTY HOSPITAL CENTER POLICY AND PROCEDURE MANUAL	HOSPITAL MANUAL (HM) Page 2 of 11
DEPT/SERVICE: PATIENT CARE SERVICES	
CATEGORY: Provision of Care, Treatment and Services	KEY WORDS: Safe Sleep (SIDS)
SUBJECT: Safe Infant Sleeping Environment	

GUIDELINES

- <u>SIDS-</u> is the sudden death of an infant less than one year of age. SIDS cannot be explained with thorough investigation which includes autopsy, review of the clinical history, and examination of the crime scene.
- <u>SUID-</u> is the sudden and unexpected death of an infant less than one year of age in which the manner and cause of death are not immediately obvious prior to investigation. Causes of sudden unexpected infant death include, but are not limited to, metabolic disorders, hypothermia or hyperthermia, neglect or homicide, poisoning, and accidental suffocation. (CDC, 2017)
- SUPC (Sudden Unexpected Postnatal Collapse) any condition resulting in temporary or permanent cessation of breathing or cardiorespiratory failure in a well-appearing, full-term newborn with Apgar scores of eight or more, occurring during the first week of life. Many, but not all, of these events are related to suffocation or entrapment.
- NAS (Neonatal Abstinence Syndrome): Is a constellation of symptoms that occur in a newborn who has been exposed to addictive opiate drugs. This is most commonly due to prenatal or maternal use of substances that result in withdrawal symptoms in the newborn. It may also be due to discontinuation of medications such as fentanyl or morphine used for pain therapy in the newborn (postnatal NAS).

POLICY:

I. Staff Education:

 All staff will be educated on safe-sleep practices as the standard of care for intrapartum, and postpartum management of the newborn. Safe sleep practices and patient education is included in the orientation of new staff to the Maternal Child Health Services.







Hospital policies support/facilitate safe sleep practices

NYCHHC Kings County Hospital Center - Safe Infant Sleep Environment Policy

KINGS COUNTY HOSPITAL CENTER POLICY AND PROCEDURE MANUAL	HOSPITAL MANUAL (HM) Page 3 of 11
DEPT/SERVICE: PATIENT CARE SERVICES	KEY MODDO: 0-f- 01 (0ID0)
CATEGORY: Provision of Care, Treatment and Services	KEY WORDS: Safe Sleep (SIDS)
SUBJECT: Safe Infant Sleeping Environment	

II. Prenatal:

- Safe sleep education will be provided and reinforced throughout the prenatal period, for all OB patients. Education is provided in trimester classes given by the Women's' Health Staff.
- 2. Education on infant safety, is also provided at the Childbirth Education classes.
- 3. The American Academy of Pediatrics recommends that infants are placed on their back to sleep, but when infants can easily turn over from their back to their stomach, they may adopt whatever position they prefer for sleep. This recommendation by the American Academy of Pediatrics will be included in all our Safe Sleep education and teaching..
- 4. Safe sleep education provided to the patient will be documented in the EMR

III. Intrapartum:

- On admission the patient will be assessed on their awareness and understanding of safe sleep practices.
- 2. After delivery, the newborn will be placed skin-to-skin immediately after birth, and will remain skin-to-skin uninterrupted through the first breastfeeding, or for at least an hour if exclusively formula-feeding. The infants will be placed on their backs during transitional care in the radiant warmer, and in the bassinet. Safe sleep practices will be demonstrated and reinforced to the patient and family.

(The following recommendations for skin to skin bonding, when the mother is awake and fully alert, will decrease the risks of SUPC (see page 1 for definition.)

- Infant's face can be seen
- > Infant's head is in "sniffing" position
- Infant's nose and mouth is not covered
- Infant's head is turned to one side
- Infant's neck is straight, not bent
- Infant's shoulders and chest face mother's
- Infant's legs are flexed
- > Infant's back is covered with blanket
- Mother-infant dyad is monitored continuously by the staff in the delivery environment and regularly on the postpartum unit
- When mother want to sleep, infant is placed in bassinet or with another support person who is awake and alert.





Hospital policies support/facilitate safe sleep practices

NYCHHC Kings County Hospital Center - Safe Infant Sleep Environment Policy

KINGS COUNTY HOSPITAL CENTER POLICY AND PROCEDURE MANUAL	HOSPITAL MANUAL (HM) Page 4 of 11
DEPT/SERVICE: PATIENT CARE SERVICES	KEN MODDO O COLO (OIDO)
CATEGORY: Provision of Care, Treatment and Services	KEY WORDS: Safe Sleep (SIDS)
SUBJECT: Safe Infant Sleeping Environment	

III. Intrapartum: (Cont.)

- 3. Education provided to the patient is to be documented in the EMR.
- 4. On transfer to the Mother/Baby unit the nurse will report to mother/baby nurse the safe sleep education provided to the patient. Mother will hold infant in her arms securely during transfer to the mother/baby unit.

IV. Postpartum:

- 1. All infants > 32weeks will be placed on their back to sleep during every nap and nighttime for the first year unless otherwise ordered by the physician. Side sleeping is no longer advised and should be used only if there is a physician order.
- 2. If determined by the newborn health care provider, an infant requires alternative sleep positions or special sleeping arrangements, the provider must document in the EMR the indications and detail the alternative sleep positions or special sleeping arrangements (i.e. infants on phototherapy). Caregivers will put the infant to sleep as specified in the written instructions.
- On admission patient will be provided admission packet which includes information on safe sleep.
- Patient education on safe sleep begins on delivery day and consistently reinforced until day
 of discharge. Safe sleep education will be included in the rooming-in admission process for
 the newborn.
- Infants should receive all recommended vaccinations at birth. Evidence suggests that immunization reduces the risk of SIDS by 50 percent (CDC, 2017).
- Patient education on safe sleep will be documented in the nurse postpartum care note daily.

V. Breastfeeding:

- 1. Breastfeeding is recommended.
- Breastfeeding is associated with a reduced risk of SIDS. If possible, mothers should exclusively breastfeed or feed with expressed human milk (i.e., not offer any formula or other non-human milk-based supplements) for six months, in alignment with AAP recommendations.





Hospital policies support/facilitate safe sleep practices

NYCHHC Kings County Hospital Center - Safe Infant Sleep Environment Policy

KINGS COUNTY HOSPITAL CENTER POLICY AND PROCEDURE MANUAL	HOSPITAL MANUAL (HM) Page 5 of 11
DEPT/SERVICE: PATIENT CARE SERVICES	KEY WORDS OF STATE (SIRS)
CATEGORY: Provision of Care, Treatment and Services	KEY WORDS: Safe Sleep (SIDS)
SUBJECT: Safe Infant Sleeping Environment	

VI. Neonatal Intensive Care Unit (NICU)

- Infants should be placed in the supine position for sleep as soon as medically stable and significantly before anticipated discharge.
- 2. If determined by the newborn health care provider, an infant requires alternative sleep positions or special sleeping arrangements, the provider must document in the EMR the indications and detail the alternative sleep positions or special sleeping arrangements. Caregivers will put the infant to sleep as specified in the written instructions.
- 3. Place all infants on their backs to sleep and the head of the bed flat.
- 4. Infants with upper airway compromise, life-threatening GE reflux (not mild to moderate apnea/bradycardia), respiratory distress, or a greater degree of prematurity may be placed prone or side lying until resolution of symptoms.
- Preterm infants and ill newborns may benefit developmentally and physiologically from prone or side lying positioning and may be positioned in this manner when continuously monitored and observed.
- 6. Infants with Neonatal Abstinence Syndrome (NAS) with difficult to control symptoms may be placed in a prone position for brief periods of time.

NAS & Prone Positioning

Infant Irritable

Comfort Measures

- Rocking (including use of swings/Mamaroo)
- Holding (volunteers)
- Swaddling
- · White noise
- Appropriate Skin-to-skin care
- Infant massage

Irritability continues > 12 hours that necessitates prone positioning at times Consult with MD/NNP to review scores and meds

Re-assess need for prone positioning and ALWAYS use comfort measures BEFORE placing an infant prone!







Hospital policies support/facilitate safe sleep practices

NYCHHC Kings County Hospital Center - Safe Infant Sleep Environment Policy

KINGS COUNTY HOSPITAL CENTER POLICY AND PROCEDURE MANUAL	HOSPITAL MANUAL (HM) Page 6 of 11
DEPT/SERVICE: PATIENT CARE SERVICES	KEN MODDO O COL MODO
CATEGORY: Provision of Care, Treatment and Services	KEY WORDS: Safe Sleep (SIDS)
SUBJECT: Safe Infant Sleeping Environment	

VI. Neonatal Intensive Care Unit (NICU) (Cont.)

- 7. NICU infants should be placed exclusively on their backs to sleep when stable and in the convalescent stage of their development.
- Placement of NICU infants on their backs to sleep should be done well before discharge in order to model safe-sleep practices to their families.
 - I. Begin Home Sleep Environment (if not done earlier) when
 - a. Morphine dose 0.16mg every 3 hours
 - b. Average abstinence scores of < 6 over 24 hours
 - c. No scores > 10 in the last 24 hours
 - d. No prn doses needed in the previous 24 hours
 - Implement the "home sleep environment" <u>at least 1 week before discharge if not sooner.</u>
 - a. KEY POINT -implement when infant is ready for "home sleep" and not earlier in the hospitalization
 - b. *Swing time should be limited to awake/fussy times.
 - iii. A firm sleep surface should be used (firm mattress with a thin covering). Use of soft bedding such as pillows, quilts, blanket rolls, and stuffed animals should not be used. Positioning devices (snugglies) may be used for developmentally sensitive care of the extremely premature.
- iv. Infants should be swaddled/bundled no higher than the axillary or shoulder level. A "sleep sack" may be used. Kangaroo Care is encouraged, mother and baby will be closely supervised during Kangaroo Care.

The following recommendations for skin to skin bonding, when the mother is awake and fully alert, will decrease the risks of SUPC (see page 1 for definition.)

- Infant's face can be seen
- Infant's head is in "sniffing" position
- Infant's nose and mouth is not covered
- Infant's head is turned to one side
- Infant's neck is straight, not bent
- Infant's shoulders and chest face mother's
- Infant's legs are flexed
- > Infant's back is covered with blanket
- Mother-infant dyad is monitored continuously by the staff in the delivery environment and regularly on the postpartum unit
- When mother want to sleep, infant is placed in bassinet or with another support person who is awake and alert.







Hospital policies support/facilitate safe sleep practices

NYCHHC Kings County Hospital Center - Safe Infant Sleep Environment Policy

KINGS COUNTY HOSPITAL CENTER POLICY AND PROCEDURE MANUAL	HOSPITAL MANUAL (HM) Page 7 of 11
DEPT/SERVICE: PATIENT CARE SERVICES	WEW WARRANGE AND A COLUMN TO THE COLUMN THE COLUMN TO THE
CATEGORY: Provision of Care, Treatment and Services	KEY WORDS: Safe Sleep (SIDS)
SUBJECT: Safe Infant Sleeping Environment	

VI. Neonatal Intensive Care Unit (NICU) (Cont.)

*If temperature instability occurs, an additional layer of clothing can be used. Swaddling the baby with an additional blanket or wearable blanket is also acceptable

- 9. Environmental temperature should be maintained at 72 to 78 degrees F.
- 10. The following guidelines should be used to transition NICU patients to the Home Sleep Environment (HSE):
 - a. Babies with a gestational age of 34 weeks and beyond AND greater than 1500 grams without respiratory distress should be placed in HSE.
 - Babies with gestational age 34 weeks and beyond with respiratory distress may be positioned prone until respiratory symptoms are resolving.

Babies with gestational age under 34 weeks should be assessed when reaching a post-conceptional age of 33 weeks and weight greater than 1500 grams: (Wellspan Health-York, 2011)

- If the baby has respiratory distress, staff may continue with prone positioning until respiratory symptoms are resolving.
- If the baby has no respiratory symptoms, then the primary nursing team should discuss the infant's neuromuscular status with Occupational Therapy. Once the baby no longer requires positioning devices, begin to follow HSE guidelines.

VIII. Safe Sleep Practices

The following instructions will be included in the safe sleep education:

- Mattresses should be firm and maintain their shape. There should be no gaps between the mattress and the side of the crib, bassinet, portable crib or play-yard.
- Only mattresses and tightly-fitted sheets designed for the specific type of product should be used.
- All soft objects and loose bedding should be kept out of the crib; this includes fluid protective chux's.
- Infants should be dressed appropriately for the environment, with no more than one
 additional layer than an adult would wear to be comfortable. Infants must be supervised to
 ensure they are not overheated or chilled.







Hospital policies support/facilitate safe sleep practices

NYCHHC Kings County Hospital Center - Safe Infant Sleep Environment Policy

KINGS COUNTY HOSPITAL CENTER POLICY AND PROCEDURE MANUAL	HOSPITAL MANUAL (HM) Page 8 of 11
DEPT/SERVICE: PATIENT CARE SERVICES	KEN MODDO: 0-5-01 (OIDO)
CATEGORY: Provision of Care, Treatment and Services	KEY WORDS: Safe Sleep (SIDS)
SUBJECT: Safe Infant Sleeping Environment	

VIII. Safe Sleep Practices (Cont.)

- Infants should be swaddled/bundled no higher than the axillary or shoulder level. A
 "wearable blanket" may be used. If temperature instability occurs, an additional layer of
 clothing can be used. Swaddling the baby with an additional blanket or wearable blanket is
 also acceptable.
- The patient will be instructed to physically check on the infant frequently during napping or sleeping and shall remain in close proximity to the infant in order to hear and see them if they have difficulty during napping/sleeping or when they awaken.
- · Bed-Sharing is not recommended.
 - * Parents will be instructed and educated on admission as to the risks of bed sharing. If an infant is found in bed with a sleeping mother/parent, the infant should be placed in their bassinet. The mother/parent should then be re-educated on safe sleep practices as soon as practical.
- Toys and stuffed animals will be removed from the crib when the infant is sleeping.
- · Only one infant may occupy a crib at one time.
- While at home, car safety seats, strollers, swings, infant carriers, infant slings, boppy pillows, and other sitting devices should not be used for sleep/nap time.
- Neonatal rounding is to continue as per policy (See Neonatal Fall Prevention Policy). Newborn safety practices during rooming-in should be monitored regularly and documented.
- Quiet time will take place between the hours of 2-4pm. This will provide the patient with quiet time for herself and her newborn. During this time safe sleep practices should be reinforced.
- Each patient is required to view safe sleep video before discharge. Viewing of the video by the patient/family will be documented in the EMR.

8

Environmental temperature should be maintained at 72 to 78 degrees F.







Hospital policies support/facilitate safe sleep practices

NYCHHC Kings County Hospital Center - Safe Infant Sleep Environment Policy

KINGS COUNTY HOSPITAL CENTER POLICY AND PROCEDURE MANUAL	HOSPITAL MANUAL (HM) Page 9 of 11
DEPT/SERVICE: PATIENT CARE SERVICES	KEN MODDO: 0-6-01 (ODO)
CATEGORY: Provision of Care, Treatment and Services	KEY WORDS: Safe Sleep (SIDS)
SUBJECT: Safe Infant Sleeping Environment	

IX. Pediatric OPD

If temperature instability occurs, an additional layer of clothing can be used. Swaddling the baby with an additional blanket or wearable blanket is acceptable.

provider.
Education is provided to the parents on all pediatric patients up to 6 months of age.
Education on safe sleep is documented by the provider in the EMR.
Literature is available for the parent/parents in the pediatric clinic and is provided by

X. Home Sleep Environment (HSE) Guidelines

the pediatric nurse.

The following information for the mother/ family will be included in the education for safe sleep on discharge:

- 1. All healthy infants should be placed on their backs to sleep.
- 2. All infants should be placed in a separate but proximate sleeping environment (crib, infant bassinet, play-yard, portable crib, or portable play-yard).
- All infants should be placed on a firm sleep mattress. Remove all soft-loose bedding, quilts, comforters, bumper pads, pillows, stuffed animals and soft toys from the sleeping area.
- Never place a sleeping infant on a couch, sofa, recliner, cushioned chair, waterbed, beanbag, soft mattress, air mattress, pillow, synthetic/natural animal skin, or memory foam mattress.

9







Hospital policies support/facilitate safe sleep practices

NYCHHC Kings County Hospital Center - Safe Infant Sleep Environment Policy

KINGS COUNTY HOSPITAL CENTER POLICY AND PROCEDURE MANUAL	HOSPITAL MANUAL (HM) Page 10 of 11
DEPT/SERVICE: PATIENT CARE SERVICES	KEN WODDO O C OL OL OVODO
CATEGORY: Provision of Care, Treatment and Services	KEY WORDS: Safe Sleep (SIDS)
SUBJECT: Safe Infant Sleeping Environment	

X. Home Sleep Environment (HSE) Guidelines (cont.)

- 1. Avoid bed sharing with the infant.
 - * Adult beds do not meet federal standards for infants. Infants have suffocated by becoming trapped or wedged between the bed and the wall/bed frame, injured by rolling off the bed, and infants have suffocated in bedding.
 - * Infants have died from suffocation due to adults rolling over on them.
 - * Sleeping with an infant when fatigued, obese, a smoker, or impaired by alcohol or drugs (legal or illegal) is extremely dangerous and may lead to the death of an infant.
- If a blanket must be used, the preferred method is to swaddle/bundle the infant no higher than the axillary or shoulder level.
 - Swaddling should be discontinued when the infant shows signs of rolling over.
- 3. The use of a "wearable blanket" may be used in place of a blanket.
- 4. Avoid the use of commercial devices marketed to reduce the risk of SIDS.
- Avoid overheating. Do not over swaddle/bundle, overdress the infant, or over heat the infant's sleeping environment.
- Consider the use of a pacifier (after breastfeeding has been well established) at sleep times during the first year of life. Do not force an infant to take a pacifier if he/she refuses.
- 7. Avoid maternal and environmental smoking.
- 8. Breastfeeding is beneficial for infants.
- 9. Home monitors are not a strategy to reduce the risk of SIDS.
- 10. Encourage tummy time when the infant is awake to decrease positional plagiocephaly.
- 11. All mothers should be shown the safe sleep DVD before discharge, and review the appropriate home sleep environment.





Hospital policies support/facilitate safe sleep practices

NYCHHC Kings County Hospital Center - Safe Infant Sleep Environment Policy

KINGS COUNTY HOSPITAL CENTER POLICY AND PROCEDURE MANUAL	HOSPITAL MANUAL (HM) Page 11 of 11		
DEPT/SERVICE: PATIENT CARE SERVICES			
CATEGORY: Provision of Care, Treatment and Services	KEY WORDS: Safe Sleep (SIDS)		
SUBJECT: Safe Infant Sleeping Environment			

References:

American Academy of Pediatrics, 2017. New Safe Sleep Recommendations to Protect Against SIDS, Sleep Related Infant Death,

https://www.aap.org/en-us/about-the-aap/aap-press-room/pages/american-academy-of-pediatrics-announces-new-safe-sleep-recommendations-to-protectagainst-sids.aspx

American Academy of Pediatrics, 2016. American Academy of Pediatrics Policy Statement SIDS and other Sleep-Related Infant Deaths: Updated 2016 Recommendations for a Safe Infant Sleeping Environment, Task Force on Sudden Death Syndrome. *Pediatrics*, 138(5), 2016-2940.

American Academy of Pediatrics, Task Force on Sudden Infant Death Syndrome. (2011). SIDS and Other Sleep-Related Infant Deaths: Expansion of Recommendations for a Safe Infant Sleeping Environment. *Pediatrics*, 128(5), 1030-1039. Centers for Disease Control and Prevention, 2017. Sudden Unexpected Infant Death and Sudden Infant Death Syndrome, https://www.cdc.gov/sids/parents-care-givers.html

Cribs for Kids, 2017. A National Infant Safe Sleep Initiative, http://www.cribsfork-ids.org/?page_id=530

New York State Department of Health, 2016. Safe Sleep for Baby, https://www.health.ny.gov/publications/0672/

Wellspan Health-York Hospital, 2011. Infant Positoning/Safe Sleep Practive Policy, retrieved on 5/201 from http://cribsforkids.org/wp-content/uploads/2011/10/5-hospital-policy-for-infant-sleep-safety.pdf

❖ SIGNATURE PAGE: See Procedure Manual Review Certification







Hospital policies support/facilitate safe sleep practices

NYP Columbia University Medical Center & Weill Cornell Medical Center - Safe Sleep Policy and Algorithm

NewYork-Presbyterian Hospital

Sites: NYH/AH, NYP/LM, NYP/MSCH, NYP/WC Department of Nursing, Children's Practice Manual

Number: PEDS 1219

Page 1 of 4

TITLE: SAFE SLEEP POLICY

POLICY:

- Hospitalized infants, less than 1 year old, greater than 32 weeks postmenstrual
 age and medically stable (on full feedings, room air or nasal cannula, and in
 open crib or bassinette) must be placed back to sleep in a safe sleep
 environment.
- The RN will provide the parents with safe sleep education during the hospital stay and at discharge
- RNs and other healthcare providers will model safe sleep while infants are in the hospital setting.

PURPOSE:

To establish consistent safe sleep practices for all healthcare providers for infants in the hospital setting and implement the American Academy of Pediatrics safe sleep recommendations

APPLICABILITY:

Population Served:

- □ Adult
- Psychiatry
- X

 Obstetrics
- X

 Dediatrics

Care Setting

- □ Ambulatory Care (clinic based)
- X

 Critical Care
- Emergency Department
- X_D Inpatient Non Critical Care
- □ Procedure/Diagnostic Area
- □ Periop
- □ Step-down

SUPPORTIVE EVIDENCE -BASED DATA:

Since the American Academy of Pediatrics (AAP) recommended all babies should be placed ontheir backs to sleep in 1992, deaths from Sudden Infant Death Syndrome have declined dramaticallyIn an updated policy statement and technical report, the AAP is expanding its guidelines on safe sleep forbabies, with additional information for parents on creating a safe environment for their babies to sleep.

WWW.HEALTHYCHILDCARE.ORG/PDF/SIDSPARENTSAFESLEEP.PDF
ACCESSED ON APRIL 25, 2016

EQUIPMENT (IF AVAILABLE)

- Halo Sleep Sack (NICU) (MSCH only)

Policy Dates: New: PEDS 1219

Supersedes Policy Number: N/A

Revised: N/A Reviewed: N/A Date Approved: 4/2016 Dated: N/A







Hospital policies support/facilitate safe sleep practices

NYP Columbia University Medical Center & Weill Cornell Medical Center - Safe Sleep Policy and Algorithm

NewYork-Presbyterian Hospital

Sites: NYH/AH, NYP/LM, NYP/MSCH, NYP/WC Department of Nursing, Children's Practice Manual

Number: PEDS 1219

Page 2 of 4

SAFE SLEEP POLICY, CONT'D

NURSING ASSESSMENT AND CARE:

- 1. Remove toys, clothing, diapers and other articles from patient's crib
- 2. Place head of bed flat
- 3. Follow algorithm to determine if infant qualifies for safe sleep
- 4. Utilize HALO safe sleep sack
- 5. Use one blanket to cover mattress

PROCEDURE:

- 1. Hospitalized infants who meet the criteria as defined by the AAP must be placed
 - A. Safe Sleep Criteria
 - 1) > 32 weeks' postmenstrual age
 - 2) Medically Stable
 - (a) On Room Air or Nasal Cannula
 - (b) Tolerating Full Enteral Feeds
 - (c) In an open crib/bassinet
 - 3) See Attached Algorithm
- 2. Safe Sleep Environments Consist of
 - A. Head of bed flat
 - B. Infant sleeping on their back
 - C. Toys, clothes, diapers, sleeping and developmental aids removed from crib
 - D. One flat sheet on mattress
 - E. Blanket positioned so it stays below the shoulders or using the HALO sleep sack
 - F. Twins and multiples need to be placed in separate sleeping areas
 - G. Removing infant hats or headbands
- 3. Exceptions to Safe Sleep Guidelines
 - A. Any infant with a medical contraindication and a written order

PATIENT TEACHING:

- Using teach-back, instruct families on importance of safe sleep & what safe sleep practices encompasses
- Staff model safe sleep practices for parents
- 3. Encouraging parents to breastfeed
- 4. Immunizations according to AAP and CDC
- http://www.healthychildcare.org/pdf/sidsparentsafesleep.pdf
- 6. http://www.cdc.gov/sids/parents-caregivers.htm

Policy Dates: New: PEDS 1219

Supersedes Policy Number: N/A

Revised: N/A Reviewed: N/A Date Approved: 4/2016 Dated: N/A





Hospital policies support/facilitate safe sleep practices

NYP Columbia University Medical Center & Weill Cornell Medical Center - Safe Sleep Policy and Algorithm

NewYork-Presbyterian Hospital

Sites: NYH/AH, NYP/LM, NYP/MSCH, NYP/WC Department of Nursing, Children's Practice Manual

Number: PEDS 1219

Page 3 of 4

SAFE SLEEP, CONT'D

DOCUMENTATION:

- 1. Document sleeps safe halo sack used under the patient education flow sheet
- 2. Document that education given to the parent on halo sleep sack use

RESPONSIBILITY: PEDIATRICS

REFERENCES:

American Academy of Pediatrics Task Force on Sudden Infant Death Syndrome. (2011). SIDS and other sleep related infant deaths: Expansion of recommendations for a safe infant sleeping environment. *Pediatrics*, 128, (5), e1341-e1367.

Centers for Disease Control and Prevention, HHS. (2012). Sudden infant death syndrome. Retrieved February 16, 2016, from http://www.cdc.gov/sids.

Eunice Kennedy Shriver National Institute of Child Health and Human Development. (2016). Safe to sleep campaign. Retrieved February 16, 2016, from https://www.nichd.nih.gov/sts/Pages/default.aspx

Gelfer, P., Cameron, R., Masters, K., & Kennedy, K.A. (2013). Integrating "back to sleep" recommendations into neonatal ICU practice. *Pediatrics*, 131, (4), e1265-e1270.

KEY WORDS: Safe sleep, neonatal, infant, NICU

APPROVAL METHOD:

Department	Approver's Name	Title	Signature	Date
Nursing	Wilhelmina Manzano, MA, RN, NEA-BC	Senior Vice President and Chief Nurse Executive	William Manzam	4/2016

Committee	Date Approved	
Cross Campus Nursing Practice Council	4/2016	

Policy Dates:

New: PEDS 1219

Supersedes Policy Number: N/A

Revised: N/A Reviewed: N/A Date Approved: 4/2016 Dated: N/A







Hospital policies support/facilitate safe sleep practices

NYP Columbia University Medical Center & Weill Cornell Medical Center - Safe Sleep Policy and Algorithm

NewYork-Presbyterian Hospital Sites: NYH/AH, NYP/LM, NYP/MSCH, NYP/WC Department of Nursing, Children's Practice Manual Number: PEDS 1219 Page 4 of 4 Algorithm to Initiate Safe Sleep Practice Is the infant > 32 weeks' gestational age? NO YES Continue routine intensive care positioning IS THE INFANT & reassess safe sleep when infant is more **MEDICALLY STABLE?** stable & 32 weeks YES SAFE SLEEP Is the infant in a crib or INCLUDES: NO bassinette? Head of bed flat Infant sleeping on Continue routine intensive care NO YES their back positioning & reassess safe sleep Toys, clothes, diapers, when infant is more stable Evaluate if infant can transition sleeping aids removed to crib & begin Safe Sleep from crib Practices **Medically Stable** One flat sheet on Infant **BEGIN SAFE SLEEP** mattress PRACTICES! On Room air or nasal Blanket positioned so cannula it stays below the Tolerating full enteral shoulders or use HALO * Infants with congenital anomalies (Myelomeningocele, Pierre Robin feedings (PO/NG/GT) Sleep Sack Policy Dates: New: PEDS 1219 Supersedes Policy Number: N/A Dated: N/A Revised: N/A Reviewed: N/A





Date Approved: 4/2016



Hospital policies support/facilitate safe sleep practices

Olean General Hospital - Safe Sleep Practice/Infant Positioning Policy

Olean General Hospital		Policy and Procedure Manual			
TITLE: Safe Sleep Pract	ice/ Infant Positioning	POL	ICY#:		
Department or Hospital-Wide Section Name:	Nursing Division-OB/Pediatrics	Revision Date:	Revision #:		
Committee approvals – s	ee meta data information	Original Effective D	ate:		

1) STATEMENT OF POLICY:

SIDS (Sudden Infant Death Syndrome) is considered to be the sudden death of an infant younger than one year of age that remains unexplained after a complete investigation. There has been a significant decrease in the number of infants who have died from SIDS due to healthcare providers and public health campaigns educating parents and caregivers of the risk factors related to SIDS. Healthcare professionals have a vital role in educating parents and families regarding the "Back to Sleep" campaign. The "Back to Sleep" campaign was started in 1994. In 1992 the SIDS rate was 1.2 deaths per 1000 live births. In 2001, the SIDS rate was 0.56 deaths per 1000 live births, which was a decrease of 53% over a ten-year period. The decreasing SIDS rate is occurring due to a reduction in prone positioning. In 1992, prone positioning was seen in 70%, compared to 13% in 2006. As important role models, healthcare professionals are critical in communicating SIDS risk reduction strategies to parents and families, and by practicing safe sleep practices while infant are still in the hospital. There are factors that have been identified that place an infant at an increased risk of SIDS. They include: stomach sleeping, sleep surfaces that are soft (loose, fluffy bedding), overheating during sleep, maternal smoking (during pregnancy or in the infant's environment), and bed sharing.

- PURPOSE:

 a. Establish guidelines and parameters for infant positioning.
- Establish appropriate and consistent parental education on safe sleep positions and environment.
- Establish consistent safe sleep practices by healthcare professionals for infants prior to discharge.
- EQUIPMENT: Bassinettes, Open Cribs, Isolettes, Infant Warmers
- DESIGNATED PERSONNEL: OB Nurses, Pediatric Nurses, Pediatricians

4) PROCEDURE:

a) Infants in the Newborn Nursery:

- Place all infants on their backs to sleep and the head of the bed flat.
 *Infants with a medical contraindication to supine sleep position (i.e. congenital malformations, upper airway compromise, and severe symptomatic gastroesophageal reflux) should have a physician's order along with an explanation documented.
- A firm sleep surface should be used (firm mattress with a thin covering). Use of soft bedding such as pillows, quilts, blanket rolls, and stuffed animals should not be used.
- If an infant is found in bed with a sleeping mother/parent, the infant should be placed in their bassinet and can be returned to the newborn nursery at the discretion of the nurse. The mother/parent should then be reeducated on safe sleep practices as soon as practical.
- 4. Infants should be swaddled/bundled no higher than the axillary or shoulder level. A "sleep sack" may be used. Sleep sacks may be used on infants < 38 pounds and I year of age.</p>
 *If temperature instability occurs, infants may have an additional blanket used by tucking the blanket around the mattress and covering the infant no higher than the axillary or shoulder level.
- 5. The infant's feet should touch the bottom of the bed so he/she cannot wiggle down below the blanket.
- Environmental temperature should be maintained at 72 to 78 degrees F.

Infants in the Neonatal Intensive Care Nursery (NICU):

- 1. Place all infants on their backs to sleep and the head of the bed flat.
 - * Infants with upper airway compromise, life-threatening GE reflux (not mild to moderate apnea/bradycardia), respiratory distress, or a greater degree of prematurity may be placed prone or side lying until resolution of symptoms.
 - Preterm infants and ill newborns may benefit developmentally and physiologically from prone or side lying positioning and may be positioned in this manner when continuously monitored and observed.
 - * Infants with Neonatal Abstinence Syndrome (NAS) with difficult to control symptoms may be placed in a prone position for brief periods of time
 - NICU infants should be placed exclusively on their backs to sleep when stable and in the convalescent stage of their development. (see number 6 for guidelines)







Hospital policies support/facilitate safe sleep practices

Olean General Hospital - Safe Sleep Practice/Infant Positioning Policy

- * Placement of NICU infants on their backs to sleep should be done well before discharge in order to model safe-sleep practices to their families.
- A firm sleep surface should be used (firm mattress with a thin covering). Use of soft bedding such as pillows, quilts, blanket rolls; and stuffed animals should not be used.
- Infants should be swaddled/bundled no higher than the axillary or shoulder level. A "sleep sack" may be used.
 - If temperature instability occurs, infants may have an additional blanket used by tucking the blanket around the mattress and covering the infant no higher than the axillary or shoulder level.
- 4. The infant's feet should touch the bottom of the bed so he/she cannot wiggle down below the blanket.
- 5. Environmental temperature should be maintained at 72 to 78 degrees F.
- The following guidelines should be used to transition NICU patients to the Home Sleep Environment (HSE):
 - a. Babies with a gestational age of 34 weeks and beyond AND greater than 1500 grams without respiratory distress should be placed in HSE.
 - Babies with gestational age 34 weeks and beyond with respiratory distress may be positioned prone until respiratory symptoms are resolving.
 - c. Babies with gestational age under 34 weeks should be assessed when reaching a post-conception age of 33 weeks and weight greater than 1500 grams:
 - If the baby has respiratory distress, staff may continue with prone positioning until respiratory symptoms are resolving.
- Once it is determined that an infant is ready for home sleep environment, the following actions should be completed:
 - Have parents watch the safe sleep DVD and then provide modeling and review of the appropriate home sleep environment.

c) Infants in the Pediatric Unit: (Infants less than 1 year of age)

- 1. Follow the guidelines for the Newborn Nursery.
- If a blanket is needed for the infant, the infant's feet should touch the bottom of the bed so he/she cannot wiggle down below the blanket. If no blanket is needed, the infant may be positioned in the bed appropriately.
- If an infant is found in bed with a sleeping mother/parent, the infant should be placed in their bassinet or crib. The mother/parent should then be re-educated on safe sleep practices as soon as practical.

DOCUMENTATION:

- A. Document the infant's position on the Newborn Nursery, NICU, or Pediatric EMR.
- B. Family/Parental teaching: All parents and caregivers will be educated on SIDS and safe sleep environments and positioning.
 - All healthy infants should be placed on their backs to sleep.
 - All infants should be placed in a separate but proximate sleeping environment (crib, infant bassinette, or Pac 'N' Play).
 - All infants should be placed on a firm sleep surface. Remove all soft-loose bedding, quilts, comforters, bumper pads, pillows, stuffed animals and soft toys from the sleeping area.
 - Never place a sleeping infant on a couch, sofa, recliner, cushioned chair, waterbed, beanbag, soft
 mattress, air mattress, pillow, synthetic/natural animal skin, or memory foam mattress.
 - Avoid bed sharing with the infant.

Risk of bed sharing:

- Adult beds do not meet federal standards for infants. Infants have suffocated by becoming trapped or wedged between the bed and the wall/bed frame, injured by rolling off the bed, and infants have suffocated in bedding.
- Infants have died from suffocation due to adults rolling over on them.
- Sleeping with an infant when fatigued, obese, a smoker, or impaired by alcohol or drugs (legal or illegal) is extremely dangerous and may lead to the death of an infant.
- If a blanket must be used, the preferred method is to swaddle/bundle the infant no higher than the axillary or shoulder level or use an appropriate size blanket that can be tucked in mound the crib mattress and position the infant's feet at the bottom of the bed.
- The use of a "sleep sack" may be used in place of a blanket.
- Avoid the use of commercial devices marketed to reduce the risk of SIDS.
- Avoid overheating. Do not over swaddle/bundle, overdress the infant, or over heat the infant's sleeping environment.
- 10. Consider the use of a pacifier (after breastfeeding has been well established) at sleep times during the





Hospital policies support/facilitate safe sleep practices

Olean General Hospital - Safe Sleep Practice/Infant Positioning Policy

first year of life. Do not force an infant to take a pacifier if he/she refuses.

- Avoid maternal and environmental smoking.
- 12. Breastfeeding is beneficial for infants.
- 13. Home monitors are not a strategy to reduce the risk of SIDS.
- 14. Encourage tummy time when the infant is awake to decrease positional plagiocephaly.
- C. Document all parental teaching (include if the contract was signed and whether the Safe Sleep DVD was viewed) related to sleep safe practices in the mothers EMR.

NAS (Newborn Abstinence Syndrome) & Prone Positioning

Infant Irritable

Comfort Measures

- Rocking
- · Holding (volunteers)
- Swaddling
- · Etc.

IF irritability continues despite efforts to calm

- · May position infant prone
- · Re-assess symptoms of withdrawal when infant wakens
- Consult with Pediatrician

Irritability continues> 12 hours that necessitates prone positioning at times

Consult with Pediatrician

Re-assess need for prone positioning and ALWAYS use comfort measures BEFORE placing an infant prone!

Getting ready for home--

- · Discontinue prone positioning if used.
- · Discuss with primary nursing team, Pediatrician

Begin Home Sleep Environment (if not done earlier) when-

- · Average abstinence scores of< 6 over 24 hours
- . No scores> 10 in the last 24 hours

When implementing the "home sleep environment" prior to discharge:

- KEY POINT -implement when infant is ready for "home sleep" and not earlier in the hospitalization.
- · Review information and safe sleep DVD with parents if not already completed

Family Education

- · Need extra education when prone
- DO NOT say. "I couldn't get him to sleep so I put him on his belly", or "She was very fussy last
 night and slept better being on her belly", or "belly sleeping is okay here in the NICU because our
 babies are monitored- don't do this at home"
- DO say, "To help her calm I put her on her belly for a brief time. This position is sometimes needed to help with withdrawal symptoms".
- Be consistent with messages







Hospital policies support/facilitate safe sleep practices

Rochester General Hospital - Infant Safe Sleep Policy

ROCH REGION	HESTER ROCHESTER GENERAL H	HOSPITAL			
		Policy & Procedure			
Title: Infant Safe Sleep		Date of Origin:	3/10/16	Policy #	NP S8
		Last Reviewed:			
		Last Revised:		7	
		Effective:	4/2016	Page	1 of 6

Policy Statement:

There has been a major decrease in the incidence of Sudden Infant Death Syndrome (SIDS) since the American Academy of Pediatrics' (AAP's) recommendation, made in 1992, that infants be placed in a non-prone position for sleep. However, other causes of unexpected infant death that occur during sleep including suffocation, asphyxia, and entrapment, have increased. The AAP expanded their recommendations to include a safe sleep environment to reduce the risk of all sleep related infant deaths, including SIDS (AAP, 2011).

This policy is in accordance with the Healthy People 2020 Maternal, Infant and Child Health goal MICH-1.9, which is to reduce the number of infant deaths from sudden unexpected infant death including SIDS, unknown causes, accidental suffocation and strangulation in bed.

Parents tend to copy practices they observe in the hospital setting. Health care providers play a vital role in ensuring proper modeling of safe sleep practices while infants are hospitalized.

Purpose:

- To establish guidelines for safe infant positioning during the inpatient hospital stay.
- To establish consistent education to parents/caregivers regarding safe sleep conditions.
- To ensure infant safe sleep recommendations are modeled by healthcare providers and education about safe sleep practices is provided to parents/caregivers prior to discharge.

Definitions:

Sudden infant death syndrome (SIDS) is the sudden death of an infant less than one year of age that cannot be explained after a thorough case investigation, including a scene investigation, autopsy and review of the clinical history.

Sudden unexpected infant death (SUID) is a term used to describe any sudden and unexpected death, whether explained or unexplained (including SIDS). Some SUID can be attributed to suffocation, asphyxia, or entrapment.

Bed sharing is the practice of a parent, sibling or other individual sleeping together with the infant on a shared sleep surface, i.e. a bed, sofa, recliner (not recommended).

Room sharing is the practice of the infant sleeping in a crib or other safe and separate sleep surface in the same room as the parent or caregiver (recommended).







Hospital policies support/facilitate safe sleep practices

Rochester General Hospital - Infant Safe Sleep Policy

	HESTER ROCHESTER GENERA	L HOSPITAL					
		Policy & Procedure					
Title:	Infant Safe Sleep	Date of Origin:	3/10/16	Policy #	NP	S8	
		Last Reviewed:					
		Last Revised:					
		Effective:	4/2016	Page	2	of	6

Procedure:

- Place infants in the supine position for sleep. The back sleep position is the safest. This includes all naps and at night.
- Use a firm sleep mattress with a fitted sheet (pillow case in the Newborn Nursery). Never place baby to sleep on pillows, quilts, sheepskins or other soft surfaces.
- Keep all soft objects, toys and loose bedding out of the baby's sleep area.
 Do not use pillows, blankets, quilts, sheepskins or bumper pads in baby's sleep area, and keep all objects away from baby's face.
- 4. Room-sharing without bed-sharing is recommended.
 - a. Keep infant's sleep area close to but separate from where parents sleep.
 - Infants should not sleep on beds, couches or armchairs with adults or other children.
 - c. It is prudent to provide separate sleep areas and avoid co-bedding for twins and higher order multiples both in the hospital and at home.
- 5. Encourage a smoke free environment for infants.
 - a. Do not expose infants to second hand smoke.
 - b. Avoid alcohol and illicit drug use.
- 6. Avoid overheating and over-bundling.
- 7. Breastfeeding is recommended.
- Consider using a pacifier at bedtime, after discussing with parents. For breastfed infants, delay pacifier use until breastfeeding is well- established, usually by 3-4 weeks of age.
- Avoid commercial devices marketed to reduce the risk of SIDS. These
 include wedges, positioners, special mattresses and special sleep surfaces.
 There is no evidence that these devises reduce SIDS or suffocation or that
 they are safe.

Newborn Nursery

- All parents will receive written and verbal education regarding safe sleep in the hospital and on day of discharge.
- Parents should be encouraged to share safe sleep information with other family members and caregivers of their infant.
- If mother is sleeping and another family member is not holding the infant, the baby should be placed on the back in the bassinet.
- The mattress should have one chuck or pillow case to cover the mattress and the head of the bassinet should be flat.
- There should be no objects in the bassinet. Bulb syringes will be placed in the drawer of the crib. They should be opened and ready for use, if needed.
- Infants should not sleep in swings, infant seats or car seats as they may assume positions that can create risk of airway obstruction.
- After the infant bath, the infant is placed in a sleep sack and safe sleep information is given to parents.







Hospital policies support/facilitate safe sleep practices

Rochester General Hospital - Infant Safe Sleep Policy

ROCHESTER REGIONAL HEALTH Policy & Procedure Title: Infant Safe Sleep Date of Origin: 3/10/16 Policy # NP S8 Last Reviewed: Last Reviewed: Effective: 4/2016 Page 3 of 6

- a. If a sleep sack is not available, the infant will be swaddled in a blanket no higher than the axillary or shoulder level.
- b. If temperature instability occurs, infants may have an additional blanket used by tucking the blanket around the mattress and covering the infant no higher than the axillary or shoulder level.
- Infants will be dressed appropriately for sleep to prevent overheating. Once temperature is stable, no head covering is needed.
- d. The infant's feet should touch the bottom of the crib/bassinet so he/she cannot wiggle down below the blanket.
- 8. Parents should be instructed to not let baby sleep in the hospital bed if mother is sleepy, sleeping or is unable to observe the infant.

Special Care Nursery (SCN)

Begin transitioning the infant to supine sleep position at 32 weeks gestational age as clinical status warrants OR ideally two weeks prior to discharge. This transition should include:

- Supine sleep position for every sleep
- · Head of bed flat
- Sleep sack should be used to help maintain the infant in a normal temperature range

RATIONALE: SCN infants have the potential to be ready for discharge as early as 34 weeks corrected gestational age. Initiating the supine sleep position at 32 weeks gestational age allows for a period of adaptation, evaluation and the opportunity to educate about safe sleep and to model for parents and caregivers safe sleep positioning. The AAP recommends:

- 1. Placing infants supine as soon as medically stable.
- Boundaries made from blanket rolls can serve as potential sources of airway obstruction and entrapment.
 - These should not be used except in extreme cases such as Persistent Pulmonary Hypertension of the Newborn or extreme prematurity and only on radiant warmers.
 - Preterm infants and ill newborns may benefit developmentally and physiologically from prone or side lying positioning and may be positioned in this manner when continuously monitored and observed.
- Some SCN infants have medical contraindications for supine positioning.
 - A provider order is needed for infants who have such conditions.
 - If the team determines the infant cannot be placed in the supine
 position for sleep, the team should discuss this during rounds until
 such a time when the infant does reach criteria for supine
 positioning.







Hospital policies support/facilitate safe sleep practices

Rochester General Hospital - Infant Safe Sleep Policy

	IESTER R	OCHESTI	ER GENERAL HOSPITAL						
			Policy &	Procedure					
Title:	Infant Safe S	leep		Date of Origin:	3/10/16	Policy #	NP	S8	_
				Last Reviewed:					
			ĺ	Last Revised:					
				Effective:	4/2016	Page	4	of	(
		4.	Infants who are diag	nosed with Gastro	esophageal	Reflux Disea	se (C	ERI	2)

- Infants who are diagnosed with Gastroesophageal Reflux Disease (GERD) should be evaluated on a case by case basis to determine if the head of the crib should be elevated.
 - If this is determined necessary, there should be an order for head of bed (HOB) elevated and if it is determined the risk of complications from GERD are greater than the risk from SIDS.
- For infants who are weaning from the incubator, follow the guidelines for the use of sleep sacks.
 - If sleep sacks are not available, bundling should be done with one blanket.
 - If temperature instability occurs, infants may have an additional blanket used by tucking the blanket around the mattress and covering the infant no higher than the axillary or shoulder level.
 - The infant's feet should touch the bottom of the crib so he / she cannot wiggle down below the blanket.
 - Infants in incubators must be weaned from all developmental products PRIOR to being placed in an open crib unless there is a medical indication.
 - If there is a medical indication for developmental products, the provider must write an order.
 - Comfort measures, such as Bendy Bumpers, used for infants receiving phototherapy must be removed from the sleep environment once phototherapy is discontinued.
 - A firm mattress with thin covering (fitted sheet, pillow case) must be used.
 - Use of soft bedding such as pillows, quilts, blanket rolls (exceptions in above rationale), and stuffed animals must not be used.
 - Bulb syringes will be placed in the drawer of the crib. They should be opened and ready for use, if needed.
- Infants will not be left in the arms of sleeping parent in arm chairs or beds. In this case, infant must be placed in their bassinet or crib.
- Infants will be dressed appropriately for sleep to prevent overheating. Once temperature is stable, no head covering is needed.
- AAP Safe Sleep environment guidelines will be followed for any infant on a cardiopulmonary-respiratory monitor countdown, or any infant sleeping in an open crib.
- All SCN families will receive education and reinforcement of Safe Sleep guidelines prior to discharge. Parent should also be encouraged to share safe sleep information with other family members and caregivers on their infant.







Hospital policies support/facilitate safe sleep practices

Rochester General Hospital - Infant Safe Sleep Policy

		Polic	y & Procedure				
Title: Infant Safe		eep	Date of Origin:	3/10/16	Policy #	NP S8	
			Last Reviewed:				
			Last Revised:				
			Effective:	4/2016	Page	5 of	
Pediatric In-patient Unit (Infants less than 1 year of age) 1. Place infants on their backs to sleep. 2. Infants will sleep in a crib or bassinet with a single sheet covering mattress and head of the crib is flat. • Elevated head of crib requires a provider order • If the head of the crib is elevated for a medical necessity ir monitored inpatient setting, parents/caregivers must be edu about the rational for this. • When the infant is medically stable, the head of the crib is to a flat position. 3. Items for care are kept out of the crib/bassinet and on an over-bed 4. Sleep sacks may be used for infants when available. 5. If an infant is found in bed with a sleeping parent: • The infant must be placed in the crib/bassinet. • Parents are re-educated on safe sleep practices. • A progress note must be written documenting co-sleeping of the electronic medical record) must be completed for any patient uponths of age.					y in the educated is returned ed table.		
Educat	1. Parents receive infant safe sleep education, including a video and written information with safe sleep instructions. • This information is given at discharge as a reference and education of other caregivers/family members. 2. Staff education and compliance • Baseline education is achieved through poster presentations and Healthstream Learning Center (HLC) assignments. • Annual updates will be assigned in HLC 3. Monthly crib audits for compliance are conducted and published to the staff. 4. Documentation of patient education in Care Connect will be reviewed of standard chart audits.					d education ons and	
Recommendations for S			ment: SIDS and Other Sleep-Related Infant Deaths: Expansion of for Safe Infant Sleeping Environment, 2011. on Infant Positioning and SIDS. Positioning and SIDS, Pediatr-1126.				
	5		Successful Quality Improvement Project to Improve Infant 9GNN: Journal of Obstetric, Gynecologic & Neonatal olement; 44: S43-S43.				





Hospital policies support/facilitate safe sleep practices

Rochester General Hospital - Infant Safe Sleep Policy

	IESTER ALHEALTH	ROCHESTER GENERAL HOSPITAL				
		Policy &	& Procedure			
Title:	Infant Saf	e Sleep	Date of Origin:	3/10/16	Policy #	NP S8
			Last Reviewed:			
			Last Revised: Effective:	4/2016	Page	6 of
		Beck. B. J. Postnatal parent parent-infant relationships.			nt general h	
Engelke, Z. and Schubb, T. Nursing Reference Center Quick Lesson Sudden Info Death Syndrome (SIDS), CINAHL. 2015						udden Infan
Goodstein, M., Bell, T., and Krugman, S. Improving Infant Sleep Safety Thr Comprehensive Hospital-Based Program. Clinical Pediatrics. Mar2015; 54(3 221.						
		Healthy People 2020, www	.healthypeople.gov			
Laduc, D., Cote, A. and W environments for infants ar Paediatric Society.						
Mason, B., Ahlers-Schmidt, and Schunn, C., Improving Safe Sleep Env for Well Newborns in the Hospital Setting. Clinical Pediatrics. Oct2013 969-975						
		Smith, N. and Engelke, Z. P Syndrome CINAHL, 2015	Parent Teaching: Pr	revention of S	Sudden Infa	nt Death
		Strong Memorial Hospital C Environment	Clinical Practice Gu	ideline infan	t Safe Sleep)
		US Department of Health ar infants and children (birth - NGC:009930. Michigan Qu	24 months). 2007	May (revised	2013 May).

S	Signature	<u>Name</u>	<u>Title</u>	<u>Date</u>
Approva	Buent	Gloria Berent MSHA, BSN, RN, CNOR, NEA-BC	VP/Chief Nursing Officer, Rochester General Hospital	5/10/16

Wellspan Health-York Hospital Infant Positioning / Safe Sleep Practice Policy Wilkinson, J. et.al. Preventive services for children and adolescents. 1995 Jun (revised 2013 Sep). NGC:010044. Institute for Clinical Systems Improvement -





Association.

Nonprofit Organization.



Hospital policies support/facilitate safe sleep practices

St. Mary's Healthcare - Infant Positioning/Safe Sleeping Policy

		Policy #
St. Mary's Healthcare	Title:	INFANT POSITIONING/SAFE SLEEPING POLICY
Care You Can Trust	Replaces Policy:	
ST. MARY'S Organizational	Policy Originator:	Director of Maternal Health
Policy Manual	Concurrence:	
	Effective Date:	10/12/2016
	Revised Date:	6/19/2017
	Chapter Owner Approval:	Michele Walsh, CNO
	AEC/QEC approval Date:	

I. Policy Statement: ABC'S of safe sleep prevents sudden infant death syndrome (SID's). Healthcare professionals have a vital role in educating parent and family members regarding safe sleep. About 90 infants die each year in New York State from sleep-related causes. SID'S has declined but the number of sleep-related deaths caused by suffocation, entrapment, and asphyxia has increased. Since 1992 the American Academy of pediatrics (AAP) guidelines has recommended that infants should be on their back to sleep until 1 year. As important role models, healthcare professionals are critical in communicating SIDS risk reduction strategies to parents and families, and by practicing safe sleep practices while infants are still in the hospital.

II. Purpose:

- 1. Establish guidelines and parameters for infant positioning
- 2. Achieve zero preventable sleep related deaths
- 3. Implement evidence based policy, procedure, and practice

III. Procedure:

- A. Maternity Unit Level 1 Nursery
 - All healthy infants should be placed on their backs to sleep unless physician order states otherwise.
 - All infants should be placed in a separate but proximate sleeping environment (crib, infant bassinette or, Pac N' Play).
 - All infants should be placed on a firm sleep surface. Remove all soft-loose bedding, quilts, comforters, bumper pads, pillows, stuffed animals and soft toys from sleeping area.
 - Parents are instructed ,never place a sleeping infant on a couch, sofa, recliner, cushioned chair, waterbed, beanbag, soft mattress, air mattress, pillow, synthetic/natural animal skin, or memory foam.





Hospital policies support/facilitate safe sleep practices

St. Mary's Healthcare - Infant Positioning/Safe Sleeping Policy

- 5. Parents are instructed to; avoid bed sharing with the infant. Adult beds do not meet federal standards for infants. Infants have suffocated by becoming trapped or wedged between the bed and the wall/bed frame, injured by rolling off the bed, and infants have suffocated in bedding.
- 6. If a blanket must be used, the preferred method is to swaddle /bundle the infant no higher than the arm pits or use an appropriate size blanket that can be tucked in around the crib mattress; position the infant's feet at the bottom of the bed.
- 7. The use of sleep sack may be used in place of a blanket.
- DON'T RELY ON MONITORS; Monitors are not a strategy to reduce the risk of SIDS
- Document all parental teaching and whether the ABC'S of safe sleep video was viewed related to safe sleep practices on the parental teaching portion of the plan of care.

B. NAS-

1. Follow the procedure for the Maternity Unit

- C. <u>Infants in the Intensive Care Nursery (ICU): (Infants less than or equal to 1 year of age)</u>
 Follow the procedure for the Maternity Unit
- D. William hall progressive unit (Infants less than or equal to 1 year of age)
- II. Follow the procedure for the Maternity Unit

II. Definition

SIDS-sudden infant death syndrome NAS-Neonatal Abstinence Syndrome

ABC'S of Safe Sleep

Alone

- Alone means a separate sleep space (Same room, not the same bed)
- No adults
- No siblings or twin
- No pets
- No pillows, blankets, bumpers or stuffed animals

Back

- No wedges or positioners
- Not on my tummy (tummy time when awake and supervised)
- No side sleeping
- No elevation
- * No increased risk of chocking got healthy infants (Breast is best!)

Crib

- Firm sleep surface (No co-sleepers in bed or attached to slide)
- No car seats, carriage, chairs, swings, tubs or, breastfeeding pillows
- Not too warm by wearing too many layers or covers
- Onesies and light blanket up to chest and tucked into mattress or, sleep sack
- ❖ DON'T RELY ON MONITORS

III Reference:

American Academy of predication Policy Statement, Task Force on Sudden Infant Death Syndrome. The Changing Concepts of Sudden Infant Death Syndrome: Diagnostic Coding Shifts, Controversies Regarding Sleeping Environment, and New Variables to consider in reducing risk. Pediatrics, November 2005; 16(5):1245-1255

National Institute of Child Health and Human Development (NICHD), Continuing Education Program on SIDS Risk Reduction.





Hospital policies support/facilitate safe sleep practices

Stony Brook Medicine Children's Hospital – Infant Sleep Position Safe Sleep Policy



Stony Brook Medicine Children's Hospital

Subject: PEDPC2063 Infant Sleep Position: SAFE SLEEP	Published Date: 03/31/2017
Provision of Care Treatment and Services	Next Review Date: 03/31/2020
Scope: Hospital Wide	Original Creation Date: 06/01/1994

Printed copies are for reference only. Please refer to the electronic copy for the latest version.

Responsible Department/Division/Committee:

Nursing

Policy:

Stony Brook University Hospital (SBUH) adheres to the American Academy of Pediatrics (AAP) position on sleep positioning for Sudden Infant Death Syndrome (SIDS) prevention in the newborn/infant patient population (known as the Back to Sleep initiative, as outlined in AAP policy statement of November 2011)

Definitions:

Authorized provider - An individual permitted by law and Stony Brook University Hospital (SBUH) to provide care, treatment and services within the scope of licensure and/or consistent with individually granted privileges.

Infant - A child during the period from birth to one year of age.

Procedures:

A. Sleep position: Infants with stable pulmonary and cardiovascular systems should be placed on their back when being put down to sleep on a flat surface. The AAP recommends the transition take place before the infant's anticipated discharge, by 32 weeks' postmenstrual age.

Page 1 of 3





Hospital policies support/facilitate safe sleep practices

Stony Brook Medicine Children's Hospital - Infant

Stony Brook Medicine Children's Hospital – Infant Sleep Position Safe Sleep Policy

- a. Any exceptions to the flat lying back to sleep position require the order of an authorized provider:
 - i. Diagnosis or rationale for non-back sleep position
 - ii. Recommended sleep position
 - iii. Duration of recommended position (i.e. when to reevaluate)

B. Crib Safety

- a. No co-bedding for twins and higher order multiples.
- b. No equipment, blankets or objects should be in the crib/bed. The ONLY exception is a pacifier which may be loose or in use in the crib/bed.
- c. Any mattress cover must be snug-fitting.
- d. Safe blanket use Appropriate use of blankets includes:
 - i. As a mattress cover (if can be snugly fit)
 - For swaddling/bundling the top of the blanket should be kept at axillary or shoulder level. (If available, a sleep sack should be used.)
 - iii. As a top cover for warmth Place baby with feet to foot of the crib, tuck a thin blanket around the crib mattress, cover baby only as high as his/her chest.
- C. Education: Prior to discharge, the registered professional nurse (RN) instructs the patient family to practice safe sleep positioning as per this policy. This education is documented on the Parent Education form.

Forms:

Patient Education Record (In EPR)

Page 2 of 3





Hospital policies support/facilitate safe sleep practices

Stony Brook Medicine Children's Hospital – Infant Sleep Position Safe Sleep Policy

Policy Cross Reference:

None

Relevant Standards/Codes/Rules/Regulations/Statutes:

None

References and Resources:

AAP Policy Statement

SIDS and Other Sleep-related Infant Deaths: Updated 2016
Recommendations for a Safe Infant Sleeping Environment. *Pediatrics*. 2016; 138(5):e20162938.

Curriculum for Nurses: Continuing Education Program on SIDS Risk Reduction. Eunice Kennedy Shriver National Institute of Child Health and Human Development, NIH, DHHS, (2014). Continuing Education Program on SIDS Risk Reduction (06-6005). Washington, DC: U.S Government Printing Office. Available online http://www.nichd.nih.gov/SIDS/sidsnursesce.cfm

Page 3 of 3





Hospital policies support/facilitate safe sleep practices Strong Memorial Hospital - Back to Sleep Policy





 Origination:
 5/1/2013

 Last Approved:
 3/22/2019

 Last Revised:
 3/22/2019

 Next Review:
 3/21/2022

PolicyStat ID: 5870379

Owner: Ann Ottman
Policy Area: SMH Guidelines

References:

Applicability: University of Rochester - Strong

Memorial Hospital

MEMORIAL HOSPITAL

Infant Safe Sleep Environment

General Information:

Sudden Infant Death Syndrome (SIDS) is the sudden death of an infant less than 12 months of age that cannot be explained after a thorough investigation is conducted, including an autopsy, investigation of the place of death and review of the clinical history. Sudden Unexpected Infant Death (SUID) is a term used to describe any sudden and unexpected death, regardless of whether or not it is caused by SIDS. SUIDs can be attributed to several preventable causes including suffocation, asphyxia, and entrapment.

In 1994, the American Academy of Pediatrics initiated the "Back to Sleep" campaign to promote supine sleep for the prevention of SIDS. In 1996, the campaign was updated to encourage supine sleep in premature as well as term infants. In 2011 the AAP expanded recommendations beyond "Back to Sleep" to include additional recommendations for a Safe Infant Sleeping Environment. In 2016 the AAP updated their recommendations for a safe infant sleeping environment.

Purpose:

It is essential for staff that cares for infants to promote safe sleep practices through implementation, role modeling and patient education. These guidelines outline the 2016 AAP safe infant sleep environment recommendations that should be implemented by all staff that provide care to infants.

AAP 2016 Safe Infant Sleeping Environment:

Unless medically contraindicated the following A-Level recommendations should be in place for all infants to promote a safe sleep environment.

- 1. Place the infant in a supine position for sleep for all naps and at night. Once an infant can roll from prone to supine and supine to prone, the infant can be allowed to remain in their assumed position.
- 2. Use a firm sleep surface, such as a mattress in a safety-approved crib, covered by a secured or fitted sheet. Area should be free of hazards such as dangling cords (including balloons), electric wires, and window-covering because they might present a strangulation risk. (Infants should NOT sleep in swings that are in an upright position, infant seats or car seats as they might assume positions that can create risk of suffocation or airway obstruction).
- 3. Breastfeeding is recommended.
- 4. Room-sharing without bed-sharing. A separate but proximate sleeping environment is recommended. An infant should not share a bed, sleeper chair or chair with another adult or child while asleep. If an infant is

Infant Safe Sleep Environment. Retrieved 06/25/2019. Official copy at http://urmc-smh.policystat.com/policy/5870379/. Copyright © 2019 University of Rochester - Strong Memorial Hospital

Page 1 of 5





Hospital policies support/facilitate safe sleep practices Strong Memorial Hospital - Back to Sleep Policy

found bed sharing with a sleeping adult, the infant will be returned to their crib, re-education will be provided to the caregiver and documented. Reeducation along with documentation will occur with repeated instances of bed sharing.

- Keep soft objects and loose bedding out of the crib, including bumper pads, pillows, blankets, quilts and stuffed toys.
- 6. Consider offering a pacifier at naptime and bedtime once breastfeeding is firmly established and after discussion with parent/caregiver. Pacifiers should be one piece construction with an easily grasped handle and a flange large enough to prevent mouth entry. Pacifiers that have the stuffed animals or attached strings can be dangerous.
- Avoid smoke exposure (including changing clothes prior to handling infant after being exposed to smoke) and use of alcohol or illicit drug use around infant.
- Avoid overheating. Infant should be dressed appropriately for the environment, with no more than one
 layer more than an adult would wear to be comfortable in that environment.. Infant sleep clothing that is
 designed to keep the infant warm without the possible hazard of head covering or entrapment can be
 used.
- 9. Infants should be immunized in accordance with AAP and CDC recommendations.
- Home cardiopulmonary monitors should not be used as a strategy reduce the risk of SIDS.
- 11. Health care providers, staff in newborn nurseries and NICU's and child care providers should endorse and model the SIDS, risk-reduction recommendations from birth. Parents/caregivers of infants will be proved safe sleep education.
- 12. Media should follow safe sleep guidelines in messaging.
- If medical contraindications are present that prevents implementing AAP recommendations on pediatric general care units, a provider order should be requested.
- 14. Swaddling. AAP 2016 cautions that there is a high risk of death if a swaddled infant is placed in or rolls to the prone position. If swaddling used the AAP recommends the following:
 - · Infant should be placed supine.
 - Swaddling should be snug around the chest but allow room at hips and knees to avoid exacerbation
 of hip dysplasia.
 - · Once the infant attempts to roll, swaddling should be discontinued.

Healthy Newborn Guidelines:

- Mothers' are educated about safe sleep practices during their postpartum stay. Written safe sleep information is provided and mother is encouraged to view Safe Sleep video.
- Mother signs Safe Sleep Initiative (form SH 2110) prior to discharge, indicating commitment to safe sleep practices and acknowledging if she viewed safe sleep video during her postpartum stay.

NICU Specific Guidelines:

- Begin transitioning the infant to a supine sleep position by at least 32 weeks gestational age unless the infant's clinical status prevents them from lying supine (eg. medical condition/incision which prevents them from supine positioning, advanced respiratory support, etc).
- 2. The transition should include:

Infant Safe Sleep Environment. Retrieved 06/25/2019. Official copy at http://urme-smh.policystat.com/policy/5870379/.
Copyright © 2019 University of Rochester - Strong Memorial Hospital

Page 2 of 5





Hospital policies support/facilitate safe sleep practices Strong Memorial Hospital - Back to Sleep Policy

- Parent education
- · Supine sleep position for all sleep (daytime and nighttime)
- · Head of the bed flat
- Wearable blanket (eg. Halo Sleepsack) may be needed to help maintain infant in a normal temperature range.
- Often, preterm infants require additional layer to support thermoregulation as infants are weaning to an open crib. If additional blankets/layers are required, a blanket should be placed INSIDE the sleep sack on the torso/legs only with the infant's arms out and through the sleep sack. For example: At most, infants should only be dressed in the following:
 - An onesie
 - · An outfit/ pajama
 - · One blanket with infant's arms bundled out
 - · One sleep sack with arms through armpit holes
- If patient continues to have temperatures below normal range, the infant should be placed in an isolette per the "Transfer of Preterm Infants from Incubator to Open Crib" policy.
- Rationale: NICU infants have the potential to be ready for discharge as early as 34 weeks corrected
 gestational age. By initiating the supine sleeping position at 32 weeks this allows for a period of
 adaptation, evaluation as well as the opportunity to educate parents and caregivers. The AAP
 recommends placing infants supine as soon as medically stable.¹
- If a medical contraindication exists for not placing an infant in the supine position for sleep, a provider order is needed.
- If after 32 weeks corrected gestational age the infant needs to maintain an elevated head of bed, a
 provider order is required. Ongoing evaluation by the team during rounds should continue until such time
 as the infant meets criteria.
- Infants who are diagnosed with gastro esophageal reflux disease (GERD) should be evaluated on a case by case basis for keeping the head of the bed elevated and should only have an order to do so if it is felt the risk of complications from GERD is greater than the risk from SIDS.
- 6. Parents and caregivers should be educated about safe sleep practices during their NICU stay. Discussion should start prior to 32 week gestation. Provide parents with Safe Sleep information and offer them opportunity to view safe sleep video. Educational materials are available in English or Spanish. Parents should be encouraged to share safe sleep practices with family members or caregivers of their infant.
- 7. For infants who are weaning from the incubator please follow the guidelines for bundling or Halo Sleeper use. Halo Sleepers are available in either premature or newborn size. If the infant must be bundled with a blanket, bundling should be done with one blanket and the top blanket between the nipples and shoulders tucked under the mattress with their feet at the bottom of the bed.

Rationale: Loose bedding should not be used in the infant's sleeping environment.

Infants in incubators should be weaned from all developmental positioning products **PRIOR** to being placed in an open crib unless there is a medical indication. If there is a medical indication for the use of a position aide, a provider order is required.

Infant Safe Sleep Environment. Retrieved 06/25/2019. Official copy at http://urmc-smh.policystat.com/policy/5870379/. Copyright © 2019 University of Rochester - Strong Memorial Hospital

Page 3 of 5





Hospital policies support/facilitate safe sleep practices Strong Memorial Hospital - Back to Sleep Policy

Documentation:

- · Need for order (provider or nursing driven) for positioning outside of these guidelines
- · Rationale for alternate positioning must be documented
 - Notes from OT or providers
- · Education for parents must be documented (written material, video prescribed/viewed)
- · Parental non-compliance must be documented via EMR.

References:

- American Academy of Pediatrics. (2011) SIDS and Other Sleep-Related Infant Deaths: Expansion of Recommendations for a Safe Infant Sleeping Environment. Task Force on Sudden Infant Death Syndrome. Pediatrics 28(5). 1030-1040
- American Academy of Pediatrics. (2016) SIDS and Other Sleep-Related Infant Deaths: Updated 2016 Recommendations for a Safe Infant Sleeping Environment. Task Force on Sudden Infant Death Syndrome. Pediatrics 138 (5)
- Kuhlmann, S., Athlers-Schmidt, C.R, Lukasiewicz, G., & Macasiray-Truong, T.M (2016). Interventions to Improve Safe Sleep Among Hospitalized Infants at Eight Children's Hospitals. Hospital Pediatrics 6 (2). 88-94
 - McMullen, S.L. (2013). Transitioning Premature Infants Supine: State of the Science. MCN. 38(12) p.8-12
- Vandenplas, Y; Rudolph, C.D; Di Lorenzo, C; Hassal, E.; Liptak, G; Mazur, L.; Sondheimer, J.; Staiano, A.; Thomson, M.; Veereman-Wauters, G.; Wenzl, T.G. (2009). Pediatric Gastroesophageal Reflux Clinical Practice Guidelines: Joint Recommendations of the North American Society for Pediatric Gastroenterology, Hepatology, and Nutrition (NASPGHAN) and the European Society for Pediatric Gastroenterology, Hepatology, and Nutrition (ESOGHAN). Journal of Pediatric Gastroenterology and Nutrition, 49, 498-547.
- · Healthy People 2020. https://www.healthychildren.org

Parent Education Materials

- · Safe Sleep Video
- · Safe Sleep Brochure

Statement

Attachments:

Guidelines are intended to be flexible. They serve as reference points or recommendations, not rigid criteria. Guidelines should be followed in most cases, but there is an understanding that, depending on the patient, the setting, the circumstances, or other factors, guidelines can and should be tailored to fit individual needs.

No Attachments

Approval Signatures

Ann Ottman: Assistant Quality Officer

Approver Date
Ann Ottman: Assistant Quality Officer 3/22/2019

Infant Safe Sleep Environment. Retrieved 06/25/2019. Official copy at http://urme-smh.policystat.com/policy/5870379/.
Copyright © 2019 University of Rochester - Strong Memorial Hospital

3/12/2019

Page 4 of 5







Hospital policies support/facilitate safe sleep practices

Strong Memorial Hospital - Back to Sleep Policy

Approver	Date
Tracy June	3/4/2019
Matthew Allen	3/4/2019
Ann Ottman: Assistant Quality Officer	3/4/2019



Infant Safe Sleep Environment. Retrieved 06/25/2019. Official copy at http://urmc-smh.policystat.com/policy/5870379/. Copyright © 2019 University of Rochester - Strong Memorial Hospital

Page 5 of 5





Hospital policies support/facilitate safe sleep practices

United Memorial Medical Center - Safe Sleep for Babies Policy

POLICY AND PROCEDURE

1 of 2

United Memorial Medical Center

Batavia, New York

Policy #:	Safe Sleep For Babies		
Dept of Origin:	Maternity		
Date of Origin: 10/2014		P & P Date: 1/26/17	Effective Date: 2/26/17

Goal: To educate all parents about safe sleep practices and then to promote and foster the development of those practices throughout their hospital stay.

Department/ Personnel Impacted: Maternity/Nursery, ICU, ER and any staff working on units serving infants under the age of 1.

Purpose:

- 1) To establish guidelines and parameters for infant positioning.
- Establish appropriate and consistent parental education on safe sleep positions and environment
- Provide consistent safe sleep practices by healthcare professionals for infants prior to discharge.

Policy Statement:

Infants in the newborn nursery and rooming in with mothers:

- > All infants will be placed on their backs to sleep with the head of the bed flat.
- A firm sleep surface should be used. Use of soft bedding such as pillows, quilts, blanket rolls and stuffed animals should not be allowed.
- If an infant is found co-sleeping with a mother/parent, the infant should be placed back in their bassinet the mother/parent should then be re-educated on safe sleep practices.
- > A sleep sack should be used once the infant is transferred to his/her postpartum room, teaching should be provided to parents on use of sleep sack.
- Preterm infants and ill newborns may benefit developmentally and physiologically from prone or side lying positioning and may be positioned in this manner with a physician's order and when continuously monitored and observed.

Infants(less than 1 year of age) in the Pediatric Unit (ICU) and ER:

- > Follow the guidelines for the newborn nursery.
- If a blanket is needed, the infant's feet should touch the bottom of the bed so he/she cannot wiggle down below the blanket and blanket needs to be tucked in on all three sides.





Hospital policies support/facilitate safe sleep practices

United Memorial Medical Center - Safe Sleep for Babies Policy

Procedure:

- 1) On admission (prior to delivery if possible, if not shortly after birth) all mothers will be provided with the infant safety guidelines form.
- Nursing staff will review safety guidelines with mother, ensuring they understand that:
 - a. Sleeping with the baby or "co-sleeping" is not permitted in the hospital, as it can be dangerous and baby could be hurt or even suffocated.
 - Babies should never be put to sleep on an adult bed, sofa/couch, chair or recliner, pillows or any other soft surfaces.
 - c. Baby must be placed to sleep on his/her back in the open crib, alone without any soft items (stuffed toys, pillows etc.) whenever mother is napping, sleeping or using the bathroom.
- The mother and the RN responsible for explaining the safety guidelines will both sign the form; one copy will be placed in the infants' chart, the other given to the mother for reference.
- When infant is transported to postpartum room he/she should be placed in a hospital sleep-sack. Parents will be instructed on use of sleep sack and told to call the nurse for a replacement if it gets soiled.
- Throughout stay nursing staff should continue to model a safe sleep environment by using the sleep sack in an uncluttered open crib.
- Throughout hospital stay and at discharge education will be provided to all mothers encouraging them to:
 - a. Always place baby on his/her back to sleep.
 - Use a firm sleep surface, covered by fitted sheet and free of soft objects (i.e. crib bumpers, toys, loose bedding etc.)
 - Never place an infant on a couch, sofa, recliner, cushioned chair, waterbed, beanbag, soft mattress, pillow, synthetic/natural animal skin or memory foam mattress.
 - d. Avoid the use of commercial devices marketed to reduce the risk of SIDS.
 - e. Not smoke or allow smoking around the baby.
 - f. Make sure grandparents, babysitters and any other caregivers also place the baby on his/her back to sleep in a safe environment.
 - g. Avoid bed sharing with infant.
 - RISK OF BEDSHARING- adult beds do not meet federal standards for infants. Infants have suffocated by becoming trapped/ wedged between the bed and wall/bed frame, injured by rolling off the bed and suffocated in the bedding. Infants have died from suffocation due to adults rolling over on them. Sleeping with and infant when fatigued, obese, a smoker or impaired by alcohol of drugs (legal or illegal) is extremely dangerous and may lead to the death of an infant.
 - Avoid overheating. Do not over bundle, over dressing or over heat the infant or his/her sleep environment.
 - i. Encourage supervised tummy time when infant is awake.
 - Breastfeeding is beneficial for infants.
 - k. Consider use of pacifier at sleep times (once breastfeeding has been well established).





Hospital policies support/facilitate safe sleep practices

United Memorial Medical Center - Safe Sleep for Babies Policy

- Prior to discharge all parents will need to watch the "A.B.C Safe Sleep" video provided through the Safe Babies New York program, and complete survey.
- Documentation of all parental teaching should be completed in the infant's eMAR.

Reference(s):

- Safe Babies New York. (2014, April 1). Retrieved October 28, 2014, from http://ocfs.ny.gov/main/publications/Pub5161.pd
- What does a safe sleep environment look like? (2012, September 1). Retrieved October 28, 2014, from http://ocfs.ny.gov/main/publications/20090306-BTSEnglish tearsheet-FINAL.pdf
- Keeping Sleeping Babies Safer. (2008, August 1). Retrieved October 28, 2014, from http://ocfs.ny.gov/main/publications/Pub5002.pdf

Attachment(s): None

Recommending Department(s): Maternity

Original Author: Emily Callari RN

This Policy Replaces the Following:

Tills I olicy I	replaces the Followin	j.	
Date Reviewed/ Revised	10/10/16		
Reviewed by	E.Callari RN		
Revised by	E.Callari RN		i





Hospital policies support/facilitate safe sleep practices

Westchester Medical Center - Infant Positioning for Safety Policy

WESTCHESTER MEDICAL CENTER

Nursing: Neonatal & Pediatrics
CLINICAL PRACTICE GUIDELINE: All Campus Locations

		Manual Code: CPG-1A					
		Page 1 of 4					
TITLE:	·						
Infant Positioning for Saf	Infant Positioning for Safety						
EFFECTIVE: 7/2014	REVIEWED: 4/2015	REVISED:					

AUTHOR(S)

Director, Quality and Safety MFCH Vice President of Nursing, Patient Care Services MFCH Infant Positioning Task Force

SCOPE AND PURPOSE

The purpose of this guideline is to provide guidance for staff for appropriate positioning and handling of infants ages 0-1 throughout Westchester Medical Center. Promotes safe practices for sleeping, feeding, and being held by staff or parents or when moving throughout the organization.

OVERVIEW

Infants are at risk for injury through unsafe sleep practices, when being held in the arms of staff or parents or while being fed. Injuries may include, but are not limited to, fractures or other injury related to infants being dropped while being fed; transferring to bassinette, crib or while being transported off the nursing unit while being held; injury related to unsafe sleep practices such as co-bedding.

TARGET CLINICAL POPULATION

All infants, ages 0-1, throughout Maria Fareri Children's Hospital and Westchester Medical Center

OBJECTIVES

To minimize the risk of infant injury to infants age 0-1 while receiving care at Westchester Medical Center and to provide education to staff and families promoting safe infant handling and positioning.

TARGET USERS

Nurses, Physicians, Physician Assistants, Nurse Practitioners, and Allied Health Professionals at Westchester Medical Center caring for infant patients.





Hospital policies support/facilitate safe sleep practices

Westchester Medical Center - Infant Positioning for Safety Policy

WESTCHESTER MEDICAL CENTER

Nursing: Neonatal & Pediatrics
CLINICAL PRACTICE GUIDELINE: All Campus Locations

Manual

Code: CPG-1A

Page 2 of 4

GUIDELINE

- 1. Sleep Positioning:
 - a. For all healthy newborns and small infants, the sleeping position must be on their back. Consistent with the 1998 and 2005 AAP policy statement and the Task Force for Infant Safety, for healthy newborns and infants, non-prone positioning is the safest and most appropriate position for sleep.
 - b. Infants should be placed for sleep in bassinettes or cribs for sleep with no additional items in the crib. No bumpers, pillows or toys should be in the bassinette when the infant is placed for sleeping.
 - Infants should not be placed on chairs, couches or pull out cots for sleeping.
 - Bed sharing or co-bedding between infants and family is discouraged as it may increase the risk of injury.
 - e. For preterm and ill infants receiving care in the Neonatal ICU, positioning should be as appropriate for the clinical condition of the infant as continuous monitoring is in place for these patients.
 - f. For acutely ill infants, alternative positioning may be appropriate depending on their clinical condition (prone to improve oxygenation, severe reflux refractory to other interventions, etc). The care team should discuss optimal positioning of the infant during family centered rounds so families may be educated on rationale for alternative positions from the back. Continuous monitoring with pulse oximeter or monitor must be in utilized when positions other than back are utilized. The practitioner must document in the medical record the rational for alternative positioning along with any instructions and education provided to the family.
 - g. Following the acute phase of care, infants who have been alternatively positioned should be transitioned to sleeping on their back prior to discharge to promote safe sleep practices with families.
 - h. Parents and families with infants less than one year should be educated on safe sleep practices, including the "Back to Sleep" initiative upon admission and throughout the hospitalization. Instructional material regarding safe sleep practices should be distributed on admission to all families with infants less than one year. The video "ABC's of Safe Sleep" should be provided to all families of infants prior to discharge.





Hospital policies support/facilitate safe sleep practices

Westchester Medical Center - Infant Positioning for Safety Policy

WESTCHESTER MEDICAL CENTER

Nursing: Neonatal & Pediatrics
CLINICAL PRACTICE GUIDELINE: All Campus Locations

Manual

Code: CPG-1A

Page 3 of 4

2. Holding

- a. When moving throughout the hospital, parents should be instructed to place infant in stroller, wagon or crib. Parents should not hold the infant in their arms while walking in the hospital.
- b. When cuddling an infant, parents should be encouraged to seek assistance if needed to place baby in crib. Supportive devices, such as a blanket or sheet to sling the baby in the parent's arms may be utilized.

3. Infant feeding

- a. While the newborn or infant is feeding, positioning devices should be utilized to promote infant safety.
- b. Mother/family education regarding infant safety should be incorporated into all aspects of care, including infant feeding instruction. Specific education should include:
 - If mother is tired, she should be encouraged to request assistance from staff to place in or remove baby from bassinette for feeding
 - For postpartum patients, mother and family members should not walk with baby in her/his arms. Baby should be transported only in the bassinette.
 - iii. Gel pads and pillows may be used to support the mother's arms while feeding but care should be taken that the baby is not propped higher than the bed side rail.
 - iv. A sheet or blanket maybe used to "tuck" the infant to the mother to prevent accidental injury through an infant fall
- c. When mother is holding or feeding baby, staff should complete frequent rounds to assess mother's needs, including need for sleep, assistance to bathroom or assistance to place baby into bassinette. Some maternal circumstances may increase the risk of accidental infant injury including:
 - i. Cesarean delivery
 - ii. Receiving pain medication
 - iii. Symptomatic anemia
 - iv. Early morning hours

In these circumstances, staff may need to increase the frequency of rounding to assess the mother's level of sleepiness if holding or feeding the infant.

 Infant must not be placed to sleep in bed with the mother but should be placed nearby in the bassinette or crib.





Hospital policies support/facilitate safe sleep practices

Westchester Medical Center - Infant Positioning for Safety Policy

WESTCHESTER MEDICAL CENTER

Nursing: Neonatal & Pediatrics
CLINICAL PRACTICE GUIDELINE: All Campus Locations

Manual

Code: CPG-1A

Page 4 of 4

- 5. When an infant is at least six months old and can independently roll in both directions, sleep position may be the infant's preference but more frequent rounding and assessment should occur. Side rails and crib rails must be in the up position when the infant is in the crib.
- 6. Sleep sacks brought from home by the family may be used for safe positioning.
- A blanket may be used to tuck infant in crib or bassinette but must be tucked in under the armpits.

APPROVALS

Patricia Wrobbel, DNP, MBA, RN, CPHQ Senior Vice President, Patient Care Services & Chief Nurse Executive

Renee Garrick, MD, Executive Medical Director





Hospital policies support/facilitate safe sleep practices

Winthrop University Hospital - Safe Infant Sleep Policy

WINTHROP UNIVERSITY HOSPITAL

SUBJECT:	SAFE INFANT SLEEP POLICY
EFFECTIVE DATE:	9/2015; 5/2016
SUPERSEDES:	5/2014
UPDATE FREQUENCY	ANNUALLY
Cross Reference:	
REFERENCES:	SIDS and Other Sleep-Related Infants Deaths: Expansion of Recommendation for a Safe Infant Sleeping Environment. TASK FORCE ON SUDDEN INFANT DEATH SYNDROME. Pediatrics; October 17, 2011 DOI: 10.1542/peds.2011-2284
RESPONSIBLE FOR DEVELOPMENT APPROVED BY:	
Applicable Departments	Mother/Baby, Pediatrics, Labor and Delivery, NICU
Applicable Disciplines	MD, APRN, RN, NA
Responsible for Implementation	Department Managers

POLICY:

To reduce infant related deaths including Sudden Infant Death syndrome (SIDS) by improving safe sleep practices using evidence based infant mortality reduction strategies recommended by the 2011 AAP policy statement.

PROCEDURE:	KEY POINTS:
Infants will be placed on their back in a bassinet with a flat firm crib mattress covered by a fitted sheet.	Supervised, awake tummy time is recommended to facilitate development and to reduce the development of positional plagiocephaly.
Infants maybe brought into the bed for feeding or comforting but should be returned to their own crib when the parent is ready to return to sleep	AAP does not recommend any bed sharing due to the increased risk of SIDS or suffocation while bed sharing.





Hospital policies support/facilitate safe sleep practices

Winthrop University Hospital - Safe Infant Sleep Policy

AAP endorses the use of one piece sleeper called a "halo sack" as an alternative to loose blankets.	Infant sleep clothing designed to keep infant warm without the possible hazard of head covering or entrapment can be used.
Keep soft objects such as pillows, stuffed toys, quilts, comforters, sheepskin bedding (blankets and sheets) out of the crib. Avoid the use of bumpers, wedges, positioners and special mattresses	
Infants should be dressed appropriately for the environment, with no more than one layer.	Avoid over bundling and covering of the face and head. Parents and caregivers should evaluate for any signs of overheating such as sweating or the infant's chest feeling hot to touch.
Give no pacifiers or artificial nipples.	Pacifiers are only recommended when breastfeeding is established by 3-4 weeks of life.
Educate parents and other caregivers about smoking, use of alcohol and other illicit drugs before and after birth.	There is an increased risk of SIDS with prenatal and postnatal exposure to alcohol or illicit drug use.
Breastfeeding and immunizations are recommended and have been shown to be protective against SIDS.	Breastfeeding and immunizations are associated with reduced risk of SIDS.
The parents and other caregivers will be instructed to view the NYS ABC VIDEO recommended by the AAP to provide education regarding safe sleep practices to reduce SIDS.	NYS ABC VIDEO can be viewed on Newborn Channel.

ST. MARY'S HEALTHCARE AMSTERDAM

The policy has helped our organization model safe sleep practices for infants throughout the hospital including our maternity and ICU. It also is a great resource for supporting teaching points for parents. Now our community knows the importance of safe sleep. We were also able to apply for cribs for kids silver status to signify safe sleep practices within our hospital.

To read more about St. Mary's Healthcare Amsterdam, see **Section 10.**



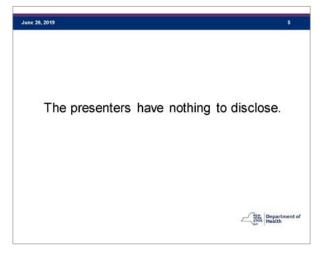


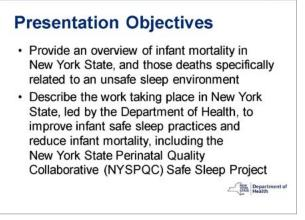














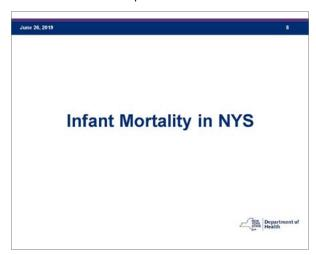


New York State Perinatal Association Conference. June 2017. Intended audience: Hospitals and NICUs.

Presentation Objectives

- Discuss safe sleep challenges specific to the NICU identified by NYSPQC Safe Sleep Project participants
- Describe safe sleep strategies implemented at NYSPQC participating NICU sites, University of Rochester Medical Center and New York University Medical Center
- Respond to audience questions and facilitate discussion regarding NICU related concerns and challenges





Infant Mortality in NYS

- Infant mortality, or the death of infants under one year of age, is a fundamental indicator for the overall health and wellbeing of a community.
- NYS has made progress by reducing its infant mortality rate from:
 - . 6.0 deaths per 1,000 live births in 2002, to
 - · 4.5 deaths per 1,000 live births in 2014.



Infant Mortality in NYS

- Sudden unexpected infant death (SUID) is the death of an infant less than one year of age that occurs suddenly and unexpectedly where the cause of death is not immediately apparent prior to the investigation.
- · SUID includes deaths resulting from:
 - · Sudden Infant Death Syndrome (SIDS);
 - Sleep-related causes of infant death including accidents related to where or how the infant slept, such as suffocation, entrapment, or strangulation; or
 - · Unknown causes of death.



Infant Mortality in NYS The ~100 infants who died suddenly and unexpectedly in New York State during 2014, are enough to fill five kindergarten classrooms.



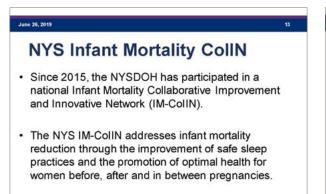


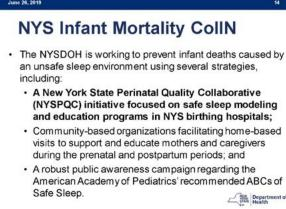




New York State Perinatal Association Conference. June 2017. Intended audience: Hospitals and NICUs.

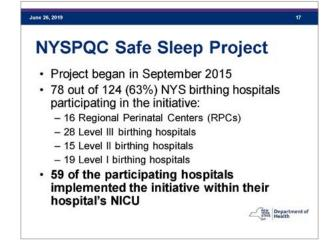
Department of Health

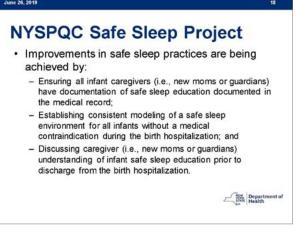








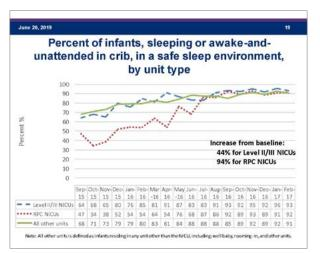


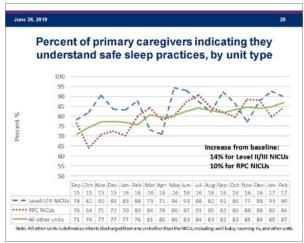






New York State Perinatal Association Conference. June 2017. Intended audience: Hospitals and NICUs.






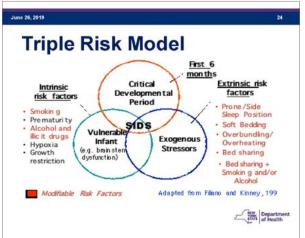
NYSPQC Project Data Summary

- RPC NICUs started off the project much lower on all project measures than other units, including Level II/III NICUs, and have improved significantly.
- In recent months, Level II/III and RPC NICUs were the same or better on all measures than all other unit types.



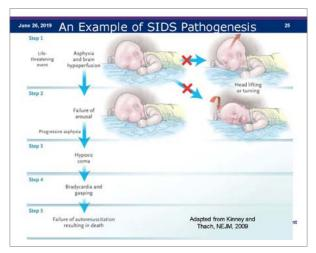


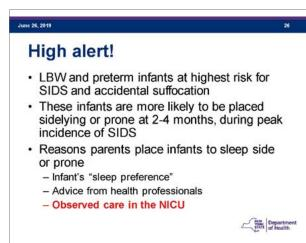














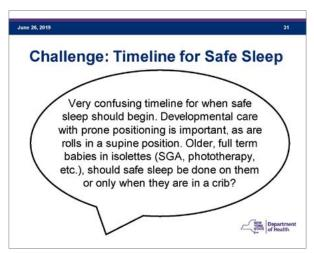


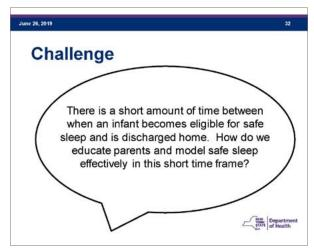


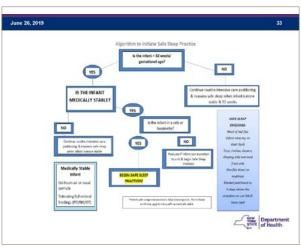


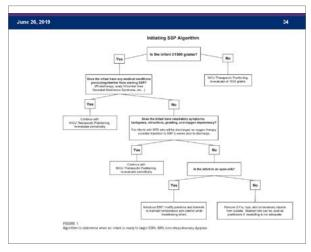




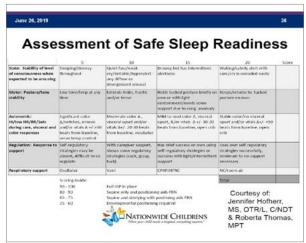








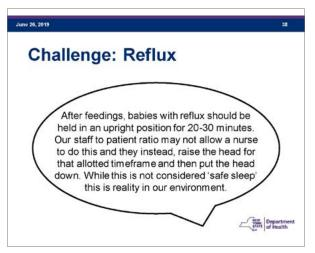


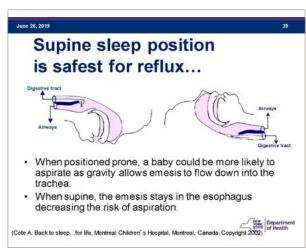


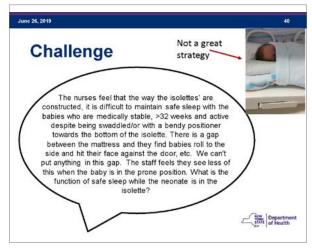






































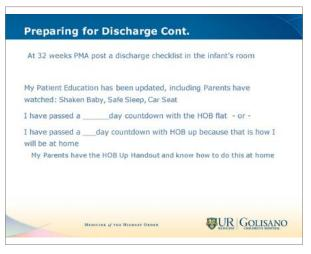











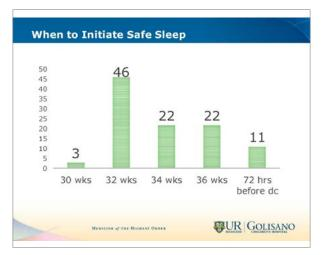


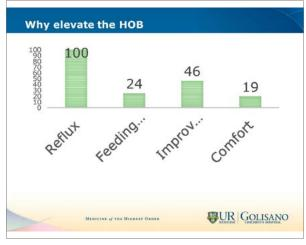


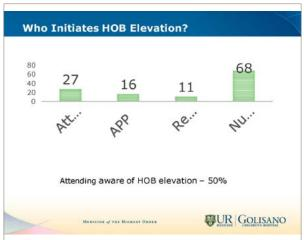


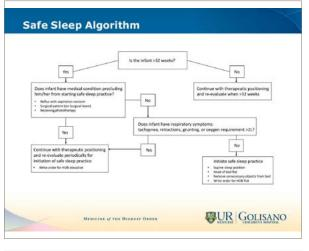





















New York State Perinatal Association Conference. June 2017. Intended audience: Hospitals and NICUs.





NYU LANGONE MEDICAL CENTER

We have been keeping our babies in Safe Sleep positioning since 2008 based on the original Back to Sleep initiative from the NIH.

Since then we have accomplished:

- 1. Increased safe sleep positioning in the NICU.
- Educated parents more effectively about Safe Sleen
- 3. Consistently documented Safe Sleep in the EMR

Team Leader – Geri Cillo-Gillen, Gerildine Cill Gillen & nyumc.org, 212-263-5790

BARRIERS

- Reflux we now elevate HOB for 30 min after feed. Teach parents to hold infant for 30 min after feed.
- Culture We explore with families their own beliefs and help them understand the importance of Safe Sleep positioning.
- Transition of premature infants Safe Sleep rounding incorporates developmental care and helps caregivers transition to home sleeping

HOW DID WE DO IT!


- Educated staff through annual competency's utilizing the NIH safe sleep module and frequent simulated education around safe sleep
- Revised our Safe Sleep standard as per updated AAP guidelines.
- Engaged all disciplines in promoting safe sleep
- Established safe sleep rounding 3X/week on all shifts to support staff in providing proper positioning for discharge.
- Using sleep sacks for all eligible infants (full oral feeds, no oxygen requirements, nearing discharge.)
- Utilized NYS ABC pamphlet and video for parent education
- Provide sleep sack giveaway at discharge.








New York State Perinatal Association Conference. June 2017. Intended audience: Hospitals and NICUs.





COMMUNITY OUTREACH

- We had our first interview on NYU Sirius radio. It was two hours with two different NICU teams talking about NICU care and Safe Sleep.
- We will be on the radio every month talking about Safe Sleep and the host of the show will make a Safe Sleep promotional statement every two weeks on her show.
- Our application is in for Gold Level Safe Sleep hospital certification from Cribs for Kids

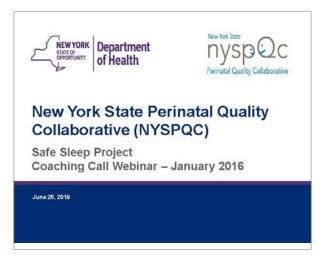












NICU Policies Support/Facilitate Safe Sleep Practices **LaGamma E.** *Promoting Change – an Example: Improving Compliance with Safe Sleep in the NICU.* NYSPQC Safe Sleep Project Coaching Call. January 2016. Intended audience: Hospitals and NICUs.


















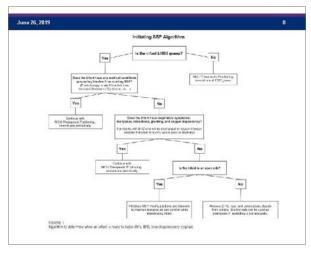



NICU Policies Support/Facilitate Safe Sleep Practices

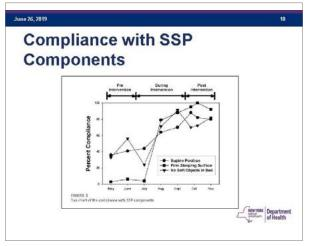
LaGamma E. Promoting Change – an Example: Improving Compliance with Safe

Sleep in the NICU. NYSPQC Safe Sleep Project Coaching Call. January 2016. Intended audience: Hospitals and NICUs.










Findings

June 26, 2019

- Positioning devices for developmental care and respiratory advantages of prone positioning not found in preterm infants off oxygen and nearing discharge
- Early involvement of key stakeholders (Administrators, Nurses, Doctors, Nurse Educators, OP, PT) was essential to success
- Incorporation of SIDS risk reduction strategies into hospital nursing routine positively impacted parental post-discharge practices






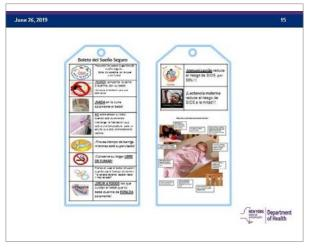




NICU Policies Support/Facilitate Safe Sleep Practices **LaGamma E.** Promoting Change – an Example: Improving Compliance with Safe Sleep in the NICU. NYSPQC Safe Sleep Project Coaching Call. January 2016. Intended audience: Hospitals and NICUs.









NICU Policies Support/Facilitate Safe Sleep Practices Rajegowda BK.

Transitioning of Infants in NICU from Prone Position to Supine Position.

NYSPQC Safe Sleep Project Coaching Call. April 2017. Intended audience: Hospitals and NICUs.













What are the leading causes of infant death?



BACK TO SLEEP CAMPAIGN

- · Started in 1994 to decrease the sleep related SIDS.
- · Health care providers have a vital role in educating parents and families along with professional organization on the importance of placing an infant to sleep "BACK TO SLEEP"
- · The SIDS rate has drastically decreased since 1994 in all races and ethnic groups, but some ethnic groups and high risk infants like premature infants are still on higher rates for SIDS
- · The SIDS causes now include other unexplained causes to include and now called SUDS
- · About 3500 infants died each year in the USA from sleep related causes



AAP TASK FORCE RECOMMENDATION

- All health care professionals keep addressing to all infant's care providers on all AAP task force recommendation for placing babies to sleep in a safe environment They are,

 BACK TO SLEEP

 - USE FIRM SLEEP SURFACE
 - AVOID BED SHARING
 - AVOID SMOKING AND DRUGS
 - AVOID OVER HEATING AND OVER DRESSING
 - AVOID USE OF COMMERCIAL DIVICES INCLUDING MONITORS
 - CONCIDER Pacifier AT NAP TIME (for breastfeeding delay)
- ENCOURAGE WOMEN TO BREAST FEED

- EDUCATE PARENTS AND FAMILIES AND OTHER CAR PROVIDERS ON SAFE INFANT POSITION

- ENCOURAGE SURPERVISED "TUMMY TIME"







NICU Policies Support/Facilitate Safe Sleep Practices Rajegowda BK.

Transitioning of Infants in NICU from Prone Position to Supine Position.

NYSPQC Safe Sleep Project Coaching Call. April 2017. Intended audience: Hospitals and NICUs.

NICU INFANTS

Lastly, preterm infants and full term newborn admitted to NICU are not exempt from suggested recommendation expect when infant in ICU who have,

- Sick infant with acute and chronic lung disease
- Extremely born infant with periods of Apnea, bradycardia and periodic breathing
- Infant with documented GE reflux
- Infant with major congenital anomalies like
 - Choanal atresia
 - Pierre- Robin Syndrome
 - Neuro-Muscular diseases

May benefits physiologically and developmentally from prone or side lying position as long as infant continuously monitored and observe until resolution of symptoms

NICU INFANTS

- NICU infants who are stable premature and full term infants, who are graduated to convalescence stage to transition them to home sleep environment (HSE)
 - Infant with gestational age of 34 weeks and beyond and more than 1500gms to place them on HSE protocol
 - Infants with gestational age less than 34 weeks if they are not in distress slowly transition them to HSE provided infant do not require any other assistance.
 - In order to model safe sleep practice to the families Placement of NICU infants on their back to sleep should be done well before they discharge
 - Infants who are swaddle/bundled no higher than shoulder level before putting them to sleep
 - Sleep sac maybe used





- · When the infant is ready of HSE, the parents
 - learn on positioning the infant on his/her back and explain them why
 the baby should sleep on the back.
- Repeat same slogan every time parents visit the infant
- Show parents, all the task force of recommendation of infant safe sleep,
 - Reinforce parental education - Show a DVD on back to sleep
 - Give appropriate education material for parents to read towards prevention of SIDS
 Physician will also play a part from the time infant transitioned from prone
 - Physician will also play a part from the time infant transitioned from prone to supine during their rounds and inform parents on reinforcing the importance of HSE
 - During followup well baby clinic the pediatric care providers will reinforce HSE
 - On our institution we refer the families to VNS to visit their home to assess and reinforce the family on infant safe sleep.

REPORT OF NHVP

Data from Newborn Home Visiting program Bureau Maternal infant and reproductive health from September 2016 through February 2017

Daby's	1st Time Morn	Steeps On Back	Always_Oft BedShare	% Mom Smokes	% Depression	% Domestic Violence
SEP2016	25.6	93.3	3.3	1.1	1,1	0.0
OCT2016	35.2	93.0	8.5	1.4	0.0	1.4
NOV2016	29.8	94.7	3.5	1.8	5.3	1.8
DEC2016	29.4	94.1	7.8	0.0	7.8	0.0
JAN2017	24.0	93.3	4.0	0.0	4.0	0.0
FE82017	25.0	87.5	8.9	3.6	3.6	0.0

IN CONCLUSION

 Infant safety whether infant is in the hospital or at home is everyone's responsibility.

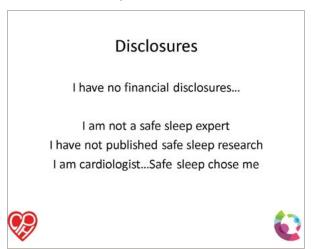




Safe sleep is hard. Our babies are worth it. Promoting safe sleep in the NICU.

NYSPQC Safe Sleep Project Coaching Call. December 2017. Intended audience: Hospitals and NICUs.



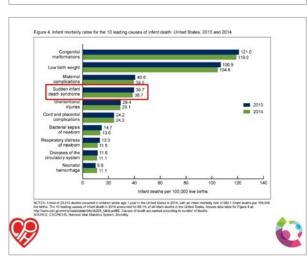


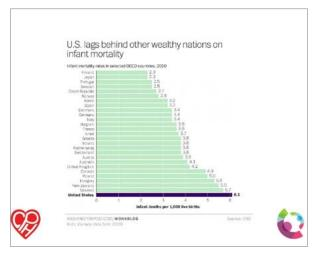
Today's Objectives

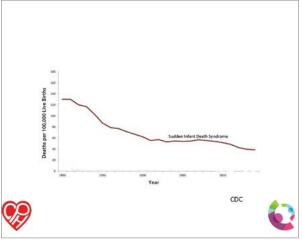
- To review the updated 2016 AAP Safe Sleep recommendations and discuss common myths and controversies
- To discuss experiences with safe sleep promotion in my hospital
- To introduce you to Charlie's Kids and Sleep Baby Safe and Snug















Safe sleep is hard. Our babies are worth it. Promoting safe sleep in the NICU.

NYSPQC Safe Sleep Project Coaching Call. December 2017. Intended audience: Hospitals and NICUs.

Safe Sleep Recommendations and Myths





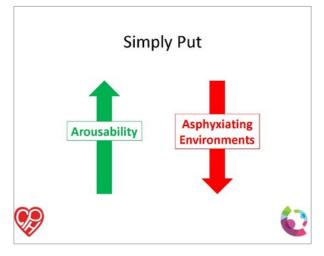
SIDS and Other Sleep-Related Infant Deaths: Updated 2016 Recommendations for a Safe Infant Sleeping Environment

- · 63 new high quality studies
- Solicited an independent statistician to evaluate bed sharing data
- · Added breastfeeding expert to taskforce
















Safe sleep is hard. Our babies are worth it. Promoting safe sleep in the NICU.

NYSPQC Safe Sleep Project Coaching Call. December 2017. Intended audience: Hospitals and NICUs.





Parent Myth 1: My baby will choke on her back.

- · No increased risk of choking or aspiration
 - Protective Mechanism



 Rare exceptions- infants for whom the risk of death from complications of GE reflux is greater than the risk of SIDS





NICU Provider Myth 1: But our babies have NG/OG tubes and they all need HOB elevation

- "There is no evidence to suggest that infants receiving NG or OG feeds are at an increased risk of aspiration if placed in the supine position."
- Elevating HOB is ineffective in reducing GER
 Sliding infant- positioners, z- flo etc





Evidence-Based Treatment of Gastroesophageal Reflux in Neonates

- · Cochrane review in 2009
- 5 separate studies
- None found decrease in GER symptoms for infants with HOB elevation
- Prone and left lateral positioning was superior











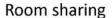




Safe sleep is hard. Our babies are worth it. Promoting safe sleep in the NICU.

NYSPQC Safe Sleep Project Coaching Call. December 2017. Intended audience: Hospitals and NICUs.





- · Decrease risk of SIDS by 50%
- Ease of use to bring infant to bed for comforting or feeding
- Promotes breastfeeding while minimizing cosleeping risks
- Promoted bonding with less risk from bed sharing





- 2016: "It is recommended that infants sleep in the parents' room, close to the parents' bed, but on a separate surface designed for infants, ideally for the first year of life, but at least for the first 6 months."
- 2011: "Roomsharing without bedsharing is recommended."
 - "All sleep recommendations should be followed for one year of age"







NICU Provider myth #2- Our patient's are on

monitors. It is okay to have items in the crib.

Parent Myth #2- There are safe ways to co-sleep

- No studies have shown co-sleeping is protective against SIDS or suffocation
- No way to control many risks associated with bed sharing
- · Risk is increased when:
 - Infant < 4 months
 - Tobacco other substances that impair alertness or arousal
 - Bedsharer is not parent (children/pets)
 - Soft bedding (pillows, quilts, comforter
 - Soft surface (couch, armchair)















Safe sleep is hard. Our babies are worth it. Promoting safe sleep in the NICU.

NYSPQC Safe Sleep Project Coaching Call. December 2017. Intended audience: Hospitals and NICUs.

· "I wanted to reach out to you about an issue that came up this weekend. Our friends just had a baby. The baby had a few issues that had him in the NICU for two weeks...their point was that while at the hospital the nurses had blankets, animals, and stuff all around him the whole time. They felt that if at the hospital he could have loose blankets, animals, and lay in different positions, why can't they? It made me think how many more parents go home with this impression?"





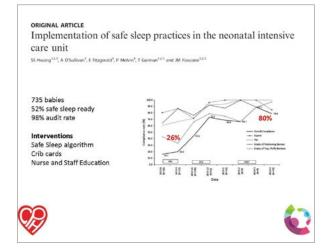
Parents pay attention to us Pediatrics 2003;111;633 DOI: 10.1542/peds.111.3.633

What you can do in your NICU

- · Furthermore, the task force believes that neonatologists, neonatal nurses, and other health care providers responsible for organizing the hospital discharge of infants from NICUs should be vigilant about endorsing the SIDS risk-reduction NEW recommendations from birth.
- They should model the recommendations as soon as the infant is medically stable and significantly before the infant's anticipated discharge from the hospital.
- · In addition, NICUs are encouraged to develop and implement policies to ensure that supine sleeping and other safe sleep practices are modeled for parents before discharge from the hospital






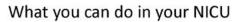


Integrating "Back to Sleep" Recommendations Into Neonatal ICU Practice Polina Gelfer, Ricci Cameron, Kathy Masters and Kathleen A. Kennedy Pediatrics 2013;131;e1264; originally published online March 4, 2013; DOI: 10.1542/peds.2012-1857

- Supine-39%→ 83% Firm surface-5%→75%
- No objects- 45%→75%







- · Every parent thinks that his/her baby is the exception to the rule...
 - Don't give them a reason to be an exception
- Start a non-judgmental dialogue!
 - Ask them if they have a crib
 - Ask parents how they plan to put their babies to sleep
- · Empathize with their challenges
 - Reinforce the Do's and Don'ts
- Provide solutions but don't compromise











Safe sleep is hard. Our babies are worth it. Promoting safe sleep in the NICU.

NYSPQC Safe Sleep Project Coaching Call. December 2017. Intended audience: Hospitals and NICUs.

What you can do in your NICU

- Be a voice for your mothers and babies
- · Your patients listen to your voice









- · Founded in 2011
- 501(c)3 Organization
- All volunteer
- Our mission is to distribute information about SIDS and safe sleep practices to families







What you can do in your NICU

- Set expectations
 - Find a clinical champion both physician and nursing
 - Establish a clear safe sleep policy
 - Talk to families early about these expectations.
- Implement effective interventions
 - Safe Sleep Start Algorithms
 - Staff education
 - Crib Card
 - Patient educational materials (Sleep Baby, Videos)
- Focus on sustaining gains
 - Use your data for feedback to your team
 - Celebrate successes, share stories of discharge babies that died
 - Find engaged family members in your hospital and community.









- · Provides timely and repetitive safe sleep messaging in approachable, easy to read book
- Targets all levels of education, language and literacy abilities
- · Promotes parent/child bonding, early literacy
- Distributed in bulk through hospitals, health departments, non-profits






Randomized Trial of a Children's Book Versus Brochures for Safe Sleep Knowledge and Adherence in a High-Risk Population

John S. Hutton, MD; Resmi Gupta, MS, MA; Rachel Gruber, MS; Jennifer Bemdsen, LSW; Thomas DeWitt, MD; Nicholas J. Oliberding, PhD; Judith B. Van Ginkel, PhD; Robert T. Ammerman, PhD

rence "2x greater for Sleep Baby Safe and Snug



Georgia- 2016-17

- All 78 birthing hospitals participated
- Goal safe sleep education
- · Distributed book and onesies
- Parent Survey (n=420)
 - 91% found information helpful
 - 82% share safe sleep recommendations with others
 - Receiving information in hospital was strongly correlated with knowledge and behaviors regarding safe sleep location





Parent Survey Resul







Safe sleep is hard. Our babies are worth it. Promoting safe sleep in the NICU.

NYSPQC Safe Sleep Project Coaching Call. December 2017. Intended audience: Hospitals and NICUs.

Tennessee Hospital Incentive Bundle



- Free "Sleep Baby, Safe and Snug" board book for each birth in your facility
- Free TDH "ABC's of Safe Sleep" materials
- Free Recognition on TDH website (http://safesleep.tn.gov)
- Signed certificate from TDH Commissioner
- Press release template



Tennessee

- Increased safe sleep compliance (hospital crib audit)
 - 45.6%- Decrease in infants found with any unsafe sleep risk factors (p =<0.001)
 - · Infants found asleep not on their back: 45.2% decrease (p=0.031)
 - Toys/objects in crib: 53.4% decrease (p<0.001)
 - · Infants not sleeping in crib: 50% decrease (p<0.001



Submitted Maternal and Child Health Journal Personal communications R. Heitmann 2017





- All Ohio Maternity Hospital
- OHIO HOSPITAL ASSOCIATION
- Modeling safe sleep practices
- · Counseling new parents and families
- Advocating for safe sleep and educating the community





Ohio

Cause		Year		
Cause	2012	2013	2014	2015
Prematurity	469	457	445	411
Other Causes	220	244	195	196
Sleep-Related	173	148	118	150
Birth Defects	144	136	134	131



2015 Ohio Infant Mortality Data: General Findings



sleep baby It's working! Sleep Related Deaths are down Over 2 Million Books Distributed since 2013

- "I wanted to let you know that I shared your story and book with my sister in law who has a four week old baby and was co-sleeping. It was a very awkward conversation but your story and all the work you have done to raise awareness inspired me and helped me to get some cojones and tell her, in a very nice way, that sleeping with her tiny baby in her arms, on her chest, or in bed is not a safe idea. You have done some amazing
- I know, it's terrible, but I have slept with a baby on my chest many times! I know you are not supposed to, but you are just so tired with a new baby that you just want to find some way to sleep! I am promising myself I won't do it with the new baby after reading Charlie's story."











Safe sleep is hard. Our babies are worth it. Promoting safe sleep in the NICU.

NYSPQC Safe Sleep Project Coaching Call. December 2017. Intended audience: Hospitals and NICUs.







NICU Policies Support/Facilitate Safe Sleep Practices This policy from York Hospital is the model used by Cribs for Kids.

"Hospitals can achieve success in the NICU with both breastfeeding and safe sleep. The road to success is similar to that for healthy term babies. It is all about education, respect, staff awareness and modeling, with promotion of both breastfeeding and safe sleep. NICUs need to develop an algorithm and policy for transition to safe sleep well before discharge as recommended by the AAP Task Force on Sudden Infant Death Syndrome and AAP Committee on Fetus and Newborn. The WellSpan Health York Safe Sleep Policy has this algorithm and extensive instructions for this transition."

Michael Goodstein, MD, FAAP

Division Chief WellSpan Neonatology Clinical Associate Professor of Pediatrics (Penn State U.) Director, York County Cribs for Kids Program





First Candle - Sample Policy & Procedures Safe Sleep Practices for NICU





Sample Policy & Procedures

Safe Sleep Practices for the Neonatal Intensive Care Unit

Parents tend to copy practices that they observe in hospital settings. As a nurse, you play a vital role in ensuring an infant's health and survival after they leave the hospital. This is the most important modeling job of your life.







Sample Policy & Procedures

Safe Sleep Practices for NICU

Scope of Responsibility:

All health care professionals caring for infants in the Neonatal Intensive Care Unit (NICU)

Goals:

- To provide guidelines that will ensure a safe sleep environment for all newborns by implementing the American Academy of Pediatrics' (AAP) 2005 recommendations regarding safe sleep.
- To ensure that all recommendations are modeled for and understood by parents/caregivers with consistent instructions given prior to discharge.

Purpose:

Sudden Infant Death Syndrome (SIDS) is a sudden and unexplained death that usually occurs while the infant is asleep. Highest risk is between the ages of 1 and 4 months. Although there is no conclusive research on the cause(s) of SIDS, safety measures such as positioning the infant on his/her back to sleep and other safe sleep guidelines have been shown to reduce the incidence of SIDS.

NICU Considerations

- Premature infants have increased risk of SIDS.
- Premature infants are more likely to be placed prone to sleep after hospital discharge.
- As parents/caretakers may see infants placed prone to sleep in the NICU, babies and parents/caretakers may become used to the prone sleep position.

Conclusion:

NICU staff should be more vigilant about endorsing and modeling the supine sleep position and safe sleep guidelines before an anticipated discharge.





Intervention	NICU	NICU Parent Education
	 Infants with PFC or pneumonia who have oxygen requirements may be tried to sleep on their stomachs to see if this improves oxygenation. If it does, they may be left on their stomachs un- til oxygen need decreases. They should then be changed to the supine sleep position. 	 Parents/caregivers need to be told that the stomach sleeping is temporary and they should be provided with sufficient explanation. The supine position should be modeled prior to discharge. Parents/caregivers need to be told that
	Infants who have decreased mobility due to illness, neurological defects, medication or restraints may be rotated to different positions to avoid certain problems, such as atelectasis until their condition improves. They should then be changed to the supine select positions. on their backs and supervised awake are ade development. They the infant should be changed to the supine back.	
Premature infants with respiratory problems and oxygen requirements and position important to see if it benefits them. If it does they may be left there but the infant should be checked daily to see if this exercise the	 "Tummy time" is supervised playtime with the infant while he/she is awake and positioned on the tummy. This is important to infants' development by providing the opportunity for infants to learn to lift and turn their heads, exercise their bodies and strengthen the neck, arm and shoulder muscles. 	
	 Premature infants who have significant feeding residuals may be tried to sleep on their stomachs to see if it improves passage of food. The infant should be tried supine every few days to see if this remains a problem. If not, the infant should be placed permanently in the supine position. Infants handle reflux better on their backs. 	 Changing the direction that your baby lies in the crib from week to week and supervised "tummy time" will reduce the incidence of positional plagiocephaly or flat spots on the infant's head.
	 Infants with airway obstruction problems such as Pierre-Robin Sequence or laryngomalacia may require the prone sleep position until developmental changes in head shape and laryngeal function occur, usually requiring several months. 	







Intervention NICU NICU Parent Education Infants should not sleep on sheepskins . Parents/caregivers must be told that or other very soft materials unless these are temporary conditions that they are experiencing skin breakdown will be stopped once the skin matures or are less than 32 weeks gestation. and that under no circumstances are If an infant is placed to sleep on a they to do this at home. sheepskin, he/she should sleep on Parents/caregivers need to be shown their back. and told that no loose or soft items are Infants should be frequently to be in the crib, bassinet or isolette monitored visually, as well as with the infant. electronically, for face down position. Parents/caregivers should be While on such bedding, they should be encouraged to display toys outside of placed on their backs to sleep. "Boundaries" made from blanket Parents/caregivers should be rolls can serve as potential sources of encouraged to bring in the various airway obstruction and entrapment. types of clothing they will use. They should not be used except Parents/caregivers should be asked to in extreme cases such as PFC and extreme prematurity and only on open compare the normal temperature of their home with that of the NICU and figure out, along with the nursing staff, No toys or stuffed animals are to be how to adjust the home environment Bedding/ put in the crib, bassinet or isolette with or the infant's clothing. Parents/ the infant. Infants can be provided **Soft Materials** caregivers should be taught to look for stimulation by visual patterns or signs of overheating such as fever and (Blankets) pictures of the family on the isolette sweating and signs of being cold such wall. Stuffed animals and toys should as cold hands and skin mottling. be displayed outside of the crib so that Parents/caregivers can be encouraged they will be available to the parents/ to consider using a wearable blanket caregivers to use to interact with the or dressing the infant in layers as an infant if appropriate when they visit. alternative to loose blankets. Once an infant has successfully graduated from the isolette, it is important to establish how many layers of clothing will be required to maintain thermal neutrality (warmth without overheating). If an undershirt, jumpsuit and sleeper are not adequate to keep an infant warm without additional blankets, the infant's readiness to be weaned from the isolette should be questioned. Staff should consider using a wearable blanket as an alternative to loose blankets and model its use for the parents/caregivers.





Intervention	NICU	NICU Parent Education
Crib/Bedsharing (Breastfeeding)	 During rooming, it must be made clear that the infant is to sleep in a crib, bassinet or isolette. Bedsharing should not take place in the NICU. Parents should be carefully supervised during "kangaroo care," or if they are breasteeding 	aware of the multiple dangers of an
Swaddling/ Bundling	Blankets used for swaddling should come no higher than the infant's shoulders.	 Parents/caregivers should be encouraged to speak with their physician about the need to swaddle. If the physician wants the infant swaddled, the nurse will need to demonstrate.





Intervention	NICU	NICU Parent Education
	 Smoking is not allowed in the NICU and should not be introduced into the infants' environment. 	Parents/caregivers need to be made aware of the dangers of anyone smoking around the infant.
Smoking		 Bedsharing may be more dangerous if the mother smokes and should be strongly warned against.
		 Parents/caregivers should be encouraged to stop smoking and create a smoke-free environment for the infant.
		 Suggest to parents that they consider offering a pacifier at nap time and bedtime. Research shows that pacifier use during sleep is associated with a reduced risk of SIDS. Research also shows that the use of a pacifier does not interfere with breastfeeding nor cause dental problems.
Pacifier Use		 Explain to parents why they should wait one month before offering a pacifier to a breastfeeding baby. The risk of SIDS is very low during the first month and it is important to ensure that the baby is nursing well before introducing a pacifier.
		 Tell parents not to use a pacifier as a substitute for nursing or feeding. Pacifiers should be offered after a feeding or when a baby is put down to sleep.
		 Tell parents not to put a pacifier back in a baby's mouth if it falls out after he or she falls asleep. Doctors say that babies who use a pacifier at naptime and nighttime are protected, even if the pacifier falls out of their mouth after they fall asleep.
		 Tell parents not to force their baby to take a pacifier if he or she does not want it. Encourage parents to try several times during a period of a few weeks before giving up.







Intervention	NICU	NICU Parent Education
		 Tell parents not to coat the pacifier with any sweet solutions.
		 Pacifiers should be cleaned often and replaced regularly.
Pacifier Use (cont.)		 Tell parents not to use a string or anything else to attach pacifiers around the baby's neck or to his or he clothing.
		 Tell parents to limit pacifier use to the baby's first year of life.









For more information, please call 1.800.221.7437 or visit www.firstcandle.org





*June, 2006







WELLSPAN HEALTH- YORK HOSPITAL NURSING POLICY AND PROCEDURE

DATES: Original Issue: August, 1995 Annual Review: August, 2016

Revised: August, 2010

Owner: M. Goodstein Approved by: WCSL Council

TITLE: INFANT SAFE SLEEP POLICY

I. Purpose

- A. Establish guidelines and parameters for infant positioning.
- B. Establish appropriate and consistent parental education on safe sleep positions and environment.
- C. Establish consistent safe sleep practices by healthcare professionals for infants prior to discharge.
- D. To comply with Pennsylvania ACT 73 which mandates that provision of education for parents relating to sudden infant death syndrome and sudden unexpected death of infants.

II. Definitions

Infant Mortality Rate: Number of deaths in infants aged under 1 year of life per 1,000 live births in a given geographic location.

Neonatal Mortality Rate: Number of deaths in infants aged under 29 days of life per 1,000 live births in a given geographic location.

Post-neonatal Mortality Rate: Number of deaths in infants aged 29 to 364 days of life per 1,000 live births in a given geographic location.

SIDS (Sudden Infant Death Syndrome): The sudden death of an infant younger than one year of age that remains unexplained after a complete investigation.

SUID (Sudden Unexpected Infant Death): The death of an infant less than one year of age that occurs suddenly and unexpectedly, and whose cause of death is not immediately obvious before the investigation. Most SUIDs are reported as one of three types:

- SIDS
- Accidental suffocation or strangulation in bed
- Unknown Cause

SUPC (Sudden Unexpected Postnatal Collapse) Any condition resulting in temporary or permanent cessation of breathing or cardiorespiratory failure in a well-appearing, full-term newborn with Appar scores of eight or more, occurring during the first week of life. Many, but not all, of these events are related to suffocation or entrapment.





NAS (Neonatal Abstinence Syndrome): Is a constellation of symptoms that occur in a **newborn** who has been exposed to addictive opiate drugs. This is most commonly due to prenatal or maternal use of substances that result in withdrawal symptoms in the newborn. It may also be due to discontinuation of medications such as fentanyl or morphine used for pain therapy in the newborn (postnatal NAS).

III. Policy Statement

The infant mortality rate is a widely-used indicator of the nation's health. In 2010, the United States (U.S.) ranked 26th in infant mortality among industrialized nations, with an overall infant mortality rate of 6.1 deaths per 1,000 live births. ¹ The leading causes of infant mortality in the U.S. are a) congenital malformations, b) short gestation/low birth weight, c) sudden infant death syndrome (SIDS), d) maternal complications, and e) unintentional injuries (mostly suffocations)². Although the infant mortality rate in the U.S. decreased to 5.96 deaths per 1,000 live births in 2015, this still represents approximately 24,000 deaths per year, of which, about 3,500 are sudden unexpected infant deaths (SUID).

In 1992 the American Academy of Pediatrics (AAP) recommended that infants no longer sleep in the prone position. By 1994, the National Institutes of Health, introduced the Back to Sleep campaign. Over the next 10 years, the sudden infant death syndrome (SIDS) rate in the U.S. fell 53%, correlating with an increase in exclusive supine sleep.

Despite these advances, approximately 1,500 infant deaths occur due to SIDS each year. SIDS is the third-leading cause of infant mortality overall, and it is the leading cause of post-neonatal mortality. And although the incidence of SIDS continues to decline, other deaths (including accidental suffocation and strangulation in bed and undetermined deaths) have increased, suggesting a possible "diagnostic coding shift," resulting in little change in the incidence of SUID in recent years.

The AAP recommends "Health care professionals, staff in newborn nurseries and NICUs, and child care providers should endorse and model the SIDS risk reduction recommendations from birth. All physicians, nurses, and other health care providers should receive education on safe infant sleep. Hospitals should ensure that hospital policies are consistent with updated safe sleep recommendations and that infant sleep spaces (bassinets, cribs) meet safe sleep standards."

However, studies show that many hospitals do not currently provide consistent and accurate information or model appropriate behavior in the hospital. In one study, parents reported receiving instruction on sleep position from either nurses and doctors less than 50% of the time and only 37% of parents reported seeing their infant placed exclusively in the supine position in the nursery. Yet parents who reported both receiving instruction and observing their infant put to sleep in the supine position were most likely to keep their babies in the supine position for sleep at home (70%), while parents who received no instruction and did not see their babies' supine in the nursery were least likely to report using the supine position at home (22%). Parents are less likely to believe that infant safe sleep practices are important when the hospital staff is inconsistent with their message and behavior.

² (MacDorman, Hoyert, & Matthews, 2013).





^{1 (}MacDorman, Matthews, Mohangoo, & Zeitlin, 2014).

Healthcare professionals play a vital role by showing mothers/caregivers a positive model for safe sleep practices in the hospitals or office settings, and educating parents and caregivers on the importance of infant sleep safety. The challenge for hospitals is to provide education about reducing the potential for accidental injury or death while still promoting methods for mothers/caregivers to bond with their newborns. Healthcare providers should have open, frank, nonjudgmental conversations with families about their sleep practices. Healthcare facilities can make a difference by providing education for staff and families, and promoting and monitoring safe sleep behaviors that can reduce the risk of injury or infant death.

IV. Equipment

Open cribs/bassinets, isolettes or infant warmers

V. Procedure

A. Infants in the Newborn Nursery:

- Place all infants on their backs to sleep and the head of the bed flat. Infants with a medical
 contraindication to supine sleep position -- i.e. congenital malformations, upper airway
 compromise, severe symptomatic gastroesophageal reflux -- should have a physician's order
 along with an explanation documented.
- A firm sleep surface should be used (firm mattress with a thin covering). Use of soft bedding such as pillows, quilts, blanket rolls, and stuffed animals should not be used.
- 3. If an infant is found in bed with a sleeping mother/parent, the infant should be placed in their bassinet and can be returned to the newborn nursery at the discretion of the nurse. The mother/parent should then be re-educated on safe sleep practices as soon as practical. If this continues to be a reoccurring problem an "Infant Safe Sleep Non-Compliance" release form should be signed by the parent that he or she has been educated and understands that sleeping with an infant is dangerous with the most serious consequence being death.
- 4. Infants should be swaddled/bundled no higher than the axillary or shoulder level. A "wearable blanket" may be used. If temperature instability occurs, an additional layer of clothing can be used. Swaddling the baby with an additional blanket or wearable blanket is also acceptable.

The following measures are to be discouraged, since they are not consistent with the AAP Guidelines:

- i. Use of extra blankets should be discouraged. If a baby cannot maintain temperature with normal clothing and swaddling materials, it is preferable to place the infant in an incubator or under a radiant warmer. Alternatively, the baby may be covered transiently with an extra blanket tucked in under the mattress. If this is required, please remove prior to discharge and re-educate the mother/caregiver on the importance of "no loose" or "bulky blankets" in the crib or bassinet.
- ii. If a hat is still needed for thermoregulation at discharge, educate the parents/caregivers to monitor baby's temperature, and to attempt to discontinue using the hat after 2-3 days of stable temperatures at home. If the baby maintains a normal temperature without the hat, then it can be permanently discontinued. Generally, a hat should not be needed after a few days in home environment.
- 5. Environmental temperature should be maintained at 72-78 degrees Fahrenheit.





- The following recommendations for skin to skin bonding, when the mother is awake and fully alert, will decrease the risks of SUPC (see page 1 for definition.)
 - · Infant's face can be seen
 - · Infant's head is in "sniffing" position
 - · Infant's nose and mouth is not covered
 - · Infant's head is turned to one side
 - Infant's neck is straight, not bent
 - · Infant's shoulders and chest face mother's
 - · Infant's legs are flexed
 - · Infant's back is covered with blanket
 - Mother-infant dyad is monitored continuously by the staff in the delivery environment and regularly on the postpartum unit
 - When mother want to sleep, infant is placed in bassinet or with another support person who is awake and alert.

B. Infants in the Neonatal Intensive Care Nursery (NICU): Please see home safe sleep environment algorithm

- Infants who are ill and do not meet the criteria for the home safe sleep environment should have the Therapeutic Positioning Card at their bedside stating: "Infant is not ready for the Home Sleep Environment (HSE)"
- 2. Place all infants on their backs to sleep and the head of the bed flat, using the Home Sleep Environment guidelines (HSE). NICU infants should be placed exclusively on their backs to sleep when stable and in the convalescent stage of their development (see #5 for guidelines). The placement of NICU infants on their back to sleep should be done well before discharge, to model safe sleep practices to their families.

The following exceptions should be noted:

- Infants with upper airway compromise, life-threatening GE reflux (not mild to moderate apnea/bradycardia), respiratory distress, or a greater degree of prematurity may be placed prone or side lying until resolution of symptoms.
- Preterm infants and ill newborns may benefit developmentally and physiologically from prone or side lying positioning and may be positioned in this manner when continuously monitored and observed.
- Infants with Neonatal Abstinence Syndrome (NAS) with difficult to control symptoms may be placed in a prone position for brief periods of time (see addendum for guidelines).
- The following recommendations for skin to skin when mother is fully awake, and alert will decrease the risks of SUPC (see page 1 for definition):
 - · Infant's face can be seen
 - Infant's head is in "sniffing" position
 - Infant's nose and mouth is not covered
 - Infant's head is turned to one side
 - · Infant's neck is straight, not bent
 - Infant's shoulders and chest face parent's







- Infant's legs are flexed
- · Infant's back is covered with blanket
- · Parent-infant dyad is monitored continuously by the staff in the NICU
- If the parent becomes drowsy, infant is placed back in the incubator, warmer or bassinet, or with another support person who is awake and alert.
- iv. A firm sleep surface should be used (firm mattress with a thin covering). Soft bedding and objects such as pillows, quilts, blanket rolls, bumpers and stuffed animals should not be present. Positioning devices (such as snugglies) may be used for developmentally sensitive care of any infant in the NICU (premature infant, infant with neurologic or orthopedic abnormalities) as determined by the team (including occupational and physical therapy).
- v. Infants should be swaddled/bundled no higher than the axillary or shoulder level. A "wearable blanket" may be used. If temperature instability occurs, an additional layer of clothing can be used. Swaddling the baby with an additional blanket or wearable blanket is also acceptable.

The following measures are to be discouraged, since they are not consistent with the AAP Guidelines:

- i. Use of extra blankets should be discouraged. If a baby cannot maintain temperature with normal clothing and swaddling materials, it is preferable to place the infant in an incubator or under a radiant warmer. Alternatively, the baby may be covered transiently with an extra blanket tucked in under the mattress. If this is required, please remove prior to discharge and re-educate the mother/caregiver on the importance of "no loose" or "bulky blankets" in the crib or bassinet.
- ii. If a hat is still needed for thermoregulation at discharge, educate the parents/caregivers to monitor baby's temperature, and to attempt to discontinue using the hat after 2-3 days of stable temperatures at home. If the baby maintains a normal temperature without the hat, then it can be permanently discontinued. Generally, a hat should not be needed after a few days in home environment.
- 4. Environmental temperature should be maintained at 72-78 degrees Fahrenheit.
- The following guidelines should be used to transition NICU patients to the Home Sleep Environment (HSE):
 - Babies with a gestational age of 33 weeks and beyond AND greater than 1500 grams without respiratory distress should be placed in HSE.
 - Babies with gestational age 34 weeks and beyond with respiratory distress may be positioned prone until respiratory symptoms are resolving.
 - iii. Babies with gestational age under 34 weeks should be assessed when reaching a post-conceptional age of 33 weeks and weight greater than 1500 grams:
 - iv. If the baby has respiratory distress, staff may continue with prone positioning until respiratory symptoms are resolving. Safe sleep modeling can be performed with an infant on Low flow nasal cannula or High Flow Nasal Cannula <2. LPM.</p>
 - v. If the baby has no respiratory symptoms, then the primary nursing team should





discuss the infant's neuromuscular status with Occupational Therapy. Once the baby no longer requires positioning devices, begin HSE protocol.

- 6. Once it is determined that an infant is ready for home sleep environment, the following actions should be completed:
 - i. Apply the HSE card/safe sleep ticket to the baby's bedside.
 - ii. Fill out the graduation certificate with the baby's name.
 - At the parent's next visit, have them watch the safe sleep DVD and then provide modeling and review of the appropriate home sleep environment.
 - iv. After completion of the training, present the family with the graduation certificate.

Also educate the mother/caregiver on the following:

- No burp cloth under infant.
- No sleeping in swing or car seats. It is acceptable to place a fussy baby in a swing to calm down, then transfer to the bassinet for sleeping.
- Prior to discharge the MD/NNP to give the "Sleep Baby Safe and Snug" book to family and review education.

C. Infants in the Pediatric Unit (Infants less than 1 year of age):

- 1. Follow the guidelines for the Newborn Nursery
- 2. If an infant is found in bed with a sleeping mother/parent, the infant should be placed in their bassinet or crib. The mother/parent should then be re-educated on safe sleep practices as soon as practical. If this continues to be a reoccurring problem an "Infant Safe Sleep Non-Compliance" release form should be signed by the parent that he or she has been educated and understands that sleeping with an infant is dangerous, with the most serious consequence being death.

VI. Documentation

- A. Document the infant's position on the Newborn Nursery, or Pediatric Flow sheets.
- B. Family/Parental teaching: All parents will be educated on SIDS and safe sleep environments and positioning. Additionally, other caregivers (daycare workers, grandparents, and babysitters) should be encouraged to participate in this education.
 - 1. All healthy infants should be placed on their backs to sleep.
 - All infants should be placed in a separate but proximate sleeping environment (in a safety approved crib, infant bassinet, or Pack 'n Play/play yard).
 - All infants should be placed on a firm sleep surface. Remove all soft-loose bedding, quilts, comforters, bumper pads, pillows, stuffed animals and soft toys from the sleeping area.
 - Never place a sleeping infant on a couch, sofa, recliner, cushioned chair, waterbed, beanbag, soft
 mattress, air mattress, pillow, synthetic/natural animal skin, or memory foam mattress.
 - 5. Avoid bed sharing with the infant.

Note the risk of bed sharing:

- Adult beds do not meet federal standards for infants. Infants have suffocated by becoming trapped or wedged between the bed and the wall/bed frame, injured by rolling of the bed, and infants have suffocated in bedding.
- Infants have died from suffocation due to adults rolling over on them.
- · Sleeping with an infant when fatigued, obese, a smoker, or impaired by alcohol or drugs





(legal or illegal) is extremely dangerous and may lead to the death of an infant.

- If a blanket must be used, the preferred method is to swaddle/bundle the infant no higher than the axillary or shoulder level.
 - · Swaddling should be discontinued when the infant shows signs of rolling over.
- 7. The use of a "wearable blanket" may be used in place of a blanket.
- 8. Avoid the use of commercial devices marketed to reduce the risk of SIDS.
- Avoid overheating. Do not over swaddle/bundle, overdress the infant, or over heat the infant's sleeping environment.
- 10. Consider the use of a pacifier (after breastfeeding has been well established) at sleep times during the first year of life. Do not force an infant to take a pacifier if he/she refuses.
- 11. Avoid maternal and environmental smoking.
- 12. Avoid alcohol and drug use.
- 13. Breastfeeding is beneficial for infants.
- 14. Home monitors are not a strategy to reduce the risk of SIDS, this includes both Medical grade and direct to consumer devices/monitors.
- 15. Encourage tummy time when the infant is awake, to decrease positional plagiocephaly.
- C. Document all parental teaching (note if the contract was signed and whether the Safe Sleep DVD was viewed) related to sleep safe practices on the parental teaching portion of the plan of care.
- D. For additional information please refer to the Cribs for Kids® tool kit on Safe Sleep Practices.

NAS & Prone Positioning

Infant Irritable

Comfort Measures

- Rocking (including use of swings/Mamaroo)
- Holding (volunteers)
- · Swaddling
- White noise
- · Appropriate Skin-to-skin care
- · Infant massage

Irritability continues > 12 hours that necessitates prone positioning at times Consult with MD/NNP to review scores and meds

Re-assess need for prone positioning and ALWAYS use comfort measures BEFORE placing an infant prone!

Getting ready for home--

- Discontinue prone positioning if used.
- · Discuss with primary nursing team, PT/OT, MD/NNP

Begin Home Sleep Environment (if not done earlier) when-

- Morphine dose 0.16mg every 3 hours
- Average abstinence scores of < 6 over 24 hours
- No scores > 10 in the last 24 hours







· No prn doses needed in the previous 24 hours

Implement the "home sleep environment" at least 1 week before discharge if not sooner. KEY POINT -implement when infant is ready for "home sleep" and not earlier in the hospitalization

- View video
- Post Safe sleep ticket
- Post-Graduation card make this a "special" day for parents!
- · Review information and safe sleep DVD with parents
- Swing time limited to awake/fussy times.
- · Safe Sleep baby book given to parents by MD, NNP

Family Education

- · Need extra education when prone
- <u>DO NOT say</u>, "I couldn't get him to sleep so I put him on his belly". "She was very fussy last
 night and slept better being on her belly", "belly sleeping is okay here in the NICU because our
 babies are monitored don't do this at home"
- <u>DO say</u>, "to help her calm I put her on her belly for a brief time. This special therapy is sometimes needed to help with withdrawal symptoms".
- Be consistent with messages.

Considerations

- · Staffing try to avoid clustering NAS babies in 1 area
- Avoid triage assignments if possible
- · Consistent care givers are important
- Maintain positivity
- · Communicate with charge nurse any concerns with assignments
- · Safe Sleep Notes
- · May begin in isolette, bassinet, or open crib
- · No washcloths under infant

References: "Portions of the following resources may have been consulted as part of the development of this policy. These resources are not authoritative."

Moon RY and AAP TASK FORCE ON SUDDEN INFANT DEATH SYNDROME. SIDS and Other Sleep-Related Infant Deaths: Evidence Base for 2016 Updated Recommendations for a Safe Infant Sleeping Environment. *Pediatrics*. 2016;138(5): e20162940

AAP TASK FORCE ON SUDDEN INFANT DEATH SYNDROME. SIDS and Other Sleep-Related Deaths: Updated 2016 Recommendations for a Safe Infant Sleeping Environment. *Pediatrics*. 2016;138(5): e20162938

Feldman-Winter L, Goldsmith JP, AAP COMMITTEE ON FETUS AND NEWBORN, AAP TASK FORCE ON SUDDEN INFANT DEATH SYNDROME. Safe Sleep and Skin-to-Skin Care in the Neonatal Period for Healthy Term Newborns. *Pediatrics*.2016;138(3): e20161889







BRONXCARE HEALTH SYSTEM PATIENT CARE SERVICES DEPARTMENT

		anual Code No: PCS-L&D-S-001 age No: 1 of 6
Title: Safe Sleep (SIDS/SUDS	S)	
Issued By: Patient Care Serv	ces Department	
Effective Date: 2/2016	Last Review Date: 9/18,	Last Revised Date: 9/18, 7/19
	7/19	
Distribution: Patient Care Se	vices Manual, NICU, Maternit	y, Labor and Delivery, Pediatric,
Pediatric Ed &	Ambulatory Clinics	

PURPOSE:

- To establish and model consistent safe sleep practices for all Healthcare Professionals as recommended by the American Academy of Pediatrics (AAP)
- To provide parents and all infant caregivers with consistent education recommended by the American Academy of Pediatrics on safe sleep positions and environment.

POLICY:

- All healthcare professionals and personnel will adhere to safe sleep practices in all
 Maternal Child Health units and the Pediatric ED. Education for parents/caregivers will
 be initiated in the prenatal period (Prenatal ambulatory clinics), continued during the
 mother's maternal hospitalization and throughout the infants first year of life and
 reinforced at each pediatric outpatient visit for Bronx Care Health System patients.
- All education must be documented with validation of understanding from parent/caregiver.
- All Nursing staff hired to work in the Maternal Child Health departments will be
 educated on the AAP recommendations of Safe Sleep and the Safe Sleep education that
 will be provided to all parents/caregivers on orientation and annually.
- Nurse rounding on in-patient units; Maternity, NICU and Pediatrics will include ensuring nothing but baby is in bassinet/crib.

DEFINITION:

Sudden Infant Death Syndrome (SIDS) - infant death up to 1 year of age, that cannot be explained after a thorough case investigation, including autopsy

Sudden Unexpected Infant Death (SUID) - term used to describe any sudden and unexpected death, whether explained or unexplained (including SIDS) during infancy. Explained cases includes, suffocation, asphyxia, entrapment, infection, ingestions, metabolic diseases, cardiac channelopathies and trauma.





Safe Sleep (SIDS/SUDS)

PROCEDURE:

Labor & Delivery and Maternity:

- 1. All infants > 32 weeks will be placed on their "back to sleep" with head of the bed flat. Note: Exception: Physician order with documented explanation.
- Nothing should be in the bassinet except baby.
- 3. Rooming- in is recommended without bed sharing.
- If a baby is found in bed with a sleeping mother/parent, the baby should be placed in the bassinet, or brought to the Nursery and safe sleep reeducation should be done and documented.
- 5. Encourage exclusive breastfeeding.
- 6. Promote skin to skin bonding while mother/parent is awake, but ensure the following
 - · Baby's face can be seen
 - · Head is in "sniffing" position
 - · Nose and mouth is not covered head is turned to one side
 - Neck is straight, not bent
 - · Shoulder's and chest face mother's
 - · Legs are flexed
 - Baby's back is covered with a blanket
 - While in delivery room, mother/baby is continuously monitored and regularly on post-partum
- Pacifier use is recommended throughout infancy during sleep time.
 Note: For Breastfed Infants, avoid pacifier until breastfeeding is firmly established.
- 8. Infant swaddling should be no higher than shoulder level.
- Infants should be placed as close to the foot (feet to foot) of the bassinette as possible to prevent the blanket from covering the infants face.
- 10. Hats should not be placed on infant's head, unless needed for temperature instability.
- 11. All healthcare professionals must emulate safe sleep practices.
- All mother's/parents/caregivers must receive verbal and written safe sleep education and must view the safe sleep video prior to discharge.





Safe Sleep (SIDS/SUDS)

Safe Sleep Practices Specific to NICU

- All NICU babies that are medically stable (in bassinet) should be placed "back to sleep" as soon as possible, as they are at increased risk of SIDS.
- Education for "Safe Sleep" practices will be initiated and documented at the time of admission for all NICU parents/caregivers. Preterm parents must be counseled about the importance of supine sleeping in preventing SIDS.
- Some NICU babies may require special positioning due to medical/neurological/ congenital anomalies. Parents/caregivers should be told why the infant is not on their back. Infant position should be documented in the EMR.

Documentation

- Document the infant's sleep position every shift on the Newborn Nursery, NICU and Pediatric Flow sheet.
- 2. Any position other than "back to sleep" must be accompanied by a documented rationale.
- 3. Document all parental/caregiver education, including Safe Sleep video was viewed.
- 4. Document parental/caregiver understanding of Safe Sleep practices.

Parent/Caregiver Education: The following recommendations must be provided to all parents/caregivers with its rationale as to how it affects safe sleep. All Safe sleep education provided to parents/caregivers must be documented in the EMR with parent/caregivers acknowledgement of understanding or lack of understanding.

- Back to sleep for every sleep until 1 year of birth. While infants will always be placed on their backs to sleep, when an infant can easily turn over from back to front and front to back, they can remain in whatever position they prefer to sleep
- Inform parents that the supine position, "back to sleep" does not increase the risk of choking and aspiration.
- 3. Side lying is not safe, as the risk of rolling to the prone position is increased.
- 4. Use a firm sleep surface, no gaps between mattress and side of bassinet/crib.
- Keep soft objects and loose bedding away from the infant's sleep area; reduces SIDS, suffocation and entrapment, enforce nothing but baby in sleep area.





Safe Sleep (SIDS/SUDS)

- Sitting devices, such as car seats, strollers, swings, infant carriers and infant slings should not be used for routine sleep, particularly for infants younger than 4 months.
- When infant slings or cloth carriers are used, ensure that the infant's head is visible, and the nose and mouth are clear of obstructions.
- Avoid smoke exposure during pregnancy and after birth; smoking is the second most frequent cause of SIDS/SUIDS.
- 11. Avoid alcohol and illicit drug use during pregnancy and after birth.
- Encourage exclusive breastfeeding for 6 months; breastfeeding has been shown to reduce the risk of SIDS.
- 13. Inform parents to offer a pacifier at nap time and bedtime; however do not force on infant. For breastfed infants, pacifier introduction should be delayed until breastfeeding is firmly established.
- 14. Avoid overheating, no more than one extra layer than an adult.
- 15. Instruct mother/parent to swaddle baby no higher than axillary and to stop swaddling once baby can roll over.
- 16. Awake Tummy time is recommended, but must be supervised at all times.
- 17. Only one infant will be placed to sleep in each crib/bassinet.
- Bibs and pacifiers should not be tied around an infant's neck or clipped to clothing when sleeping.
- 19. Infants should be immunized in accordance with AAP and CDC recommendations.
- Do not use home cardiorespiratory monitors as a strategy to reduce the risk of SIDS.

REFERENCES:

The American Academy of Pediatrics Policy Statement, October 2016

SIDS and Other Sleep-Related Infant Deaths: Updated 2016 Recommendations for a Safe Infant Sleeping Environment

Task Force on Sudden Infant Death Syndrome





SIGNATURE PAGE	
RECOMMENDED BY:	
There'sa Uva, MS, RN Director of Nursing, MCH/Med-Surg	
Patricia Cahill, MPA, RN Vice President, Patient Care Services/CNO	8/27/19 Date
Peter Sherman, MD, MPH Chairman, Department of Pediatrics	8/19/19 Date
Magdy Mikhail, MD, FACOG, FACS, FRCOG, FRCS(Ed) Director of Neonatal Intensive Care Unit	8/15/19 Date
Barbara K. Russell, D.Ø. Chief of Clinical Neonatology	8/1/2579 Date
Mairead O'Regan, RN Director of Nursing, Emergency Services	08- 20- 2019 Date





SIGNATURE PAGE (Cont'd)	
	8/20/19
- fin	
Roy Vega, MD Director, Pediatric Emergency Medicine	Date
Georgia Connell, RN, MPA, NE-BC	8/20/19 Date
Georgia Connell, RN, MPA, NE-BC Director, Ambulatory Care Services	Dàte '





NICU Policies Support/Facilitate Safe Sleep Practices Crouse Hospital - Safe Sleep for Newborns Policy

Crouse Hospital Policy & Procedure Sleep Safe for Newborns Lead Author: Marti Stoecker PPPG #: P0092 Effective Date: 01/04/17 Page 1 of 2

General Information

Policy Name: Safe Sleep for Newborns

PPPG Category: Area Specific: Women's and Children's Services

Applies To: Units where infants reside

Key Words: Safe Sleep, Bed Sharing, Co-Bedding Associated Forms & PPPGs: Breastfeeding Policy

Original Effective Date: 02/22/16

Current Version's Effective Date: 1/4/2017

Review & Revision Dates: 01/04/17

Policy

Safe sleeping practices will be implemented, role modeled and educated to while the infant is hospitalized.

Procedure

The American Academy of Pediatrics recommends for prevention of death from sleep related causes including Sudden Infant Death Syndrome (SIDS) that an infant sleeps in his/her own crib, as close to parent as possible, but not in the parent's bed.

All infants will be placed supine, with the head of the crib flat for all naps and night time sleep, unless there is a specific provider order to do otherwise.

Infants need to sleep on firm surface with a tightly fitted sheet.

Avoid overheating infants; recommendations include one layer more than adult is comfortable in. Sleep Sacks are recommended. We model safe sleep in the hospital, by utilizing the Sleep Sack when able. If infant is not maintaining temperature you may swaddle baby in receiving blanket and then in place sleep sack.

Multiples will not be allowed to co-bed.

If primary care giver has used medications impairing their ability to arouse, the baby can either stay in the room with another adult or may go to the nursery so the primary caregiver can rest.

Pacifiers have been proven to help with prevention of SIDS. Breastfeeding infants are only given pacifiers in the newborn period to decrease pain during procedures, for specific medical reasons or upon specific request of the mother. The NICU also uses pacifiers for non nutritive sucking see breastfeeding policy for specifics.

If breastfeeding, pacifiers should not be introduced until breastfeeding is established roughly 2-4 weeks of age.

Parents of all infants discharged from the newborn nursery or NICU are educated on safe sleep and given information on safe sleep, and will be given an opportunity to ask questions about safe sleep during their stay and at discharge. Parents will be given information on interventions that may reduce the risk of SIDS, such as immunizations and breast feeding.





NICU Policies Support/Facilitate Safe Sleep Practices Crouse Hospital - Safe Sleep for Newborns Policy

Crouse Hospital Policy & Procedure Sleep Safe for Newborns Lead Author: Marti Stoecker PPPG #: P0092 Effective Date: 01/04/17 Page 2 of 2

Tenants for Home:

Environment should be non smoking.

An infant should not share a bed or sleeper chair with another adult, child or animal.

Infants less than one year old should sleep alone, on their back, and in a crib with firm mattress and fitted sheet in the parents room.

Remove all blankets, comforters, and toys from your baby's sleep area (this includes but is not limited to loose blankets, bumpers, pillows and positioners).

The American Academy of Pediatrics states importance of using wearable blanket (sleep sack) instead of loose blankets.

Offer pacifier when putting baby to sleep. If breastfeeding introduce pacifier after one month, when breastfeeding is established.

After feedings put baby back to sleep in separate safe sleep area.

Parents will be educated on the benefits of "tummy time" to promote motor development, facilitate upper body muscles and avoid positional plagiocephaly. The infant should be observed at all times during "tummy time".

Area should be free of hazards such as dangling cords, wires, or window coverings to prevent strangulation risk. Infants should NOT sleep in infant swings, car seats, infant seats due to the risk of positional obstruction of their airways.

NICU Specific Guidelines

Begin transitioning infants to a supine sleep position at 32 weeks, when medically appropriate. Transition includes:

- Head of the bed flat
- Safe sleep clothing (onesie, and/or sleeper and swaddled with 1 receiving blankets and/or a sleep sack)
- Weaned from all developmental care products <u>PRIOR</u> to being placed in an open crib, unless medically indicated.

Primary Sources

AAP Task Force on Sudden Infant Death Syndrome. SIDS and Other Sleep-Related Infant Deaths: Updated 2016 Recommendations for a Safe Infant Sleeping Environment. *Pediatrics*. 2016; 138(5):e20162938.

Moon, R., Darnell, R., Goodstein, M., & Hauck, F. (2011). SIDS and other Sleep-related Infant Deaths: Expansion of the recommendations for a safe infant sleeping environment. Pediatrics, 128 (5), e1341-e1367.

Varghese, S., Gasalberti, D., Ahern, K., & Chang, J. (2015). An analysis of attitude toward infant sleep safety and SIDS risk reduction behavior among caregivers of newborns and infants. *Journal of Perinatology*, 1-4.

Definitions

- SIDS (Sudden Infant Death Syndrome): the sudden death of an infant less than 1 year of age that cannot be
 explained after a thorough investigation is conducted, including an autopsy.
- Tummy Time: the practice of placing an infant prone during awake periods in order to promote upper body strength and development of core muscles.

Diagrams & Illustrations

Not Applicable





NICU Policies Support/Facilitate Safe Sleep Practices Good Samaritan Hospital Medical Center - Safe Sleep/Crib Safety Policy

GOOD SAMARITAN HOSPITAL MEDICAL CENTER NURSING DEPARTMENT POLICY AND PROCEDURE MANUAL

TITLE: Safe Sleep/ Crib Safety

ORIGINAL DATE OF ISSUE: 0 9/15
Presented at Clinical Practice Council: 09/15
Approved by Executive Council: 01/16

PAGE 1 of 3

Physician Order: Yes □ No X

Consent: Yes □ No X

<u>Purpose:</u> To expand the Recommendations from the American Academy of Pediatrics safe sleep environment and to reduce the risk of all sleep related infant deaths to include SIDS. To provide a uniform model hospital policy for healthcare providers that serves the newborn and pediatric population under 1 year old

Policy Statements: A major decrease in the incidence of SIDS occurred when the American Academy of Pediatrics released its initial recommendation in 1992 that infants be placed in a non-prone position for sleep. The AAP has expanded its recommendations to include a safe sleep environment, which reduces the risk of all sleep-related infant deaths, including SIDS. GSHMC supports the safe infant sleep environment by training the staff caring for infants under 1 year old and educating the parents as recommended by the New York State DOH and the AAP/

SAFE SLEEP

PROCEDURE	KEY POINT	
Sleep Position: The nurse will access all infants > 32 weeks for placing the infant on his/her back for the first year unless otherwise ordered by the physician. The nurse will educate the caretaker of this sleep position.	 Side sleeping is no longer advised and should be used only if there is a physician order. The flat supine sleeping position does not increase the risk of choking and aspiration in infants, even those with GE reflux. 	
Sleep Surface: The nurse will make sure Mattress is firm and maintained its shape and fits snuggly in the crib. Nurse will educate the caregiver that any gaps around crib mattress will provide areas that a baby can become trapped in and/or suffocate	 Mattresses should be firm. Soft mattresses will change shape or conform to the weight of the baby's head and body and become an obstruction to the airway. Infant should not sleep on waterbed, sofa or pillow. 	





NICU Policies Support/Facilitate Safe Sleep Practices Good Samaritan Hospital Medical Center - Safe Sleep/Crib Safety Policy

Bedding: The nurse will maintain the bassinette/crib free of all soft objects and loose bedding. No stuffed animals, blankets, quilts, sheepskins, pillows, blanket rolls. The nurse will educate the care giver to keep infants crib free of clutter.	Soft objects can easily change position in a crib and become an obstruction to the airway. Without proper neck control and maturity of the airway, an infant is not able to change position away from these obstructions while asleep.
Overheating/Over-bundling Healthcare providers will avoid overheating or over-bundling infant. Infants should be dressed appropriately for the hospital environment, with no more than one additional layer than an adult would wear to be comfortable If swaddling is needed for comfort or thermoregulation, swaddle below the axilla. Kangaroo Care or skin -to-skin is another method of thermoregulation but should be used only when mother is awake. Infant's head should be uncovered during sleep. The healthcare provider will educate caretakers on overheating/ over bundling methods.	 Infants are sensitive to extremes in body temperature and cannot easily regulate body temperatures well Infants who are overheated with heavy clothes, blankets have increased risk of SIDS Teach parents to evaluate infants for signs of overheating, such as sweating or the chest feeling hot to touch. Hats and bonnets can promote heat retention and CO2 accumulation around the face from increased breath rate while asleep.
Sleeping Environment: Nurses will ensure room sharing without bed sharing is maintained. (Rooming In) Nurses will encourage the infant's sleep area close to, but separate from, where patient sleeps and that the Infant is be placed in bassinette to sleep. Nurses will educate the caregivers the importance of sleep environment.	 Bed sharing with anyone, including parents, other children and particularly multiples is not safe. Pets also pose a threat to sleeping infants. Adult beds are not designed to meet federal safety standards for infants
NICU: Healthcare providers should model and implement all SIDS risk reduction recommendations as soon as the infant is clinically stable and significantly before anticipated discharge. Remove developmental aids as appropriate. Avoid commercial devices marketed to reduce the risk of SIDS .i.e. wedges, positioners, special mattresses.	Inform parents that there is no evidence or that these devices reduce the risk of SIDS or suffocation, or that they are safe.
Back to Sleep Healthcare providers will educate caregivers/parents on the importance of following all recommendations for Safe Sleep	Sleeping on the back carries the lowest risk for SIDS. Ensure all recommendations are understood by caregivers/parents with





NICU Policies Support/Facilitate Safe Sleep Practices Good Samaritan Hospital Medical Center - Safe Sleep/Crib Safety Policy

well before discharge will ensure that prior to discharge, all parents/caregivers are provided with educational material approved by hospital. Nurses will document in EMR all verbal and written instruction to parents/caregivers.	consistent instructions given prior to discharge.
---	---

Reference:

- American Academy of Pediatrics, Task Force on Sudden Infant Death Syndrome. (2011). SIDS and other sleep-Related Infant Deaths: Expansion of Recommendations for Safe Infant Sleeping Environment. *Pediatrics*, 128 (5), 1030-1039
- * www.Healthy?Children.org;Pediatrics Journal/a-Parents Guide-to- Safe-Sleep.aspx (2012)
- W. U.(2012) Bed Sharing and the Risk of Sudden Infant Death Syndrome: Can We Resolve the Debate: Journal of Pediatrics, 160, 44-48









S-13

PATIENT CARE MANUAL Newborn Services

MANUAL CODE: S-13

SUBJECT: Safe Sleep Guideline

DATE ISSUED: 7/09

DATE REVISED: 10/16

SUPERSEDES:

CROSS REFERENCES: D-03; D-08; F-02; P-12

PURPOSE:

- To establish consistent safe sleep practices for health care professionals to provide to all infants prior to discharge.
- To ensure that American Academy of Pediatrics (AAP) safe sleep recommendations are modeled for and understood by parents and caregivers with consistent instructions given prior

to discharge.

BACKGROUND:

Nearly 4,000 US infants die suddenly and unexpectedly each year. We often refer to these deaths as sudden unexpected infant death (SUID). Although the causes of death in many of these children can't be explained, most occur while the infant is sleeping in an unsafe sleeping environment. Most SUIDs are reported as one of three types of infant deaths.

1. Sudden Infant Death Syndrome (SIDS)

SIDS is defined as the sudden death of an infant less than 1 year of age that cannot be explained after a thorough investigation is conducted. Although the incidence of SIDS has declined since 1992, it remains the leading cause of death in infants 1 to 12 months old.

Unknown Cause

The sudden death of an infant less than 1 year of age that cannot be explained because a thorough investigation was not conducted and cause of death could not be determined.

3. Accidental Suffocation and Strangulation in Bed

Mechanisms that lead to accidental suffocation include:

- Suffocation by soft bedding—such as a pillow or waterbed mattress.
- Overlay—when another person rolls on top of or against the infant while sleeping.

Page 1 of 8







S-13

- Wedging or entrapment—when an infant is wedged between two objects such as a mattress and wall, bed frame, or furniture.
- Strangulation—such as when an infant's head and neck become caught between crib railings.

Health care professionals provide a vital role in modeling and educating safe sleep practices for neonates.

Special considerations for NICU:

Premature, low birth weight and ill infants have an increased risk of SIDS after discharge from the NICU. The AAP recommends infants in the NICU to be placed predominantly supine, at least from 32 weeks onward, so that they may become acclimated to supine sleeping prior to discharge.

POLICY

- Hospitalized infants, who meet criteria, must be placed on their backs to sleep, in a safe sleep environment.
- 2. A Safe Sleep Environment consists of:
 - · Head of bed flat
 - Infant supine at all times
 - A firm sleep surface
 - Remove soft objects such as stuffed animals, extra bedding, and pillows.
 - Remove developmental positioning devices: Zflo pillow, blanket rolls, wedges.
 - Use of sleep sack is preferable to using a blanket
 - If the infant is swaddled, swaddle below the shoulders. Positioning of the arms when swaddled should be as following:
 - o If infant is <32 weeks GA or postmenstrual age (PMA), then he/she should be swaddled with the arms in the blanket and arms should be in a neutral position favoring flexion (i.e. as if the baby is hugging himself/herself). Avoid straightening or extending the arms as that counteracts the natural and more developmental-appropriate newborn tone, which favors flexion.</p>
 - o If the infant is >32 weeks GA or PMA, then he/she should be assessed on their ability to be swaddled with the arms out. If arms-out swaddling can be tolerated, then it should be done in order to allow the infant to advance their development through varying sensory experiences with their hands. However, if the infant is not developmentally ready (i.e. problems with overstimulation, unable to self-soothe, etc.), then continue swaddling with arms in and reassess again as the infant matures.
 - Avoid overheating, Assess infant as to the need for additional blankets or hat for warmth, a sleep sack can be used in place of blankets. In general, infants should be dressed with no greater than 1 layer more than an adult would wear to be comfortable in that environment.

Page 2 of 8







S-13

Continue to assess infant and intervene as appropriate so that infant remains comfortable and in safe sleep milieu. Tuck blanket into mattress and place blanket below shoulder level. If using sleep sack, extra blankets are not needed.

- · Avoid hats and headbands for sleep, unless necessary for thermoregulation.
- · Do not cover infant's head or face with blanket.
- Avoid pacifiers that attach to infant's clothing.
- Infant should be placed as close to the foot ("feet to foot") of the basinette/crib as possible, to prevent the blanket, if used, from covering the face or head.

3. Criteria for Safe Sleep Initiation for NICU patients:

- · Greater than 32 weeks' gestation postmenstrual age
- · In an open crib/bassinette
- On room air or nasal cannulae (< 1.5 LPM flow)
- · Taking a minimum of 50% of feedings by mouth for three consecutive days
- If infant has not been weaned to a crib/bassinette, then baby must meet all other criteria and be >1600 grams.

Exceptions to Safe Sleep guidelines as noted above may include:

- Infants with continued respiratory distress, airway issues requiring prone positioning or who require respiratory support (any type of positive pressure)
- Infants with congenital anomalies such as myelomeningocele, micrognathia, spina bifida, and skeletal anomalies and/or neurologic impairment requiring specialized positioning

Conditional Safe Sleep guidance for infants with severe (symptomatic) gastroesophageal reflux as evidenced by the presence of all of the following:

- Apnea, bradycardia, desaturation associated with nipple and/or enteral feeding
- Greater than 4 emesis events in a 24 hour period or more than 1 emesis event that is at least 20% of the feeding volume
- Back arching, crying, and/or poor weight gain (less than 20g/day or less than 10g/kg/day in a week) plus at least one of the symptoms mentioned above

Recommendations for infants with symptomatic GE reflux:

- Elevate crib 30 degrees for 20 to 30 minutes after a feeding or have parent/caregiver hold infant upright if possible, then place the baby supine with the crib head of the bed flat (safe sleep mode).
- Guidelines will be provided by the medical providers for the appropriate sleep positioning at home for infants with symptomatic GE reflux
- Infants with severe reflux who require alternative sleep positioning require home monitoring.
- Healthcare professionals (nurses, nurse's aides, medical professionals, respiratory therapists, physiatry staff [speech, OT, PT]), parents and volunteers should:

Page 3 of 8







S-13

- Model safe sleep practices
- Educate the infant's parent(s)/caregivers about safe sleep practices throughout the infant's hospitalization

7. Parental/Caregiver Education includes:

- Always place the infant on his or her back to sleep for every sleep.
- Infants should sleep in the parents' room, close to the parents' bed, but on a separate surface designed for infants, at least for the first 6 months of life (up to a year).
- Do not place your child in a location besides a crib or bassinet for sleep (i.e. do not place your child in a car seat or stroller). There is a concern for an increased risk of sleeprelated death.
- · Communicate the "safe to sleep" message to everyone who cares for the infant.
- Place the infant on a firm sleep surface, such as a safety-approved mattress, covered by a
 fitted sheet in a crib. Provide current crib safety standards web: www.ipma.org. There is
 no in using mattresses that prevent/minimize rebreathing as long as they meet standard
 safety requirements; However, there is no evidence that they reduce the risk of SIDS.
 Any commercial devices that are inconsistent with safe sleep recommendations should be
 avoided. For more information, please see: www.cpsc.gov.
- Ensure that there are no gaps between the mattress and crib.
- Never place the infant to sleep on pillows, quilts, sheepskins, or other soft surfaces, such as a couch or water bed.
- · Keep soft objects, toys, pillows, and loose bedding away from the infant's sleep area.
- Do not use crib bumpers.
- Do not use heavy or loose blankets.
- Avoid overheating the infant- dress the infant in light sleep clothing and keep the room at
 a temperature that is comfortable for an adult. The infant should be in no greater than 1
 layer more than an adult would wear to be confortable in that environment.
- Avoid hats and headbands for sleeping.
- If a blanket is used in the crib, the blanket is to be tucked under the mattress and placed only as high as the infant's chest.
- The baby should never sleep in the same bed or on a couch with another child or adult.
- Breastfeeding is associated with a decreased risk of SIDS. Therefore, breastfeeding or giving expressed breastmilk is recommended for 6 months.
- If your baby has significant reflux, hold your baby upright for 20-30 after feeding before
 placing on his/her back for sleeping. If the infant is placed in an infant seat immediately
 after feeding then the infant seat should be partially reclined to 45° elevation. Having the
 infant sitting fully upright (60-90°) increases pressure on the baby's abdomen and
 increases the chances of reflux and vomiting.

8. Additional information for family:

- Breastfeeding reduces the risk of SUID/SIDS.
- Avoid smoking around the infant; this is the second most frequent cause of SUID/SIDS

Page 4 of 8







S-13

besides positioning.

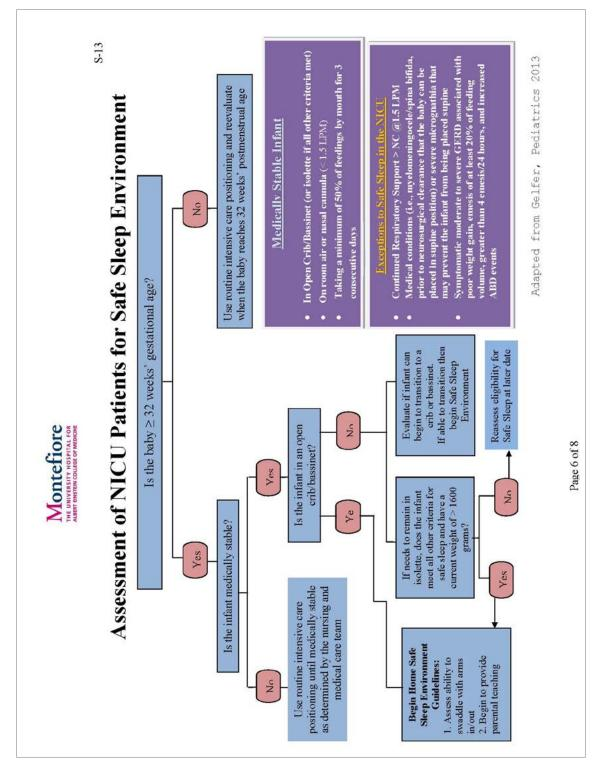
- Avoid alcohol and illicit drug use around the infant. This causes a particularly high risk
 of SIDS when used in combination with bed-sharing.
- Provide frequent tummy time for the infant-only when the infant is awake and the caregiver is watching.
- Once an infant can roll from supine to prone and from prone to supine the infant can be allowed to remain in the sleep position that he or she assumes.
- · Immunizations may have a protective effect against SUID/SIDS.
- · Avoid attaching pacifiers to the infant's clothing during sleep.
- Supervised, awake tummy time is recommended to facilitate development and minimize positional plagiocephaly.

Document safe sleep practice and education in infant medical record.

Page 5 of 8













S-13

References:

American Academy of Pediatrics Task Force on Sudden Infant Death Syndrome. (2011). SIDS and other sleep-related infant deaths: Expansion of recommendations for a safe infant sleeping environment. *Pediatrics*, 128, (5), e1341-e1367

American Academy of Pediatrics Task Force on Sudden Infant Death Syndrome. (2016) SIDS and Other Sleep-Related Infant Deaths: Updated 2016 Recommendations of a Safe Infant Sleeping Environment. *Pediatrics*, 138, (5), 1-12.

Gelfer, P., Cameron, R., Masters, K., & Kennedy, K.A. (2013). Integrating "back to sleep" recommendations into neonatal ICU practice. *Pediatrics*, 131, (4), e1265-e1270.

Jeffery, H.E., Megevand, A. & Page, H. (1999). Why the prone position is a risk factor for Sudden Infant Death Syndrome. *Pediatrics*, 104 (2 PI 1), 263-9.

Kassa, H., Moon, R.Y., and Colvin, J.D. Risk Factors for Sleep-Related Infant Deaths in In-Home and Out-of-Home Settings. Pediatrics, 138 (5); 2016.

Kenner, C., & Lott, J.W. (2014). Comprehensive Neonatal Nursing Care. 5th edition. Springer Publishing Company, NY.

Macklin, J.R., Gittleman, M.A., Denny, S.A., et al. (2016). The EASE Quality Improvement Project: Improving Safe Sleep Practices in Ohio Children's Hospitals. Pediatrics, 138 (4), e1-e8.

McMullen, S., L., Wu, Y., Austin-Ketch, T., & Carey, M.G. (2014). Transitioning the premature infant from nonsupine to supine position prior to hospital discharge. *Neonatal Network*, 33, (4), 194-198.

Pease, AS, Fleming, PJ, Hauck, FR, et al. (2016). Swaddling and the Risk of Sudden Infant Death Syndrome: A Meta-analysis. *Pediatrics*, 137(6).

SIDS and Kids. National Scientific Advisory Group (NSAG). (2013). Information Statement: Sleeping position for babies with gastro-oesophageal reflux (GOR). Melbourne, National SIDS Council of Australia. This information statement was first posted in March, 2013.

Vernacchio, L et al. (2003). Sleep Position of Low Birth Weight Infants. Pediatrics, 111(3).

Verklan, M.T. & Walden, M. (2010). Core Curriculum for Neonatal Intensive Care Nursing. 4th edition. Saunders, MI.

Reviewed by:

Zahava Cohen, RNC, ANM Deborah Campbell, MD Lindsay Murray-Keane MS-CCC-SLP Suhas Nafday, MD

Page 7 of 8







S-13

Sheri Nemerofsky, MD Jenna Noonan MS OTR/L Brittany Reid, MD

Page 8 of 8





NICU Policies Support/Facilitate Safe Sleep Practices Nassau University Medical Center - Back to Sleep NICU Policy

Title of policy: BACK TO SLEEP Policy #: NICU-110 Page 1 of 1

NuHealth System NICU POLICY/PROCEDURE

TITLE: BACK TO SLEEP

Approved: Approved: Laura Kyrillidis R.N., Director of Nursing Perinatal and Pediatrics Services, Patricia Leggio R.N., Nurse Manager Neonatal ICU

Cross References: AAP retrieved on December 10th, 2011 from http://www.healthychildcare.org/sids.html

1.0 POLICY:

- 1.1 All full term babies in the NICU will be placed on their backs as per the American Academy of Pediatrics.
- 1.2 A baby who is spitting-up or vomiting can be placed on their side at the discretion of the RN. When stable, the baby should be returned to its back as per NICU policy.

ADDENDUM: Smaller infants on monitors may be placed on abdomen for periods at a time, as to change position, and aid in their development. Infants on phototherapy may also be placed on their abdomen, to expose that area to the lights. For these occasions, the infant must be on a cardiac monitor.

Approved date:11/10/2014 Effective date:11/10/2014 Next Review date:11/10/2016





NICU Policies Support/Facilitate Safe Sleep Practices Northwell Health - Safe Sleep Practices Clinical Practice Guideline

Northwell Health Neonatal Service Line

CLINICAL PRACTICE GUIDELINE

Safe Sleep Practices

GENERAL STATEMENT of PURPOSE

General information: Sudden infant death (SIDS) is the sudden death of an infant less than one year of age that cannot be explained after a thorough investigation is conducted including an autopsy, assessment of the place and circumstances of death, and review of the clinical history. Sudden unexpected infant death (SUID) is a term used to describe any sudden and unexpected death regardless of whether or not it is caused by SIDS. SUID can be caused by potentially preventable causes including suffocation, asphyxia and entrapment. Since initiation of the "Back to Sleep" program by the AAP for full term babies in 1994, the incidence of SIDS has decreased. The recommendation has since been extended to premature infants as well. In 2011, the program was further expanded to include recommendations for a safe sleep environment.

Purpose: To ensure that staff caring for infants promote safe sleep practices through implementation, role modeling, and patient education for the hospital stay. Parent education regarding continued adherence to safe sleep guidelines is required for safe discharge. These guidelines outline the AAP 2011 safe infant sleep environment recommendations that should be implemented by all staff that provide care to infants.

SCOPE

This policy applies to all staff of the Northwell Health System, including but not limited to medical staff, nursing staff, respiratory therapists, physical, occupational and speech therapists, child life specialists and other persons performing work for or at Northwell Health System.

GUIDELINE STATEMENT

I. Guidelines for healthy term infants in the hospital

- A. Place infants in the supine position with the bed flat for sleep for all naps and at night.
- B. Infant bassinettes should have a firm sleep surface covered by a tightly fitted secure sheet.
 - Infants should not sleep in swings, car seats or infant seats as they might assume a position which could lead to airway obstruction.
 - 2. There should be no gaps between the mattress and the side of the crib.
 - 3. There should be no toys, blankets, bumpers or pillows in the crib.
- C. Infant should be dressed in light sleep clothing such as a one-piece sleeper (eg: stretchie or sleep sac) without a head covering or other possible hazard of entrapment.
 - Infants who require a hat for warmth in the first 24 hours, may use a properly fitted hat which cannot become dislodged and does not cover the mouth or nose.
- D. Infants may be swaddled in the supine position based on AAP recommended swaddling techniques so the hips remain flexed.

This document is intended as a general guideline. The healthcare professional must use the appropriate judgment dependent on the particular clinical situation 1



12/10/2015



NICU Policies Support/Facilitate Safe Sleep Practices Northwell Health - Safe Sleep Practices Clinical Practice Guideline

- E. Infant should not share a bed, sleeper chair, or chair with another person while asleep. Avoid cobedding for twins and higher order multiples.
- F. If an infant sling or soft carrier is used, ensure that the head is up and above the fabric, the face is visible and the nose and mouth are free of obstruction.
- G. Skin to skin care should be encouraged to facilitate breast feeding, but only when the caregiver is awake. The mother should be properly positioned with the HOB elevated, and the infant's head should be on the mother's chest and the infant's nose and mouth should be free and unobstructed. Caregivers should be taught to stay attuned to the infant's breathing pattern and advised to place the infant back in the crib if the caregiver becomes fatigued.

II. Guideline for NICU infants who are ill or preterm

A. Begin transitioning the infant to supine sleep position at 32 weeks gestation or as soon as clinical status warrants, ideally at least 2 weeks prior to discharge. Infants who have medical contraindications to being placed supine for sleep require an order in the medical record. Discussion should be held during rounds until such time as the infant meets criteria for safe sleep positioning.

- 1. Supine sleep with head of bed flat.
 - a. Infant should not sleep in car seats or swings
 - b. There should be no toys, pillows or bumpers in the crib.
- Halo sleeper or swaddle, and a well-fitting hat which does not slip off or cover the nose or mouth may be used to maintain temperature.
- If an additional blanket is needed, the infant should be placed with the feet at the end of the crib and the blanket should be placed with the edge between the nipples and shoulders and tucked in on the sides and the bottom of the crib.
- Remove developmental care supports one item at a time when transitioning to open crib unless there is a medical indication.

III. Special circumstances

- A. Infants who are diagnosed with gastro-esophageal reflux should be evaluated on a case by case basis for the need to keep the head of the bed elevated. They should be placed with the head of the bed elevated only if the risk of GER is greater than the risk of SIDS (eg: those infants in whom airway protective mechanisms are impaired).
- B. Infants with airway malformations may require prone or side-lying positioning and home apnea and pulse oximetry monitoring should be considered for these infants.

IV. Guidelines for discharge teaching

- A. Place infants in a crib in the supine position with the bed flat for sleep for all naps and at night.
- B. Use a firm sleep surface covered by a tightly fitted secure sheet.
 - The area should be free of cords, dangling objects including balloons, window coverings and electrical cords that might create strangulation or suffocation.
 - Infants should not sleep in swings, car seats or infant seats as they might assume a position which could lead to airway obstruction.
 - 3. There should be no gaps between the mattress and the side of the crib.
 - 4. Keep soft objects such as pillows, bumpers, blankets, quilts and stuffed toys out of the crib.
- C. Avoid overheating. Infant should be dressed in light sleep clothing such as a one-piece sleeper (eg: stretchie or sleep sac) without a head covering or other possible hazard of entrapment. The infant should have no more than one layer of extra clothing than that used by an adult to be comfortable in the environment.
 - 1. Hats should not be used during sleep.

This document is intended as a general guideline.

The healthcare professional must use the appropriate judgment dependent on the particular clinical situation

12/10/2015







NICU Policies Support/Facilitate Safe Sleep Practices Northwell Health – Safe Sleep Practices Clinical Practice Guideline

- 2. Infants up to 2 months of age may be swaddled and placed on their back.
- D. Room sharing without bed sharing. A separate infant crib with 4 side rails in the same room as the caregiver is recommended. An infant should not share a bed or sleeper chair, with another child or adult while asleep. Avoid co-bedding for twins and higher order multiples.
- E. Avoid commercial devices marketed to reduce the risk of SIDS such as wedges, positioners, special mattresses and sleep surfaces or home monitors. There is no evidence that these devices reduce the risk of SIDS or suffocation or that they are safe.
- F. Consider offering a pacifier at naptime and at bed time if bottle feeding or once breastfeeding is well-established (usually 3-4 weeks of age). The pacifier should not be hung around the infant's neck. Detach the pacifier from the infant's clothing for sleep.
- G. Avoid smoking around the infant and avoid use of alcohol and illicit drugs.
- H. Encourage tummy time to promote motor development, facilitate development of upper body strength and avoid plagiocephaly. The infant should be awake and supervised at all times during tummy time.
- If an infant sling or soft carrier is used, ensure that the head is up and above the fabric, the face is visible and the nose and mouth are free of obstruction
- J. Encourage good prenatal care for subsequent pregnancies

V. Parent education and documentation:

- A. Prior to discharge from the NICU or regular nursery, parents must be provided with education about safe sleep practices as outlined above, as well as about interventions such as breastfeeding and immunizations which may reduce the risk of SIDS.
 - 1. Distribute safe sleep materials to parents
- B. Document parent teaching regarding safe sleep practices in the medical record.
- C. Encourage parents to view a video such as "SIDS and safe sleep" or other videos available from NYS Office of Child and Family Services (Safe sleep as simple as A,B,C)
- D. Document in the medical record when parents have watched the video.

REFERENCES

- American Academy of Pediatrics (2011) SIDS and other sleep related infant deaths: expansion of recommendations for a safe sleeping environment. Task force on Sudden Infant death Syndrome. Pediatrics 28(5) 1030-1040.
- Trachtenberg FL et al (2012) Risk factor changes for sudden infant death syndrome after initiation of back-to-sleep campaign. Pediatrics 129(4) 630-638.
- NASPGHAN/ESPGHAN Pediatric GER Guideline Committee (2009) Pediatric gastroesophageal reflux clinical practice guidelines. J Pediatr Gastroenterol Nutr 49(4) 498-547.
- Malloy MH, (2002) Trends in post-neonatal aspiration deaths and re-classification of sudden infant death syndrome: impact of the "back to sleep" program. Pediatrics 109(4) 661-665.
- Kemp JS, Nelson VE, Thach BT (1994) Physical properties that may increase risk of sudden infant death syndrome in prone-sleeping infants. Pediatr Res 36(1) 7-11.
- 6. Cote A, et al (2008) Sudden infant deaths in sitting devices. Arch Dis Child 93, 384-389.
- Blair PS et al (2008) Head covering- a major modifiable risk factor for sudden infant death syndrome: a systematic review. Arch Dis Child 93, 778-783.
- 8. Van Sleuwen BE et al (2007) Swaddling: a systematic review. Pediatrics 120(4) e1097-e1106.
- Richardson HL et al (2009) Minimizing the risks of sudden infant death syndrome: to swaddle or not to swaddle? J Pediatr 155(4) 475-481.

This document is intended as a general guideline.

The healthcare professional must use the appropriate judgment dependent on the particular clinical situation

3



12/10/2015





NICU Policies Support/Facilitate Safe Sleep Practices Northwell Health – Safe Sleep Practices Clinical Practice Guideline

- Thach BT (2009) Does swaddling decrease or increase the risk for sudden infant death syndrome? J Pediatr 155 (4) 461-462.
- Gerard CM, Harris KA, Thach BT (2002) Physiologic studies on swaddling: an ancient child care practice which may promote the supine position for infant sleep. J Pediatr 141((3) 398-404.
- Blair PS et al (1999) Babies sleeping with parents: case control study of factors influencing the risk for sudden infant death syndrome. BMJ 319, 1457-1462.
- Sheers NJ et al (2003) Where should infants sleep? A comparison of risk for suffocation of infants sleeping in cribs, adult beds and other sleeping locations. Pediatrics 112(4) 883-889.
- 14. Hauck FR et al (2003) Sleep environment and the risk of sudden infant death syndrome in an urban population: the Chicago infant mortality study. Pediatrics 111(5) 1207-1214.
- Thach BT, Rutherford GW, Harris K (2007) Deaths and injuries attributed to infant crib bumper pads. J Pediatr 151, 271-274.
- Ponsonby A, et al (1998) Association between use of a quilt and sudden death syndrome: a case control study. BMJ 316, 195-196.
- Fleming PJ et al (1999) pacifier use and sudden infant death syndrome: results of the CESDI/SUDI
 case control study. Arch Dis Child 81, 112-116.
- Paris CA, Remler R, Daling JR (2001) Risk factors for sudden infant death syndrome: changes associated with sleep position recommendations. J Pediatr 139 (6) 771-777.
- 19. Vernacchio L et al (2003) Sleep position of low birth weight infants. Pediatrics 111(3) 633-640.
- Levy J et al (2006) Prone versus supine positioning in the well preterm infant: effects on work of breathing and breathing patterns. Pediatr Pulmonol 41, 754-758.
- Hwang SS et al (2015) Implementation of safe sleep practices in the neonatal intensive care unit. Journal of Perinatology 35, 862-866.
- McMullen, SL.(2013) Transitioning premature infants supine: state of the science. MCN 38 (12), 8-12.

FORMS/APPENDIX

Order set	New	Modified	Existing	Date

FOCUS GROUP LEAD:

Role	Team Member
Content Experts	Regina Spinazzola MD,
	Nancy Pupke RN, DNP
Nursing (1 from each hospital area)	Neonatal ICU/Newborn nursery

This document is intended as a general guideline.
The healthcare professional must use the appropriate judgment dependent on the particular clinical situation

4



12/10/2015



NICU Policies Support/Facilitate Safe Sleep Practices Northwell Health - Safe Sleep Practices Clinical Practice Guideline

Pediatric Chief Resident	
Pharmacy & Therapeutics	
Radiology	
Laboratory	
Voluntary Pediatrician	
Family Advisory Council	

APPROVALS: (as applicable)	Date Presented	Date Approved
Pediatric Clinical Effectiveness Committee		10/10/2015
Performance Improvement Coordinating Group (PICG), Medical/Surgical		
PICG, Emergency Medicine		
PICG, Pediatric Critical Care		
PICG, Neonatology		
PICG, Perioperative/Surgical		
Pediatric Service Line		
Neonatal Service Line		

This document is intended as a general guideline. The healthcare professional must use the appropriate judgment dependent on the particular clinical situation



12/10/2015





HEALTH HOSPITALS Kings Coupolicy and procedure manual	inty	HOSPITAL MANUAL (HM) Page 1 of 11	
DEPT/SERVICE: PATIENT CARE SERVICES CATEGORY: Provision of Care, Treatment and Services		KEY WORDS: Safe Sleep (SIDS)	
DATE FIRST ISSUED: 6/17/2013	DATE	DATE LAST REVISED: 1/14, 1/15, 5/15, 5/1	
DATE EFFECTIVE: 6/8/15	SUPE	SUPERCEDES: 5/15	

POLICY STATEMENT:

According to the (CDC, 2017), "In 2015, there were about 3,700 sudden unexpected infant death (SUID) in the United States. These deaths occur among infants less than 1 year old and have no immediate obvious cause". Since the 1990's data has shown, an unsafe sleeping environment is a contributing factor for SUIDS/SIDS. Accidental suffocation and strangulation in bed, SIDS, and unknown causes, were the common reported types of sudden unexpected infant death.

A major decrease in the incidence of sudden infant death syndrome (SIDS) occurred when the American Academy of Pediatrics (AAP) released its initial recommendation in 1992 that infants be placed in a non-prone position for sleep. The incidence of SIDS has leveled off in recent years, while the incidence of other causes of sudden unexpected infant death (SUID) that occur during sleep (including suffocation, asphyxia and entrapment) has increased.

As healthcare providers, practicing and educating parents and caregivers on maintaining safe sleep environments, is integral in reducing risk factors related to SIDS/SUIDS.

PURPOSE:

- To help maintain a safe sleep environment and reduce the risk of SIDS and other sleeprelated causes of infant death.
- Establish guidelines and parameters for infant positioning.
- To provide parents and caregivers with standard evidence-based guidelines to promote safe sleep practices prior to discharge.

SCOPE: M.D's, CNM's, NP's, PA's, RN's, LPN's, PCA's/PCT's









KINGS COUNTY HOSPITAL CENTER POLICY AND PROCEDURE MANUAL	HOSPITAL MANUAL (HM) Page 2 of 11
DEPT/SERVICE: PATIENT CARE SERVICES	
CATEGORY: Provision of Care, Treatment and Services	KEY WORDS: Safe Sleep (SIDS)
SUBJECT: Safe Infant Sleeping Environment	

GUIDELINES

<u>siDS-</u> is the sudden death of an infant less than one year of age. SIDS cannot be explained with thorough investigation which includes autopsy, review of the clinical history, and examination of the crime scene.

is the sudden and unexpected death of an infant less than one year of age in which the manner and cause of death are not immediately obvious prior to investigation.

Causes of sudden unexpected infant death include, but are not limited to, metabolic disorders, hypothermia or hyperthermia, neglect or homicide, poisoning, and accidental suffocation. (CDC, 2017)

SUPC (Sudden Unexpected Postnatal Collapse) any condition resulting in temporary or permanent cessation of breathing or cardiorespiratory failure in a well-appearing, full-term newborn with Apgar scores of eight or more, occurring during the first week of life. Many, but not all, of these events are related to suffocation or entrapment.

NAS (Neonatal Abstinence Syndrome): Is a constellation of symptoms that occur in a newborn who has been exposed to addictive opiate drugs. This is most commonly due to prenatal or maternal use of substances that result in withdrawal symptoms in the newborn. It may also be due to discontinuation of medications such as fentanyl or morphine used for pain therapy in the newborn (postnatal NAS).

POLICY:

I. Staff Education:

 All staff will be educated on safe-sleep practices as the standard of care for intrapartum, and postpartum management of the newborn. Safe sleep practices and patient education is included in the orientation of new staff to the Maternal Child Health Services.







KINGS COUNTY HOSPITAL CENTER POLICY AND PROCEDURE MANUAL	HOSPITAL MANUAL (HM) Page 3 of 11
DEPT/SERVICE: PATIENT CARE SERVICES	KEY MODDO: Oafa Olaan (CIDO)
CATEGORY: Provision of Care, Treatment and Services	KEY WORDS: Safe Sleep (SIDS)
SUBJECT: Safe Infant Sleeping Environment	

II. Prenatal:

- Safe sleep education will be provided and reinforced throughout the prenatal period, for all OB patients. Education is provided in trimester classes given by the Women's' Health Staff.
- 2. Education on infant safety, is also provided at the Childbirth Education classes.
- 3. The American Academy of Pediatrics recommends that infants are placed on their back to sleep, but when infants can easily turn over from their back to their stomach, they may adopt whatever position they prefer for sleep. This recommendation by the American Academy of Pediatrics will be included in all our Safe Sleep education and teaching..
- 4. Safe sleep education provided to the patient will be documented in the EMR

III. Intrapartum:

- On admission the patient will be assessed on their awareness and understanding of safe sleep practices.
- 2. After delivery, the newborn will be placed skin-to-skin immediately after birth, and will remain skin-to-skin uninterrupted through the first breastfeeding, or for at least an hour if exclusively formula-feeding. The infants will be placed on their backs during transitional care in the radiant warmer, and in the bassinet. Safe sleep practices will be demonstrated and reinforced to the patient and family.

(The following recommendations for skin to skin bonding, when the mother is awake and fully alert, will decrease the risks of SUPC (see page 1 for definition.)

- Infant's face can be seen
- > Infant's head is in "sniffing" position
- > Infant's nose and mouth is not covered
- > Infant's head is turned to one side
- Infant's neck is straight, not bent
- > Infant's shoulders and chest face mother's
- > Infant's legs are flexed
- > Infant's back is covered with blanket
- Mother-infant dyad is monitored continuously by the staff in the delivery environment and regularly on the postpartum unit
- When mother want to sleep, infant is placed in bassinet or with another support person who is awake and alert.







KINGS COUNTY HOSPITAL CENTER POLICY AND PROCEDURE MANUAL	HOSPITAL MANUAL (HM) Page 4 of 11	
DEPT/SERVICE: PATIENT CARE SERVICES		
CATEGORY: Provision of Care, Treatment and Services	KEY WORDS: Safe Sleep (SIDS)	
SUBJECT: Safe Infant Sleeping Environment		

III. Intrapartum: (Cont.)

- 3. Education provided to the patient is to be documented in the EMR.
- 4. On transfer to the Mother/Baby unit the nurse will report to mother/baby nurse the safe sleep education provided to the patient. Mother will hold infant in her arms securely during transfer to the mother/baby unit.

IV. Postpartum:

- 1. All infants > 32weeks will be placed on their back to sleep during every nap and nighttime for the first year unless otherwise ordered by the physician. Side sleeping is no longer advised and should be used only if there is a physician order.
- 2. If determined by the newborn health care provider, an infant requires alternative sleep positions or special sleeping arrangements, the provider must document in the EMR the indications and detail the alternative sleep positions or special sleeping arrangements (i.e. infants on phototherapy). Caregivers will put the infant to sleep as specified in the written instructions.
- On admission patient will be provided admission packet which includes information on safe sleep.
- Patient education on safe sleep begins on delivery day and consistently reinforced until day
 of discharge. Safe sleep education will be included in the rooming-in admission process for
 the newborn.
- Infants should receive all recommended vaccinations at birth. Evidence suggests that immunization reduces the risk of SIDS by 50 percent (CDC, 2017).
- Patient education on safe sleep will be documented in the nurse postpartum care note daily.

V. Breastfeeding:

- 1. Breastfeeding is recommended.
- Breastfeeding is associated with a reduced risk of SIDS. If possible, mothers should exclusively breastfeed or feed with expressed human milk (i.e., not offer any formula or other non-human milk-based supplements) for six months, in alignment with AAP recommendations.





KINGS COUNTY HOSPITAL CENTER POLICY AND PROCEDURE MANUAL	HOSPITAL MANUAL (HM) Page 5 of 11	
DEPT/SERVICE: PATIENT CARE SERVICES	KEY WORDS O C SI (SIDS)	
CATEGORY: Provision of Care, Treatment and Services	KEY WORDS: Safe Sleep (SIDS	
SUBJECT: Safe Infant Sleeping Environment		

VI. Neonatal Intensive Care Unit (NICU)

- 1. Infants should be placed in the supine position for sleep as soon as medically stable and significantly before anticipated discharge.
- 2. If determined by the newborn health care provider, an infant requires alternative sleep positions or special sleeping arrangements, the provider must document in the EMR the indications and detail the alternative sleep positions or special sleeping arrangements. Caregivers will put the infant to sleep as specified in the written instructions.
- 3. Place all infants on their backs to sleep and the head of the bed flat.
- 4. Infants with upper airway compromise, life-threatening GE reflux (not mild to moderate apnea/bradycardia), respiratory distress, or a greater degree of prematurity may be placed prone or side lying until resolution of symptoms.
- 5. Preterm infants and ill newborns may benefit developmentally and physiologically from prone or side lying positioning and may be positioned in this manner when continuously monitored and observed.
- 6. Infants with Neonatal Abstinence Syndrome (NAS) with difficult to control symptoms may be placed in a prone position for brief periods of time.

NAS & Prone Positioning

Infant Irritable

Comfort Measures

- Rocking (including use of swings/Mamaroo)
 Holding (volunteers)
- Swaddling
- White noise
- Appropriate Skin-to-skin care
- Infant massage

Irritability continues > 12 hours that necessitates prone positioning at times Consult with MD/NNP to review scores and meds

Re-assess need for prone positioning and ALWAYS use comfort measures BEFORE placing an infant prone!







KINGS COUNTY HOSPITAL CENTER POLICY AND PROCEDURE MANUAL	HOSPITAL MANUAL (HM) Page 6 of 11
DEPT/SERVICE: PATIENT CARE SERVICES	
CATEGORY: Provision of Care, Treatment and Services	KEY WORDS: Safe Sleep (SIDS)
SUBJECT: Safe Infant Sleeping Environment	

VI. Neonatal Intensive Care Unit (NICU) (Cont.)

- NICU infants should be placed exclusively on their backs to sleep when stable and in the convalescent stage of their development.
- Placement of NICU infants on their backs to sleep should be done well before discharge in order to model safe-sleep practices to their families.
 - I. Begin Home Sleep Environment (if not done earlier) when-
 - a. Morphine dose 0.16mg every 3 hours
 - Average abstinence scores of < 6 over 24 hours
 - c. No scores > 10 in the last 24 hours
 - d. No prn doses needed in the previous 24 hours
 - Implement the "home sleep environment" <u>at least 1 week before discharge if not sooner.</u>
 - a. <u>KEY POINT</u>-implement when infant is ready for "home sleep" and not earlier in the hospitalization
 - b. *Swing time should be limited to awake/fussy times.
 - iii. A firm sleep surface should be used (firm mattress with a thin covering). Use of soft bedding such as pillows, quilts, blanket rolls, and stuffed animals should not be used. Positioning devices (snugglies) may be used for developmentally sensitive care of the extremely premature.
- iv. Infants should be swaddled/bundled no higher than the axillary or shoulder level. A "sleep sack" may be used. Kangaroo Care is encouraged, mother and baby will be closely supervised during Kangaroo Care.

The following recommendations for skin to skin bonding, when the mother is awake and fully alert, will decrease the risks of SUPC (see page 1 for definition.)

- Infant's face can be seen
- > Infant's head is in "sniffing" position
- > Infant's nose and mouth is not covered
- > Infant's head is turned to one side
- > Infant's neck is straight, not bent
- Infant's shoulders and chest face mother's
- Infant's legs are flexed
- Infant's back is covered with blanket
- Mother-infant dyad is monitored continuously by the staff in the delivery environment and regularly on the postpartum unit
- When mother want to sleep, infant is placed in bassinet or with another support person who is awake and alert.





KINGS COUNTY HOSPITAL CENTER POLICY AND PROCEDURE MANUAL	HOSPITAL MANUAL (HM) Page 7 of 11
DEPT/SERVICE: PATIENT CARE SERVICES	
CATEGORY: Provision of Care, Treatment and Services	KEY WORDS: Safe Sleep (SIDS)
SUBJECT: Safe Infant Sleeping Environment	

VI. Neonatal Intensive Care Unit (NICU) (Cont.)

- *If temperature instability occurs, an additional layer of clothing can be used. Swaddling the baby with an additional blanket or wearable blanket is also acceptable
- 9. Environmental temperature should be maintained at 72 to 78 degrees F.
- 10. The following guidelines should be used to transition NICU patients to the Home Sleep Environment (HSE):
 - a. Babies with a gestational age of 34 weeks and beyond AND greater than 1500 grams without respiratory distress should be placed in HSE.
 - Babies with gestational age 34 weeks and beyond with respiratory distress may be positioned prone until respiratory symptoms are resolving.

Babies with gestational age under 34 weeks should be assessed when reaching a post-conceptional age of 33 weeks and weight greater than 1500 grams: (Wellspan Health-York, 2011)

- If the baby has respiratory distress, staff may continue with prone positioning until respiratory symptoms are resolving.
- If the baby has no respiratory symptoms, then the primary nursing team should discuss the infant's neuromuscular status with Occupational Therapy. Once the baby no longer requires positioning devices, begin to follow HSE guidelines.

VIII. Safe Sleep Practices

The following instructions will be included in the safe sleep education:

- Mattresses should be firm and maintain their shape. There should be no gaps between the
 mattress and the side of the crib, bassinet, portable crib or play-yard.
- Only mattresses and tightly-fitted sheets designed for the specific type of product should be used.
- All soft objects and loose bedding should be kept out of the crib; this includes fluid protective chux's.
- Infants should be dressed appropriately for the environment, with no more than one additional layer than an adult would wear to be comfortable. Infants must be supervised to ensure they are not overheated or chilled.





KINGS COUNTY HOSPITAL CENTER POLICY AND PROCEDURE MANUAL	HOSPITAL MANUAL (HM) Page 8 of 11
DEPT/SERVICE: PATIENT CARE SERVICES	KEN WODDO O GO OL (OLDO)
CATEGORY: Provision of Care, Treatment and Services	KEY WORDS: Safe Sleep (SIDS)
SUBJECT: Safe Infant Sleeping Environment	

VIII. Safe Sleep Practices (Cont.)

- Infants should be swaddled/bundled no higher than the axillary or shoulder level. A
 "wearable blanket" may be used. If temperature instability occurs, an additional layer of
 clothing can be used. Swaddling the baby with an additional blanket or wearable blanket is
 also acceptable.
- The patient will be instructed to physically check on the infant frequently during napping or sleeping and shall remain in close proximity to the infant in order to hear and see them if they have difficulty during napping/sleeping or when they awaken.
- · Bed-Sharing is not recommended.
 - * Parents will be instructed and educated on admission as to the risks of bed sharing. If an infant is found in bed with a sleeping mother/parent, the infant should be placed in their bassinet. The mother/parent should then be re-educated on safe sleep practices as soon as practical.
- Toys and stuffed animals will be removed from the crib when the infant is sleeping.
- · Only one infant may occupy a crib at one time.
- While at home, car safety seats, strollers, swings, infant carriers, infant slings, boppy pillows,and other sitting devices should not be used for sleep/nap time.
- Neonatal rounding is to continue as per policy (See Neonatal Fall Prevention Policy). Newborn safety practices during rooming-in should be monitored regularly and documented.
- Quiet time will take place between the hours of 2-4pm. This will provide the patient with quiet time for herself and her newborn. During this time safe sleep practices should be reinforced.
- Each patient is required to view safe sleep video before discharge. Viewing of the video by the patient/family will be documented in the EMR.

8

• Environmental temperature should be maintained at 72 to 78 degrees F.







KINGS COUNTY HOSPITAL CENTER	HOSPITAL MANUAL (HM)
POLICY AND PROCEDURE MANUAL	Page 9 of 11
DEPT/SERVICE: PATIENT CARE SERVICES	VEY MORDO: Oafa Olaan (OIDO)
CATEGORY: Provision of Care, Treatment and	KEY WORDS: Safe Sleep (SIDS)
Services	
SUBJECT: Safe Infant Sleeping Environment	

IX. Pediatric OPD

If temperature instability occurs, an additional layer of clothing can be used. Swaddling the baby with an additional blanket or wearable blanket is acceptable.

Parents are educated on safe sleep practices during the well-baby follow-up by the provider.
Education is provided to the parents on all pediatric patients up to 6 months of age.
Education on safe sleep is documented by the provider in the EMR.
Literature is available for the parent/parents in the pediatric clinic and is provided by the pediatric nurse.

X. Home Sleep Environment (HSE) Guidelines

The following information for the mother/ family will be included in the education for safe sleep on discharge:

- 1. All healthy infants should be placed on their backs to sleep.
- All infants should be placed in a separate but proximate sleeping environment (crib, infant bassinet, play-yard, portable crib, or portable play-yard).
- All infants should be placed on a firm sleep mattress. Remove all soft-loose bedding, quilts, comforters, bumper pads, pillows, stuffed animals and soft toys from the sleeping area.
- Never place a sleeping infant on a couch, sofa, recliner, cushioned chair, waterbed, beanbag, soft mattress, air mattress, pillow, synthetic/natural animal skin, or memory foam mattress.







KINGS COUNTY HOSPITAL CENTER POLICY AND PROCEDURE MANUAL	HOSPITAL MANUAL (HM) Page 10 of 11
DEPT/SERVICE: PATIENT CARE SERVICES	KEN WORDS OF SURVISION
CATEGORY: Provision of Care, Treatment and Services	KEY WORDS: Safe Sleep (SIDS)
SUBJECT: Safe Infant Sleeping Environment	

X. Home Sleep Environment (HSE) Guidelines (cont.)

- 1. Avoid bed sharing with the infant.
 - * Adult beds do not meet federal standards for infants. Infants have suffocated by becoming trapped or wedged between the bed and the wall/bed frame, injured by rolling off the bed, and infants have suffocated in bedding.
 - * Infants have died from suffocation due to adults rolling over on them.
 - * Sleeping with an infant when fatigued, obese, a smoker, or impaired by alcohol or drugs (legal or illegal) is extremely dangerous and may lead to the death of an infant.
- If a blanket must be used, the preferred method is to swaddle/bundle the infant no higher than the axillary or shoulder level.
 - Swaddling should be discontinued when the infant shows signs of rolling over.
- 3. The use of a "wearable blanket" may be used in place of a blanket.
- 4. Avoid the use of commercial devices marketed to reduce the risk of SIDS.
- Avoid overheating. Do not over swaddle/bundle, overdress the infant, or over heat the infant's sleeping environment.
- Consider the use of a pacifier (after breastfeeding has been well established) at sleep times during the first year of life. Do not force an infant to take a pacifier if he/she refuses.
- 7. Avoid maternal and environmental smoking.
- 8. Breastfeeding is beneficial for infants.
- 9. Home monitors are not a strategy to reduce the risk of SIDS.
- 10. Encourage tummy time when the infant is awake to decrease positional plagiocephaly.
- 11. All mothers should be shown the safe sleep DVD before discharge, and review the appropriate home sleep environment.







KINGS COUNTY HOSPITAL CENTER POLICY AND PROCEDURE MANUAL	HOSPITAL MANUAL (HM) Page 11 of 11		
DEPT/SERVICE: PATIENT CARE SERVICES			
CATEGORY: Provision of Care, Treatment and Services	KEY WORDS: Safe Sleep (SIDS		
SUBJECT: Safe Infant Sleeping Environment			

References:

American Academy of Pediatrics, 2017. New Safe Sleep Recommendations to Protect Against SIDS, Sleep Related Infant Death,

https://www.aap.org/en-us/about-the-aap/aap-press-room/pages/american-academy-of-pediatrics-announces-new-safe-sleep-recommendations-to-protectagainst-sids.aspx

American Academy of Pediatrics, 2016. American Academy of Pediatrics Policy Statement SIDS and other Sleep-Related Infant Deaths: Updated 2016 Recommendations for a Safe Infant Sleeping Environment, Task Force on Sudden Death Syndrome. *Pediatrics*, 138(5), 2016-2940.

American Academy of Pediatrics, Task Force on Sudden Infant Death Syndrome. (2011). SIDS and Other Sleep-Related Infant Deaths: Expansion of Recommendations for a Safe Infant Sleeping Environment. *Pediatrics*, 128(5), 1030-1039. Centers for Disease Control and Prevention, 2017. Sudden Unexpected Infant Death and Sudden Infant Death Syndrome, https://www.cdc.gov/sids/parents-care-givers.html

Cribs for Kids, 2017. A National Infant Safe Sleep Initiative, http://www.cribsfork-ids.org/?page_id=530

New York State Department of Health, 2016. Safe Sleep for Baby, https://www.health.ny.gov/publications/0672/

Wellspan Health-York Hospital, 2011. Infant Positoning/Safe Sleep Practive Policy, retrieved on 5/201 from http://cribsforkids.org/wp-content/uploads/2011/10/5-hospital-policy-for-infant-sleep-safety.pdf

❖ SIGNATURE PAGE: See Procedure Manual Review Certification







NICU Policies Support/Facilitate Safe Sleep Practices Olean General Hospital – Safe Sleep Practice/Infant Positioning Policy

Olean General Hospital Police		cy and Proce	dure Manual	
TITLE: Safe Sleep Pract	tice/ Infant Positioning		POLICY #:	
Department or Hospital-Wide Section Name:	Nursing Division-OB/Pediatrics	Revision Date:		Revision #:
Committee approvals - s	ee meta data information	Original Effec	ctive Date:	

1) STATEMENT OF POLICY:

SIDS (Sudden Infant Death Syndrome) is considered to be the sudden death of an infant younger than one year of age that remains unexplained after a complete investigation. There has been a significant decrease in the number of infants who have died from SIDS due to healthcare providers and public health campaigns educating parents and caregivers of the risk factors related to SIDS. Healthcare professionals have a vital role in educating parents and families regarding the "Back to Sleep" campaign. The "Back to Sleep" campaign was started in 1994. In 1992 the SIDS rate was 1.2 deaths per 1000 live births. In 2001, the SIDS rate was 0.56 deaths per 1000 live births, which was a decrease of 53% over a ten-year period. The decreasing SIDS rate is occurring due to a reduction in prone positioning. In 1992, prone positioning was seen in 70%, compared to 13% in 2006. As important role models, healthcare professionals are critical in communicating SIDS risk reduction strategies to parents and families, and by practicing safe sleep practices while infants are still in the hospital. There are factors that have been identified that place an infant at an increased risk of SIDS. They include: stomach sleeping, sleep surfaces that are soft (loose, fluffy bedding), overheating during sleep, maternal smoking (during pregnancy or in the infant's environment), and bed sharing.

- Establish guidelines and parameters for infant positioning.
- b. Establish appropriate and consistent parental education on safe sleep positions and environment.
- Establish consistent safe sleep practices by healthcare professionals for infants prior to discharge.
- 2) EQUIPMENT: Bassinettes, Open Cribs, Isolettes, Infant Warmers
- DESIGNATED PERSONNEL: OB Nurses, Pediatric Nurses, Pediatricians

4) PROCEDURE:

PURPOSE:

- a) Infants in the Newborn Nursery:
 - Place all infants on their backs to sleep and the head of the bed flat.
 *Infants with a medical contraindication to supine sleep position (i.e. congenital malformations, upper airway compromise, and severe symptomatic gastroesophageal reflux) should have a physician's order along with an explanation documented.
 - A firm sleep surface should be used (firm mattress with a thin covering). Use of soft bedding such as pillows, quilts, blanket rolls, and stuffed animals should not be used.
 - If an infant is found in bed with a sleeping mother/parent, the infant should be placed in their bassinet and can be returned to the newborn nursery at the discretion of the nurse. The mother/parent should then be reeducated on safe sleep practices as soon as practical.
 - 4. Infants should be swaddled/bundled no higher than the axillary or shoulder level. A "sleep sack" may be used. Sleep sacks may be used on infants < 38 pounds and I year of age.</p>
 *If temperature instability occurs, infants may have an additional blanket used by tucking the blanket around the mattress and covering the infant no higher than the axillary or shoulder level.
 - 5. The infant's feet should touch the bottom of the bed so he/she cannot wiggle down below the blanket.
 - 6. Environmental temperature should be maintained at 72 to 78 degrees F.

Infants in the Neonatal Intensive Care Nursery (NICU):

- Place all infants on their backs to sleep and the head of the bed flat.
 - * Infants with upper airway compromise, life-threatening GE reflux (not mild to moderate apnea/bradycardia), respiratory distress, or a greater degree of prematurity may be placed prone or side lying until resolution of symptoms.
 - Preterm infants and ill newborns may benefit developmentally and physiologically from prone or side lying positioning and may be positioned in this manner when continuously monitored and observed.
 - Infants with Neonatal Abstinence Syndrome (NAS) with difficult to control symptoms may be
 placed in a prone position for brief periods of time
 - NICU infants should be placed exclusively on their backs to sleep when stable and in the convalescent stage of their development. (see number 6 for guidelines)





NICU Policies Support/Facilitate Safe Sleep Practices Olean General Hospital – Safe Sleep Practice/Infant Positioning Policy

- * Placement of NICU infants on their backs to sleep should be done well before discharge in order to model safe-sleep practices to their families.
- A firm sleep surface should be used (firm mattress with a thin covering). Use of soft bedding such as pillows, quilts, blanket rolls; and stuffed animals should not be used.
- Infants should be swaddled/bundled no higher than the axillary or shoulder level. A "sleep sack" may be used.

If temperature instability occurs, infants may have an additional blanket used by tucking the blanket around the mattress and covering the infant no higher than the axillary or shoulder level.

- 4. The infant's feet should touch the bottom of the bed so he/she cannot wiggle down below the blanket.
- 5. Environmental temperature should be maintained at 72 to 78 degrees F.
- The following guidelines should be used to transition NICU patients to the Home Sleep Environment (HSE):
 - Babies with a gestational age of 34 weeks and beyond AND greater than 1500 grams without respiratory distress should be placed in HSE.
 - Babies with gestational age 34 weeks and beyond with respiratory distress may be positioned prone until respiratory symptoms are resolving.
 - c. Babies with gestational age under 34 weeks should be assessed when reaching a post-conception age of 33 weeks and weight greater than 1500 grams:
 - If the baby has respiratory distress, staff may continue with prone positioning until respiratory symptoms are resolving.
- Once it is determined that an infant is ready for home sleep environment, the following actions should be completed:
 - Have parents watch the safe sleep DVD and then provide modeling and review of the appropriate home sleep environment.

c) Infants in the Pediatric Unit: (Infants less than 1 year of age)

- 1. Follow the guidelines for the Newborn Nursery.
- If a blanket is needed for the infant, the infant's feet should touch the bottom of the bed so he/she cannot wiggle down below the blanket. If no blanket is needed, the infant may be positioned in the bed appropriately.
- If an infant is found in bed with a sleeping mother/parent, the infant should be placed in their bassinet or crib. The mother/parent should then be re-educated on safe sleep practices as soon as practical.

d) DOCUMENTATION:

- A. Document the infant's position on the Newborn Nursery, NICU, or Pediatric EMR.
- B. Family/Parental teaching: All parents and caregivers will be educated on SIDS and safe sleep environments and positioning.
 - All healthy infants should be placed on their backs to sleep.
 - All infants should be placed in a separate but proximate sleeping environment (crib, infant bassinette, or Pac 'N' Play).
 - All infants should be placed on a firm sleep surface. Remove all soft-loose bedding, quilts, comforters, bumper pads, pillows, stuffed animals and soft toys from the sleeping area.
 - Never place a sleeping infant on a couch, sofa, recliner, cushioned chair, waterbed, beanbag, soft
 mattress, air mattress, pillow, synthetic/natural animal skin, or memory foam mattress.
 - Avoid bed sharing with the infant.

Risk of bed sharing:

- * Adult beds do not meet federal standards for infants. Infants have suffocated by becoming trapped or wedged between the bed and the wall/bed frame, injured by rolling off the bed, and infants have suffocated in bedding.
- * Infants have died from suffocation due to adults rolling over on them.
- Sleeping with an infant when fatigued, obese, a smoker, or impaired by alcohol or drugs (legal or illegal) is extremely dangerous and may lead to the death of an infant.
- If a blanket must be used, the preferred method is to swaddle/bundle the infant no higher than the axillary or shoulder level or use an appropriate size blanket that can be tucked in mound the crib mattress and position the infant's feet at the bottom of the bed.
- 7. The use of a "sleep sack" may be used in place of a blanket.
- Avoid the use of commercial devices marketed to reduce the risk of SIDS.
- Avoid overheating. Do not over swaddle/bundle, overdress the infant, or over heat the infant's sleeping environment.
- 10. Consider the use of a pacifier (after breastfeeding has been well established) at sleep times during the





NICU Policies Support/Facilitate Safe Sleep Practices Olean General Hospital - Safe Sleep Practice/Infant Positioning Policy

first year of life. Do not force an infant to take a pacifier if he/she refuses.

- 11. Avoid maternal and environmental smoking.
- 12. Breastfeeding is beneficial for infants.
- 13. Home monitors are not a strategy to reduce the risk of SIDS.
- 14. Encourage tummy time when the infant is awake to decrease positional plagiocephaly.
- C. Document all parental teaching (include if the contract was signed and whether the Safe Sleep DVD was viewed) related to sleep safe practices in the mothers EMR.

NAS (Newborn Abstinence Syndrome) & Prone Positioning

Infant Irritable

Comfort Measures

- Rocking
- · Holding (volunteers)
- Swaddling
- · Etc.

IF irritability continues despite efforts to calm

- · May position infant prone
- · Re-assess symptoms of withdrawal when infant wakens
- · Consult with Pediatrician

Irritability continues> 12 hours that necessitates prone positioning at times

· Consult with Pediatrician

Re-assess need for prone positioning and ALWAYS use comfort measures BEFORE placing an infant prone!

Getting ready for home--

- · Discontinue prone positioning if used.
- · Discuss with primary nursing team, Pediatrician

Begin Home Sleep Environment (if not done earlier) when-

- · Average abstinence scores of< 6 over 24 hours
- . No scores> 10 in the last 24 hours

When implementing the "home sleep environment" prior to discharge:

- . KEY POINT -implement when infant is ready for "home sleep" and not earlier in the hospitalization.
- · Review information and safe sleep DVD with parents if not already completed

Family Education

- Need extra education when prone
- DO NOT say. "I couldn't get him to sleep so I put him on his belly", or "She was very fussy last night and slept better being on her belly", or "belly sleeping is okay here in the NICU because our babies are monitored- don't do this at home"
- DO say, "To help her calm I put her on her belly for a brief time. This position is sometimes needed to help with withdrawal symptoms".
- · Be consistent with messages


GOOD SAMARITAN HOSPITAL MEDICAL CENTER (NICU)

The biggest change within the organization is the increase in awareness amongst the staff on the NICU/MBU about safe sleep practices; the staff now has additional knowledge to aid in safe sleep education and how they can help to continue to make the NYSPQC Safe Sleep Project successful.

To read more about Good Samaritan Hospital Medical Center (NICU), see **Section 10.**







Driver: Spread bright spots

Cribs for Kids National Safe Sleep Certification NYS Hospitals

Cribs for Kids® National Safe Sleep Hospital Certification Program

As of June 2019, 28 New York State birthing hospitals have achieved the initiative's Safe Sleep Certification! The list of certified NYS hospitals at each level (Gold, Silver, or Bronze) is shown below. In 2016, only five hospitals in NYS had the certification. This rapid growth demonstrates an impressive commitment to infant safe sleep among birthing hospitals across the state.

About: The National Safe Sleep Hospital Certification Program was created by Cribs for Kids and is endorsed by leading health and safety organizations. Its goal is to award recognition to hospitals that demonstrate a commitment to community leadership for best practices and education in infant sleep safety. By becoming certified, a hospital is demonstrating that it is committed to the mission of making babies as safe as possible in their sleep environments and eliminating as many sleep related deaths as possible.

Level Hospital Name	City
GOLD Albany Medical Center Hospital	Albany
GOLD Faxton St. Luke's Healthcare	New Hartford
GOLD HealthAlliance - Westchester Medical Center Health Network	Kingston
GOLD Highland Hospital	Rochester
GOLD Newark Wayne Community Hospital	Newark
GOLD NYC Health & Hospitals - Queens	Jamaica
GOLD NYC Health + Hospitals/ Coney Island Hospital	Brooklyn
GOLD NYC Health + Hospitals/ Metropolitan Hospital	New York City
GOLD NYC Health + Hospitals/ North Central Bronx	Bronx
GOLD NYC Health + Hospitals/Elmhurst	Elmhurst
GOLD Olean General Hospital	Olean
GOLD Rochester General Hospital	Rochester
GOLD Unity Hospital	Rochester
GOLD UPMC Chautauqua WCA	Jamestown
GOLD Upstate University Hospital	Syracuse
GOLD UR Medicine Golisano Children's Hospital	Rochester
SILVER Saint Joseph's Health	Syracuse
SILVER St. Mary's Healthcare	Amsterdam
SILVER Stony Brooks Children's Hospital	Stony Brook
SILVER United Memorial Medical Center	Batavia





Updated June 2019

Driver: Spread bright spots

Cribs for Kids National Safe Sleep Certification NYS Hospitals

SILVER University of Vermont Health Network Champlain Valley Physician Hospital

Plattsburgh

BRONZE Bellevue Hospital Center New York City

BRONZE Flushing Hospital Medical Center Flushing

BRONZE New York Presbyterian Hudson Valley Hospital Cortlandt Manor

BRONZE NYC Health + Hospitals/ Woodhull Medical Health Brooklyn

BRONZE NYC Health + Hospitals-Kings County Hospital Brooklyn

BRONZE NYC Health + Hospitals-Lincoln Hospital Bronx

BRONZE NYC Health +Hospital/ Harlem New York City

Updated June 2019





Driver: Spread bright spots

Cribs for Kids National Safe Sleep Certification NYS Hospitals

Level	Hospital Name	City
GOLD	Albany Medical Center Hospital	Albany
GOLD	Faxton St. Luke's Healthcare	New Hartford
GOLD	Health Alliance - Westchester Medical Center Health Network	Kingston
GOLD	Highland Hospital	Rochester
GOLD	Newark Wayne Community Hospital	Newark
GOLD	NYC Health & Hospitals - Queens	Jamaica
GOLD	NYC Health + Hospitals/ Coney Island Hospital	Brooklyn
GOLD	NYC Health + Hospitals/ Metropolitan Hospital	New York City
GOLD	NYC Health + Hospitals/ North Central Bronx	Bronx
GOLD	NYC Health + Hospitals/Elmhurst	Elmhurst
GOLD	Olean General Hospital	Olean
GOLD	Rochester General Hospital	Rochester
GOLD	Unity Hospital	Rochester
GOLD	UPMC Chautauqua WCA	Jamestown
GOLD	Upstate University Hospital	Syracuse
GOLD	UR Medicine Golisano Children's Hospital	Rochester
SILVER	Saint Joseph's Health	Syracuse
SILVER	St. Mary's Healthcare	Amsterdam
SILVER	Stony Brooks Children's Hospital	Stony Brook
SILVER	United Memorial Medical Center	Batavia
SILVER	University of Vermont Health Network Champlain Valley Physician Hospital	Plattsburgh
BRONZE	Bellevue Hospital Center	NYC
BRONZE	Flushing Hospital Medical Center	Flushing
BRONZE	New York Presbyterian Hudson Valley Hospital	Cortlandt Manor
BRONZE	NYC Health + Hospitals/ Woodhull Medical Health	Brooklyn
BRONZE	NYC Health + Hospitals-Kings County Hospital	Brooklyn
BRONZE	NYC Health + Hospitals-Lincoln Hospital	Bronx
	NYC Health +Hospital/ Harlem	New York City





Infant Safe Sleep in the Community







Contents Click on titles/page numbers to go to directly to each section

a. Community Resources	
i. Cribs for Kids® National Safe Sleep Initiative	433
ii. New York State's Family Support Programs	433
b. Driver Diagrams and Change Tools	
i. IM CollN and NAPPSS IIN Driver Diagram: Year 1 Post Discharge	434
ii. NYS Safe Sleep IM CollN Change Package	443
c. Educational Presentations	
 i. Campbell D. Safe Sleep After Discharge Home – Life According to Baby: Challenges & Opportunities. NYSPQC Safe Sleep Project Learning Session. June 2017. Intended audience: Public health and health care professionals. 	448
ii. Goodstein, M. Infant Sleep Safety: Beyond the Low-Hanging Fruit. NYS Safe Sleep IM CoIIN Coaching Call. May 2019. Intended audience: community-based organizations.	454
d. From the Hospitals and CBOs	462
e. Safe Sleep and Breastfeeding	
ii. First Candle – Child Caregiver Breastfeeding Checklist	464
iii. First Candle – Child Caregiver Safe Sleep Checklist	465
f. Tools	
i. First Candle – Child Caregiver Breastfeeding Checklist	466
ii. First Candle – Child Caregiver Safe Sleep Checklist	467
iii. First Candle – Safe Sleep Guidelines Infographic	468
iv. First Candle – Sample Child Care Facility Policy	469
v. Missouri – Sample Infant Safe Sleep Policy for Child Care Facilities	470
vi. Mothers & Babies Perinatal Network Cribs for Kids® Program – Registration Form	472
viii. Reach CNY, Inc. – Cribs for Kids® Referral Form	477
ix. Southern Tier Health Care System, Inc. – Promoting Safe Sleep: Roles for Community-based Organizations	478
x. Southern Tier Health Care System, Inc. – Training Visuals	481
g. Tobacco Cessation	
i. Caregiver Educational Messages	482
ii. Tobacco Cessation Related Links	483
iii NVSDOH Smoking Cossation and Prognancy Campaign	484





Community Resources Cribs for Kids® National Infant Safe Sleep Initiative

Since 1998, Cribs for Kids® has been providing safe-sleep education and providing a safe, portable crib to families who cannot otherwise afford a safe place for their babies to sleep. If you are interested in becoming a Cribs for Kids® partner, or finding a partner near you, visit https://cribsforkids.org/our-partners/.

New York State's Family Support Programs for Pregnant and Parenting Families

New York State has family support programs for pregnant and parenting families. The programs are available throughout New York State and are provided at no cost to the families. These programs have been proven to improve outcomes for mothers, babies and families. Families can get a family support provider who comes to their home to give support and guidance on their journey through parenting.

To learn more, or to find a family support provider in your area, visit: https://www.health.ny.gov/community/pregnancy/home_visiting_programs/.





Year 1 Post Discharge







IM CollN and NAPPSS IIN Driver Diagram: Year 1 Post Discharge

Common SMART Aim: By 2020, the IM CollN Team will decrease SUID rates by ≥10% across four states by increasing adoption of the ABCs of safe sleep (alone, on back, in crib). States reporting racial disparities among sleep-related deaths at baseline will reduce disparities by ≥5%.

Primary Driver 1: Active endorsement of American Academy of Pediatrics (AAP) guidelines for infant safe sleep, including promoting breastfeeding in a safe sleep

environment			
Secondary Drivers	Strategies & Change Ideas		
SD1: Knowledgeable and activated healthcare professionals	 Provide training to ancillary staff on safe sleep practices and breastfeeding assessment and management Train and support healthcare professionals in using engagement techniques (e.g., motivational interviewing, teach back) Train all staff and ensure competencies in infant sleep safety/SIDS risk reduction and management of breastfeeding using program developed by the National Institute of Child Health and Human Development 		
SD2. Safe sleep modeling including evidence based infant practices	 Illustrate safe infant sleep and breastfeeding with appropriate images and educational materials in the office 		

Primary Driver 2: Infant caregivers have the knowledge, skills and self-efficacy to practice safe sleep for every sleep		
Secondary Driver	Strategies & Change Ideas	
SD 1. Individualized education and assessment of belief,	 Deliver key messages on safe sleep and breastfeeding at key times—standardized messages for every appointment. Key messages can include: Back to sleep every sleep Use of firm sleep mattress Benefits and management of breastfeeding 	





Year 1 Post Discharge







Drimany Drive	or 2. Infant caragi	forc have the knowle	dan skills and salf offi	icacy to practice safe slee	n for overer close

Secondary Driver	Strategies & Change Ideas
knowledge and intent, sharing evidence behind best practices	Rooming sharing but no bed sharing Skin to skin Soft objects away from sleep area Pacifier at nap and bedtime after breastfeeding is firmly established Avoid smoke exposure Avoid alcohol & illicit drugs Importance of receiving regular prenatal care Importance of immunizations Create a plan for sleeping and feeding the infant using Georgetown Universities Module 7 Plan
SD2. Reduction of barriers for supporting caregivers to keep infants' safe within the context of day-to-day needs	Promote access to supports that encourage shared conversations with mothers, fathers and other infant caregivers to identify their concerns and resistance to safe sleep and breastfeeding behaviors, and work together to seek solutions to these challenges Identify families who are unable to provide a safe sleep environment for their infant and refer them to a program that can provide safe sleep materials and education Refer eligible patients for WIC and other community-based support systems Create systematic referral patterns to identified community based support partners
SD3. Reinforcement of safe sleep and breastfeeding messaging	 Provide access to training and supports to help mothers, fathers, and other family caregivers learn how best to comfort and settle their infants in ways that are consistent with safe sleep and supportive of breastfeeding Create and distribute safe sleep and breastfeeding bassinet cards, door hangers, and bibs as visual reminders for families at home Provide consistent, accurate, and culturally sensitive information about smoking cessation and refer for additional support such as drug and/or alcohol treatment programs as needed Advocate breastfeeding as an integral part of safe sleep Ensure that mothers who choose to breastfeed know the options for successfully maintaining breastfeeding that are consistent with safe sleep practices Include culturally sensitive safe sleep strategies in the agenda of breastfeeding and discharge educational classes for parents Support national leaders who are exploring ways in partnership with the Joint Commission to increase and standardize the delivery of safe infant sleep and breastfeeding education to new parents before they leave the hospital with their newborns Confirm that all distributed materials are consistent with safe sleep messages, free of formula marketing





Year 1 Post Discharge







Primary Driver 2: Infant caregive	rs have the knowledge, skills and self-efficacy t	to practice safe sleep for every sleep

	secondary Driver
SD4. De	evelopment and
implem	entation of culturally
congrue	ent education materials,
social n	narketing messages and
commu	nication strategies on
safe sle	ep in partnership with
caregiv	ers

- Strategies & Change Ideas

 Use media messages and training materials with a focused on a multigenerational approach: grandmothers (North Carolina Healthy Start Foundation, Safe to Sleep Campaign materials, Cribs for Kids Safe Sleep Education for Your Grandbaby)
- Use existing educational materials such as those from NICHD and from Georgetown University Building on Campaigns with Conversations learning modules to help families develop a plan for sleep and feeding
- . Use National Center for Cultural Competence Engaging Ethnic Media to Inform Communities about Safe Infant Sleep
- Partner with the state's Office of Health Equity/ Office of Minority Health to ensure that disparity reduction is included in the framing of the work and alliances with key community groups are forged
- Use social media outlets such as Text4Baby and TodaysBaby
- Provide mothers and caregivers with social media app to use for continued text messaging after discharge (modeled after research by Eve Colson et al)

SD5. Targeted outreach and strategies for historically underserved and/or high-risk populations

- Partner with the state's Office of Health Equity/ Office of Minority Health to ensure that disparity reduction is included in the work and that alliances with key community groups are forged
- · Use existing harm reductions messages to avoid alienating vulnerable populations (Alaska Brochure, Alaska Poster)
- Use existing educational materials for American Indian and Alaska Native families i.e., The Coming of the Blessing and Healthy Native Babies Project Facilitator's Packet

Primary Driver 3: Activated community champions

Secondary Drivers	Strategies & Change Ideas
SD1. Safe sleep and breastfeeding behavior is understood and championed by trusted individuals and	 Engage respected sources of information and opinions about child care and health in system-wide efforts to promote safe sleep and breastfeeding Partner with faith communities, tribal elders, community elders, African American sororities/fraternities (Arkansas' Sisters United) as a way to engage respected and influential community members Partner with AARP to reach grandparents with safe sleep and breastfeeding messages







Year 1 Post Discharge







Secondary Drivers	Strategies & Change Ideas
groups who are influential in the lives of mothers, fathers, grandparents, and other infant caregivers	
SD2. Reinforced safe sleep and breastfeeding messaging in community settings	 Work with retailers such as grocery and baby stores to promote safe sleep and breastfeeding messages in baby aisles Model and promote Safe Sleep Image Guidelines and eliminate the use of baby bottle images in messaging
SD3. Utilize local data to identify bright spots	 Use analytic techniques such as GIS mapping and perinatal periods of risk (PPOR) to identify bright spots or areas of positive deviance Use SUID case registry to find teams with success stories Build on bright spots, positive deviance theory and approaches





Year 1 Post Discharge







CHANGE PACKAGE

Primary Driver 1: Active endorsement of American Academy of Pediatrics (AAP) guidelines for infant safe sleep, including promoting breastfeeding in a safe sleep environment Secondary Driver 1: Knowledgeable and activated healthcare professionals Strategies & Key Change Ideas References/Resources Evidence Category · Provide training to ancillary staff on safe sleep practices and breastfeeding assessment and Train and support healthcare professionals in using engagement techniques (e.g., motivational interviewing, teach back) Train all staff and ensure competencies in infant sleep safety/SIDS risk reduction and management of breastfeeding using program developed by the National Institute of Child Health and Human Development Secondary Driver 2: Safe sleep modeling including evidence based infant practices References/Resources Evidence Strategies & Key Change Ideas Category . Illustrate safe infant sleep and breastfeeding with appropriate images and educational Primary Driver 2: Infant caregivers have the knowledge, skills and self-efficacy to practice safe sleep for every sleep Secondary Driver 1: Individualized education and assessment of belief, knowledge and intent, sharing evidence behind best practices Strategies & Key Change Ideas References/Resources Evidence Category Deliver key messages on safe sleep and breastfeeding at key times--standardized messages for Presentation of book "sleep baby safe and snug" from every appointment. Key messages can include: Back to sleep every sleep Use of firm sleep mattress Benefits and management of breastfeeding Rooming sharing but no bed sharing







Year 1 Post Discharge







Skin to skin Soft objects away from sleep area Pacifier at nap and bedtime after breastfeeding is firmly established Avoid smoke exposure Avoid alcohol & illicit drugs Importance of receiving regular prenatal care Importance of immunizations Create a plan for sleeping and feeding the infant using Georgetown Universities Module 7 Plan		
Secondary Driver 2: Reduction of barriers for supporting caregivers to keep infants' safe within	the context of day-to-day needs	
Strategies & Key Change Ideas	References/Resources	Evidence Category
 Promote access to supports that encourage shared conversations with mothers, fathers and other infant caregivers to identify their concerns and resistance to safe sleep and breastfeeding behaviors, and work together to seek solutions to these challenges Identify families who are unable to provide a safe sleep environment for their infant and refer them to a program that can provide safe sleep materials and education Refer eligible patients for WIC and other community-based support systems Create systematic referral patterns to identified community based support partners 		
Secondary Driver 3: Reinforcement of safe sleep and breastfeeding messaging		
Strategies & Key Change Ideas	References/Resources	Evidence Category
 Provide access to training and supports to help mothers, fathers, and other family caregivers learn how best to comfort and settle their infants in ways that are consistent with safe sleep and supportive of breastfeeding Create and distribute safe sleep and breastfeeding bassinet cards, door hangers, and bibs as visual reminders for families at home Provide consistent, accurate, and culturally sensitive information about smoking cessation and refer for additional support such as drug and/or alcohol treatment programs as needed Advocate breastfeeding as an integral part of safe sleep Ensure that mothers who choose to breastfeed know the options for successfully maintaining breastfeeding that are consistent with safe sleep practices Include culturally sensitive safe sleep strategies in the agenda of breastfeeding and discharge educational classes for parents 		







Year 1 Post Discharge







Year 1 Post Discharge









National Action Partnership to Promote Safe Sleep

IM CollN 2.0 Safe Sleep CHANGE PACKAGE

condary Driver 1: Knowledgeable and activated healthcare professionals	
trategies & Key Change Ideas	References/Resources
 Provide training to ancillary staff on safe sleep practices and breastfeeding assessment and management Train and support healthcare professionals in using engagement techniques (e.g., motivational interviewing, teach back) Train all staff and ensure competencies in infant sleep safety/SIDS risk reduction and management of breastfeeding using program developed by the National Institute of Child Health and Human Development 	National Institute for Child Health and Human Development – SIDS Risk Reduction Teachback Training Motivational Interviewing Training Stages of Change & Motivational Interviewing 2016 AAP Guidelines Patient Education: Breastfeeding Guide (Beyond the Basics) ACOG CO 658 Optimizing Support for Breastfeeding as Part of Obstetric Practice Alaska Department of Health Breastfeeding Resources Does Breastfeeding Reduce the Risk of SIDS?
econdary Driver 2: Safe sleep modeling including evidence based infant practices	
Strategies & Key Change Ideas	References/Resources
 Illustrate safe infant sleep and breastfeeding with appropriate images and educational materials in the office 	Safe Sleep and Breastfeeding Image Gallery









National Action Partnership to Promote Safe Sleep

NYSDOH's Infant Safe Sleep Materials Order Form

Cribs for Kids educational materials

WIC Fathers Supporting Breastfeeding

Primary Driver 2: Infant caregivers have the knowledge, skills and self-efficacy to practice safe sleep for every sleep

Secondary Driver 1: Individualized education and assessment of belief, knowledge and intent, sharing evidence behind best practices

Strategies & Key Change Ideas

· Deliver key messages on safe sleep and breastfeeding at key times--standardized messages for every appointment. Key messages can include:

Back to sleep for every sleep

Use of firm sleep mattress Benefits and management of breastfeeding

Rooming sharing but no bed sharing

Soft objects away from sleep area

Pacifier at nap and bedtime after breastfeeding is firmly established

Avoid smoke exposure

Avoid alcohol & illicit drugs

Importance of receiving regular prenatal care

Importance of immunizations

Create a plan for sleeping and feeding the infant using Georgetown Universities Module 7 Plan

References/Resources 2016 AAP Guidelines

Charlies Kids board book "Sleep baby safe and snug"

DeThrives - Safe Sleeping Environment Flipbook

Randomized Trial of a Children's Book Versus Brochures for Safe Sleep

Knowledge and Adherence in a High-Risk Population

Baltimore B'More Babies Safe Sleep Campaign Video

Cribs for Kids educational materials

Georgetown University's Building on Campaigns with Conversations learning

Safe Infant Sleep Interventions: What is the Evidence for Successful Behavior

Change?











rategies & Key Change Ideas	References/Resources
 Promote access to supports that encourage shared conversations with mothers, fathers and other infant caregivers to identify their concerns and resistance to safe sleep and breastfeeding behaviors, and work together to seek solutions to these challenges Identify families who are unable to provide a safe sleep environment for their infant and refer them to a program that can provide safe sleep materials and education Refer eligible patients for WIC and other community-based support systems Create systematic referral patterns to identified community based support partners 	Georgetown University's Building on Campaigns with Conversations learning modules Cribs for Kids New York State WIC Program Improving Safe Sleep Conversations: Strategies for Helping Families Adopt Safe Sleep Habits - Recorded Webinar
condary Driver 3: Reinforcement of safe sleep and breastfeeding messaging rategies & Key Change Ideas	References/Resources
	1 1 1 1 1 1 1 1 1 1 1 1 1 1 1 1 1 1 1
 Provide access to training and supports to help mothers, fathers, and other family caregivers learn how best to comfort and settle their infants in ways that are consistent with safe sleep and supportive of breastfeeding Create and distribute safe sleep and breastfeeding bassinet cards, door hangers, and bibs as visual reminders for families at home Provide consistent, accurate, and culturally sensitive information about smoking cessation and refer for additional support such as drug and/or alcohol treatment programs as needed Advocate breastfeeding as an integral part of safe sleep 	Baltimore B'more Babies Safe Sleep Campaign Videos Baltimore B'more for Healthy Babies – <u>Safe Sleep PSA for Fathers</u> NYSDOH's <u>Infant Safe Sleep Materials Order Form</u> New York State Smoker's Quitline Safe Sleep and Breastfeeding Image Gallery









National Action Partnership to Promote Safe Sleep

- Support national leaders who are exploring ways in partnership with the Joint Commission to increase and standardize the delivery of safe infant sleep and breastfeeding education to new parents before they leave the hospital with their newborns
- Confirm that all distributed materials are consistent with safe sleep messages, free of formula
 materials.

Secondary Driver 4: Development and implementation of culturally congruent education materials, social marketing messages and communication strategies on safe sleep and breastfeeding partnership with caregivers

Strategies & Key Change Ideas

- Use media messages and training materials with a focused on a multigenerational approach: grandmothers (Safe to Sleep Campaign materials, Cribs for Kids Safe Sleep Education for Your Grandbaby)
- Use existing educational materials such as those from NICHD, North Carolina Healthy Start
 Foundation and Georgetown University, Building on Campaigns with Conversations learning
 modules to help families develop a plan for sleep and feeding
- Use National Center for Cultural Competence Engaging Ethnic Media to Inform Communities about Safe Infant Sleep
- Partner with the state's Office of Minority Health and Health Disparities Prevention to ensure that disparity reduction is included in the framing of the work and alliances with key community groups are forged
- Use social media outlets

References/Resources

Engaging Ethnic Media to Inform Communities about Safe Sleep Toolkit

Safe Infant App (e.g., Eve-Colson et al) Safe Sleep Sweep App

Today's Baby App

Baltimore B'more for Healthy Babies - Safe Sleep PSA for Fathers

WIC Fathers Supporting Breastfeeding

North Carolina Healthy Start Foundation

NICHD | Safe Sleep Campaign

Cribs for Kids | Safe Sleep Education for Grandbaby

WIC Grandparents Play an Important Role Brochure

NICHD SIDS Risk Reduction Program and Georgetown University's <u>Building on Campaigns</u> with Conversations learning modules

Charlies Kids board book "Sleep baby safe and snug"

NYS Office of Minority Health and Health Disparities Prevention (OMH-HDP)

Additional Resources:

Los Angeles | Safe Sleep for Baby Campaign









National Action Partnership to Promote Safe Sleep

Delaware Long Live Dreams	
Ohio ABC's of Safe Sleep Campaign	

Secondary Driver 5: Targeted outreach and strategies for historically underserved and/or high-risk populations

Strategies & Key Change Ideas

- Partner with the state's Office of Minority Health and Health Disparities Prevention to ensure that disparity reduction is included in the work and that alliances with key community groups are forged
- Use existing harm reductions messages to avoid alienating vulnerable populations (Alaska Brochure, Alaska Poster)
- Use existing educational materials for American Indian and Alaska Native families i.e., The Coming of the Blessing and Healthy Native Babies Project Facilitator's Packet

References/Resources

NYS Office of Minority Health and Health Disparities Prevention (OMH-HDP)

Alaska Department of Health Safe Sleep Resources

Healthy Native Babies Project Facilitator's Packet

The Coming of the Blessing (March of Dimes)

Primary Driver 3: Activated community champions

Secondary Driver 1: Safe sleep and breastfeeding behavior is understood and championed by trusted individuals and groups who are influential in the lives of mothers, fathers, grandparents, and other infant caregivers

Strategies & Key Change Ideas

- Engage respected sources of information and opinions about child care and health in systemwide efforts to promote safe sleep and breastfeeding
- Partner with faith communities, tribal elders, community elders, African American sororities/fraternities (Arkansas' Sisters United) as a way to engage respected and influential community members
- Partner with AARP to reach grandparents with safe sleep and breastfeeding messages

References/Resources

ASTHO | Grassroots Efforts to Reduce Infant Mortality Among African Americans (Sisters United)

Cribs for Kids | Safe Sleep Education for your Grandbaby

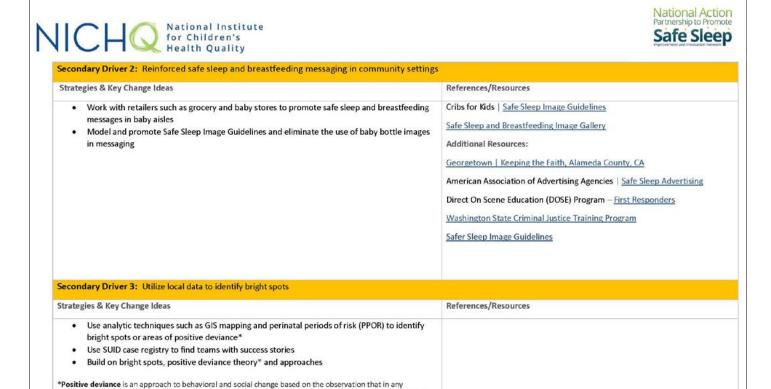
WIC Grandparents Play an Important Role Brochure

AARP









Revised 9/18/2018





community there are people whose uncommon but successful behaviors or strategies enable them to find better solutions to a problem than their peers, despite facing similar challenges and having no extra resources or

knowledge than their peers. These individuals are referred to as positive deviants.



Safe Sleep After Discharge Home – Life According to Baby: Challenges &

Opportunities NYSPQC Safe Sleep Project Learning Session. June 2017. Intended audience: Public health and health care professionals.





New York State Perinatal Quality Collaborative (NYSPQC)

Safe Sleep Project – Learning Summit June 20, 2017





Safe Sleep After Discharge Home – Life according to Baby: Challenges and Opportunities

June 27, 2019



Presenter

- Deborah Campbell, MD, FAAP
 - Professor of Clinical Pediatrics
 Albert Einstein College of Medicine
 Chief, Division of Neonatology
 Children's Hospital at Montefiore
- I have no disclosures.



Objective: Sustainability

- Safe sleep education and practices across the pediatric health care continuum
 - Supporting the role of the PCP
 - Educating the community and community providers/entities interfacing with families of young infants
 - Balancing breastfeeding (BF) guidance and the realities of BF in the early weeks w/ safe sleep recommendations
- Balancing breastfeeding guidance and the realities of BF in the early weeks w/ safe sleep recommendations
 - Impact of room sharing on sleep hygiene for young infants and parents and on parent stress/distress
 - What is the evidence for successful behavior change

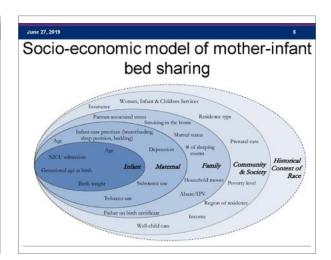


June 27, 201

NICHQ: Successful quality improvement efforts aspire to be sustainable

- Successful quality improvement efforts aspire to be sustainable
 - New ways of working become the normal ways of working for the team, organization, systems or facility
 - Think about all changes through the lens of sustainability
 - Nurture and revisit sustainability during and after the project's official end
 - Measure, collect data, report and REPEAT
 - Celebrate your project's sustainability








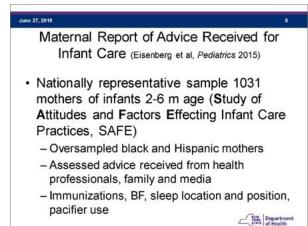




Safe Sleep After Discharge Home – Life According to Baby: Challenges &

Opportunities NYSPQC Safe Sleep Project Learning Session. June 2017. Intended audience: Public health and health care professionals.






Maternal Report of Advice Received for Infant Care (Eisenberg et al, Pediatrics 2015) Results - MDs most prevalent source advice - ~ 20% mothers reported no MD advice for BF or sleep

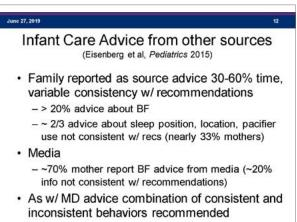
- > 50%: no advice on sleep location or pacifier use
 Prevalence advice from family or media was 20-56%
- for nearly all care practices

 Advice given was often inconsistentw/
 recommendations (10-15% BF; > 25% sleep position or location)
- Black and Hispanic mothers and 1st time mothers more likely to report consistent advice (nurses credited as source recommendation consistent advice)

Inconsistency in MD Infant Care Advice (Eisenberg et al, Pediatrics 2015)

- · When advice was not consistent
 - Doctor support for both the behavior that was consistent and at least 1 behavior not consistent with recommendations
 - 25.7% inconsistent sleep position (22% recommended supine + one other position, usually side lying)
 - 28.7% inconsistent sleep location (19% advice for recommended practice of infant's own bed/parents' room and another location)



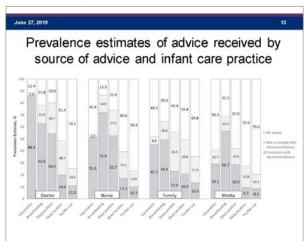






Safe Sleep After Discharge Home – Life According to Baby: Challenges &

Opportunities NYSPQC Safe Sleep Project Learning Session. June 2017. Intended audience: Public health and health care professionals.





Infant sleep location and breastfeeding practices in the US, 2011-2014 (Acad Pediatr 2016)

- Study of Attitudes and Factors Effecting Infant Care Practices (SAFE)
 - Nationally representative sample of 3218 Eng/Span speaking mothers from 32 US birth hospitals
 - · Oversampled non-H black and Hispanic mothers
 - Many mothers have not adopted recommended infant sleep location or feeding practices
 - Receiving advice from multiple sources promotes adherence to recommended practices
 - Providing advice on infant sleep recommendations didn't negatively affect BF rates



Infant sleep location and breastfeeding practices in the US, 2011-2014 (Acad Pediatr 2016)

- Majority of mothers, 65.5 %, reported room sharing w/o bed sharing v. 20.7% bed sharing
- Mothers who bed shared were 2.5 x more likely to exclusively or partially BF
- Majority of mothers usually room share w/o bed sharing regardless of feeding practices
- Dose response increase in adherence w/ sleep location or BF when advice given

June 27, 204

£---

Sleep locations and sleep surfaces

- · Room sharing w/o bed sharing
 - 58.2% breastfeeding mothers
 - -70% non-breastfeeding mothers
- 15.1% non-breastfeeding mothers bed share all or part of the night
- Most common sleep surface is crib, 55%
 - 1/3 mothers report using bassinet, pack and play, adult bed/mattress, car seat
 - 10% mothers report sofa for infant sleep (not associated w/ BF practice)

Smith et al, Acad Pediatr 2016)



Sleep arrangements, parent infant sleep and family functioning 1st y

- Compared with families whose infants were solitary sleepers by 6 months, persistent cosleeping was associated with:
 - Sleep disruption in mothers but not in infants
 - Mothers in persistent co-sleeping arrangements reported that their infants had more frequent night awakenings
- Persistent co-sleeping was also associated with mother reports of marital and coparenting distress, and lower maternal emotional availability with infants at bedtime

Teti et al, Devel Psychol 2016





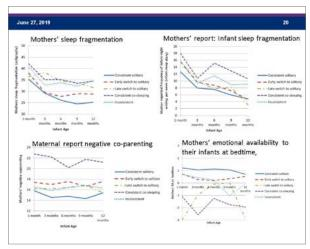


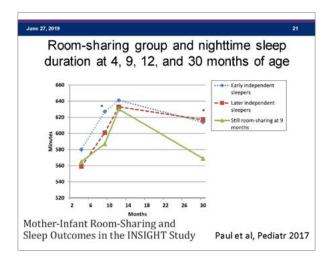


Safe Sleep After Discharge Home – Life According to Baby: Challenges &

Opportunities NYSPQC Safe Sleep Project Learning Session. June 2017. Intended audience: Public health and health care professionals.







Maternal Self-Efficacy (Mathews et al, J Commun Health 2016) • Differences in African American maternal self-efficacy regarding practices impacting risk for sudden infant death • Mothers were more likely to believe that: - Prone placement (70.9 vs. 50.5 %, p<0.001) - Bed sharing (73.5 vs. 50.1 %, p<0.001) - Having soft bedding in the sleep area (78.3 vs. 59.5%, p<0.001) increased their infant's risk for suffocation than it did for SIDS • Mothers had higher self efficacy, viz. increased confidence that their actions could keep their infant safe, with regards to suffocation than SIDS (88.0 vs. 79.4%, p<0.001)

Messaging affects behaviors of African American mothers (J Pediatr 2016; J Commun Health 2017)

- Intervention group: enhanced messaging emphasizing safe sleep practices for both SIDS risk reduction and suffocation prevention
 - Enhanced message: more likely to state that they avoided soft bedding to protect their infant from suffocation
 - Mothers have a strong belief in vigilance as a strategy to protect their infants
 - Mothers who believed that there is no way to prevent SIDS or suffocation also were more likely to use soft bedding

Messaging affects behaviors of African American mothers (J Pediatr 2016; J Commun Health 2017)

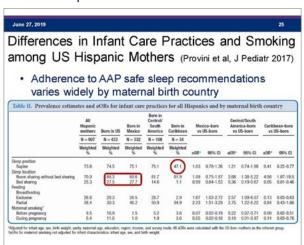
- Strong belief among some mothers that SIDS will occur regardless of how the infant is sleeping, if it is meant to be ("God's will")
- Maternal belief that bed sharing increased the risk of SIDS or suffocation declined over 6 months (p<0.001) and did not differ by group assignment
- However, AA mothers no less likely to bed share with their infants b/o enhanced messaging

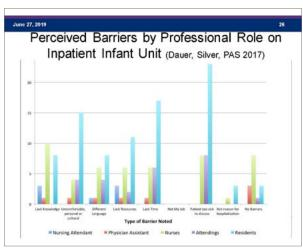




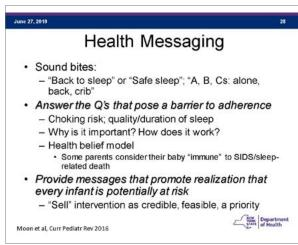
Safe Sleep After Discharge Home – Life According to Baby: Challenges &

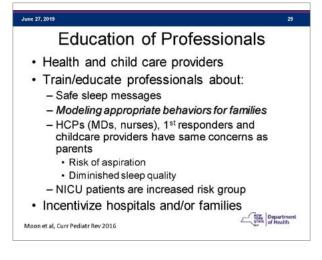
Opportunities NYSPQC Safe Sleep Project Learning Session. June 2017. Intended audience: Public health and health care professionals.


















Safe Sleep After Discharge Home – Life According to Baby: Challenges &

Opportunities NYSPQC Safe Sleep Project Learning Session. June 2017. Intended audience: Public health and health care professionals.











Infant Sleep Safety: Beyond the Low-Hanging Fruit. NYS Safe Sleep IM CollN Coaching Call. May 2019. Intended audience: community-based organizations.



Disclosures

I have documented that I have no financial relationships to disclose or Conflicts of Interest (COIs) to resolve.

I have documented that my presentation will not involve discussion of unapproved or off-label, experimental use of a product, drug or device



Objectives

- · Safe Swaddling
- · Bed Sharing
- Health Equity
- · Providing Education

To Swaddle or Not to Swaddle? That is the Question

- Pros:
 - Calms the infant; promotes sleep; decreases number of awakenings
 - Encourages use of the supine position
- Cons:
- Increased respiratory rate and reduced functional residual lung capacity
- lung capacity

 Exacerbates hip dysplasia if the hips are kept in extension and adduction
- "Loose" swaddling becomes loose bedding
- Overheating, esp if the head is covered or the infant has infection
- Effects on arousability to an external stimulus remain unclear (conflicting data). There may be minimal effects of routine swaddling on arousal.

Swaddling

- There is insufficient evidence to recommend routine swaddling as a strategy to reduce the incidence of SIDS
- Swaddling must be correctly applied to avoid the possible hazards
- Swaddling does not reduce the necessity to follow recommended safe sleep practices.



Swaddling- Is it Safe?

- McDonnell 2014, J Peds
 - Wearable blankets, swaddles:
 10 deaths
 - 80% positional asphyxia, prone sleeping
 - 70% additional risk factors
 - Regular blankets, 12 deaths
 - 58% positional asphyxia, prone sleeping
 - 92% additional risk factors

nfact Deaths and Injuries Separated with Magrabia Blankets, Sweddle Wages, and Sweddle







Infant Sleep Safety: Beyond the Low-Hanging Fruit. NYS Safe Sleep IM CollN Coaching Call. May 2019. Intended audience: community-based organizations.

Swaddling- More Questions...

- · Pease 2016, Pediatrics
- Pooled OR = 1.38
 - Prone = 12.99
 - Side = 3.16
 - Supine = 1.93
- Increased risk with age
- · Limitations:
 - Heterogeneity, definitions, other risk factors

Swaddling and the Risk of Sudden Infant Death Syndrome: A Meta-analysis. Pease Pediatrics. PEDIATRICS Volume 1.37, number 6. J une 2016; e2 0153

www.healthychildren.org

 Swaddling (wrapping a light blanket snuggly around a baby) may help calm a crying baby. If you swaddle your baby, be sure to place him on his back to sleep. Stop swaddling your baby when he starts to roll.

How should a baby be swaddled?









Swaddling in the US: A National Survey

- 1500 mothers
- Weighted replication of US birth population
- · 97% swaddle
- · 67% swaddle every day
- · 86% start first week of life
- · Swaddling techniques:
 - Arms in flexed: 30%
 - Arms in at sides: 53%
 - Arms out: 17%

Swaddling in the US: A National Survey

Swaddling in Hospital

Provider	Discussed	Demonstrated
Nurse	73%	71%
Doctor	26%	14%
Lactation counselor	11%	8%
Midwife	14%	10%
Nobody	19%	19%

Swaddling in the US: A National Survey

- Receiving blankets: 88.5%
- Swaddling devices: 82.9%
- · Reasons for swaddling:
 - Better sleep: 71%
 - Decreased fussiness: 57%
 - Warmth: 54%
 - More comfortable for baby: 45%
 - They did it in the hospital: 31%
 - Help keep baby on back for sleep: 30%
 - Family tradition: 8%







Infant Sleep Safety: Beyond the Low-Hanging Fruit. NYS Safe Sleep IM CollN Coaching Call. May 2019. Intended audience: community-based organizations.



Rates of Swaddling Failure

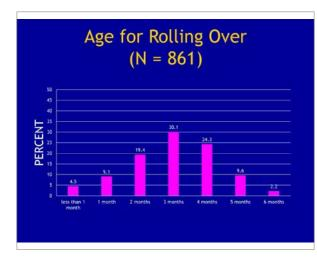
- Receiving blankets: 52% (749/1446)
- aden + anais®: 38% (69/182)
- SwaddleMe®: 20% (141/689)
- Halo®: 16% (50/322)
- Miracle Blanket®: 15% (32/215)
- Nested Bean®: 17% (18/105)
- Swaddle Up®: 12% (33/271)
- Woombie®: 14% (24/168)

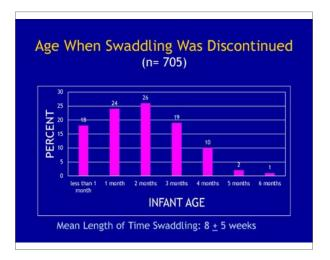


Swaddling in the US: A National Survey

- Mean age rolling over: 12.2 +/- 5 weeks
- Mean age rolling over in swaddle: 10.5 +/- 5 weeks
- 7% of babies roll over in the swaddle



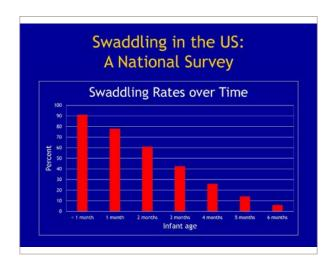








Infant Sleep Safety: Beyond the Low-Hanging Fruit. NYS Safe Sleep IM CollN Coaching Call. May 2019. Intended audience: community-based organizations.



Swaddling in the US: A National Survey

- Outpatient HCP discusses swaddling: 26%
 - 64% HCP did NOT discuss when to stop
 - 18% recommended stopping when baby tries to roll over



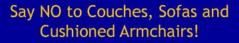
Infant Sleep Location

- Infants should sleep in parents' room, close to parents' bed, but on a separate surface designed for infants
- Ideally for first year of life, but at least for the first 6 months



Feeding the Baby at Night

- Acknowledgment that parents may fall asleep while feeding baby
 - Safer to feed on bed than on sofa, couch, or armchair if you might fall asleep
 - No pillows, sheets, blankets, or other items that could obstruct infant breathing or cause overheating should be in bed
 - Return infant back to separate sleep surface as soon as parent awakens



- Never place baby for sleep on these surfaces
- · Never sleep with a baby on these surfaces
- One of the MOST dangerous places for infant (OR 5.1-66.9)





High-Risk Bed Sharing Situations

- Age of < 4 months
- · Preterm or LBW
- Smoked during pregnancy
- Bed sharer is current smoker (even if not smoking in bed)
- Bed sharer has used/is using meds or substances that could impair alertness or arousal
- Bed sharer is not parent (including other children)
- Soft surface (waterbed, couch, armchair)
- Soft bedding (pillows, quilts, comforters)











Infant Sleep Safety: Beyond the Low-Hanging Fruit. NYS Safe Sleep IM CollN Coaching Call. May 2019. Intended audience: community-based organizations.

Bedsharing in Low-Risk Breastfed Infants

- Blair et al: AOR 1.6 (95% CI 0.96-2.7)
 - Age <14 weeks
 - Parents: No cigarettes or alcohol
 - Independent of feeding method (more BF in bedsharing group)
 - Controls: separate room sleeping, smoking, alcohol
- Carpenter et al: AOR 5.1 (95% CI 2.3-11.4)
 - Age <3 months
 - Parents did not smoke
 - Mother: No alcohol or drugs
 - Breastfed infants



Independent Review Dr. Robert Platt



- · Very small numbers of low-risk babies
 - 24 in Blair's study
 - 12 in Carpenter's study
- Does not believe that data support definitive differences in 2 studies
- Some evidence of increased risk in the youngest group, but cannot say how large the increased risk is
- Cannot conclude that bed sharing in this group is safe

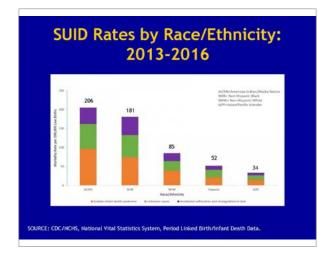
Infant Sleep Location and Breastfeeding Practices in the US, 2011-2014

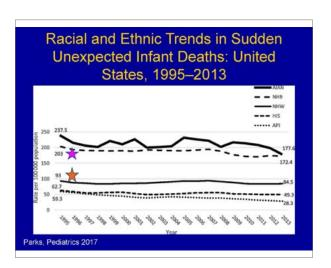
- N = 3218 studied at DOL 60
- Exclusive BF = 30.5%, partial BF = 29.5%
- Usually room share = 65.5%, Bed sharing = 20.7%
- Mothers who bed shared were more likely to report exclusive breastfeeding (AOR 2.46, 1.76-3.45) or partial breastfeeding (AOR 1.75, 1.33-2.31).
- Receiving advice to room share or breastfeed increased adherence to recommendations in a dose response manner, and <u>did not DECREASE</u> <u>BREASTFEEDING RATES!</u>

Smith. Academic Pediatrics 2016

Health Disparities

- Black Infants More Likely Than White Infants To Receive Care In A Lower-Scoring NICU, Research Suggests.
 - Reuters (3/25) reports, "In a large national study that included nearly 90 percent of all preterm and low-birth-weight babies born in the U.S. in a recent three-year period," investigators "found that black infants were more likely than white infants to receive care in a lower-scoring neonatal intensive care unit (NICU)."







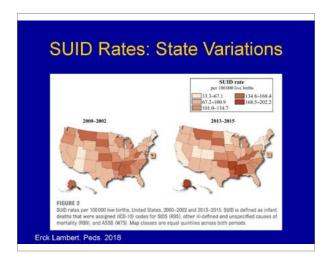


Infant Sleep Safety: Beyond the Low-Hanging Fruit. NYS Safe Sleep IM CollN Coaching Call. May 2019. Intended audience: community-based organizations.

State-Level Progress in Reducing the Black-White Infant Mortality Gap United States, 1999-2013

- State-level variations:
- Black IMRs (range = 6.6-13.8)
- Black-White rate ratios (1.5-2.7)
- Percentage relative improvement in IMR (range = 2.7% to 36.5% improvement)
- Black-White rate ratios (from 11.7% relative worsening to 24.0% improvement).
- 13 states: statistically significant reductions in Black-White IMR disparities.

Speights. Am J Public Health. 2017



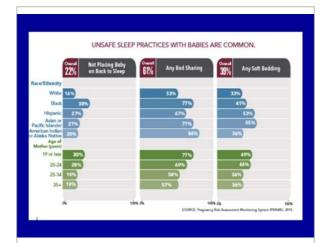
Social-Ecological Model for Infant Safe Sleep

- Structural/Systemic Factors:

 - segregation Education opportunities
 - Structural racism
- Intergenerational poverty
- · Lu: life course approach Epigenetic changes
 - In utero effects
 - multigenerational
- Holistic approach
- Social, economic disparities
- Healthcare
- Communities and families
- Improve pre-pregnancy and prenatal care
- HOME VISITATION PROGRAMS

Issues with Health Equity

- · Black mothers are more likely to:
 - Not use supine positioning
 - Formula feed
 - Bed share
 - Place soft bedding in sleep area



Keep Soft Objects and Loose **Bedding Out**

- Risk of SIDS, suffocation, entrapment, strangulation
- · Pillows, pillow-like toys, quilts, comforters, sheepskins, bumpers
- Loose bedding (blankets, sheets)
- Infant sleep clothing can be used instead

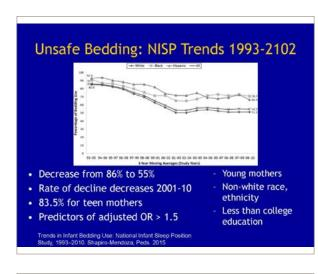








Infant Sleep Safety: Beyond the Low-Hanging Fruit. NYS Safe Sleep IM CollN Coaching Call. May 2019. Intended audience: community-based organizations.



Soft Bedding for Older Infants

- · Many parents recognize soft bedding is risk
- Increased complacency as baby gets older
- Soft bedding is THE most important risk factor for infants 4-12 months old (Colvin 2015)
- Infants roll into bedding and cannot extract themselves



Why Use Soft Bedding?

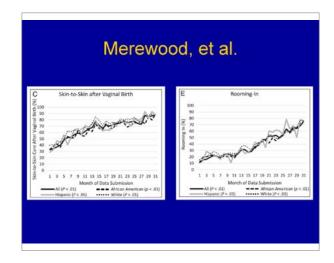
- Comfort/Warmth
 - Extrapolation of own feelings
 - Misinterpret firm with taut
 - Soft + taut ≠ firm
- Safety
 - Blankets, pillows, rolls to prevent falls

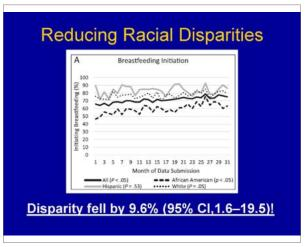


Addressing Racial Inequities in Breastfeeding in the Southern US

- Intensive QI intervention to improve compliance with the Ten Steps
- · CHAMPS: MS, TN, TX, LA
- · BF initiation increased:
 - All: 66% to 75%
 - AA: 46% to 63%
- · Exclusive BF increased:
 - All: 34% to 39%
 - AA: 19% to 31%

Merewood A, Bugg K, Burnham L, et al. Addressing Racial Inequities in Breastfeeding in the Southern United States. Pediatrics. 2019; 143(2):e20181897









Infant Sleep Safety: Beyond the Low-Hanging Fruit. NYS Safe Sleep IM CollN Coaching Call. May 2019. Intended audience: community-based organizations.

Decreasing Racial Disparities: Stacy Scott

- · helping families understand the existing recommendations and why they matter.
- · ...means having conversation built on mutual trust
- ...isn't something that just exists naturally
- "There is underlying tension, which stems from historic trauma and implicit bias."

Shifting the Power

- Advice of family and fellow community members
 - those that share and understand their lived experience.
 - Familiar voices with shared experience = TRUST
 - · Community health workers
 - · Home visitors
 - doulas

Sensitivity to Existing Barriers

- Unique experiences
 - Gun violence
 - Animal and bug bites
 - Can't afford a crib or PNP
 - Non-traditional relationships

Communication

- "Health care providers are encouraged to have open and non-judgmental conversations with families"
- · Motivational Interviewing
- · Listen. Observe. Validate. Educate



Counseling Strategies

Follow the Recommendations • Some is better than

- · "Red Rules"
- Car seats: sometimes?
- Accepting deviations undermines the rules
- Better for establishing policies

Risk Reduction

- · Decreasing barriers
- · More reality based: parent-focused
- Partnership
- Better at individual level







Thank You! everubody!

From the Hospitals and CBOs From the Hospitals

NEWARK WAYNE COMMUNITY HOSPITAL



The Road to Becoming a Gold Safe Sleep Champion

Before Newark Wayne Community Hospital became a Gold Champion, we first had to prove the use of an up-to-date policy, complete staff education on safe sleep and ensure our hospital website had safe sleep information on it. We then attended two community outreach programs to educate the public on safe sleep. This included attendance at the Wayne County Fair and teaching safe sleep practices at a babysitting class. Both activities were well received by the public.

Question: What were lessons learned from community-based organization partners?

STONY BROOK MEDICINE



- · Commercialized baby products continue to be a challenge.
- · Social media can influence parents' infant safe sleep practices positively or negatively. We worked with our hospital-based social media team to promote evidence-based safe sleep practices during Baby Safety Month in September. We created an "Ask the Experts" webpage that highlights the key steps to keep infants safe while they sleep:

https://www.stonybrookchildrens.org/babysafety.



From the Hospitals and CBOs

From the CBOs

CBOs share lessons learned, successes, and tips for sustaining improvement.

REACH CNY, INC., ONONDAGA COUNTY HEALTH DEPT.



We learned from our partners that parents may initially place their babies down to sleep in a safe place at night, but the baby may not remain there for the duration of the night.

- · Nightly feedings (breastfeeding and/or formula feeding)
- · Difficulty soothing the baby back to sleep in the crib
- · Cultural reasons
- · Personal reasons, including fatigue

MOTHERS & BABIES PERINATAL NETWORK



Tips for Sustaining Improvements:

- · Collaboration with hospitals & local CBOs to provide awareness & education on safe sleep practices
- \cdot Media campaigns to provide education and information to the public
- · Fundraising efforts to obtain cribs & safe sleep kits for families in need

For more successes and lessons learned, as well as team storyboards from the NYS Safe Sleep IM CollN, see Section 10 - Success Stories & Lessons Learned.



First Candle - Child Caregiver Breastfeeding Checklist



Child Caregiver Breastfeeding Checklist



As you explore child care outside your home, bring this checklist with you. This guide will help you assess a caregiver's support regarding breastfeeding as you decide who will care for your baby. Your child's "caregiver" is anyone who will be caring for your baby: child care centers, home child care, faith-based providers, friends, neighbors and family members.

QUESTIONS TO ASK BEFORE DECIDING WHO WILL CARE FOR YOUR BABY:

These questions are designed to help you identify a caregiver's support regarding breastfeeding. It is important to discuss mutual expectations with potential caregivers, who should respect and follow your baby's feeding practices.

- Do you have a breastfeeding policy in place?
- ☐ Do you welcome and encourage mothers and staff to breastfeed their own infants onsite at any time?
- Will you feed my baby when he/she is hungry by recognizing hunger and fullness (feeding cues), rather than on a strict schedule?
- Will my baby be held while being fed?
- ☐ Are you willing to hold off feeding right before I pick up my baby so I may breastfeed at home?
- Do you create/make a feeding plan for each infant with information from parents and are these plans adjusted to accommodate baby's needs?
 - Will you keep a feeding log with times and amount of feedings and share it with me each day?
- Have all child care staff, volunteers, floaters and substitutes received training and follow proper handling and storing to meet breast milk requirements?

LOOK FOR THESE SIGNS OF AN ENVIRONMENT THAT SUPPORTS BREASTFEEDING:

- Breast milk handling and storing instructions are posted in the kitchen area.
- ☐ Breastfeeding space is comfortable, quiet and clean with a nearby outlet for pumping if needed.
- Ample refrigerator space is provided for your milk.
- Caregivers wash their hands before preparing and feeding infants and children.
- Posters & signs create a welcoming place for breastfeeding.



MORE RESOURCES

Supporting Breastfeeding in Child Care Training:

https://www.carecourses.com/Ecommerce/CourseDetail.aspx? ItemID=381

CDC Model Breastfeeding Policy:

https://www.cdc.gov/breastfeeding/pdf/strategy6-support-breastfeeding-early-care.pdf

Office on Women's Health:

https://www.womenshealth.gov/breastfeeding/breastfeeding-home-work-and-public/breastfeeding-and-going-back-work/#3

Firstcandle.org

First Candle is a 501(c)3 committed to eliminating Sudden Infant Death Syndrome and other sleep-related infant deaths while providing bereavement support for families who have experienced a loss.







First Candle - Child Caregiver Safe Sleep Checklist



Child Caregiver Safe Sleep Checklist



As you explore child care outside your home, bring this checklist with you. This guide will help you assess infant safe sleep as you decide who will care for your baby. Your child's "caregiver" is anyone who will be caring for your baby: child care centers, home child care, faith-based providers, friends, neighbors and family members.

QUESTIONS TO ASK BEFORE DECIDING WHO WILL CARE FOR YOUR BABY:

These questions are designed to identify safe sleep "best practices." All potential caregivers should be willing and able to respect and follow your parenting practices and routines you follow at home.

- Will the sleep space be an approved crib, play yard or other approved sleep surface?
- Will my child have his/her own sleep space that is the same each day?
- If my baby falls asleep in a swing, car seat or bouncy seat, since it is NOT a recommended sleep space, will he/she be moved to an approved sleep surface?
- Is the caregiver within sight and sound of my baby during sleep?
- Is the sleep area inspected before each sleep session and clear of toys and unnecessary
- Does the child caregiver have safe infant sleep policy/practices in place?
- Are all caregivers, including regular staff, volunteers, floaters and substitutes trained in and following safe infant sleep guidelines?

ALWAYS ASK TO SEE THE SLEEP AREA

Confirm that every sleep area follows these American Academy of Pediatrics (AAP) recommendations:

- Babies are always placed on their backs to sleep.

 Firm sleep surface, such as a mattress in a safety approved crib, play yard other sleep surface is
- covered by a fitted sheet with no other bedding.

 EMPTY CRIB No soft objects, pillows, blankets, toys, bumper pads, bottles or any other items are in baby's sleep area.
- Babies are dressed appropriately for the room temperature, and not in clothes that could cause overheating.
- Nothing with ties such as bibs, pacifiers, cords or other attachments is on infants while sleeping.
- No products claiming to reduce the risk or prevent SIDS (such as wedges, positioners, or other products that claim to keep infants in a specific position) are in the sleep space.
- Posted safe sleep guidelines to remind all staff, volunteers, floaters and substitutes of these important practices.
- No electrical cords or window blind cords are near the crib where they can create a safety hazard.



MORE RESOURCES:

Find a child care provider by zip code: http://www.childcareaware.org/ccrr-search-form/

Consumer Product Safety Commission Recall List: https://www.cpsc.gov/Recalls Firstcandle.org:

First Candle is a 501(c)3 committed to eliminating Sudden Infant Death Syndrome and other sleep-related infant deaths while providing bereavement support for families who have experienced a loss.







First Candle - Child Caregiver Breastfeeding Checklist



Child Caregiver Breastfeeding Checklist



As you explore child care outside your home, bring this checklist with you. This guide will help you assess a caregiver's support regarding breastfeeding as you decide who will care for your baby. Your child's "caregiver" is anyone who will be caring for your baby: child care centers, home child care, faith-based providers, friends, neighbors and family members.

QUESTIONS TO ASK BEFORE DECIDING WHO WILL CARE FOR YOUR BABY:

These questions are designed to help you identify a caregiver's support regarding breastfeeding. It is important to discuss mutual expectations with potential caregivers, who should respect and follow your baby's feeding practices.

- Do you have a breastfeeding policy in place?
- ☐ Do you welcome and encourage mothers and staff to breastfeed their own infants onsite at any time?
- Will you feed my baby when he/she is hungry by recognizing hunger and fullness (feeding cues), rather than on a strict schedule?
- Will my baby be held while being fed?
- ☐ Are you willing to hold off feeding right before I pick up my baby so I may breastfeed at home?
- Do you create/make a feeding plan for each infant with information from parents and are these plans adjusted to accommodate baby's needs?
 - Will you keep a feeding log with times and amount of feedings and share it with me each day?
- Have all child care staff, volunteers, floaters and substitutes received training and follow proper handling and storing to meet breast milk requirements?

LOOK FOR THESE SIGNS OF AN ENVIRONMENT THAT SUPPORTS BREASTFEEDING:

- Breast milk handling and storing instructions are posted in the kitchen area.
- ☐ Breastfeeding space is comfortable, quiet and clean with a nearby outlet for pumping if needed.
- Ample refrigerator space is provided for your milk.
- Caregivers wash their hands before preparing and feeding infants and children.
- Posters & signs create a welcoming place for breastfeeding.



MORE RESOURCES

Supporting Breastfeeding in Child Care Training:

https://www.carecourses.com/Ecommerce/CourseDetail.aspx?ltemID=381

CDC Model Breastfeeding Policy:

https://www.cdc.gov/breastfeeding/pdf/strategy6-support-breastfeeding-early-care.pdf

Office on Women's Health:

https://www.womenshealth.gov/breastfeeding/breastfeeding-home-work-and-public/breastfeeding-and-going-back-work/#3

Firstcandle.org

First Candle is a 501(c)3 committed to eliminating Sudden Infant Death Syndrome and other sleep-related infant deaths while providing bereavement support for families who have experienced a loss.









First Candle - Child Caregiver Safe Sleep Checklist



Child Caregiver Safe Sleep Checklist



As you explore child care outside your home, bring this checklist with you. This guide will help you assess infant safe sleep as you decide who will care for your baby. Your child's "caregiver" is anyone who will be caring for your baby: child care centers, home child care, faith-based providers, friends, neighbors and family members.

QUESTIONS TO ASK BEFORE DECIDING WHO WILL CARE FOR YOUR BABY:

These questions are designed to identify safe sleep "best practices." All potential caregivers should be willing and able to respect and follow your parenting practices and routines you follow at home.

- Will the sleep space be an approved crib, play yard or other approved sleep surface?
- Will my child have his/her own sleep space that is the same each day?
- If my baby falls asleep in a swing, car seat or bouncy seat, since it is NOT a recommended sleep space, will he/she be moved to an approved sleep surface?
- Is the caregiver within sight and sound of my baby during sleep?
- Is the sleep area inspected before each sleep session and clear of toys and unnecessary blankets?
- Does the child caregiver have safe infant sleep policy/practices in place?
- Are all caregivers, including regular staff, volunteers, floaters and substitutes trained in and following safe infant sleep guidelines?

ALWAYS ASK TO SEE THE SLEEP AREA

Confirm that every sleep area follows these American Academy of Pediatrics (AAP) recommendations:

- Babies are always placed on their backs to sleep.
 Firm sleep surface, such as a mattress in a safety approved crib, play yard other sleep surface is covered by a fitted sheet with no other bedding.
- EMPTY CRIB No soft objects, pillows, blankets, toys, bumper pads, bottles or any other items are in baby's sleep area.
- Babies are dressed appropriately for the room temperature, and not in clothes that could cause overheating.
- Nothing with ties such as bibs, pacifiers, cords or other attachments is on infants while sleeping.
- No products claiming to reduce the risk or prevent SIDS (such as wedges, positioners, or other products that claim to keep infants in a specific position) are in the sleep space.
- Posted safe sleep guidelines to remind all staff, volunteers, floaters and substitutes of these important practices.
- No electrical cords or window blind cords are near the crib where they can create a safety hazard.



MORE RESOURCES:

Find a child care provider by zip code: http://www.childcareaware.org/ccrr-search-form/

Consumer Product Safety Commission Recall List: https://www.cpsc.gov/Recalls Firstcandle.org:

First Candle is a 501(c)3 committed to eliminating Sudden Infant Death Syndrome and other sleep-related infant deaths while providing bereavement support for families who have experienced a loss.







First Candle - Safe Sleep Guidelines Infographic







First Candle – Sample Child Care Facility Policy

Our Safe Sleep Policy

Our policy follows the American Academy of Pediatrics (AAP) recommendations.

Our babies are placed on their backs to sleep for all sleep times in a safety approved crib, play yard or other approved sleep surface with a firm mattress covered by a tight-fitted sheet with no other bedding.

NOTHING BUT BABY will be in the crib, no soft objects, toys, pillows, blankets, bumper pads, or bottles.

Separate sleep surfaces will be provided and no co-bedding for twins and higher-order multiples.

To avoid overheating, babies are dressed appropriately for the sleep area temperature.

Nothing with ties such as bibs, pacifiers, cords or other attachments on infants while sleeping.

We do NOT allow babies to sleep in swings, bouncy seats or car seats, and they will be moved to approved sleep surface when they arrive.

Cribs will be placed away from window blind cords and electrical cords to avoid safety hazard.

We are a smoke free facility.

To learn more about reducing the risk of SIDS visit firstcandle.org



Printed through the generosity of the American Legion Child Welfare Foundation







Missouri – Sample Infant Safe Sleep Policy for Child Care Facilities

SAMPLE INFANT SAFE SLEEP POLICY

Facility Name: Facility DVN:

Date Adopted:

Purpose: The purpose of the Safe Sleep Policy is to maintain a safe sleep environment that reduces the risk of sudden infant death syndrome (SIDS) and sudden unexpected infant deaths (SUIDS) in children less than one year of age. Missouri law (§ 210.223.1, RSMo.) requires all licensed child care facilities that provide care for children less than one year of age to implement and maintain a written safe sleep policy in accordance with the most recent safe sleep recommendations of the American Academy of Pediatrics (AAP). Missouri child care licensing rules require licensed child care facilities to provide parent(s) and/or guardians(s) who have infants in care be provided a copy of the facility's safe sleep policy.

Sudden infant death syndrome is the sudden death of an infant less than one year of age that cannot be explained after a thorough investigation has been conducted, including a complete autopsy, an examination of the death scene, and a review of the clinical history.

Sudden unexpected infant death is the sudden and unexpected death of an infant less than one year of age in which the manner and cause of death are not immediately obvious prior to investigation. Causes of sudden unexpected infant death include, but are not limited to, metabolic disorders, hypothermia or hyperthermia, neglect or homicide, poisoning, and accidental suffocation.

Child care providers can maintain safer sleep environments for infants that help lower the chances of SIDS. Our goal is to take proactive steps to reduce the risk of SIDS in child care and to work with parents to keep infants safer while they sleep. To do so, this facility will practice the following safe sleep policy:

Safe Sleep Practices

- 1. Infants, less than one (1) year age, will always be placed on their backs to sleep. When, in the opinion of the infant's licensed health care provider, an infant requires alternative sleep positions or special sleeping arrangements, the provider must have on file at the facility written instructions, signed by the infant's licensed health care provider, detailing the alternative sleep positions or special sleeping arrangements. Caregivers will put the infant to sleep as specified in the written instructions.
- 2. When infants can easily turn from their stomachs to their backs and from their backs to their stomachs, they shall be initially placed on their backs, but shall be allowed to adopt whatever positions they prefer for sleep. The American Academy of Pediatrics recommends that infants are placed on their back to sleep, but when infants can easily turn over from their back to their stomach, they may adopt whatever position they prefer for sleep. We will follow this recommendation by the American Academy of Pediatrics.
- 3. Sleeping infants shall have a supervised nap/sleep period. The caregiver shall be positioned where he or she can hear and see the infant. The caregiver shall physically check on the infant frequently during napping or sleeping and shall remain in close proximity to the infant in order to hear and see them if they have difficulty during napping/sleeping or when they awaken.
- Equipment such as a sound machine, that may interfere with the caregiver's ability to see or hear a child who may be distressed, is prohibited.

Rev (4/16)







Missouri – Sample Infant Safe Sleep Policy for Child Care Facilities

- 5. Steps will be taken to keep infants from overheating by regulating the room temperature, avoiding excess bedding, and not over-dressing or over-wrapping the infant. Infants should be dressed appropriately for the environment, with no more than one (1) layer more than an adult would wear to be comfortable in that environment. Caregivers will conduct physical checks of the infant to ensure the infant is not overheated or distressed.
- The lighting in the room must allow the caregiver/teacher to see each infant's face, to view the color of the infant's skin, and to check on the infant's breathing and placement of the pacifier (if used).
- All caregivers will receive in-person or online training on infant safe sleep based on AAP safe sleep recommendations. This training must be completed within 30 days of employment or volunteering and will be completed every three years.

Safe Sleep Environment

- 1. Room temperature will be kept at no less than 68°F and no more than 85°F when measured two feet from the floor. Infants are supervised to ensure they are not overheated or chilled.
- Infants' heads and face will not be covered during sleep. Infants' cribs will not have blankets or bedding
 hanging on the sides of the crib. We may use sleep clothing (i.e. sleep sack, sleepers) that is
 designed to keep an infant warm without the possible hazard of covering the head or face
 during sleep/nap time.
- 3. No blankets, loose bedding, comforters, pillows, bumper pads, or any object that can increase the risk of entrapment, suffocation or strangulation will be used in cribs, playpens or other sleeping equipment.
- 4. Toys and stuffed animals will be removed from the crib when the infant is sleeping. When indicated on the *Infant and Toddler Feeding and Care Plan* or with written parent consent, pacifiers will be allowed in infants' cribs while they sleep. The pacifier cannot have cords or attaching mechanisms.
- Only an individually-assigned safety-approved crib, portable crib, or playpen with a firm mattress and tight-fitting sheet will be used for infant napping or sleeping.
- 6. Only one infant may occupy a crib or playpen at one time.
- 7. Sitting devices such as car safety seats, strollers, swings, infant carriers, infant slings, and other sitting devices will not be used for sleep/nap time. Infants who fall asleep anywhere other than a crib, portable crib, or playpen must be placed in the crib or playpen for the remainder of their sleep or nap time.
- 8. No person shall smoke or otherwise use tobacco products in any area of the child care facility during the period of time when children cared for under the license are present.
- Home monitors or commercial devices marketed to reduce the risk of Sudden Infant Death Syndrome (SIDS) shall not be used in place of supervision while children are napping and sleeping.
- All parents/guardians of infants shall be informed of and given the facility's written Safe Sleep Policy at enrollment.
- 11. To promote healthy development, infants who are awake will be given supervised "tummy time" for exercise and for play.

2

Rev (4/16)









Cribs for Kids® Program - Registration Form

Parent/Guardian's Name:		De	ров		
Other responsible a	idult's Name:	D	DOB		
Baby's Name: Date of Birth:_		or Baby's			
Address:		City	State	m:	
Home Phone :		Cell Phone :			
Partner Agency:			Date:_		
Contact Person:		Telephon	e:		
	Please CIRCLE the a	appropriate respo	nses:		
Mother's Race/Eth	nicity Asian Black White	Hispanic/Latina Otl	ner		
	cation: Adult Bed Car S it sleep risk? (Describe):	eat Sofa Unsa	fe crib Bas	sinet	
Current Sleep Posit	tion: Tummy Side	Back			
Environmental Sm Identify locat Others smoke	ion: inside home out	ked: During preg side in car/truc side in car/truc	k	er pregnancy	
Childcare:	None Home-based	Center-based Re	latives/Friends		
Infant Feeding:	Breast milk brea	ast & formula	formula	solids	
Parent/Caregiver Re	equest:				
I portable crib to use for sleep tips to help keep	or my baby. I agree to attend the	am askir ne Safe Sleep educati	ng for a Graco on program. I	"Pack-N-Play" will use the saf	
Lunderstand that the i	nformation on this form will be	kent confidential and	will not be she	ared with any	
	ion will be used to plan educa				
agency. The informat					
agency. The informati					









Cribs for Kids ® Safe Sleep Education CHECKLIST

		ication CHECI	
Parent/guardian's Name:			
Other responsible person's	s Name:		
Infant's Name:		Birth/Du	e Date
	City		
Partner Agency Name:			
Home Vistor/Educator:			
Phone:	E-mail:		20
Outline of safe sleep education: plea			٧
Explanation of SUDI/SIDs – leading ca Risks we cannot change. Risk we can Safe Sleep makes a difference!			
Place baby on the back for sleep, face u is higher when infant placed on stomac		xplain why SIDS	S risk
Room Share - Don't Bed Share			
Don't Sleep with baby on sofa, recline Beware of accidentally falling asleep v off, becoming trapped, blankets, adult/	while holding the baby. (risks		
No pillows, soft toys, stuffed animals, tightly fitted crib sheet. Decorate the r	room, not the crib!		
Use of sleep sack or layer clothing. Do less than 70 degrees	*	**	
Explain the importance of discontinued can climb out of the unit.		os., 35 inches or	
Emphasize the importance of supervis			
No smoking around infant or in infant	s environment during pregnand	cy and after.	
Educate how to set up and use portable	STANDARD ST	D.	
Breastfeeding education and support -			
Childcare away from home requires sa	ame safety as at home.		
Completion of Warranty Card			
Parent/Caregiver	D	ate	<u></u>
Educator		ate	









'Cribs for Kids'® Hold Harmless Agreement

The person whose name appears at the bottom of this Release as "Parent/Caregiver" has received a new portable crib provided through the the 'Cribs for Kids' program of M&BPN.

Parent/Caregiver acknowledges that it is her/his sole responsibility to complete and register the warranty and/or other material provided with the crib and to use the crib in accordance with the instructions provided by the manufacturer.

Parent/Caregiver hereby releases MOTHERS & BABIES PERINATAL NETWORK, Inc and ANY PARTNER AGENCIES. from any responsibility, claim or obligation with respect to the use of the portable crib by affirming: "In exchange for a Pack-N-Play portable baby crib, I agree to indemnify, defend and hold harmless MOTHERS & BABIES PERINATAL NETWORK, Inc. and, the Cribs for Kids program, and community partner agencies, as well as officers, agents and employees of the above from all claims or losses accruing or resulting to any person or organization who may claim to be injured or damaged as a result of acts or omissions involving the placement and/or use of the portable cribs provided within this 'Cribs for Kids' program."

Parent/Caregiver (print)	Parent/Caregiver (signature)
Agency/Witness (print)	Agency/Witness (signature)
Date	









Safe Sleep Pledge

My baby is precious and depends on me for safe care day & night.

These are the things I will do to take special care of my baby:

I will always put my baby down to sleep or for a nap on her back, with his/ her face up.

I will keep soft things out of and away from her sleeping place...this means no blankets, quilts, pillows, soft toys, or bumper pads in the place where she sleeps.

I will never lay my baby down or sleep with my baby on a couch, soft mattress, waterbed, bean bag chair, or recliner.

I will be sure that my baby is safe from cigarette smoke in the house and the car.

.I will tell others who take care of my baby about these safe ways to take care of my baby.

I so pledge		
	(parent/guardian signature)	
Safe Keeper of		
11 1 1 1 1 1 1 1 1 1 1 1 1 1 1 1 1 1 1	(name of infant)	









Cribs for Kids® Program Evaluation To be completed 90 days post crib distribution or upon discharge from program.

Please d	iscuss w	ith the	caregiver	and CIRCL	E the	response:
----------	----------	---------	-----------	-----------	-------	-----------

	Are you using the Pack-N-Play every time your baby sleeps or naps? Yes No Why?
	Which way are you laying your baby down when he/she sleeps? Back Side Stomach Other
	Do you keep blankets, stuffed animals, and pillows, bumper pads out of the crib when baby is sleeping? Yes No
	Do you ever put your baby on the sofa or bed alone (even for a few minutes)? Yes No
	Do you ever sleep with your baby on a sofa, recliner, waterbed, beanbag chair, air mattress, or soft mattress? Yes No
	Do you and/or other family/household members smoke while holding the baby or in the same room or car with the baby? Yes No
	Have you discussed with your child care provider about putting your baby on his/her back for naps? Yes No N/A
	Does your day care provider have a safe bed for your baby? Yes No N/A
	Do you supervise you baby during "tummy time"? Yes No N/A
).	Was it helpful for your family to receive the portable crib for your baby? Do you have any comments about the Cribs for Kids program and safe sleep tips from your home visitor?
	Date:
	Parent/Caregiver:
	Crib Received:
	Evaluation Completed:





Reach CNY, Inc. – Cribs for Kids® Referral Form



Cribs for Kids® Program Referral Form

****Please FAX this form to (315) 424-0190****
or email to cribsforkids@reachcny.org

Parent's/Guardian's Name:		Mother's DOB	
Address:			
Street	City	State	ZIP
Home Phone Number:	Cell Phone Numb	er:	
Mother's Race: Caucasian African American	n/Black Other		
Mother's Ethnicity: Hispanic Not Hisp	panic		
Health Insurance: Medicaid Private Unin	nsured Ineligible Of	her	
Primary Care Physician: Yes No			
Infant DOB: or Estimated D	ue Date:	- 17	
_17			
Risk Factors		-11	
Current Sleep Location: Adult Bed Car Sea		Other	N/A
Current Sleep Position: Tummy Back	. DOMESTICAL CONTROL OF		
Mother smoked: during pregnancy after p	pregnancy does not	smoke	
Others smoke in household: No	Yes		
If yes, identify location: inside hom	ne outside	in car/truck	
Other significant sleep risk:			
Referring Agency:	Da	te of Referral:	
Contact Person:	Ph	one:	
Email:			
Person other than parent(s) designated for o	rib pick-up		2
Referral sent via: Fax Email			
Parent/Caregiver Consent: I agree to allow R			
understand that the information on this form	**************************************		e GID. I
Parent/Guardian Signature		Date	_
	Cribs for Kids*		







Southern Tier Health Care System, Inc. – Promoting Safe Sleep: Roles for Community-based Organizations

SOUTHERN TIER HEALTH CARE SYSTEM

Our agency has done a lot of work to promote safe sleep in our region. The first document included here is an overview of the steps that our organization has taken as a community-based organization to lead safe sleep efforts in the region. The second is a copy of the safe sleep policy that was adopted by Olean General Hospital following their participation in the OCFS Hospital Safe Sleep Project as they worked to achieve Cribs for Kids Safe Sleep Hospital Certification at the gold level. The last document is a set of visuals that our agency uses when educating parents about the ABCs of safe sleep. Especially when we are having conversations about recommendations such as room sharing or use of sleep sacks to reduce the risk of loose blankets, we find it helpful to have clear visuals to refer to.



Promoting Safe Sleep: Roles for Community-Based Organizations

Background

As a nonprofit rural health care network with a mission to improve the health and wellness of the residents of southwestern New York, Southern Tier Health Care System (STHCS) has actively worked to promote infant safe sleep. The organization became aware of the critical importance of using a multi-faceted approach to address unsafe sleep fatalities in the Western New York region through the CEO's involvement in the Health Foundation for Western and Central New York's Health Leadership Fellows Program.

In its unique role as a community-based organization, STHCS has led regional safe sleep efforts and formed effective partnerships with health care providers to implement safe sleep initiatives. The ultimate goal of STHCS' safe sleep initiatives is to increase the proportion of the population adhering to the American Academy of Pediatrics' safe sleep recommendations and to decrease SIDS/SUID deaths. STHCS has used a multi-faceted approach to impact the infant sleep practices of parents and caregivers. The approach emphasizes collaborative partnerships between STHCS and agencies who provide direct services for infants and their parents and caregivers.

We have found the following actions have allowed us to maximize our impact.





Southern Tier Health Care System, Inc. – Promoting Safe Sleep: Roles for Community-based Organizations



Become a Cribs for Kids Partner

- To help low-income parents without the means to create a safe sleep environment for their newborns, Southern Tier Health Care System became a Cribs for Kids Partner in February of 2016. Cribs for Kids, a national organization dedicated to safe sleep, works to prevent infant deaths by educating parents and caregivers on the importance of practicing safe sleep and by providing portable cribs to families who cannot afford to create a safe place for their babies to sleep. Since the Cribs for Kids program at STHCS began, the program has trained over 400 parents and caregivers in the ABCs of safe sleep and provided over 300 portable cribs to low income families. This is a keystone of STHCS' safe sleep initiatives. It allows STHCS as a community-based organization to stay actively involved in providing solutions and engaging in concrete action to support its partners.
- Provide robust, individualized training to families that receive a free portable crib
 through the Cribs for Kids program. Staff who provide cribs to parents and caregivers
 must engage the recipients in conversation-based education in a non-judgmental manner.
 Parents should have ample time and opportunity to ask questions, express concerns and
 learn how they can control the risk factors for SIDS and SUID.

Involve providers of prenatal and postnatal care and other organizations

- Train professionals such as pediatricians, OB/GYNs, nurses, community health workers to provide both a consistent safe sleep message and appropriate role modeling for parents and caregivers.
- Build a team of safe sleep ambassadors including agencies such as the county Departments of Social Services, WIC programs, crisis pregnancy centers, pediatricians, maternal infant health programs and others to ensure consistent multi-level messaging. Safe sleep ambassadors commit to providing safe sleep education, asking parents and caregivers about infant sleep practices and ensuring that parents and caregivers have a plan to keep their babies safe during sleep. This is an essential piece of the program. Having a broad base of safe sleep ambassadors who serve as champions ensures that safe sleep messaging has a broad reach. The use of ambassadors also acknowledges that parents and caregivers are more receptive to recommendations and guidance in the context of a trusting relationship. Individual conversations with safe sleep ambassadors are often much more effective than broad advertising or marketing campaigns.
- Connect agencies with a Cribs for Kids program to empower workers who are interfacing with parents and caregivers to ask about safe sleep. Sometimes a worker may be hesitant to ask about safe sleep if they will be unable to assist the parent or caregiver if they disclose unsafe sleep plans. When the worker is confident that a local Cribs for Kids partner will be able to assist by providing a free portable crib, the worker can ask about safe sleep, knowing they can help solve the problem if the parents do not have an established plan or place for infant sleep.
- Recruit agencies who provide care at different times during the prenatal and postnatal
 period to be safe sleep ambassadors. This ensures that parents have multiple opportunities
 to hear a consistent safe sleep message. It also recognizes the fact that parents may not
 have specific safe sleep questions until after the baby is born and they are faced with a
 particular challenge or situation.





Southern Tier Health Care System, Inc. – Promoting Safe Sleep: Roles for Community-based Organizations



Involve hospitals in a leadership role

- Provide technical assistance to help hospitals achieve <u>Cribs for Kids Safe Sleep Hospital Certification</u>, which requires the hospitals to implement a safe sleep policy, provide education for staff and new parents, model no loose blankets in the crib, conduct safe sleep audits in the nursery and provide community outreach. This voluntary certification establishes a strong commitment on the part of the hospital to actively promote safe sleep. Additional information about Cribs for Kids Hospital Certification is available from <u>Cribs for Kids</u>.
- Assist hospitals to utilize the <u>Halo[®] In-Hospital SleepSack Program</u>, which provides free SleepSack wearable blankets so hospitals can replace traditional blankets and model no loose blankets in the crib. A community-based organization can also assist by covering nominal shipping costs to ensure that the program is truly at no cost to the hospital.
- Partner with nurses in maternity and pediatric units in hospitals, who are already
 providing education about abusive head trauma, to provide safe sleep education. Work
 with nurses to make sure the information is comprehensive, but also easily communicated
 given the limited time and complex demands placed on nurses providing care.

Evaluate the results of the safe sleep initiatives

- STHCS conducts follow-up surveys with participants of the Cribs for Kids program in
 which respondents report their knowledge, attitudes, intentions, and behaviors regarding
 infant safe sleep. The follow-up surveys also allow an opportunity for reeducation, if
 needed.
- Monitor and evaluate local SUID/SIDS death data to determine which aspects of the intervention are helpful and what risk factors need increased emphasis in subsequent education efforts with parents.
- Despite the challenges and limitations of evaluating prevention efforts, if an intervention
 is effective at increasing the proportion of the population adhering to safe sleep
 recommendations and decreasing in SIDS/SUID deaths, there is a greater likelihood of
 sustainability.

Maintain ongoing safe sleep messaging

Social media and marketing campaigns help keep images of safe sleep environments
fresh in the minds of parents and caregivers. By placing safe sleep messaging in strategic
places, marketing can combat some of the misconceptions held by the public about infant
sleep. Safe sleep ambassadors should be included as partners in messaging campaigns.

Conclusion

None of STHCS' safe sleep initiatives stand alone and the success of the initiatives are wholly dependent on partnerships between agencies who all share the goal of preventing infant fatalities due to unsafe sleep. These partnerships create layers of intervention and help ensure that few, if any, parents are unaware of the ABCs of safe sleep and the risks of surface sharing. As a community-based organization, we have been able to lead and coordinate safe sleep efforts in the region and create a consistent message for our partners to effectively promote safe sleep.





Southern Tier Health Care System, Inc. – Training Visuals

















Tobacco Cessation

Caregiver Educational Messages



If you're pregnant and you smoke, your baby shares every cigarette with you. One cigarette a day while you're pregnant doubles your baby's risk of dying from sudden unexpected infant death (SUID). Quitting smoking is one of the best things you can do for your baby.

NYSDOH Smoking Cessation and Pregnancy Campaign: https://www.health.ny.gov/community/pregnancy/smoking cessation campaign/

If you are pregnant or plan on getting pregnant, and you smoke, talk to your healthcare provider about quitting. Get the facts about smoking and pregnancy. Get prepared to quit for two.



https://women.smokefree.gov/pregnancy-motherhood/quitting-while-pregnant



Never smoke in a home with babies, young children, or pregnant women. Smoke in the home makes it harder for babies to breathe well. Smoking also increases a baby's risk of dying from sudden unexpected infant death (SUID).

www.health.ny.gov/safesleep

Quitting can be hard - but if you're pregnant, quitting all forms of tobacco products, including e-cigarettes, is best for you and your baby. Get the facts about e-cigarettes and pregnancy.



CDC E-Cigarettes and Pregnancy:

 $\underline{https://www.cdc.gov/reproductive health/maternal infanthealth/substance-abuse/e-cigarettes-pregnancy.htm}$



One cigarette a day while you're pregnant doubles your baby's risk of dying from sudden unexpected infant death (SUID). Being smoke free can help your child reach his or her first birthday.

www.health.ny.gov/safesleep

To get more help, call the New York State Smokers' Quitline at 1-866-NY-QUITS (1-866-697-8487) or visit www.nysmokefree.com.

It's free and confidential.





Tobacco Cessation

Related Links:

- · NYS Smokers' Quitline: https://www.nysmokefree.com/
- · NIH website specifically addressing women's experiences as they become smokefree: https://women.smokefree.gov/
- · Smoke-free MOM text message program: https://women.smokefree.gov/tools-tips-women/text-programs/smokefreemom
- · NYSDOH Smoking Cessation and Pregnancy Campaign: https://www.health.ny.gov/community/pregnancy/smoking_cessation_campaign/
- CDC E-Cigarettes and Pregnancy:
 https://www.cdc.gov/reproductivehealth/maternalinfanthealth/substance-abuse/e-cigarettes-pregnancy.htm



Tobacco Cessation NYSDOH Smoking Cessation and Pregnancy Campaign



https://www.health.ny.gov/community/pregnancy/ smoking cessation campaign/





7 Data Collection Tools







Contents Click on titles/page numbers to go to directly to each section

a. NYSPQC Safe Sleep Project Data Tools	467
i. Data Collection Overview and Sampling Methods	488
ii. Project Measures	489
iii. Documentation of Safe Sleep Education	
i. Form	491
ii. Log	492
iv. Crib Check Tool	493
v. Caregiver Surveys	
i. Caregiver Survey (English)	494
ii. Caregiver Survey (Spanish)	496
vi. Sustain Measure Tools	498
i. Sustain Measure Aggregate Data Collection Tool	499
ii. Sustain Measure Individual Data Collection Worksheet	500
vii. NYSDOH Health Commerce System (HCS)	501
b. NYS Safe Sleep IM CollN Data Tools	
i. Phase One	
i. NYS Safe Sleep IM CoIIN Community-based Organization Project Measures	502
ii. NYS Safe Sleep IM CollN Caregiver Survey (Nov. 2015)	505
ii. Phase Two	
i. Safe Sleep IM CollN Aim and Measurement Strategy	508
ii. NYS Safe Sleep IM CollN Caregiver Survey (Jan. 2019)	515
iii. Roy, A. Data Collection: Caregiver Survey Updates. NYS Safe Sleep IM CollN Coaching Call. January 2019. Intended audience: community-based organizations.	519





Introduction from the NYSPQC Data Team

Data and quality improvement tools are important components of the NYSPQC model. The tools provided in this section and <u>Section 3: Quality Improvement Tools</u> allow data to be consistently collected and analyzed across hospitals and organizations to facilitate your team's learning. Using monthly data to evaluate the improvements your team makes on processes and outcomes is important to know if the changes your team tests and implements result in progress towards your aim.

The data collection tools for the NYSPQC Safe Sleep Project were developed with the help of the NYSPQC Neonatal Clinical Expert Workgroup. The measures and caregiver survey for the community-based NYS Safe Sleep IM CollN were developed in collaboration with the national Safe Sleep IM CollN led by NICHQ. These tools have been vetted and updated throughout the project and modified as facilities expressed the need for changes. The data tools in this section were used by participating hospitals and organizations to achieve desired goals. Additional data collection and quality improvement tools can be found on the NYSPQC website: www.nyspqc.org.





Data Collection and Overview Tools

New York State Perinatal Quality Collaborative Safe Sleep Project

Data Collection Overview and Tools

Revised October 28, 2015

Division of Family Health
New York State Department of Health







Project Measures



NYSPQC Safe Sleep Project Measures

Sampling is allowed for all measures, with a required minimum sample size of at least 20. Hospitals with fewer than 20 births per month are required to submit data on 100% of their population.

1. Percent of medical records with documentation of safe sleep education (from data collected on Form 1. Documentation of Safe Sleep Education) Measure 1 = Number of medical records with documentation of safe sleep education Number of medical records reviewed 2. Percent of infants, sleeping or awake and unattended in crib, in a safe sleep environment (from data collected on Form 2. Crib Check Tool) Measure 2 = Number of infants, sleeping or awake and unattended in crib, positioned supine, in safe clothing, with head of crib flat and crib free of objects Number of cribs audited Measure 2a = Number of infants, sleeping or awake and unattended in crib, positioned supine Number of cribs audited Measure 2b = Number of infants, sleeping or awake and unattended in crib, in a sleep sack, swaddled, or in safe clothing Number of cribs audited Measure 2c = Number of infants, sleeping or awake and unattended in crib, with the head of crib Number of cribs audited Measure 2d = Number of infants, sleeping or awake and unattended in crib, with the crib free of objects Number of cribs audited 3. Percent of caregivers who reported they received information on how to put their baby to sleep safely (from data collected on Form 3. Caregiver Survey)

Number of caregivers who responded "Yes" when asked if they received information on how to put their baby to sleep safely

Number of completed surveys





Revised: December 9, 2015



Project Measures



4. Percent of primary caregivers indicating they understand safe sleep practices (from data	a
collected on Form 3. Caregiver Survey)	

Measure 4 =	Number of primary caregivers indicating they understand safe sleep practices (indicating infant should be alone, on back, in crib, without items in the crib)		
	Number of caregivers who reported they received information on how to put their		
	baby to sleep safely		

Measure 4a =	Number of primary caregivers indicating baby should be put to sleep alone (not in
	bed with adults or other children)
	Number of caregivers who reported they received information on how to put their
	baby to sleep safely

Measure 4b =	Number of primary caregivers indicating baby should be put to sleep on his/her back
	Number of caregivers who reported they received information on how to put their
	baby to sleep safely

Measure 4c =	Number of primary caregivers indicating baby should be put to sleep in a crib,
medsure 40	bassinet or portable crib
	Number of caregivers who reported they received information on how to put their
	baby to sleep safely

Measure 4d =	Number of primary caregivers indicating baby should be put to sleep without items in the crib (i.e., blankets, toys, bumpers, pillows, sleep positioners, etc.)
	Number of caregivers who reported they received information on how to put their
	baby to sleep safely

- Measure 4e = Number of primary caregivers indicating they do not understand safe sleep practices

 Number of caregivers who reported they received information on how to put their baby to sleep safely
- Percent of caregivers indicating they plan to practice safe sleep (from data collected on Form 3. Caregiver Survey)
- Measure 5 = Number of primary caregivers indicating they are "very likely" or "somewhat likely" to practice safe sleep with their infant

 Number of completed surveys

Revised: December 9, 2015







Documentation of Safe Sleep Education - Form



NYSPQC Safe Sleep Project Form 1. Documentation of Safe Sleep Education Form

	 h month, review medical records of mothers or infants for documentation for those discharged home during the month. 	-1
Month and Year	of Discharge:	
Numerator	Number of medical records reviewed for either mothers or infants discharged home following birth hospitalization with documentation of safe sleep education	
Denominator	Number of medical records reviewed for either mothers or infants discharged home following birth hospitalization	

Questions can be directed to NYSPQC@health.ny.gov.

For more information, visit www.NYSPQC.org.







Revised: 9/14/2015

Documentation of Safe Sleep Education - Log

NYSPQC Safe Sleep Project Form 1a. Documentation of Safe Sleep Education Log

Instructions: Each month, review medical records of mothers or infants for documentation of safe sleep education for those discharged home during the month.

For each month of data collection, enter below the medical record number, mark if the record reviewed was from the mother or infant, and if there was documentation of safe sleep education in the medical record.

Once all data is completed, enter the aggregate total into the aggregate data collection tool and submit aggregate totals to the NYSPQC. This data collection tool is optional for internal purposes only, and will not be submitted to the NYSPQC.

Month and Year of Discharge:

Medical Record	Medical F	Record of:	Was there documentation of	Reviewer
Number	Mother	Infant	safe sleep education in the medical record? (Y/N)	Initials
1.				
2.				
3.				
4.				==
5.				
6.				
7.				
8.				
9.				
10.				
11.				
12.				
13.				2.
14.				-
15.			2	a.
16.				
17.				
18.				
19.				
20.				

Questions can be directed to NYSPQC@health.ny.gov.

For more information, visit www.NYSPQC.org.





Revised: 9/14/2015

Revised: 9/14/15

NYSPQC Safe Sleep Project Data Tools **Crib Check Tool**

NYSPQC Safe Sleep Project Form 2. Crib Check Tool

instructions: Each month, review the cribs of at least 20 infants without medical contraindications for safe sleep. Only check infants who are in their crib and either asleep, or awake-and-unattended*.

Sequence Number	3. Unit	4. Infant	5. Infant in Sleep	6. Head of Crib	7. Crib Free of	Initials of
•	(e.g., Rooming-in, Well Baby	Positioned	Sack / Swaddled /	Flat Objects	Objects	Reviewert
	Nursery, Step Down Unit,	Supine	Safe Clothing			
	NICU, etc.)	:	100		100	
		Y or N	Y or N	YorN	Y or N	
1.						
2.						
3.						
4.						
5.						
6.						
7.						
8.						
.6						
10.						
11.						
12.						
13.						
14.						
15.						
16.						
17.						
18.						
19.						21 - 6
20.						

Infants should be counted as awake-and-unattended if the parent/caregiver is not actively engaged with the infant. This field is for internal purposes only, information will not be collected by the NYSPQC.

For more information, visit www.NYSPQC.org







Caregiver Surveys

Caregiver Survey (English)

M	edical Record Number (for facility use only):	Sequence Number: System ID:
	Now York State NYSPOC Perinatal Quality Collaborative	
	NYSPQC Safe Sleep	EX.
	Form 3. Caregiver	Survey
	uctions: This is an anonymous, voluntary survey that is inte ation for caregivers (parents, guardians, etc.). Please comp	이 없는 사람들은 사람들이 되었다. 그 사람들이 가장 아니는 사람들이 되었다. 그런 그리고 그렇게 되었다.
	ospitals where the caregiver is completing the survey indep ber to complete questions 1 through 4.	pendently, it may be helpful for a staff
1	Where is the baby being discharged from (select one):	
1.	Rooming-in mother's room	
	☐ Well Baby Nursery	
	☐ Step Down Unit	
	☐ Neonatal Intensive Care (NICU)	
	Other, please specify:	
2.	Who is completing the survey (select one):	
	☐ A parent/caregiver is completing this survey indepe	endently
	$\hfill\square$ A staff member is administering this survey to the	parent/caregiver
3.	Date of Safe Sleep Education (MM/DD/YYYY):	
4.	Date of Survey (MM/DD/YYYY):	
5.	Caregiver's Race (select all that apply):	
	☐ White/Caucasian	
	☐ Black or African American	
	American Indian or Alaska Native	
	☐ Asian or Pacific Islander	
	☐ Not reported ☐ Other	
6.	Caregiver's Ethnicity (select one):	
	☐ Hispanic	
	☐ Not Hispanic	
	☐ Not reported	
7.	Caregiver's Insurance Status (select all that apply):	
	☐ Private health insurance	
	\square Medicaid or other public insurance	
	☐ TRICARE or other military health care	
	□ No health insurance	
	□ Not reported	
	Other, please specify:	





Caregiver Surveys

Caregiver Survey (English)

Madical Decard Number (for facility on and A	Sequence Number:
Medical Record Number (for facility use only):	System ID:
8. Who is the person taking the survey? (select one)	
□ Mother	
☐ Father	
Grandparent	
☐ Aunt/Uncle	
☐ Foster Parent	
☐ Other, please specify:	
9. Caregiver's Age:years	
5. Categiver's Ageyears	
10. Caregiver's Highest Level of Education (select one):	
☐ Less than high school	
☐ High school graduate	
☐ More than high school	
11. During the infant's hospital stay, did you receive information on ho	w to put your baby to sleep
safely? (select one)	, , , , , , , , , , , , , , , , , , , ,
☐ Yes	
□ No	
☐ I don't know	
12. If you answered "Yes" to question 11, how should you put your bab	by to sleep safely? (select all
that apply). If you did not answer "Yes" to question 11, please skip this	s question.
☐ Alone (not in bed with adults or other children)	
☐ On his/her back	
☐ In a crib, bassinet or portable crib (pack and play)	
☐ Without items in the crib (i.e., blanket, toys, bumpers, pillows,	, sleep positioners, etc.)
☐ I don't know	
13. How likely are you to practice safe sleep with your infant? (select o	ne)
☐ Very likely	
☐ Somewhat likely	
□ Neutral	
☐ Not very likely	
☐ Not at all likely	
14. Are there things that would keep you from practicing safe sleep? (s	alast all that annh Å
No	elect all that apply)
☐ I don't have a crib, bassinet or portable crib (pack and play)	
☐ I don't have space in the home for a crib, bassinet or portable	crib
☐ I don't think that it is important	CIB
I don't believe in it	
☐ I believe in a family bed	
☐ I need more information	
Other, please specify:	

ST. MARY'S HEALTHCARE AMSTERDAM

Safe sleep Caregiver Survey: The surveys help us to recognize when a parent is in need of additional education prior to discharge. We have a 95% rate of parents who understand safe sleep. 5% are parents that are unwilling to adopt the practices.





Caregiver Surveys

Caregiver Survey (Spanish)

Sequence Number:	
System ID:	



Proyecto Sueño sin riesgos del NYSPQC Formulario 3. Encuesta a cuidadores

nejo	ital brinda a quienes tienen a su cargo el cuidado de un bebé (padres, tutores, etc.). Complétela lo r que pueda.
1.	¿Dónde estuvo el bebé antes de que le dieran el alta? La misma habitación que la madre Unidad de Recién Nacidos Sanos Unidad de Terapia Intermedia
	☐ Unidad de Cuidados Intensivos Neonatalas (Neonatal Intensive Care Unit, NICU) ☐ Otro lugar (especifique):
2.	¿Quién completa la encuesta?
	☐ Uno de los padres/un cuidador completa esta encuesta por su cuenta
	☐ Un miembro del personal la completa por los padres/el cuidador
3.	Fecha de la capacitación sobre sueño sin riesgos:
4.	Fecha de la encuesta:
5.	Raza del cuidador (elija todas las opciones que correspondan):
	☐ Blanco/caucásico
	□ Negro o afroamericano
	☐ Indígena de los EE. UU. o nativo de Alaska
	☐ Asiático o habitante de las islas del Pacífico
	☐ No contesta
	□ Otra
6.	Origen étnico del cuidador:
	☐ Hispano
	☐ No hispano
	□ No contesta
7.	Seguro del cuidador:
	☐ Seguro médico privado
	☐ Medicaid u otro seguro público
	☐ TRICARE u otro programa de atención médica para militares
	☐ No tiene seguro médico
	□ No contesta
	☐ Otro (especifique):
	Revised: 9/14/201:







Caregiver Surveys

Caregiver Survey (Spanish)

	Sequence Number:
	System ID:
8. Relación del cuidador con el bebé:	
☐ Madre	
☐ Padre	
☐ Abuelo/a	
☐ Tía/tío	
☐ Padre/madre de acogida	
☐ Otro (especifique):	
9. Edad del cuidador:	
10. Máximo nivel de educación del cuidador:	
☐ Educación inferior a la secundaria	
☐ Educación secundaria completa	
☐ Educación superior a la secundaria	
11. Durante la permanencia del bebé en el hospital, ¿usted reci	bió información sobre cómo dormir a
su bebé?	
□ No	
☐ No sé	
12. Si respondió "Sí" a la pregunta 11, ¿cómo debe dormir a su	
correspondan). Si no respondió "Sí" a la pregunta 11, saltee est	a pregunta.
☐ Solo (no en la cama con adultos ni otros niños)	
☐ Boca arriba	
☐ En su cuna, moisés o en una cuna portátil (practicuna)	
☐ Sin ningún objeto en la cuna (p. ej., mantas, juguetes,	protectores, aimonadas, cojines
posicionadores, etc.)	
□ No sé	
13. ¿Qué tan probable es que usted implemente las pautas de s	sueño sin riesgos con su bebé?
☐ Muy probable	
☐ Probable	
☐ Ni probable ni improbable	
□ No muy probable	
☐ Improbable	
14. ¿Hay algo que le impida implementar las pautas de sueño si	in riesgos? (Marque todas las opciones
que correspondan).	
□ No	
☐ No tengo cuna, moisés ni cuna portátil (practicuna)	-1
☐ En mi casa no tengo espacio para una cuna, un moisés	ni una cuna portatii
☐ No creo que eso sea importante	
□ No creo en eso	
☐ Creo en la cama familiar	
☐ Necesito más información	
☐ Otro (especifique):	





Sustain Measure Tools

Sustain Tool

Description: Modeling infant safe sleep during the birth hospitalization is essential to educating parents on the behaviors that should be practiced in the home environment. As a means of assessing ongoing improvement and sustainment of infant safe sleep practices, the NYSPQC continued data collection for one project measure beyond the project period, from August 2017 to October 2018. This project measure was related to the Crib Check Tool, and was the percent of infants, sleeping or awake-and-unattended in crib, in a safe sleep environment.

ALICE HYDE MEDICAL CENTER

Over the course of the NYSPQC Safe Sleep Project, our safe sleep data results have improved. We learned that many parents were not aware that safe sleep is more than putting the baby on their back to sleep. The data we collected showed us where we needed to improve to ensure that safe sleep practices were a priority in parent education. Using the NYSDOH safe sleep resources to educate parents through this project has improved understanding of safe sleep practices.

WHITE PLAINS HOSPITAL



Our nursing staff as well as support staff are hardwired in educating their patients about safe sleep practices. The safety handout, as well as the safety poster, are part of the admission process and used during rounds. We have added a safe sleep education check box in the teaching record to ensure consistent documentation is taking place daily as well as on discharge. **During staff meetings**, staff are informed about our monthly safe sleep data results and it is posted on our unit display board.





Sustain Measure Tools

Sustain Measure Aggregate Data Collection Tool

Project Perinatal Quality Collaborative

New York State Perinatal Quality Collaborative Safe Sleep Project

ATTACHMENT 1 - Safe Sleep Sustain Measure Aggregate Data Collection Tool

Instructions: Each month, review the cribs of at least 20 infants without medical contraindications for safe sleep. Only audit the sleeping environment of infants who are in their cribs, and either asleep or awake-and-unattended*. Please provide aggregate numbers, as applicable, for each unit where an audit occurred, as shown below (well-baby, rooming-in, stepdown, NICU). The number of audits should total to at least 20 cribs audited per month. This form is used to collect aggregate data to be submitted via the NYSDOH Health Commerce System.

Year:	Month:	
Total		
The state of the s	er of Cribs Audited in ALL UNITS	
Well-baby Ur	Total control of the second control of the s	1
	er of Cribs Audited	
	er of Infants in a Safe Sleep Environment**	
	nfants Positioned Supine	
	nfants in Sleep Sack / Swaddled / Safe Clothing	
	nfants with the Head of Crib Flat	
Number of I	nfants with the Crib Free of Objects	
Rooming-in		
Total Numb	er of Cribs Audited	
Total Numb	er of Infants in a Safe Sleep Environment**	
Number of I	nfants Positioned Supine	
Number of I	nfants in Sleep Sack / Swaddled / Safe Clothing	
Number of I	nfants with the Head of Crib Flat	
Number of I	nfants with the Crib Free of Objects	
Stepdown Ur	-1+	
	er of Cribs Audited	T
Total Numb	er of Infants in a Safe Sleep Environment**	
	nfants Positioned Supine	
	nfants in Sleep Sack / Swaddled / Safe Clothing	
	nfants with the Head of Crib Flat	
Number of I	nfants with the Crib Free of Objects	
	ensive Care Unit (NICU)	
	er of Cribs Audited	
	er of Infants in a Safe Sleep Environment**	
Ar economic process and	nfants Positioned Supine	
	nfants in Sleep Sack / Swaddled / Safe Clothing	
	nfants with the Head of Crib Flat	
	nfants with the Crib Free of Objects	
	be counted as awake-and-unattended if the parent/caregories for wironment is defined as meeting all four components of safety.	







Revised: August 31, 2017

Sustain Measure Tools

Sustain Measure Individual Data Collection Worksheet

New York State Perinatal Quality Collaborative Safe Sleep Project

ATTACHMENT 2 - Safe Sleep Sustain Measure Individual Data Collection Excel Worksheet

Instructions: Each month, review the cribs of at least 20 infants without medical contraindications for safe sleep. Only audit the sleeping environment of infants who are in their cribs, and either asleep or awake-and-unattended*. Enter the information below for each infant audited. For the unit type, select the unit where the audit occurred from the dropdown list of options (well-baby, rooming-in, stepdown, NICU). For each component of safe sleep, either select from the dropdown box or enter "Y" or "N". The total number of infants in a safe sleep environment will automatically populate with a "Y" if all four components of safe sleep occurred. If one or more of the safe sleep components did not occur, the "In a Safe Sleep Environment" column will remain blank. Please note, the totals by unit will automatically populate at the bottom. Once data collection for the month is complete, report the totals in the "NYSPQC Safe Sleep Sustain Measure Form" on the NYSDOH Health Commerce System.

Year:		Month:			
Unit Type (Select from dropdown in cells below)	Infant Positioned Supine Y or N	Infant in Safe Clothing Y or N	Head of Crib Flat Y or N	Crib Free of Objects Y or N	In a Safe Sleep Environment** Y or N
		2		2	
FOTAL – Well baby nursery	0	0	0	0	
OTAL – Rooming-in	0	0	0	0	
TOTAL – Step Down	0	0	0	0	
TOTAL – NICU	0	0	0	0	

^{*}Infants should be counted as awake-and-unattended if the parent/caregiver is not actively engaged with the infant.

 $\label{thm:continuous} \textbf{Use of this form is optional to assist with aggregating data for the Sustain Measure Aggregate Data Collection Form. } \\$

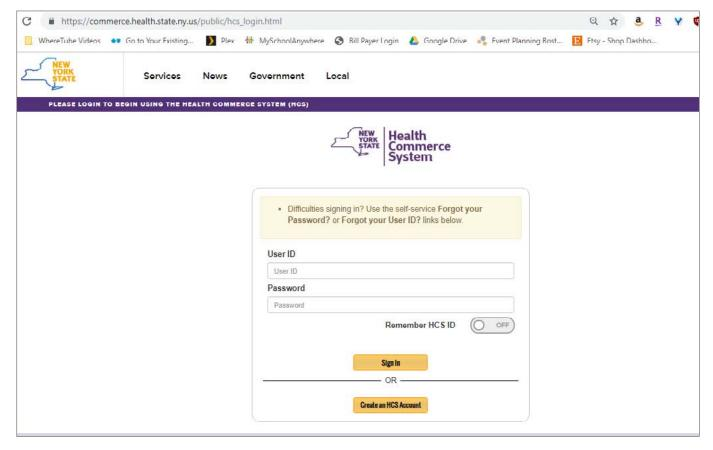
Revised: 8/31/2017





^{**}Safe sleep environment is defined as meeting all four components of safe sleep (supine, safe clothing, head of crib flat, crib free of objects).

NYSDOH Health Commerce System (HCS)



https://commerce.health.state.ny.us/public/hcs_login.html







NYS Safe Sleep IM CollN Data Tools

Measures

NYS Safe Sleep IM CollN Community-based Organization Project Measures

NYS IM-CoIIN Safe Sleep Project Community Caregiver Survey Measures

Measure Name	Numerator	Denominator	Data Collection
Infant Sleeps on Back	Number of primary infant caregivers that respond that their baby is "most often" laid to sleep on his or her back	Number of primary infant caregivers answering the question	1. In which <i>one</i> position do you <i>most often</i> lay your new baby down to sleep <i>now</i> ? Check ONE answer. On his or her side On his or her back On his or her stomach
Infant Sleeps Alone-Always	Number of primary infant caregivers that respond that in the last 2 weeks their baby "always" slept alone in his or her own crib or bed	Number of primary infant caregivers answering the question	2. In the past 2 weeks, how often has your new baby slept alone in his or her own crib, bassinet, or pack and play? Always Often Sometimes Rarely Never
Infant Sleeps Alone-Always or Often	Number of primary infant caregivers that respond that in the last 2 weeks their baby "always" or "often" slept alone in his or her own crib or bed	Number of primary infant caregivers answering the question	2. In the past 2 weeks, how often has your new baby slept alone in his or her own crib, bassinet, or pack and play? Always Often Sometimes Rarely Never
Infant Room Sharing	Number of primary infant caregivers that respond "yes" to the question: when your new baby sleeps alone, is his or her crib or bed in the same room where you	Number of primary infant caregivers answering the question	3. When your new baby sleeps alone at night, is his or her crib, bassinet, or pack and play in the same room where <u>you</u> sleep? No Yes





NYS Safe Sleep IM CollN Data Tools

Measures

NYS Safe Sleep IM CollN Community-based Organization Project Measures

	sleep?		
Infant Sleeps in Crib (Infant sleeps in crib, bassinet, or pack and play)	Number of primary infant caregivers that respond "yes" to the question choice of "in a crib, bassinet or pack and play"	Number of primary infant caregivers answering the question	4a. Please tell us which things describe how your new baby <u>usually</u> slept during the past 2 weeks. For each item, check No if it didn't apply to your baby in the past 2 weeks or Yes if it did. In a crib, bassinette, or pack and play: No, Yes
Infant does not Sleep in places other than Crib	Number of "no" responses to each of the three safe sleep location questions	Total number of safe sleep location opportunities among the total sample	4b,c,d. Please tell us which things describe how your new baby <u>usually</u> slept during the past 2 weeks. For each item, check No if it didn't apply to your baby in the past 2 weeks or Yes if it did. On a twin or larger mattress or bed: No, Yes On a couch, sofa, futon, or armchair: No, Yes In an infant car seat or swing: No, Yes
Crib/Bassinet Sleep Environment	Number of "no" responses to each of the four safe sleep crib/bassinette environment questions	Total number of safe sleep crib/bassinet environment opportunities among the total sample	4e, f, g, h, i. Please tell us which things describe how your new baby <u>usually</u> slept during the past 2 weeks. For each item, check No if it didn't apply to your baby in the past 2 weeks or Yes if it did. With a thick blanket, like a quilt or comforter: No, Yes With a thin blanket, like a receiving blanket: No, Yes In a sleeper sack or wearable blanket With toys, pillows or cushions, including nursing pillows: No, Yes With bumper pads (mesh or non-mesh): No, Yes





NYS Safe Sleep IM CollN Data Tools

Measures

NYS Safe Sleep IM CollN Community-based Organization Project Measures

Provider Safe Sleep Recommendations	Total number of "yes" responses to each of the four provider recommendatio ns on safe sleep	Total number of provider recommendation opportunities among the total sample	5. Which of the following things did a doctor, nurse or other health care worker recommend about how your new baby should sleep? Check ALL that apply. Place your baby on his or her back to sleep Place your baby to sleep in a crib, bassinet, or pack and play Place your baby's crib or bed in your room What things should and should not go in bed with your baby Health care provider did not make
Infant is not Bed Sharing	Number of primary infant caregivers that respond "no" to the question: does your new baby ever share a sleep surface with a sibling, adult or pet?	Number of primary infant caregivers answering the question	recommendations 6. Does your new baby ever share a sleep surface with a sibling, adult or pet? No Yes
Infant does not Sleep in places other than Crib	Number of primary infant caregivers that respond "no" to the question: does your new baby ever sleep in a bed, couch, recliner or other?	Number of primary infant caregivers answering the question	7. Does your new baby ever sleep in a bed couch, recliner or other? No Yes



Phase One Survey

NYS Safe Sleep IM CollN Caregiver Survey (Nov. 2015)

		Safe Sleep Project Caregiver Survey	:
Organiza	ation Information:		
1. Organiza	ation Name:		
2. Name of	f staff conducting survey:		
3. Date of	survey:		
4. Date of	first post-partum safe sleep education	:	
	s first post-partum safe sleep educatio Individual session Group session	on performed?	
above?	caregiver received post-partum safe sl Yes No Unknown ss, how many?	•	ion to the initial session dated
	er/Infant Information: ate of Birth (Month/Day/Year):		
	er Insurance Status: Private health insurance Medicaid or other public insurance TRICARE or other military health care No Health Insurance Other, please specify:		
	er Race (Please Select All that Apply): White/Caucasian Black or African American American Indian or Alaska Native Asian or Pacific Islander None identified Other		
	ver Ethnicity: Hispanic Not Hispanic Not Identified		
		1	Revised 11/24/2015







Phase One Survey

NYS Safe Sleep IM CollN Caregiver Survey (Nov. 2015)

NYS IM-CollN Safe Sleep Project
Community Caregiver Survey
11. Caregiver's Relation to Infant:
☐ Mother
☐ Father
☐ Grandparent
□ Aunt/Uncle
□ Foster Parent
Other, please specify:
12. Age of Caregiver:
13. Education of Caregiver:
☐ Less than High school
☐ High School Graduate
☐ More than High School
Sleep Questions:
44 to which are a silicon to constant for the constant of the decrease of the constant of the
14. In which one position do you <u>most often</u> lay your new baby down to sleep now? Check ONE answer.
On his or her side
□ On his or her back
□ On his or her stomach
15. In the <u>past 2 weeks</u> , how often has your new baby slept alone in his or her own crib, bassinet, or
pack and play? □ Always
□ Often
□ Sometimes
☐ Rarely
□ Never
16. When your new baby sleeps alone, is his or her crib, bassinet or pack and play in the same room
where you sleep?
□ No
☐ Yes
2 Revised 11/24/2015





Phase One Survey

NYS Safe Sleep IM CollN Caregiver Survey (Nov. 2015)

		NYS IM-CollN	Safe Sleep Project	ct	
		Community	Caregiver Survey	t.	
		ease tell us which things describe how you			past 2 weeks. For
e	each it	tem, check No if it didn't apply to your baby	in the past 2 weeks o		Ves
	-1	In a seil. Inserinat as week and place		No	Yes
	aj	In a crib, bassinet, or pack and play	. b. a aba k		
		b1) In a box, empty drawer or laundre b2) If the answer to (b1) is "Yes":			Ш
		laundry basket have a tightly-fitti		П	П
	c)	On a twin or larger mattress or bed	iig iiiacaess:	ñ	ñ
		On a couch, sofa, futon, or armchair		ñ	n n
		In an infant car seat, stroller or swing		ñ	
		With a thick blanket, like a quilt or comfo	rter	ī	
		With a thin blanket, like a receiving blank		Ä	П
	-	In a sleeping sack, wearable blanket or or			П
		With toys, pillows or cushions, including r	and the second of the second of the second		
		With bumper pads (mesh or non-mesh)	idising pillows	H	ñ
	17	with bumper pads (mesh or non-mesh)			
1	18. Do	es your new baby ever share a sleep surfa	ce with a sibling, adul	It or pet?	
		□ No			
		☐ Yes			
1	19. Do	es your new baby ever sleep in a bed, cou	ch, recliner or other s	urface*?	
		□ No □ Yes			
		* other surface refers to another non-safe	e sleen snace		
		other surface refers to another non-sain	e sieep space		
2	20. WI	hich of the following things did a doctor, n	urse or other health c	are worker rec	ommend about
	ho	ow your new baby should sleep? Check ALL	that apply.		
		 Place your baby on his or her back to s 	sleep		
		 Place your baby to sleep in a crib, base 		,	
		☐ Place your baby's crib or bed in your r			
		☐ What things should and should not go		/	
		A health care worker did not make anOther, please specify:	y recommendations		
		Utilet, please specify.			
			3	Rev	rised 11/24/2015





Phase Two

Safe Sleep IM CollN Aim and Measurement Strategy





IM CollN Safe Sleep SMART Aim:

By 2020, the IM Colin Team will decrease SUID rates by \geq 10% across four states by increasing adoption of the ABCs of safe sleep (alone, on back, in crib). States reporting racial disparities among sleep-related deaths at baseline will reduce disparities by \geq 5%.

Outcome Measures:

A. Annual CollN Wide Measures by Race/Ethnicity

- 1. Infant Mortality Rate
- 2. Neonatal Mortality Rate
- 3. Post neonatal Mortality Rate
- 4. SUID Mortality Rate
- 5. Preterm-related Mortality rate
- 6. Preterm Birth Rate

B. Quarterly (Provisional) SUID Mortality Rate by Race/Ethnicity

Process Measures:

C. Quality Improvement Measures

- 1. Percentage of infants sleeping on back
- 2. Percentage of infants sleeping alone-always
- 3. Percentage of infants sleeping in crib

D. Optional measures

- 1. Percentage of infants sleeping in a safe crib/bassinet environment
- 2. Percentage of infants room sharing
- 3. Provider recommendations
- 4. Hospital safe sleep practices
- 5. Safe sleep discussions
- 6. Intention to practice safe sleep
- 7. Breastfeeding (Balancing Measure)







Phase Two

Safe Sleep IM CollN Aim and Measurement Strategy





Measure Definitions, Data Collection/submission Plan:

Outcome Measures:

Me	easures	Measure Name	Numerator	Denominator	Data Source	Data Collection/ Submission
1.	Infant Mortality Rate	CW1	Total number of resident infant deaths in first year of life	Total number of resident live births in same period (reported per 1,000 births)	State Vital Statistics Birth and Death Files	Annual by Race/ethnicity
2.	Neonatal Mortality Rate	CW2	Total number of resident deaths among neonates between 0 and 27 days old	Total number of resident live births in same period (reported per 1,000 births)	State Vital Statistics Birth and Death Files	Annual by Race/ethnicity
3.	Postneonatal Mortality Rate	CW3	Total number of resident deaths among infants between 28 days up to one year of age	Total number of resident live births in same period (reported per 1,000 births)	State Vital Statistics Birth and Death Files	Annual by Race/ethnicity
4.	SUID Mortality Rate	CW4	Total number of resident infant deaths before one year of age with underlying cause of SUID (R95, R99, W75)	Total number of resident live births in same period (reported per 100,000 births)	State Vital Statistics Birth and Death Files	Annual by Race/ethnicity
5.	Preterm-Related Mortality Rate	CW5	Total number of resident infant deaths before one year of age with underlying cause of a preterm-related condition	Total number of resident live births in same period (reported per 100,000 births)	State Vital Statistics Birth and Death Files	Annual by Race/ethnicity
6.	Preterm Birth Rate	CW6	Number of resident infants born prior to 37 weeks gestational age	Total number of resident live births in same period	State Vital Statistics Birth Files	Annual by Race/ethnicity

2







Phase Two

Safe Sleep IM CollN Aim and Measurement Strategy





Measure	Measur e Name	Numerator	Denominator	Data Source	Data Collection/ Submission
SUID Mortality Rate	Provision al SUID Mortality Rate	Total number of resident infant deaths before one year of age with underlying cause of SUID (R95, R99, W75)	Total number of resident live births in same period (reported per 100,000 births)	State Vital Statistics Birth and Death Files	Quarterly by Race/ethnicity Q1: Jan-Mar Q2: Apr-Jun Q3:Jul-Sep Q4:Oct-Dec Recommended submission date for 20th day of each Quarter, Q1: June 20th, Q2: Sep 20th, Q3: Dec 20th, Q4: Mar 20th

Process Measures:

Measures	Measure Name	Numerator	Denominator	Data Source	Data Collection/submission
Percentage of infants sleeping on back	SS-PQI1	Number of primary infant caregivers that respond that their baby is "most often" laid to sleep on his or her back	Number of primary infant caregivers answering the question	Each month ask the survey question below to a sample of 20 primary infant caregivers (or a 100% of caregivers if population is less than 20) with a child less than one year of age within pilot sites. OBs or pediatricians would sample from their clients with a child less than one year of age who had a visit in the previous month. Hospitals sample from mothers discharged the previous month. Conduct the survey via telephone or during a client encounter. Survey question: In which one position do you most often lay your baby down to sleep now? Check one answer On his or her side On his or her back On his or her stomach	Monthly Baseline data starting March 2018 Recommended submission date for 20t day of each month

3







Phase Two

Safe Sleep IM CollN Aim and Measurement Strategy

Percentage of	SS- PQI1	Number of primary	Number of	Each month ask the survey question below to a	Monthly
infants sleeping alone-always	33- PQII	infant caregivers that respond that in the last 2 weeks their baby "always" slept alone in his or her own crib or bed	primary infant caregivers answering the question	sample of 20 primary infant caregivers (or a 100% of primary infant caregivers if population is less than 20) with a child less than one year of age within pilot sites. OBs or pediatricians would sample from their clients with a child less than one year of age who had a visit in the previous month. Hospitals sample from mothers discharged the previous month. Conduct the survey via telephone or during a client encounter. Survey question: In the past 2 weeks, how often has your new baby slept alone in his or her own crib or bed? Check one answer. Always Often Sometimes Rarely Never	Baseline data starting March 2018 Recommended submission date for 20th day of each month
Percentage of infants sleeping in crib	SS- PQI1	Number of primary infant caregivers that respond "yes" to the question choice of "in a crib, bassinette or pack 'n play'	Number of primary infant caregivers answering the question	Each month ask the survey question below to a sample of 20 primary infant caregivers (or a 100% of primary infant caregivers (or a 100% of primary infant caregivers if population is less than 20) with a child less than one year of age within pilot sites. OBs or pediatricians would sample from their clients with a child less than one year of age who had a visit in the previous month. Hospitals sample from mothers discharged the previous month. Conduct the survey via telephone or during a client encounter. Survey question: Please tell us how your new baby most often slept in the past 2 weeks. For each item, check No if it doesn't usually apply to your baby or Yes if it does. In a crib, bassinette, or pack 'n play: No, Yes On a twin or larger mattress or bed: No, Yes On a couch, sofa, or armchair: No, Yes	Monthly Baseline data starting March 2018 Recommended submission date for 20t day of each month







Phase Two

Safe Sleep IM CollN Aim and Measurement Strategy

National Institute for Children's Health Quality	SAFE SLEEP Collaborative Improvement and Innovation Network to Reduce Infant Mortality
	☐ In a sleeping sack or wearable blanket: No, Yes ☐ With a blanket: No, Yes ☐ With toys, cushions, or pillows, including nursing pillows: No, Yes ☐ With crib bumper pads (mesh or non -mesh): No, Yes
	This list might vary by state.

Optional Measures:

Measures	Measure Name	Numerator	Denominator	Data Source	Data Collection/submission
Percentage of infants sleeping in a safe crib/bassinet environment	SS-PO1	Number of "no" responses to each of the 3 safe sleep crib/bassinette environment questions *Example numerator for sample of 20: 12 caregivers report 3 "no"=36 6 caregivers report 2 "no"= 12 2 caregivers report 0 "no"= 0 Total for numerator = 48	Total number of safe sleep crib/bassinet environment opportunities among the total sample *Example denominator for sample of 20 = 60 (3 opportunities X 20 caregivers = 60)	Each month ask the survey question below to a sample of 20 primary infant caregivers (or a 100% of primary infant caregivers if population is less than 20) with a child less than one year of age within pilot sites. OBs or pediatricians would sample from their clients with a child less than one year of age who had a visit in the previous month. Hospitals sample from mothers discharged the previous month. Conduct the survey via telephone or during a client encounter Survey question: Please tell us how your new baby most often slept in the past 2 weeks. For each item, check No if it doesn't usually apply to your baby or Yes if it does. With a blanket: No, Yes With toys, cushions, or pillows, including nursing pillows: No, Yes With crib bumper pads (mesh or non-mesh): No, Yes	Monthly Baseline data starting March 2018 Recommended submission date for 20th day of each month

5







Phase Two

Safe Sleep IM CollN Aim and Measurement Strategy

V ati	onal institute ren's Health Qu	for			Collaborative Improvement and Innovation Network to Reduce Infant Mortality	
2.	Percentage of infants room sharing	SS-PO2:	Number of primary infant caregivers that respond "yes" to the question: when your new baby sleeps alone, is his or her crib or bed in the same room where you sleep?	Total of primary infant caregivers answering the question	Each month ask the survey question below to a sample of 20 primary infant caregivers (or a 100% of primary infant caregivers if population is less than 20) with a child less than one year of age within pilot sites. OBs or pediatricians would sample from their clients with a child less than one year of age who had a visit in the previous month. Hospitals sample from mothers discharged the previous month. Conduct the survey via telephone or during a client encounter. Survey question: When your new baby sleeps alone, is his or her crib or bed in the same room where you sleep? No	Monthly Baseline data starting March 2018 Recommended submission date for 20t day of each month
3.	Provider Safe Sleep Recommendat ions	SS-PO3:	Total number of "yes" responses to each of the 4 provider recommendations on safe sleep *Example numerator for sample of 20: 10 caregivers report 4 "yes" responses = 40 4 caregivers report 2 "yes" responses =8 6 caregivers report 0 "yes" responses = 0 Total for numerator = 48	Total number of provider recommendation opportunities among the total sample *Example denominator for sample of 20 = 80 (4 opportunities X 20 patients = 80)	Each month ask the survey question below to a sample of 20 primary infant caregivers (or a 100% of parents if population is less than 20) with a child less than one year of age within pilot sites. OBs or pediatricians would sample from their clients with a child less than one year of age who had a visit in the previous month. Hospitals sample from mothers discharged the previous month. Conduct the survey via telephone or during a client encounter. Survey question: Did a doctor, nurse, or other health care worker tell you any of the following things? For each thing, check No if they did not tell you, or Yes if they did. Place my baby on his or her back to sleep Place my baby to sleep in a crib, bassinet or pack 'n play Place my baby's crib or bed in my room	Monthly Baseline data starting March 2018 Recommended submission date for 20 day of each month







6

Phase Two

Safe Sleep IM CollN Aim and Measurement Strategy

NICH National institut Children's Health Q	e for uality			SAFE SLEED Collaborative Improvement and Innovation Network to Reduce Infant Mortality	
				What things should and should not go in bed with my baby	
4. Hospital Safe Sleep Practices	SS-PO4:	Number of infants without medical contraindication sleeping on their back and in a crib or bassinet without extra bedding	Total number of infants sampled	Each month sample 20 infants in NICU, nursery and/or rooming-in using a crib audit tool and check if the infant is: (1) sleeping on back (2) in a crib/bassinet without extra bedding	Monthly Baseline data starting March 2018 Recommended submission date for 20th day of each month
5. Safe Sleep Discussion	SS-PO5:	Number of infants/primary caregivers/clients that have a documented safe sleep discussion in their record	Total number of infants/primary caregivers/clients sampled	Hospitals: Each month sample the medical records of 20 mothers that were discharged in the previous month and check if a safe sleep discussion was documented in medical record Clinics: Each month sample the medical records of 20 patients under one year of age (pediatricians) or who are primary caregivers of infants under one year of age (OBs/PCPs) who had a visit in the previous month and check if a safe sleep discussion was documented in the medical record Home visiting or other state agency: Each month sample the records of 20 clients who are primary caregivers of infants under one year of age and check if a safe sleep discussion was documented in the record	Monthly Baseline data starting March 2018 Recommended submission date for 20th day of each month
6. Intention to Practice Safe Sleep	SS-PO6:	Number of primary caregivers of infants who answer 7 or higher to both questions: "how confident are you that you will practice safe sleep with your infant and how important is it for you to practice safe sleep with your infant"	Total number of primary caregiver of infants answering both questions	Hospitals: Each month sample 20 mothers being discharged and ask them: (1)On a scale from 0-10, how important is it for you to practice safe sleep with your infant? (2)On a scale from 0-10, how confident are you that you will practice safe sleep with your infant? Clinics: Each month sample 20 primary caregivers of patients under one year of age (pediatricians) or who are primary caregivers of infants under one year of age (OBs/PCPs) who had a visit in the previous month and ask them: (1)On a scale from 0-10, how important is it for you to practice safe sleep with your infant? (2)On a scale from 0-10, how confident are you that you will practice safe sleep with your infant?	Monthly Baseline data starting March 2018 Recommended submission date for 20th day of each month
7. Breastfeeding (Balancing Measure)	SS-PO7:	Number of primary infant caregivers who report that their infants are currently breastfed	Total number of primary infant caregivers responding	Survey of infant primary caregivers during the 6 month visit Each month ask the survey question below to a sample of 20 primary infant caregivers (or a 100% of infant primary caregivers if population is less than 20) whose child has their 6 month visit during the current month. Conduct the survey via telephone or during a client encounter. Survey question: Are you currently breastfeeding or feeding pumped milk to your new baby?	Monthly Baseline data starting March 2018 Recommended submission date for 20th day of each month



Phase Two

NYS Safe Sleep IM CollN Caregiver Survey effective (October 2019)

Organization Information:		
L. Organization Name:		
2. Name of staff conducting survey:		
3. Date of survey:		
H. When was safe sleep education delived Prenatally Postpartum H. How was the education delivered by Individually Group setting		
Group setting		
Primary Caregiver/Infant Info	rmation Demograp	hics
Infant Date of Birth (Month/Day/Year	r): Age of Prir	nary Caregiver:
Primary Caregiver's Relation to Infant: Mother Father Grandparent Aunt/Uncle Foster Parent Other, please specify:	Primary Caregiver's Language: English Other, please specify:	Primary Caregiver's Insurance Status: Private health insurance Medicaid or other public insurance TRICARE or other military health care No Health Insurance Other, please specify:







Phase Two Survey

NYS Safe Sleep IM CollN Caregiver Survey (October 2019)

NYS Safe Sleep IM-CoIIN Community Caregiver Survey Sleep Questions: To be answered by primary caregiver		
1.	Did you receive education on the ABCs of Safe Sleep in the hospital when you had your baby? Yes No N/A	
2.	Did you receive any of the following safe sleep resources from our organization? Pack and play Sleeping sack, wearable blanket or one-piece sleeper Sleep Baby Safe and Snug board book NYSDOH safe sleep materials (i.e. brochure, magnet, mirror cling) Other: None	
3.	Which of the following things did a doctor, nurse, home visitor or other health care worker recommend about how your new baby should sleep? Check ALL that apply. Place your baby on his or her back to sleep Place your baby to sleep in a crib, bassinet, or pack and play Place your baby's crib or bed in your room What things should and should not go in bed with your baby A health care worker did not make any recommendations Other, please specify:	
4.	Who do you trust most for information on how to care for your baby? (Please select one answer choice) Doctor Nurse Home Visitor Grandparent Other family member Friend Other, please specify:	
5.	In which one position do you most often lay your new baby down to sleep now? Check ONE answer. On his or her side On his or her back On his or her stomach	
6.	Why do you place your baby in this position to sleep? (Check all that apply) Reduces the risk of Sudden Infant Death Syndrome (SIDS) Afraid of baby vomiting, choking or spitting up Baby comforts and stops crying Taught to do that Other, please specify (for choices other than back):	
	2 Revised: 10/31/2019	







Phase Two Survey

NYS Safe Sleep IM CollN Caregiver Survey (October 2019)

	NYS Safe Sleep IM-CollN Community Caregiver Surv		
	,	•	
7.	In the past two weeks, how often has your new baby slept items) in his or her own crib, bassinet, or pack and play? Always (100%) Often (50%-99%) Sometimes (25%-49%) Rarely (1%-24%) Never (0%)	alone (witho	ut people or loose
8.	When your new baby sleeps alone, is he or she in the same Yes No N/A	eroom as you	?
9.	Does your new baby ever sleep with an adult who is sleeping asleep with baby, or nighttime sleep)? Yes No	ng (this includ	des napping, falling
10.	Please tell us which of these options describe how your new during the past two weeks. For each item, check Yes if it ap weeks or No if it did not.		17 171
-1	In a suite bessinsk as used and also	Yes	No
	In a crib, bassinet, or pack and play In a box, empty drawer or laundry basket b1) If the answer to b is "Yes": Does the box, drawer or laundry basket have a tightly-fitting mattress?		
c)	On a twin or larger mattress or bed		
d)	On a couch, sofa, futon, armchair, or recliner		
	In an infant car seat, stroller or swing		
	With a thick blanket, like a quilt or comforter		
f)			1.1
f) g)	With a thin blanket, like a receiving blanket		H
f) g) h)	With a thin blanket, like a receiving blanket In a sleeping sack, wearable blanket or one-piece sleeper		
f) g) h) i)	With a thin blanket, like a receiving blanket In a sleeping sack, wearable blanket or one-piece sleeper With toys, pillows or cushions, including nursing pillows		
f) g) h) i)	With a thin blanket, like a receiving blanket In a sleeping sack, wearable blanket or one-piece sleeper		
f) g) h) i) j) k)	With a thin blanket, like a receiving blanket In a sleeping sack, wearable blanket or one-piece sleeper With toys, pillows or cushions, including nursing pillows With bumper pads (mesh or non-mesh)		







Phase Two Survey

NYS Safe Sleep IM CollN Caregiver Survey (October 2019)

NYS Safe Sleep IM-CollN Community Caregiver Survey			
Community	Caregiver Survey		
12. Is the baby currently being breastfed?			
☐ Yes, exclusively			
☐ Yes, sometimes ☐ No			
L 110			
13. Do you smoke tobacco or use vaping pro	oducts?		
□ Yes			
□ No			
13a. If yes, are you interested in informatio	n about quitting?		
☐ Yes, share information now			
□ No, already have the information			
□ No, not now but might want more info	ormation at our next visit		
☐ No, not interested			
14. Do others in your household smoke tob	acco or use vaping products?		
☐ Yes			
□ No			
14a. If yes, are others in the household inte	rested in information about quitting?		
☐ Yes, share information now			
☐ No, already have the information			
☐ No, not now but might want more info	ormation at our next visit		
☐ No, not interested			
	4 Revised: 10/31/2019		






Phase Two Survey Roy, A. Data Collection: Caregiver Survey Updates. NYS Safe Sleep IM Colln Coaching Call. January 2019. Intended audience: community-based organizations.




Data Collection Guidelines Key Takeaways The Caregiver Survey should only be given to women after they have had a baby, and, ideally, 30-60 days after delivery (new clients with infants >60 days to under one year are eligible) The survey should be given only to women who have received safe sleep education from your organization If safe sleep education is provided before delivery, conduct the survey 30-60 days after delivery If safe sleep education is provided after delivery, conduct the survey at least two weeks after the most recent safe sleep education and aim for 30-60 days after delivery (new clients with infants >60 days to under one are eligible) Caregiver surveys can be conducted in-person or by phone

Changes to the Caregiver Survey Organization Information Added questions 4 and 5 to gain more information regarding the safe sleep education provided by your organization. Q4: When was safe sleep education delivered by this agency (check all that apply): Prenatally/Postpartum Q5: How was the education delivered by this agency (check all that apply): Individually/Group Setting Removed date of first post-partum safe sleep education.



Reminders Sleep Questions Question 4 – Who do you trust most for information on how to care for your baby? Select one answer choice







Phase Two Survey Roy, A. Data Collection: Caregiver Survey Updates. NYS Safe Sleep IM CollN Coaching Call. January 2019. Intended audience: community-based organizations.

FAQ

Q: For question 4, can nothing be checked? If the staff never delivered safe sleep education during pregnancy and haven't yet given the education postpartum (for example if they just began working with the client)? And then from there should they deliver the safe sleep education and then do the survey again in 2 weeks?

A: One of the answers to question 4 must be checked since all clients must receive safe sleep education from your agency prior to taking the survey. If the client did not receive education from your agency prenatally, your agency will need to deliver postpartum education. Then you can follow up to complete the survey at least two weeks after the education. The same client should not take the survey more than once.



FAQ

Q: If the home visitor begins working with someone who has given birth more than 60 days ago, should the home visitor meet with the client and administer the safe sleep education and then contact the client 2 weeks from then to do the survey?

A: You can survey new clients who delivered more than 60 days previously, as long as the infant is under one year of age. Education would need to be delivered by your agency, then the survey can be completed at least two weeks later. The 30-60 days is a guideline for the recommended timeframe, but we will accept surveys outside of that timeframe.



Caregiver Survey Data Collection Process

After safe sleep education is provided by your organization:

- · CBO staff identify clients eligible for survey
- CBO staff complete the survey with eligible clients during the postpartum period
 - Target timeframe: 30-60 days after delivery
 - For clients who received postpartum education, at least 2 weeks since most recent education
- Monthly Goal: CBOs conduct at least 20 infant caregiver surveys per site or 100% if fewer than 20 eligible clients that month

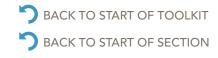












Breastfeeding and Safe Sleep

Feldman-Winter, L, Goldsmith, J. Safe Sleep and Skin-to-Skin Care in the Neonatal Period for Healthy Term Newborns. Pediatrics. 2016;138(3):e20161889-e20161889. doi:10.1542/peds.2016-1889.

Hauck, FR, Thompson, J, Tanabe, KO, Moon, RY, Vennemann, MM. Breastfeeding and Reduced Risk of Sudden Infant Death Syndrome: A Meta-analysis. Pediatrics. 2011;128:000. doi:10.1542/peds.2010-3000.

Thompson, JM, et al. Duration of Breastfeeding and Risk of SIDS: An Individual Participant Data Meta-analysis. Pediatrics. 2017; 140(5), e20171324.

Vennemann, MM, et al. Does breastfeeding reduce the risk of sudden infant death syndrome? Pediatrics. 2009;123(3), e406-10. doi: 10.1542/peds.2008-2145.

Hospital Neonatal ICU Safe Sleep Practices and Policies

Gelfer, P, Cameron, R, Masters, K, Kennedy, K. A. Integrating 'back to sleep' recommendations into neonatal ICU practice. Pediatrics. 2013;131(4), 1264.

Hwang, S, O'Sullivan, A, Fitzgerald, E, Melvin, P, Gorman, T, & Fiascone, JM. Implementation of safe sleep practices in the neonatal intensive care unit. J Perinatol. 2015;35(10), 862-6.

McMullen, S. Transitioning premature infants supine: state of the science. MCN Am J Matern Child Nurs. 2013;38(1), 8-12.

McMullen, S, Fioravant, I, Brown, K, & Carey, M. Safe Sleep for Hospitalized Infants. MCN Am J Matern Child Nurs. 2016;41(1), 43-50.

Hospital Safe Sleep Practices

Colson, ER, et al. Facilitators and Barriers to Implementation of Safe Infant Sleep Recommendations in the Hospital Setting. Journal of Obstetric, Gynecologic, & Neonatal Nursing. 2019;48: 332-340.

Kellams A, Parker MG, Geller NL, et al. TodaysBaby Quality Improvement: Safe Sleep Teaching and Role Modeling in 8 US Maternity Units. Pediatrics. 2017;140(5):e20171816.

Korah, N, Zavalkoff, S, & Dubrovsky, AS. Crib of Horrors: One hospital's approach to promoting a culture of safety. Pediatrics. 2015;136(1), 4-5.

Macklin, JR, et al. The EASE Quality Improvement Project: Improving Safe Sleep Practices In Ohio Childrens Hospitals. Pediatrics. 2016;138(4): e20154267-e20154267.

Moon, RY, et al. The Effect of Nursing Quality Improvement and Mobile Health Interventions on Infant Sleep Practices: A Randomized Clinical Trial. JAMA. 2017;318(4): 351-359.

Shadman, KA, et al. Improving Safe Sleep Practices For Hospitalized Infants. Pediatrics. 2016;138(3):e20154441.





Infant Safe Sleep Guidelines

AAP Task Force on Sudden Infant Death Syndrome. SIDS and Other Sleep-Related Infant Deaths: Updated 2016 Recommendations for a Safe Infant Sleeping Environment. Pediatrics. 2016;138(5):e20162938.

Gaydos, L, Blake, S, Gazmararian, J, Woodruff, W, Thompson, W, Dalmida, S. Revisiting Safe Sleep Recommendations for African-American Infants: Why Current Counseling is Insufficient. Maternal and Child Health Journal. 2014;19(3):496-503. doi:10.1007/s10995-014-1530-z.

Moon, RY, Darnall, R, Goodstein, M, & Hauck, F. Technical Report - SIDS and other sleep-related infant deaths: Expansion of recommendations for a safe infant sleeping environment. Pediatrics. 2011;128(5):e1-e27.

Moon, R, Darnall, R, Goodstein, M, Hauck, F, Willinger, M, Shapiro-Mendoza, C, & Couto, J. Policy Statement - SIDS and Other Sleep-Related Infant Deaths: Expansion of Recommendations for a Safe Infant Sleeping Environment. Pediatrics. 2011;128(5):1030-1039.

Moon, RY, Hauck, F. Are There Long-term Consequences of Room-Sharing During Infancy? Pediatrics. 2017;140(1):e20171323.

Infant Sleep Environment

Baddock, S, Tipene-Leach, D, Williams, S, et al. Wahakura Versus Bassinet for Safe Infant Sleep: A Randomized Trial. Pediatrics. 2017;139(2):e20160162. doi:10.1542/peds.2016-0162.

Batra, E, Midgett, J, & Moon, RY. Hazards associated with sitting and carrying devices for children two years and younger. Journal of Pediatrics. 2015;167, 183-187.

Batra, E, Teti, D, Schaefer, E, Neumann, B, Meek, E, Paul, I. Nocturnal Video Assessment of Infant Sleep Environments. Pediatrics. 2016;138(3):e20161533.

Collins-Praino LE, Byard RW. Infants who die in shared sleeping situations differ from those who die while sleeping alone. Acta Pædiatrica. 2018; 108:611–614.

Kassa, H, Moon, RY, Colvin, J. Risk Factors For Sleep-Related Infant Deaths In In-Home And Out-Of-Home Settings. Pediatrics. 2016; 138(5): e20161124-e20161124.

Liaw P, Moon RY, Han A, et al. Infant Deaths in Sitting Devices. Pediatrics. 2019;143(6):e20182576.

Middlemiss, W, Brownstein N, Leddy, M, Nelson, S, Manchiraju, S, Grzywacz, J. Baby Box Distributions: Public Health Benefit or Concern? Public Health Reports 2019;1-4. DOI: 10.1177/0033354919847731.

Paul, I, Hohman, E, Loken, E, et al. Mother-Infant Room-Sharing and Sleep Outcomes in the INSIGHT Study. Pediatrics. 2017;140(1):e20170122.







Infant Sleep Interventions

Colson ER, Geller NL, Heeren T, et al. Factors Associated With Choice of Infant Sleep Position. Pediatrics. 2017;140(3):e20170596.

Hutton, JS, et al. Randomized Trial of a Children's Book Versus Brochures for Safe Sleep Knowledge and Adherence in a High-Risk Population. Academic Pediatrics. 2017;17:879-886. https://doi.org/10.1016/j.acap.2017.04.018.

Kuhlmann, S, Ahlers-Schmidt C, Lukasiewicz, G, Truong, T. Interventions to Improve Safe Sleep Among Hospitalized Infants at Eight Children's Hospitals. Hospital Pediatrics. 2016;6(2):88-94.

Mathews, A, Joyner, B, Oden, R, He, J., Mccarter, R, Moon, RY. Messaging Affects the Behavior of African American Parents with Regards to Soft Bedding in the Infant Sleep Environment: A Randomized Controlled Trial. The Journal of Pediatrics. 2016;175. doi:10.1016/j.jpeds.2016.05.004.

Moon, RY. Hot Topics in Infant Safe Sleep: A summary of the interactive workshop with Rachel Moon, M.D. at the International Conference on Perinatal and Infant Death. 2010.

Moon, RY, Hauck, F, Colson, E. Safe Infant Sleep Interventions: What is the Evidence for Successful Behavior Change?. Current Pediatric Reviews. 2016;12(1):67-75. doi:10.2174/1573396311666151026110148.

Moon RY, Corwin MJ, Kerr S, et al. Mediators of Improved Adherence to Infant Safe Sleep Using a Mobile Health Intervention. Pediatrics. 2019;143(5):e20182799.

Shapiro-Mendoza, CK. Interventions to Improve Infant Safe Sleep Practices. JAMA. 2017;318(4): 336-338. Pediatrics. 2017;140(1):e20170122.

National and State Trends

Bombard JM, Kortsmit K, Warner L, et al. Vital Signs: Trends and Disparities in Infant Safe Sleep Practices — United States, 2009–2015. MMWR Morb Mortal Wkly Rep 2018;67:39-46.

Brown Speights, J, Goldfarb, S, Wells, B, Beitsch, L, Levine, R, Rust, G. State-Level Progress in Reducing the Black–White Infant Mortality Gap, United States, 1999–2013. American Journal of Public Health. 2017;107(5), 775-782.

Drake P, Driscoll AK, Mathews TJ. National Center for Health Statistics. Centers for Disease Control and Prevention. https://www.cdc.gov/nchs/products/databriefs/db305.htm. Published February 28, 2018.

Erck Lambert, A, Parks, S, Shapiro-Mendoza, C. National and State Trends in Sudden Unexpected Infant Death: 1990–2015. Pediatrics. 2018;141(3):e20173519.

Parks, S, Erck Lambert, A, Shapiro-Mendoza, C. Racial and Ethnic Trends in Sudden Unexpected Infant Deaths: United States, 1995–2013. Pediatrics. 2017:e20163844. doi:10.1542/peds.2016-3844.





New York State Law

Maternity Information Law § 2803-j, Information for Maternity Patients

New York State's maternity Information law was amended in July 2016 to include language that requires birthing hospitals and birthing centers to distribute infant safe sleep information to all maternity patients, including information on crib safety.

Crib Bumper Ban Law Chapter 165 of the Laws of 2019

In August 2019, Governor Cuomo signed into law a ban on the sale of crib bumper pads, which have been blamed for infant death and serious injury.

Quality Improvement

Bennett, B, and Provost, L. *What's Your Theory? Quality Progress.* July 2015. https://www.apiweb.org/QP_whats-your-theory_201507.pdf.

SIDS

Bajanowski, T, Vege, Å, Byard, RW, Krous, H., et al. Sudden infant death syndrome (SIDS)—Standardised investigations and classification: Recommendations. Forensic Science International. 2007;165, 129-143.

Goldstein, R, Kinney, H. Race, Ethnicity, and SIDS. Pediatrics. 2017;139(6).

Hakeem, G, Oddy, L, Holcroft, C, & Abenhaim, H. Incidence and determinants of sudden infant death syndrome: A population-based study on 37 million births. World Journal of Pediatrics. 2015;11(1), 41.

Moon, RY, Fu, L. Sudden infant death syndrome: An update. Pediatrics in Review. 2012;33:314.

Smoking and SUID

Anderson TM, Lavista Ferres JM, Ren SY, et al. Maternal Smoking Before and During Pregnancy and the Risk of Sudden Unexpected Infant Death. Pediatrics. 2019; 143(4):e20183325.

Sudden Unexpected Postnatal Collapse

Andres, V., Garcia, P., Rimet, Y., Nicaise, C., & Simeoni, U. (2011). Apparent Life-Threatening Events in Presumably Healthy Newborns During Early Skin-to-Skin Contact. PEDIATRICS, 127(4), e1073-e1076. http://dx.doi.org/10.1542/peds.2009-3095.

Ball, H., Ward-Platt, M., Howel, D., & Russell, C. (2011). Randomised trial of sidecar crib use on breast-feeding duration (NECOT). Archives Of Disease In Childhood, 96(7), 630-634. http://dx.doi.org/10.1136/adc.2010.205344.

Becher, J., Bhushan, S., & Lyon, A. (2011). Unexpected collapse in apparently healthy newborns – a prospective national study of a missing cohort of neonatal deaths and near-death events. Arch Dis Child Fetal Neonatal Ed, 97(1), F30-F34. http://dx.doi.org/10.1136/adc.2010.208736.





Sudden Unexpected Postnatal Collapse (continued)

Davanzo, R., De Cunto, A., Paviotti, G., Travan, L., Inglese, S., & Brovedani, P. et al. (2014). Making the First Days of Life Safer: Preventing Sudden Unexpected Postnatal Collapse while Promoting Breastfeeding. Journal Of Human Lactation, 31(1), 47-52. http://dx.doi.org/10.1177/0890334414554927.

Fewell, J. (2005). Protective responses of the newborn to hypoxia. Respiratory Physiology & Neurobiology, 149(1-3), 243-255. http://dx.doi.org/10.1016/j.resp.2005.05.006.

Friedman, F., Holzman, I., & Adrouche-Amrani, L. (2015). Breastfeeding and delivery room neonatal collapse. Journal of Human Lactation, 31, 230-232.

Heafner, L., Suda, D., Casalenuovo, N., Leach, L., Erickson, V., & Gawlinski, A. (2013). Development of a Tool to Assess Risk for Falls in Women in Hospital Obstetric Units. Nursing For Women's Health, 17(2), 98-107. http://dx.doi.org/10.1111/1751-486x.12018.

Herlenius, E., & Kuhn, P. (2013). Sudden unexpected postnatal collapse of newborn infants: A review of cases, definitions, risks, and preventive measures. Translational Stroke Research, 4, 236-247.

Horne, R., Parslow, P., & Harding, R. (2005). Postnatal development of ventilatory and arousal responses to hypoxia in human infants. Respiratory Physiology & Neurobiology, 149(1-3), 257-271. http://dx.doi.org/10.1016/j.resp.2005.03.006.

Bajanowski, T, Vege, Å, Byard, RW, Krous, H., et al. Sudden infant death syndrome (SIDS)—Standardised investigations and classification: Recommendations. Forensic Science International. 2007;165, 129-143.

Goldstein, R, Kinney, H. Race, Ethnicity, and SIDS. Pediatrics. 2017;139(6).

Hakeem, G, Oddy, L, Holcroft, C, & Abenhaim, H. Incidence and determinants of sudden infant death syndrome: A population-based study on 37 million births. World Journal of Pediatrics. 2015;11(1), 41.

Moon, RY, Fu, L. Sudden infant death syndrome: An update. Pediatrics in Review. 2012;33:314.

Ludington-Hoe, S. & Morgan, K. (2012). Birth Kangaroo Care Competency Checklist (1st ed., pp. 1-2). United States Institute for Kangaroo Care. Retrieved from: http://www.kangaroocareusa.org/uploads/Birth_Kangaroo_Care_Competency_Checklist.pdf.

Ludington-Hoe, S. & Morgan, K. (2014). The RAPP Assessment [Table]. Infant Assessment and Reduction of Sudden Unexpected Postnatal Collapse Risk During Skin-to-Skin Contact. Newborn And Infant Nursing Reviews, 14(1), 28-33. http://dx.doi.org/10.1053/j.nainr.2013.12.009.

Ludington-Hoe, S. M., & Morgan, K. (2014). Infant assessment and reduction of sudden unexpected postnatal collapse risk during skin-to-skin contact. Newborn and Infant Nursing Reviews, 14, 28-33.

Mitchell, E., Cowan, S., & Tipene-Leach, D. (2016). The recent fall in postperinatal mortality in New Zealand and the Safe Sleep programme. Acta Paediatrica, 105(11), 1312-1320. http://dx.doi.org/10.1111/apa.13494.

Pease, A., Fleming, P., Hauck, F., Moon, R., Horne, R., & LHoir, M. et al. (2016). Swaddling and the Risk of Sudden Infant Death Syndrome: A Meta-analysis. PEDIATRICS, 137(6), e20153275-e20153275. http://dx.doi.org/10.1542/peds.2015-3275.





Sudden Unexpected Postnatal Collapse (continued)

Pejovic, N. & Herlenius, E. (2013). Unexpected collapse of healthy newborn infants: risk factors, supervision and hypothermia treatment. Acta Paediatrica, 102(7), 680-688. http://dx.doi.org/10.1111/apa.12244.

Slogar, A., Gargiulo, D., & Bodrock, J. (2013). Tracking 'Near Misses' to Keep Newborns Safe From Falls. Nursing For Women's Health, 17(3), 219-223. http://dx.doi.org/10.1111/1751-486x.12035.

Thach, B. (2014). Deaths and near deaths of healthy newborn infants while bed sharing on maternity wards. Journal Of Perinatology, 34(4), 275-279. http://dx.doi.org/10.1038/jp.2013.184.

Tully, K. & Ball, H. (2012). Postnatal Unit Bassinet Types When Rooming-In after Cesarean Birth: Implications for Breastfeeding and Infant Safety. Journal Of Human Lactation, 28(4), 495-505. http://dx.doi.org/10.1177/0890334412452932.

WellChild. (2011). Guidelines for the investigation of newborn infants who suffer a sudden and unexpected postnatal collapse in the first week of life: Recommendations from a professional group on sudden unexpected postnatal collapse. London.

Miscellaneous

Bartick, M, Tomori, C. Sudden infant death and social justice: A syndemics approach. Maternal & Child Nutrition. 2018; e12652. https://doi.org/10.1111/mcn.12652.

Kinney, H, Cryan, J, Haynes, R, Paterson, D, et al. Dentate gyrus abnormalities in sudden unexplained death in infants: Morphological marker of underlying brain vulnerability. Acta Neuropathologica. 2014.

Randall, B, Paterson, D, Haas, E, et al. Potential asphyxia and brainstem abnormalities in sudden and unexpected death in infants. Pediatrics. 2013;132, E1616-E1625.

Shapiro-Mendoza C, Parks S, Brustrom J, et al. Variations in Cause-of-Death Determination for Sudden Unexpected Infant Deaths. Pediatrics. 2017:e20170087. doi:10.1542/peds.2017-0087.

Varghese, S, Gasalberti, D, Ahern, K, & Chang, J. An analysis of attitude toward infant sleep safety and SIDS risk reduction behavior among caregivers of newborns and infants. Journal of Perinatology. 2015; 1-4.

National Center on Early Childhood and Wellness - Caring for Our Children 3rd Ed., Section 3.1.4 Safe Sleep.







9 Web Links & Media







Contents Click on titles/page numbers to go to directly to each section

Web Links

Described in and Cafe Class Bassages	F30
a. Breastfeeding and Safe Sleep Resources	530
b. Community Resources	530
c. Health Equity	530
d. Hospital Resources	531
e. National Initiatives to Reduce SIDS/SUID	531
f. New York State Department of Health	531
g. New York State Office of Children and Family Services	531
h. Mobile e-health Apps	531
i. Patient and Provider Education Resources	532
j. Professional Organizations	532
k. Quality Improvement	532
I. Tobacco Cessation	532
Promoting Positive Images of Safe Sleep	533
Social Media Tools	534
 a. Forbes, C. Getting Savvy With Social. Safe Sleep IM CollN AP Call. December 2018. Intended audience: Hospitals, healthcare practices, 	
community-based organizations, and public health agencies.	535





Web Links

a. Breastfeeding and Safe Sleep Resources

- i. Eunice Kennedy Shriver National Institute of Child health and Human Development (NICHD) Safe Infant Sleep and Breastfeeding Videos/Handout https://safetosleep.nichd.nih.gov/resources/other
- ii. National Action Partnership to Promote Safe Sleep Improvement and Innovation Network (NAPPSS-IIN) http://www.nappss.org/

b. Community Resources

- i. American Academy of Pediatrics (AAP) Safe Sleep Campaign Materials https://www.aap.org/en-us/about-the-aap/aap-press-room/campaigns/Safe-Sleep/Pages/default.aspx
- ii. Baltimore B'More for Healthy Babies Safe Sleep Initiative http://www.healthybabiesbaltimore.com/our-initiatives/safe-sleep iii. Cribs for Kids® Safe Sleep Ambassador Program https://cribsforkids.org/safe-sleep-ambassador/
- iii. Georgetown University National Center for Cultural Competence
 - 1. Toolkit for Community Health Providers: Engaging Ethnic Media to Inform Communities about Safe Infant Sleep https://nccc.georgetown.edu/engaging-ethnic-media/index.php
 - 2 Promising Practices for Cultural and Linguistic Competence: With Always Right, Teens Get the Message https://nccc.georgetown.edu/documents/SIDS_newyork.pdf v. Healthy Child Care America http://www.healthychildcare.org
- iv. National Resource Center for Health and Safety in Child Care and Early Education https://nrckids.org/CFOC/Database/3.1.4.1
- v. NYC Administration for Children's Services www.nyc.gov/safesleep
 - 1. Breath of Life: The How and Why of Safe Sleep Video (English and Spanish) https://www.youtube.com/watch?time_continue=5&v=ZLeL_LqieMI
- vi. Pennsylvania Safe Sleep Campaign https://www.pasafesleep.org/
- vii. Georgia Department of Public Health Safe to Sleep Campaign https://dph.georgia.gov/safetosleep
- vii. Texas Department of State Health Services Safe Sleep for Babies Community Training Guide https://www.dshs.texas.gov/mch/#safesleep2

c. Health Equity

- i. Harvard Implicit Bias Tests https://implicit.harvard.edu/implicit/takeatest.html
- ii. NICHQ Webinar Series: Pursuing Health Equity: Start Where You Are https://www.nichq.org/health-equity-start-where-you-are





Web Links

c. Health Equity (cont.)

iii. NICHQ Webinar: Improving Safe Sleep Conversations: Strategies for Helping Families Adopt Safe Sleep Habits https://www.nichq.org/resources/nichq-webinars#infanthealth

d. Hospital Resources

- i. Cribs for Kids® National Safe Sleep Hospital Certification Program https://cribsforkids.org/hospitalcertification/
- ii. Georgia Department of Public Health Hospital-Based Safe to Sleep Program https://dph.georgia.gov/hospital-based-safe-sleep-program
- iii. Section 4: NYSDOH Safe Sleep Materials & Section 5: Infant Safe Sleep in the Birthing Hospital

e. National Initiatives to Reduce SIDS/SUID

- i. Cribs for Kids® www.cribsforkids.org
- ii. First Candle https://firstcandle.org
- iii. National Action Partnership to Promote Safe Sleep Improvement and Innovation Network (NAPPSS-IIN) http://www.nappss.org/
- iv. National Institute for Children's Health Quality (NICHQ) Infant Mortality CollN Prevention Toolkit www.nichq.org/resource/infant-mortality-coiin-prevention-toolkit
- v. Safe Sleep Collaborative Improvement and Innovation Network to reduce Infant Mortality (Safe Sleep IM-CollN) https://www.nichq.org/project/safe-sleep-collaborative-improve-ment-and-innovation-network-coiin-reduce-infant-mortality

f. New York State Department of Health

- i. New York State Perinatal Quality Collaborative (NYSPQC) www.nyspqc.org
- ii. Safe Sleep for Your Baby www.health.ny.gov/safesleep

g. New York State Office of Children and Family Services

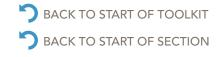
- i. Back to Sleep and Safe to Sleep https://ocfs.nv.gov/main/prevention/infant-sleeping.asp
- ii. Safe Sleep https://ocfs.ny.gov/main/cps/safe-sleep.asp (videos and materials)

h. Mobile e-health Apps

- i. Safe Sleep Sweep® App https://www.healthsolutions.org/community-work/family-health/safe-sleep/
- ii. SIDS Info App https://itunes.apple.com/us/app/sids-info/id1355933710?mt=8







Web Links

i. Patient and Provider Education Resources

- i. American Academy of Pediatrics <u>healthychildren.org/safesleep</u>
- ii. Cribs for Kids® Safe Sleep Academy www.safesleepacademy.org
- iii. Eunice Kennedy Shriver National Institute of Child health and Human Development (NICHD) Safe to Sleep Campaign www.nichd.nih.gov/sts
- iv. National Center for Education in Maternal and Child Health Building on campaigns with conversations: An individualized approach to helping families embrace safe sleep and breastfeeding www.ncemch.org/learning/building/
- v.NICHQ Infant Mortality CollN Prevention Toolkit https://www.nichq.org/resource/infant-mortality-coiin-prevention-toolkit

ii. Professional Organizations

- i. American Academy of Pediatrics www.aap.org
- ii. American Congress of Obstetricians and Gynecologists (ACOG) www.acog.org
- iii. Centers for Disease Control and Prevention (CDC) SUID and SIDS www.cdc.gov/sids
 - CDC Public Health Grand Rounds Safe Sleep for Infants www.cdc.gov/grand-rounds/pp/2018/20181023-sudden-infant-death.html
 - 2. CDC Vital Signs Safe Sleep for Babies www.cdc.gov/vitalsigns/safesleep/index.html

iii. Quality Improvement

- i. Institute for Healthcare Improvement www.ihi.org
- ii. National Institute for Children's Healthcare Quality (NICHQ) www.nichq.org
 - 1. Quality Improvement 101 Training
 - 2. Quality Improvement 102 Training

iv. Tobacco Cessation

- i. NYS Quitline https://www.nysmokefree.com/
- ii. National Institutes of Health Smokefree Women Women.smokefree.gov
- iii. Smoke free MOM text message program https://women.smokefree.gov/tools-tips-women/text-programs/smokefreemom
- iv. NYSDOH Smoking Cessation and Pregnancy Campaign https://www.health.ny.gov/community/pregnancy/smoking_cessation_campaign/
- v.CDC E-Cigarettes and Pregnancy

https://www.cdc.gov/reproductivehealth/maternalinfanthealth/substance-abuse/e-cigarettes-pregnancy.htm





Promoting Positive Images of Safe Sleep

Do all images used in your organization's resources model safe infant sleep practices?

In its 2016 safe sleep guidelines, the American Academy of Pediatrics recommended that organizations follow safe sleep guidelines in their messaging and advertising.⁴ The NYSDOH encourages you to review images of sleeping infants to ensure they model safe sleep environments. Images to review may be located on walls, websites, educational materials, promotional materials, presentations or elsewhere. As part of the NYSDOH's continuing effort to support NYS birthing hospitals, healthcare practices and community-based organizations with promoting infant safe sleep practices to reduce infant mortality, see the resources below to assist your organization in promoting positive images of infant safe sleep.

Below is a list of resources to obtain safe sleep images. You may utilize these resources and should consider sharing them with your communications department or other colleagues as appropriate.

Resources for Positive Infant Safe Sleep Images

- a. First Candle Safe Sleep Image Guidelines http://firstcandle.org/safe-sleep-imageguidelines/
- b. National Action Partnership to Promote Safe Sleep's Modeling Safe Practices: A Checklist for Infant Sleep & Breastfeeding Images <u>www.ncemch.org/suid-sids/documents/NAPPSS-ImageVettingChecklist.pdf</u>
- c. NICHQ Safe Sleep Social Media Graphics www.nichq.org/safe-sleep-social-media-graphics
- d. NICHQ Safe Sleep and Breastfeeding Image Gallery https://www.nichq.org/resource/safe-sleep-and-breastfeeding-image-gallery
- e. NICHD's Web-Ready Photos of Safe Sleep https://safetosleep.nichd.nih.gov/resources/providers/downloadable
- f. Safe Infant Sleep Photo Repository https://www.flickr.com/photos/ 131057828@N07/sets/72157654071312421



⁴AAP Task Force on Sudden Infant Death Syndrome. SIDS and Other Sleep-Related Infant Deaths: Updated 2016 Recommendations for a Safe Infant Sleeping Environment. Pediatrics. 2016;138(5):e20162938.





- a. American Academy of Pediatrics Safe Sleep Campaign Tips https://www.aap.org/en-us/about-the-aap/aap-press-room/campaigns/Safe-Sleep/Pages/communications-strategy.aspx
- b. Forbes, C. *Social Media Savvy*. Safe Sleep IM CollN AP Call. December 2018. Intended audience: Hospitals, healthcare practices, community-based organizations, and public health agencies. (See page following page 511).
- c. Eunice Kennedy Shriver National Institute of Child health and Human Development (NICHD) SIDS Awareness Month Toolkit 2018 https://safetosleep.nichd.nih.gov/resources/sids-toolkit-2018
- d. NICHD Safe to Sleep® Campaign Promotional E-Toolkit https://safetosleep.nichd.nih.gov/materials

#SafeSleepSnap Challenge

The CDC and NICHD have teamed up to encourage people to share photos of babies (up to 12 months of age) in a <u>safe sleep environment</u> to help educate others about safe infant sleep. Consider tagging CDC and NICHD, so they can like and repost. Use the #SafeSleepSnap tag.

CDC

· Twitter: @CDCChronic: https://twitter.com/CDCChronic

NICHD

- · Twitter: @nichd_nih https://twitter.com/nichd_nih
- · Facebook: @nichdgov www.facebook.com/nichdgov/
- · Instagram: @nichd_nih https://www.instagram.com/nichd_nih/

To sign up for the NICHD Safe to Sleep® monthly newsletter, which contains safe infant sleep tips, answers frequently asked questions about SUID/SIDS, and provides safe sleep resources to service providers, follow this link: https://nih.us11.list-manage.com/subscribe?u=f79cbe81f114e31aaac0cdd2c&id=276fcaa911.

STONY BROOK MEDICINE



Social media can influence parents' infant safe sleep practices positively or negatively. We worked with our hospital-based social media team to promote evidence-based safe sleep practices during Baby Safety Month in September. We created an "Ask the Experts" webpage that highlights the key steps to keep infants safe while they sleep:

https://www.stonybrookmedicine.edu/patientcare/babysafetymonth.

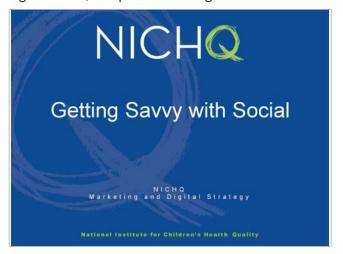






Forbes, C. Getting Savvy With Social

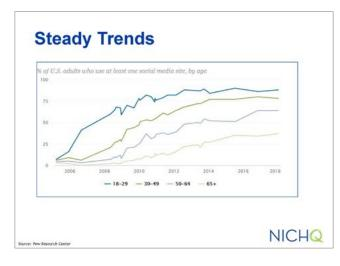
Safe Sleep IM CollN AP Call. December 2018. Intended audience: Hospitals, healthcare practices, community-based organizations, and public health agencies.



Why Use Social Media

- Approximately seven in 10 Americans are on social media
- That number is even higher among populations experiencing significant health disparities
- Social media is prevalent across all income levels







Post Best Practices

Don't be selfish! Share, follow, like.



Posting Best Practices

 Minimum three a day, then experiment. Not more than one per hour, unless live tweeting an event.

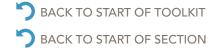
 Twice per day. More could result in a dramatic drop off in likes and comments.

Linked in No more than once a day on weekdays.

NICHQ

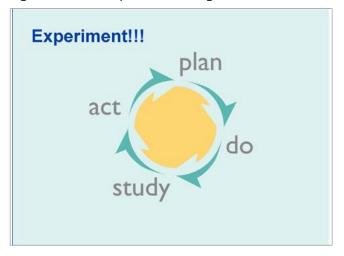






Forbes, C. Getting Savvy With Social

Safe Sleep IM Colin AP Call. December 2018. Intended audience: Hospitals, healthcare practices, community-based organizations, and public health agencies.



How can I get more people to share my content??? NICHQ

Five Steps for Creating Shareable Content

- Use a relevant hashtag on all social channels.
 - > Tools for finding out what is trending: https://has
 - > Join Twitter days hosted by other organizations
 - Consider monthly themes (SIDS Awareness month, etc.)
- Tag other organizations in your posts.
- Always include images or graphics.
 - > Image dimensions: https://blog.hootsuite.com/social-media-imagesizes-guide
 - > Where to create images: PowerPoint and Canva.org
- · Get your internal team involved
 - > Likes lead to more like:
- Create valuable content
 - > Any content you share should be relevant, entertaining, or helpful



Five Steps for Creating Shareable Content

- Use a relevant hashtag on all social channels.
 - Tools for finding out what is trending: https://hashtagify.me/hashtag/
 Join Twitter days hosted by other organizations

 - > Consider monthly themes (SIDS Awareness month, etc.)
- Tag other organizations in your posts.
- Always include images or graphics.
- > Image dimensions: https://blog.hootsuite.com/social-media-image-
- > Where to create images: PowerPoint and Canva.org
- · Get your internal team involved
- Create valuable content
 - > Any content you share should be relevant, entertaining, or helpful



Five Steps for Creating Shareable Content

- · Use a relevant hashtag on all social channels.
 - Tools for finding out what is trending: https://hashtaqify.me/hashtaq/
 Join Twitter days hosted by other organizations

 - > Consider monthly themes (SIDS Awareness month, etc.)
- Tag other organizations in your posts.
- Always include images or graphics.
 - Image dimensions: <a href="https://
 - Where to create images: PowerPoint and Canva.org
- · Get your internal team involved
- > Likes lead to more likes
- · Create valuable content
 - > Any content you share should be relevant, entertaining, or helpful



Five Steps for Creating Shareable Content

- Use a relevant hashtag on all social channels.
 - > Tools for finding out what is trending: https://hashtagify.me/hashtag/
- > Join Twitter days hosted by other organizations
- > Consider monthly themes (SIDS Awareness month, etc.)
- · Tag other organizations in your posts.
- Always include images or graphics.
 Image dimensions: <a href="https://blog.hootsuite.com/social-media-image-imag
 - > Where to create images: PowerPoint and Canva.org
- Get your internal team involved
- Likes lead to more likes
- · Create valuable content > Any content you share should be relevant, entertaining, or helpful

NICHQ







Forbes, C. Getting Savvy With Social

Safe Sleep IM CollN AP Call. December 2018. Intended audience: Hospitals, healthcare practices, community-based organizations, and public health agencies.

Five Steps for Creating Shareable Content

- · Use a relevant hashtag on all social channels
 - > Tools for finding out what is trending: https://hashtagify.me/hashtag/
 - > Join Twitter days hosted by other organizations
- > Consider monthly themes (SIDS Awareness month, etc.)
- Tag other organizations in your posts.
- · Always include images or graphics.
- Image dimensions: https://blog.hootsuite.com/social-media-image-sizes-guide
- > Where to create images: PowerPoint and Canva.org
- · Get your internal team involved
 - > Likes lead to more likes
- Create valuable content
 - > Any content you share should be relevant, entertaining, or helpful







How Often Should I Measure

- Record weekly
- Analyze monthly

NICHQ



Three Big Picture Ideas

- Host a social media advocacy day
- Host a Facebook or Twitter chat
- Consider paid advertising



NICHQ







10

Success Stories & Lessons Learned

From the
Birthing Hospitals &
Community-based
Organizations







Contents Click on titles/page numbers to go to directly to each section

Introduction	541
NYSDOH Infant Safe Sleep Successes	542

PROJECT

New York State Perinatal Quality Collaborative (NYSPQC) Safe Sleep Project

University of Vermont Health Network Alice Hyde Medical Center	543
University of Vermont Health Network Champlain Valley Physicians Hospital	543
New York-Presbyterian Columbia University Medical Center	544
Good Samaritan Hospital of Suffern	544
White Plains Hospital	544

PROJECT

NYS Safe Sleep Collaborative Improvement & Innovation Network to Reduce Infant Mortality (IM CollN)

Reach CNY, Inc., Onondaga County Health Deptartment	545
Mothers & Babies Perinatal Network	545

PROJECT

National Action Partnership to Promote Sate Sleep Improvement and Innovation Network (NAPPSS-IIN)

New York Presbyterian-Lawrence Hospital 546





Contents Click on titles/page numbers to go to directly to each section

Primary Drivers

DRIVER

Health care professionals understand, actively endorse and model safe sleep practices.

University of Vermont Health Network Champlain Valley Physicians Hospital	552
Good Samaritan Hospital Medical Center	553
Rochester General Hospital	554

DRIVER

Infant caregivers have the knowledge, skills and self-efficacy to practice safe sleep for every sleep.

Good Samaritan Hospital of Suffern	555
White Plains Hospital	556
NYU Winthrop University Hospital	557

DRIVER

Engage and activate infant caregivers, community to support safe sleep.

Albany Medical Center	558
Stony Brook Medicine	558

DRIVER

Engage and activate infant caregivers, community to support safe sleep.

Strong Memorial Hospital	559
University of Vermont Health Network Alice Hyde Medical Center	560
St. Mary's Healthcare Amsterdam	561

DRIVER

Spread bright spots within facility and to other facilities.

Newark Wayne Community Hospital 562







Introduction

This section features reflections from NYS birthing hospitals' and community-based organizations' (CBO) journeys to improve infant safe sleep. The information is provided by hospitals and CBOs that have participated in the following NYSDOH infant safe sleep improvement projects:

- · NYSPQC Safe Sleep Project;
- · NYS Safe Sleep Collaborative Improvement & Innovation Network to Reduce Infant Mortality (IM CollN); and
- · National Action Partnership to Promote Safe Sleep Improvement and Innovation Network (NAPPSS-IIN).

The successes, challenges, lessons learned and recommendations featured in this section were shared by participating teams during project Learning Sessions and Coaching Calls, most often in the form of storyboards. The hospital and CBO perspectives provide the "story" behind many of the tools featured in this toolkit.



NYSDOH Infant Safe Sleep Successes

- > Enhanced collaborations among participating hospitals and stakeholder organizations. From new collaborations, NYSDOH shared and co-branded media with partner organizations such as the Office of Children and Family Services (NYS OCFS).
- > Sustainability of infant safe sleep practices in the birth hospital setting through the establishment or updating of hospital policies and procedures, and building safe sleep education and documentation into birthing hospitals' electronic medical record (EMR) systems.
- > Statewide hospital recognition for safe sleep practices. In January 2019, 72 hospitals received the NYSPQC Safe Sleep Project's Quality Improvement Award. The award was given in recognition of the hard work and dedication of the hospitals' staff to improve safe infant sleep practices.
- > Engagement of prenatal care providers through a NYSDOH <u>Commissioner's letter (section 4)</u> to obstetricians and nurse midwives statewide to educate and reinforce safe sleep messages prior to delivery.
- > Engagement of healthcare providers before and after birth through a Commissioner's letter to reinforce safe sleep messages. Letters were sent to a range of perinatal care and primary care providers including pediatricians, pediatric and obstetric nurse practitioners, pediatric and obstetric physician assistants, family practitioners and nurses.
- > New York State Public Health Law was amended in July 2016, to include language that requires birthing hospitals and birthing centers to distribute infant safe sleep information to all maternity patients, including information on crib safety. In August 2019, NYS legislation included a ban on the sale of crib bumper pads.
- > **Development of a NYSDOH Infant Safe Sleep Toolkit** to spread the lessons learned, successes, and tools from the hospital and community-based safe sleep projects across the state.

MAY 2019 WAS INFANT SAFE SLEEP MONTH IN NYS

In May 2019, Governor Cuomo signed a proclamation stating that May 2019 was Infant Safe Sleep Month. The proclamation and a press release regarding the proclamation are provided in <u>section 1</u>.







NYSPQC Safe Sleep Project

University of Vermont Health Network Alice Hyde Medical Center

Reinforcement is the key to success. Continuity from shift to shift further enforces the importance of safe sleep. Education for families and caregivers starts in the prenatal office and continues through the entire stay. Re-education is done whenever needed for patients and care givers. We have our hospital policy that outlines the expectations of the nurse in the teaching and reinforcement of the safe sleep practices. Every parent is discharged with a teaching folder that includes safe sleep practices as a reference to use when at home. Our local community-based partners are very good at enforcing the teaching that we review while the patients are with us. Our team recognizes the importance of safe sleep practices, it is ingrained in the routine and teaching that the nurses do with the patients. It is also part of the shift assessment of the baby. We will continue to document the safe sleep teaching and reinforcement within the babies' medical record.

Over the course of the NYSPQC Safe Sleep Project, our safe sleep data results have improved. We learned that many parents were not aware that safe sleep is more than putting the baby on their back to sleep. The data we collected showed us where we needed to improve to ensure that safe sleep practices were a priority in the education we provide to parents. Using the NYSDOH safe sleep resources to educate parents through this project has aided in the improvement of understanding of all safe sleep practices.

University of Vermont Health Network Champlain Valley Physicians Hospital

This has been a wonderful initiative to be part of because there is nothing more rewarding than saving the life of baby using these simple and easy steps. Because we feel that education for staff and caregivers is the most important key to success, we will continue to provide education based on current best practices. What we have learned from our data is that education and modeling safe practices have been the keys to our successes. We will continue to collect data using the crib audits and monitor caregiver education being provided.





NYSPQC Safe Sleep Project

New York-Presbyterian Columbia University Medical Center

Highlight of Project Accomplishments:

System Changes

- · Multidisciplinary team developed cross-campus Safe Sleep Policy
 - Includes an algorithm for NICU patients
- · Safe Sleep education added to patient education ribbon in EMR

Mother Baby Unit

- · Rooming-in increased to above 85% allowed for reinforcement of safe sleep practices and education to caregivers
- · Documentation on safe sleep improved

NICU

- · Staff completed_NIH Safe Sleep provider education module and submitted certificate of completion
- · Sleep sacks were purchased for use on the unit
- · Presentations were made during faculty meetings to make MDs aware of the safe sleep implementation as part of discharge process
- · Day and night shift reminders are made during tier 1 huddles
- · Our discharge packet now includes a NYSDOH safe sleep brochure
- · Our discharge RN now reinforces practices during patient education classes

Good Samaritan Hospital of Suffern

Lessons Learned:

Reinforce safe sleep with frequent education for staff every two months. In collecting the data via the crib check tool for the NYSPQC Safe Sleep Project, we noticed that after using the crib cards for awhile we would then revert to our old habits. After we added bimonthly education for staff it helped staff to stay more consistent. Posting the data collected in a place where staff could see it also opened discussions about safe sleep and practice. The most essential improvements we accomplished with the NYSPQC Safe Sleep Project were to keep the head of the bed flat. That was one practice we maintained and plan to maintain by using a visual reminder.

White Plains Hospital

Our nursing staff as well as support staff are hardwired in educating their patients about safe sleep practices. The safety handout as well as the safety poster are part of their admission process and used during their rounds. We have added a safe sleep education check box in their teaching record to ensure consistent documentation is taking place daily as well as on discharge. During staff meetings, staff are informed about our monthly safe sleep data results and it is posted on our unit display board.





NYS Safe Sleep IM CollN

In this section, CBOs share lessons learned, successes, and tips for sustaining improvement.

REACH CNY, Inc.

We learned from our partners that parents may initially place their babies down to sleep in a safe place at night, but the baby may not remain there for the duration of the night due to:

- Nightly feedings (breastfeeding and/or formula feeding);
- · Difficulty soothing the baby back to sleep in the crib;
- Cultural reasons; and/or
- Personal reasons, including fatigue.

Mothers & Babies Perinatal Network

Tips for Sustaining Improvements:

- Collaboration with hospitals and local CBOs to provide awareness and education on safe sleep practices;
- Media campaigns may assist with education and information to the public; and
- Fundraising efforts are effective for providing cribs and safe sleep kits for families in need.



Storyboard. NAPPSS-IIN Cohort A Harvest Meeting. May 2019.

New York Presbyterian Lawrence Hospital

Harvest Meeting 2019





NICHO

Team Profile: New York Presbyterian Lawrence Hospital

By May 2019, we will improve our exclusive breast feeding rate in our mother-baby unit throughout the hospital stay by 5%. We will especially aim to increase the rates of excusive breast feeding in our Hispanic and non-Hispanic Black populations.

Additionally, we will increase the percent of care givers able to teach back the key elements of ade steep at discharge to 80% and those indicating having a safe size plan and intent to carry through to 90%. We will achieve this by implementing evidence based practices to provide better care to mothers and their infants who deliver at our hospital.

100% of staff caring for mothers and infants will receive training on safe sleep and breastfeeding and lactation support

90% of care givers will attest to having had a conve and/or received information about the key elements and/or received informat safe sleep by discharge



NICHQ

NICHQ

Proud Moments

- · Since joining the NICHQ project we have seen an overall improvement of the general status of infant cribs.
- · Parents have also shown increased understanding of infant safe sleep through discharge and breastfeeding classes as verbalized through improved discharge interview comprehension and recall.
- · Creation of safe sleep posters that have been placed in every patient room to reinforce safe sleep education, provide a reference for parents, as well as provide a teaching tool for
- · We have recently created a safe sleep intervention to document our patient's understanding of safe sleep practices as well as plan to carry through at home.

NICHQ

Proud Moments

Safe Sleep Plan	
Evaluation of parent(s) knowlege of safe sleep	□ Understand Safe Sleep □ Some knowledge of SS □ No understanding of SS "Evakuation of parent(s) financiancement seconceived notions and current understanding about the benefits and risks.
Comment	
Viewed Safe Sleep video	Yes No Comment
Parent(s) received	Pamphlet Helpline # Website address
Education of parent(s) re desired key elements of safe sleep	Alone in rub Supervised furner time Place index orbids: Supervised furner time Place index orbids: Soom sharing for 6-12m No tops in Col. Sleeping No. Sleep
Safe sleep education response	Verbakze understanding Reinforcement needed Unable to comprehend Return demonstration Unable to return demo
Parent(s) verbalce carrying out Safe (Seep Elements at home	O Yes O No Comment
Do parent(s) have barrier to comply with Safe Sleep at home?	Yes O No Convenent
If yes, referral to	
Referral date	
Refferal Time	
Infant sleep comment	

Teaching Tools





- Always Sleeps Alone, on Back, in Crib
- 2. Nothing in Sleep Area:
- No Toys, Bumpers, Blankets, Hats, Pillows Firm Mattress With Fitted Sheet
- 4. Crib in Same Room as Parents For 6 to 12 Months
- 5. Do Not Share Bed or Sleep on Couch/Chair
- Dress Infant in Sleep Sack or Onesie
- Do Not Overheat or Overdress
 No Smoking Around Baby

NICHQ

Teaching Tools con't.



Breastfeeding Benefits

- Breast Milk Contains Antibodies
 Aids in Development of Baby's Immune
- Alási in Development of Baby's immunesystem
 Reduced Allergies & Asthma in Babies
 Protects Against Chrohn's Disease/Diabe
 Provides Perfect Infant Nutrition
 Higher IQ Levels
 Decreased Risk of SIDS
 Nursing Your Baby Burns Calories
 Reduced Risk of Cancer For Mom
 Breast Milk is More Digestible for Baby
 Less Risk of Childhood Obesity
 Special Bonding Between Mom & Baby
 Special Bonding Between Mom & Baby

 Special Bonding Between Mom & Baby



NICHQ







Storyboard. NAPPSS-IIN Cohort A Harvest Meeting. May 2019.

Addressing Disparities

- · We have noted that we have a predominantly working to middle class clientele that is equally distributed between Whites, Blacks, and Hispanics.
- We do have a large immigrant population, with patients from all over Europe, Africa Asia, and the Middle East. We struggle with language barriers and utilize language lines to address these barriers and communicate with patients effectively
- . Across all cultures, infants of immigrant parents often over-swaddle, use extra fluffy blankets and pillow props in the crib compared to the infants of the American parents regardless of race or culture.
- American parents are also more receptive to safe sleep teaching compared to the immigrant parents who feel that the teaching is not always necessary and find the concepts foreign
- We continue to educate all patients the same way about safe sleep and breastfeeding but we make an extra effort to educate all family members to safe sleep practices that would be involved in infant care to attempt to change the previously held beliefs about unsafe infant sleeping.

NICHQ

Policy

- We found it was useful for staffing purposes to as it helped to provide clear cut guidelines and even scripting though teach back about patient education regarding safe
- We are attempting to modify our current policy to include safe sleep documentatio about parent plan for safe sleep at home.



- We used online learning modules to educate staff as well as nurse educators conduct teaching about safe sleep inpatient. We found this to be helpful to ensure everyone was educated about current safe sleep practices.
- We used many approaches as discussed above and found that not just one, but rather using them together worked to ensure that safe sleep education was understood by all staff.
- As part of the NICHQ project we frequently update staff members on the importance of safe sleep as well as current practice and policies that we discuss and find on the

NICHO

Partners in the Work

- Our goal is to reach out to our local WIC program as well as the prenatal offices of our OB-GYN and our pediatric offices post discharge to ensure that this information is consistent and available throughout all stages of pregnancy and postpartum.
- We are working closely with the department of health who has provided us with many safe sleep education tools and resources



of Health

 We would suggest forming partnerships early on with various groups (OB-GYN, pediatrics, community) to make sure there is continuity and consistency in patient education.



NICHQ

Talking with Moms and Caregivers...

interactive conversations that involve the patient in learning about the best practices for safe sleep. We have found that open ended questions on the interview are helpful in learning what their beliefs are. We could then share the evidence that we know, answer their questions, and council as



- ignette:

 One of the most memorable interviews our team has done was with a new mother who immigrated from Albania. She stated that she had a wonderful hosplatle experience and learned so much through the dischange and breast feeding class. She stated that she was uneware of SUID risk factors, as this was not really promoted in her country. She was so grateful for our guidance, education, and encouragement and stated that she will be very conscious of her infant safety when putting the baby to sleep, something that she would not have consciously done before.

 Occasionally a morn will state that no one
- consciously done before.

 Occasionally a morn will state that no one spoke with her about safe sleep but indicate she received just the right amount of information. When asked about this, they reply that the posters, reading materials in their welcome packet and video gave them enough information to reinforce safe sleep practices.

NICHQ

Talking with Moms and Caregivers cont'd.

- Posters on safe sleep practices and the benefits of breastfeeding
- 2. Daily Discharge Classes
- Monday-Friday Breastfeeding Classes



 The questions that prompt the parents to recall key safe sleep practices (A,B,Cs) are helpful when doing teach back on their plan for safe sleep at home.



NICHQ

Breastfeeding P-D-S-As to Ascertain the Affect of Breastfeeding Programs

- Inpatient Breastfeeding class
- NICU pumping kits to promote breastfeeding for NICU
- 1-1 breastfeeding consults
- 1-1 breasteeding consults
 Breasteeding upport group
 Post discharge phone calls
 Immediate skin-to-skin and breastfeeding within
 minutes of delevery for vaginal birth and within 2 hours
 for C-section births.
- Enforcing Couplet Care/ Rooming in
- Delay bathing for 24 hours to promote breastfeeding Prenatal Breastfeeding Class Collection of Breastfeeding Statistics
- Late preterm infant feeding protocol that promotes
- Working on breastleeding curriculum for nurses Currently have RN's who are certified lactation consultants (CLC) and others who are working towards achieving this certification.
- · What changes were the
- > NICU pumping kits
- · What changes were the
- ▶ Breastfeeding class → can be challenging to get moms to attend class



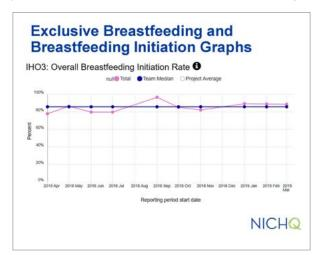
NICHQ

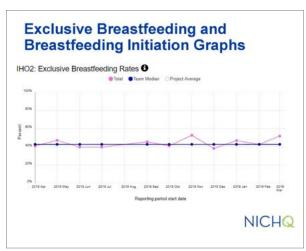






Storyboard. NAPPSS-IIN Cohort A Harvest Meeting. May 2019.





Safe Sleep P-D-S-As Discharge Class Safe Sleep Education Posters in Each Patient What changes were the easiest?

- Safe Sleep Video mandated for every patient prior to discharge Safe Sleep Brochures (Safe Babies New York)
- ABC of Safe Sleep Crib Clings on every baby crib
- Welcome folder when admitted to postpartum with copious amounts of information for infant care, mother care, and breastfeeding.
- Safe sleep posters provided by the department of health are placed in Labor and Delivery.
- Prenatal course offered by labor and delivery for patients covers safe sleep and breastfeeding
- Newborn Chanel for Infant education provided through the hospital television


- > Create and hanging safe sleep education posters
- > Introducing safe sleep video to patient education
- What changes were the hardest?
- > Discharge classes have been challenging to consistently offer as it requires a nurse to step away for an hour and conduct it.
- Implementing safe sleep plan at home intervention in nursing documentation. It has taken time to finalized and is currently being modified and will require approval from upper management and staff education prior to initiation.

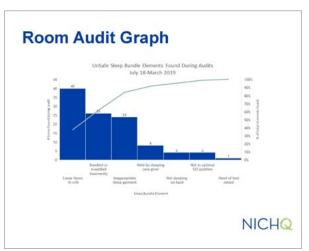


Room Audit

- Room audits have enhanced staff awareness of infant safe sleep and the dangers of unsafe sleep practices. All staff has participated in some form of data collection and crib audits so they are aware of unsafe practices as well as scripting to correct unsafe practices without shaming parents for sleeping issue.
- Mrs. Jones, I noticed your infant is sleeping on her belly. Though she may be comfortable in this position, this is not a safe sleep practice as this position increases her risk for SUID.
- increases her risk for SUID. When questions arise we educate about infant anatomy related to suffocation and choking as well as rebreathing CO2, changes in research and understanding of SUID, and SUID rates reduction through actively practicing safe sleep guidelines.
- > When cultural practice and differences arise we acknowledge their unique backgrounds but continue to promote current safe sleep practices with all family members present in the inpatient setting.

NICHQ



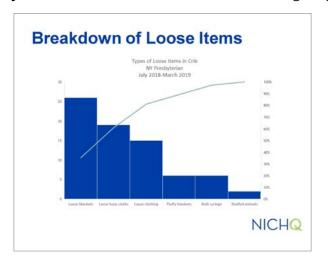









Storyboard. NAPPSS-IIN Cohort A Harvest Meeting. May 2019.






Hospital's Choice

- Less is more → patients are sometimes overwhelmed with too much information.
- Short and sweet → make discussion and education concise and to the point, E.G. ABC helps tired moms and caregivers remember important and necessary information
- Importance of teamwork → encourage all staff, family members, and parents to be ambassadors of safe sleep to ensure that the safe sleep message is carried out into the community.
- Team leader established → where someone is responsible to oversee the entire project making sure the work is consistently being done and to keep the momentum going.



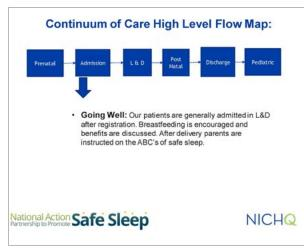


Continuum of Care High Level Flow Map Successes. NAPPSS-IIN Cohort A Action Period Call. Feb. 2019.

















Continuum of Care High Level Flow Map Successes. NAPPSS-IIN Cohort A Action Period Call. Feb. 2019.









DRIVER

Health care professionals understand, actively endorse and model safe sleep practices.

University of Vermont Health Network Champlain Valley Physicians Hospital

When we began the NYSPQC Safe Sleep Project, our initial PDSAs held few surprises. We knew the staff was aware of the importance of back to sleep, we were initiating the use of swaddles, and we were aware that most of the cribs had many objects in them. However, we learned several valuable lessons through this project:

- · Education done on even a limited basis can have a huge impact. After educating just two nurses to provide education to infant caregivers about infant safe sleep practices, we saw immediate improvement in all the ABCs of infant safe sleep.
- The obvious is not always the issue. We started using the NYSDOH Safe Sleep DVD to provide the right information to the infant caregivers, but part of the issue was the need for safe sleep education among extended family and friends as well. We learned that we needed to provide the infant caregivers the tools to help them deal with everyone who interacts with their infant.
- · Consistent information from everyone increases compliance. Reeducation of the pediatricians showed that it is important to give information in more than one form and from more than one source. The mesh bag that we attached to the cribs also included an informational card developed by the hospital which reinforced existing education. The bag gives infant caregivers a way to keep the crib free of objects while still being able to display gifts for the infant that have been brought to the hospital.



Story behind the Data

- The staff was aware of the importance of "Back to Sleep" but there was room for improvement since our initial data showed 80-90% compliance. Reinforcing staff education and initiating consistent caregiver education helped to improve the data to 95- 100%.
- With the initiation of swaddle use and educating the staff about appropriate swaddling (with or without a sleep sack) this data has improved from 30 to 90%.
- Keeping the head of the crib flat has been an area with which staff has done well since the start of the initiative (95-100%). Education about newborn reflux helped convince some of the staff that "back" and "flat" were safe.
- No items in the crib has been our biggest challenge. Multiple education venues with staff, providers and caregivers brought some improvement. When a caregiver expressed not wanting to offend grandparents by not displaying gifts in the crib we realized this was what we needed to focus on. We eventually decided on a mesh bag that would attach to the crib as a way to display gifts but keep them out of the crib. A card was attached to the bag explaining its purpose and also includes the ABCs of safe infant sleep. Since the bags initiation in February 2017, our data has improved from 50% to 98-100%.

What we have learned from our data is that education and modeling safe practices have been the keys to our successes.





DRIVER

Health care professionals understand, actively endorse and model safe sleep practices.

Good Samaritan Hospital Medical Center (NICU)

The observation of safe sleep in the NICU was a challenge for the novice to expert nurses. The learned behavior of staff in a step-down unit with a growing preemie needs to change. For years, the position has been to have the head of bed elevated. After speaking with the neonatologists and staff, we will implement the need for a MD order for newborns who need to have head of bed elevated. Also, there was a need to re-enforce education to staff on swaddling and if more blankets and/or hat are needed to maintain thermoregulation, the infant needs to be back in a thermal controlled isolette.

Nurses are the front line to healthcare and are in a unique position to educate parents and caregivers about risk reduction of SIDS and other sleep-related causes of infant death.

The biggest change within the organization is the increase in awareness amongst the staff on the NICU/MBU; the staff now has additional knowledge to aid in safe sleep education and how they can help to continue to make this project successful.

The NYSPQC Safe Sleep Project was successful in that awareness of the importance of safe sleep was brought to the attention of the MBU/NICU units and the implementation of education poster will continue to serve as a friendly reminder to staff on how they can continue to promote the cause. Even small changes have and will continue to improve patient experiences. The current and continued success of the Safe Sleep project plays largely to the support received from our neonatologists, leadership team and the nursing staff.





DRIVER

Health care professionals understand, actively endorse and model safe sleep practices.

Rochester General Hospital

Challenges:

Our biggest challenge is keeping objects out of cribs. Although greatly improved from our initial months of data collection, keeping burp cloths, bulb syringes and loose clothing out of cribs remains a challenge. We now have a Safe Sleep bulletin board where we post data updates that show improvement and areas to work on. This helps to keep goals for safe sleep in mind. Other challenges include:

- Immigrant population with language barrier and cultural differences: co-sleeping, bundling with thick blankets, lack of crib
- Transitioning premature infants from incubators to open cribs with a safe sleep environment
- Family members' influence on safe sleep environment
- Parental fatigue and bed-sharing
- Parental fatigue and attentiveness to education
- Replacing photographs on unit walls in which infants depicted in unsafe sleep environments

Lessons Learned:

Our lessons learned included 1) nurse champions are key to spread and adoption of safe sleep messaging and 2) having staff assist with data collection (Crib Checks) increases buy-in.

The essential improvements we have made include: annual nurse education; distribution of sleep sacks with education; easier method of documentation of parent education in EMR, and development of Hospital Safe Sleep Policy. We will keep Nurse Champions involved in crib checks and messaging to sustain improvements.







DRIVER

Infant caregivers have the knowledge, skills and self-efficacy to practice safe sleep for every sleep.

Good Samaritan Hospital of Suffern

Lessons Learned:

• Know your patient population and how they learn best. We learned from community-based partners that the Hasidic culture utilizes extended family to care for newborn infants so the mothers may rest. So we extended our safe sleep education to grandmothers as well as the mothers. We also learned that many of our patients do not watch DVDs or television. In the hospital our patients preferred to be taught 1:1 by their nurse rather than watch the safe sleep DVD.



DRIVER

Infant caregivers have the knowledge, skills and self-efficacy to practice safe sleep for every sleep.

White Plains Hospital

Lessons Learned:

- · Our Model of Care at White Plains Hospital includes infant oversight by multiple layers of clinical staff.
- This Model includes the Nursery Nurse, Postpartum Nurse, the Lactation team as well as Management all responsible for Safe Sleep education for each infant and their caregiver.
- · Having multiple layers of oversight significantly increases the opportunities for safe sleep education. Although education will take place prior to discharge, we care for a diverse population with varied cultural beliefs and customs.
- Educating about the importance of current evidenced-based practices, while remaining culturally sensitive to family practices often passed down through generations.
- · It is crucial that Safe Sleep Education begin on Admission. By starting on admission and through daily repetition we can ensure all patients go home receiving Safe Sleep Education consistently.
- · It is important to provide different methods of education based on different learning styles and cultural background. Don't assume an experienced mother is aware of Safe Sleep practices. Taking time to educate not only the parents but extended family as well.

Successes:

- · Our Nursing Staff as well as Support Staff are hardwired in Educating their patients about Safe Sleep practices. The Safety Handout as well as the Safety Poster are part of their Admission Process and used during their rounds.
- · We have added a Safe Sleep Education Check Box in their Teaching Record to ensure consistent documentation is taking place daily as well as on Discharge.
- · During Staff Meetings, staff are informed about our monthly Safe Sleep Data results and it is posted on our unit display board.



DRIVER

Infant caregivers have the knowledge, skills and self-efficacy to practice safe sleep for every sleep.

NYU Winthrop University Hospital

Safe sleep is part of the patient education program. The staff reviews and reinforces the safe sleep materials in the mother's admission packet. It is then documented on the mother's electronic medical record as part of the infant safety program.

The following materials are included in the mother's admission packet:

- · NYSDOH "Follow the ABCs of Safe Sleep" brochure. Also included: ABCs of Safe Sleep magnet, cling, crib card;
- · American Academy of Pediatrics leaflet "A Parent's Guide to Safe Sleep"; and
- · Halo (Sleep Sack Swaddle) brochure "Safe Sleep for Your Baby".



DRIVER

Engage and activate infant caregivers, community to support safe sleep.

Albany Medical Center

Albany Medical Center's grandparent update: A childbirth education class offering for grandparents designed for grandparents-to-be, this class is taught by an experienced childbirth educator and includes a discussion of current obstetrical practices as well as changes in infant care, feeding and safety that have occurred over the past several years.

Question: What were lessons learned from community-based organization partners?

Responses:

Stony Brook Medicine

- Commercialized baby products continue to be a challenge.
- Social media can influence parents' infant safe sleep practices positively or negatively. We worked with our hospital-based social media team to promote evidence-based safe sleep practices during Baby Safety Month in September. We created an "Ask the Experts" webpage that highlights the key steps to keep infants safe while they sleep: https://www.stonybrookmedicine.edu/patientcare/babysafetymonth.



DRIVER

Policies support/facilitate safe sleep practices.

Strong Memorial Hospital

One challenge was elevated head of bed (HOB). An elevated HOB puts infants at risk for suffocating (obstructs airway) by sliding down in the bed or rolling over to prone position. To improve staff compliance, we created a row in the electronic medical record which required staff to document HOB position. The following discharge checklist is placed in the patient's room at 32 weeks gestation:

- My patient education has been updated, including parents have watched: Shaken Baby, Safe Sleep, Car Seat
- I have passed a ___day countdown with the HOB flat or -
- I have passed a ___day countdown with HOB up because that is how I will be at home
- My parents have the HOB Up handout and know how to do this at home

We piloted an algorithm we modified with infants on the step-down team. The safe sleep algorithm was given to Attending and Advanced Practice Providers. It was also placed in their patient care binders and posted in nursing break areas.

To sustain improvements, we plan to:

- 1. Send weekly audit results to the team attending.
- 2. Be consistent in performing audits.
- 3. Find bedside nursing champions to help with the effort.
- 4. We are considering having an order set "Ready for Safe Sleep". Would include HOB Flat, Supine, in Sleep Sack. Require a conversation during rounds before elevating HOB.
- 5. Created a row in the electronic medical record which requires staff to document HOB position.





DRIVER

Policies support/facilitate safe sleep practices.

The University of Vermont Health Network Alice Hyde Medical Center

Reinforcement is the key to success. Continuity from shift to shift further enforces the importance of safe sleep. Education for families and caregivers starts in the prenatal office and continues through the entire stay. Re-education is done whenever needed for patients and care givers. We have our hospital policy that outlines the expectations of the nurse in the teaching and reinforcement of the safe sleep practices. Every parent is discharged with a teaching folder that includes safe sleep practices as a reference to use when at home. Our local community based partners are very good at enforcing the teaching that we review while the patients are with us. Our team recognizes the importance of safe sleep practices, it is ingrained in the routine and teaching that the nurses do with the patients. It is also part of the shift assessment of the baby. We will continue to document the safe sleep teaching and reinforcement within the babies' medical record.





DRIVER

Policies support/facilitate safe sleep practices.

St. Mary's Healthcare Amsterdam

Policy:

The policy has helped our organization model safe sleep practices for infants throughout the hospital including in our maternity unit and ICU. It also is a great resource for supporting teaching points for parents.

Now our community has a better understanding of the importance of safe sleep. We were also able to apply for Cribs for Kids® silver status to signify safe sleep practices within our hospital.

Advice for other hospitals:

A safe sleep policy provides the structure for consistent safe sleep education for all parents and families.

Room signs

- a. Signs in rooms are another visual approach to safe sleep for infants. The pictures are hung within each patient room.
- b. Parents notice the signs and are able to visualize how their infants sleep environment should look.
- c. Be sure to hang pictures that accurately represent what a safe sleep environment should look like.

White boards

- a. The white boards serve as a checklist to ensure that the education regarding safe sleep is complete.
- b. We are able to educate and 95% of our patients respond that they understand safe sleep in our survey.
- c. My advice would be to get a whiteboard for every maternity room.

Safe sleep survey

- a. The surveys help us to recognize when a parent is in need of additional education prior to discharge.
- b. We have a 95% rate of parents who understand safe sleep.5% are parents that are unwilling to adopt the practices.









DRIVER

Spread bright spots within facility and to other facilities.

Newark Wayne Community Hospital

The Road to Becoming a Gold Safe Sleep Champion

Before Newark Wayne Community Hospital became a Gold Champion in the Cribs for Kids® National Safe Sleep Hospital Certification Program, we first had to prove the use of an up-to-date policy, complete staff education on safe sleep and ensure our hospital website included safe sleep information. We then attended two community outreach programs, the Wayne County Fair and babysitting classes, to educate the public on safe sleep. Both activities were well received by the public.



End of Toolkit

E-mail: NYSPQC@health.ny.gov Phone: 518/473-9883 Website: www.nyspqc.org







