Department of Health

Weekly Influenza Surveillance Report

The New York State Department of Health (NYSDOH) collects, compiles, and analyzes information on influenza activity year round in New York State (NYS) and produces this weekly report during the influenza season (October through the following May).¹

During the week ending December 10, 2022

- Influenza activity level was categorized as geographically widespread². This is the tenth consecutive week widespread activity has been reported this season.
- Laboratories tested 127,827 specimens for influenza, of which 52,940 (41%) were positive, a 19% increase over last week.
- Of the 11,682 specimens submitted to WHO/NREVSS clinical laboratories, 3,224 (27.60%) were positive. 3,223 were positive for influenza A and 1 for influenza B.
- Of the 54 specimens tested at Wadsworth Center, 8 were positive for influenza A (H1) and 42 were positive for influenza A (H3).
- The percent of patient visits for influenza-like illness (ILI³) from ILINet providers was 7.62%, above the regional baseline of 3.40%.
- The number of patients hospitalized with laboratory-confirmed influenza was 2,707, a 6% increase over last week.
- There were 3 influenza-associated pediatric deaths reported this week. There have been 4 influenza-associated pediatric deaths reported this season.

Laboratory Reports of Influenza (including NYC)

Influenza activity for the week ending December 10, 2022. Calculated based on reports of lab-confirmed influenza Laboratories that perform testing cases per 100,000 population to the NYSDOH. on residents of NYS report all positive influenza test results to NYSDOH. All 62 counties reported cases this week. • Incidence ranged from 45.72-950.71 cases/100.000 population. New York City Note: Counties with smaller populations are likely to have an incidence rate greater than 10 cases/100,000 population when fewer (less than 10) labconfirmed cases have been reported. Cases by County No cases reported this season Cases reported previously this season, but not this week 0.01-1.99 cases/100,000 population 2-4.99 cases/100,000 population -9.99 cases/100,000 population Greater than or equal to 10 cases/100,000 population

¹ Information about influenza monitoring in New York City (NYC) is available from the NYC Department of Health and Mental Hygiene website at: <u>http://www.nyc.gov/htm//doh/</u>. National influenza surveillance data is available on CDC's FluView website at <u>http://www.cdc.gov/flu/weekly/</u>.
² No Activity: No laboratory-confirmed cases of influenza reported to the NYSDOH.

Sporadic: Small numbers of lab-confirmed cases of influenza reported.

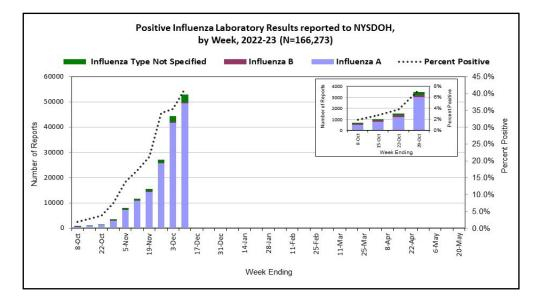
Local: Increased or sustained numbers of lab-confirmed cases of influenza reported in a single region of New York State; sporadic in rest of state. Regional: Increased or sustained numbers of lab-confirmed cases of influenza reported in at least two regions but in fewer than 31 of 62 counties. Widespread: Increased or sustained numbers of lab-confirmed cases of influenza reported is greater than 31 of the 62 counties.

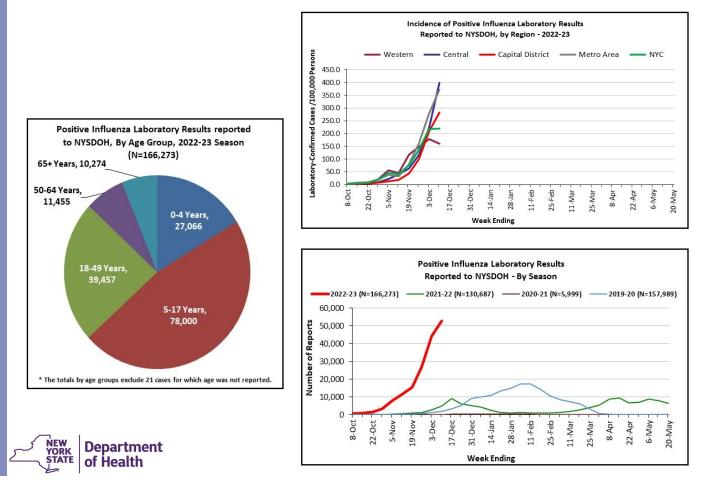
Increased or sustained is defined as 2 or more cases of laboratory-confirmed influenza per 100,000 population.

3 ILI = influenza-like illness, defined as temperature 100° F with cough and/or sore throat in the absence of a known cause other than influenza.

Test results may identify influenza Type A, influenza Type B, or influenza without specifying Type A or B. Some tests only give a positive or negative result and cannot identify influenza type (not specified).

County-level data is displayed on the NYS Weekly Influenza Surveillance (Interactive Views) at https://nyshc.health.ny.gov/web/nyapd/new-york-state-flu-tracker. To download the data, please go to Health Data NY at https://health.data.ny.gov/web/nyapd/new-york-state-flu-tracker. To download the data, please go to Health Data NY at https://health.data.ny.gov/Health/Influenza-Laboratory-Confirmed-Cases-By-County-Beg/jr8b-6gh6.

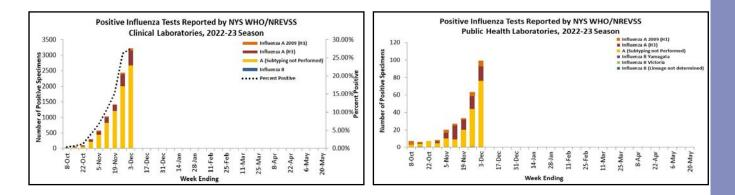




World Health Organization (WHO) and National Respiratory & Enteric Virus Surveillance System (NREVSS) Collaborating Laboratories

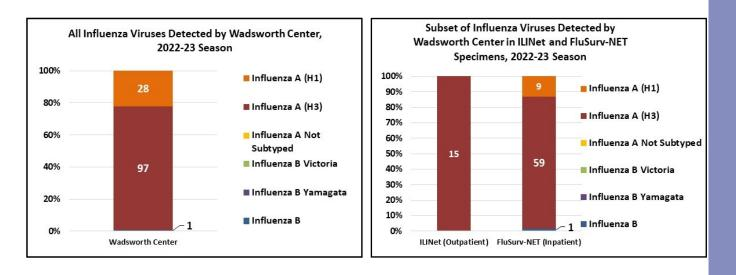
Clinical laboratories that are WHO and/or NREVSS collaborating laboratories for virologic surveillance report weekly the number of respiratory specimens tested and the number positive for influenza types A and B to CDC. Since denominator data is provided, the weekly percentage of specimens testing positive for influenza is calculated.

Public health laboratories that are WHO and/or NREVSS collaborating laboratories also report the influenza A subtype (H1 or H3) and influenza B lineage (Victoria or Yamagata).



Influenza Virus Types and Subtypes Identified at Wadsworth Center (excluding NYC)

Wadsworth Center, the NYSDOH public health laboratory, tests specimens from sources including, outpatient healthcare providers (ILINet) and hospitals (FluSurv-NET). There are 2 common subtypes of influenza A viruses – H1 and H3. Wadsworth also identifies the **lineage of influenza B specimens Yamagata or Victoria. Rarely, an influenza virus is unable to have it's subtype or lineage identified by the laboratory.** Wadsworth sends a subset of positive influenza specimens to the CDC for further virus testing and characterization.





WEEKLY INFLUENZA SURVEILLANCE REPORT

Influenza Antiviral Resistance Testing

The Wadsworth Center Virology Laboratory performs surveillance testing for antiviral drug resistance.4

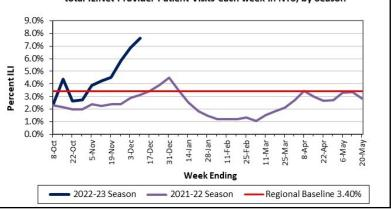
Data will be displayed here later in the season.

Outpatient Influenza-like Illness Surveillance Network (ILINet) (excluding NYC)

The NYSDOH works with ILINet healthcare providers who report the total number of patients seen and the total number of those with complaints of influenza-like illness (ILI) every week in an outpatient setting.

The CDC uses trends from past years to determine a regional baseline rate of doctors' office visits for ILI. For NYS, the regional baseline is currently 3.40%. Numbers above this regional baseline suggest high levels of illness consistent with influenza in the state.

Note that surrounding holiday weeks, it is not uncommon to notice a fluctuation in the ILI rate. This is a result of the different pattern of patient visits for non-urgent needs. Percent of Influenza-like Illness (ILI) based on total ILINet Provider Patient Visits each week in NYS, by Season



Emergency Department Visits for ILI-Syndromic Surveillance (excluding NYC)

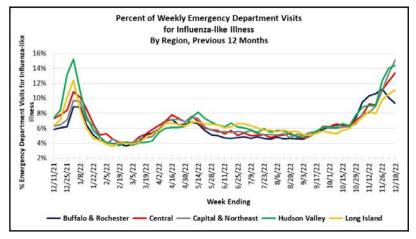
Hospitals around NYS report the number of patients seen in their emergency departments with complaints of ILI. This is called syndromic surveillance.

An increase in visits to hospital emergency departments for ILI can be one sign that influenza has arrived in that part of NYS.

Syndromic surveillance does not reveal the actual cause of illness, but is thought to correlate with emergency department visits for influenza.

Department

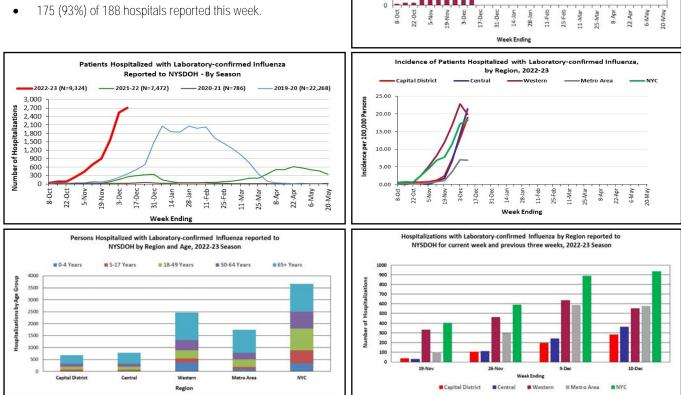
of Health





Patients Hospitalized with Laboratory-Confirmed Influenza (including NYC)

- Hospitals in NYS and NYC report the number of hospitalized patients with laboratory-confirmed influenza to NYSDOH.
- The following graphs display incidence admissions "newly admitted".
- 175 (93%) of 188 hospitals reported this week.



3000

2500 2000

1000

500

Number of Hosp 1500 Patients Hospitalized with Laboratory-confirmed Influenza reported to NYSDOH, by Week,

2022-23 (N=9,324)

Healthcare-associated Influenza Activity (including NYC)

Hospitals and nursing homes in NYS report outbreaks of influenza to the State. An outbreak in these settings is defined as one or more healthcare facility-associated case(s) of confirmed influenza in a patient or resident or two or more cases of influenza-like illness among healthcare workers and patients/residents of a facility on the same unit within 7 days. Outbreaks are considered confirmed only with positive laboratory testing.5

Week-to-Date (CDC week - 49)	Capital Region			Central Region			Metro Region			Western Region			Statewide (Total)		
12/4/2022 through 12/10/2022	ACF	LTCF	Total	ACF	LTCF	Total	ACF	LTCF	Total	ACF	LTCF	Total	ACF	LTCF	Total
# Outbreaks* lab-confirmed influenza (any type)	4	11	15	3	11	14	11	27	38	3	9	12	21	58	79
# Outbreaks* viral respiratory illness**			0			0			0			0	0	0	0
Total # Outbreaks	4	11	15	3	11	14	11	27	38	3	9	12	21	58	79
Season-to-Date (CDC week - 49)	Capital Region			Central Region			Metro Region			Western Region			Statewide (Total)		
10/2/22 through 12/10/2022	ACF	LTCF	Total	ACF	LTCF	Total	ACF	LTCF	Total	ACF	LTCF	Total	ACF	LTCF	Total
# Outbreaks* lab-confirmed influenza (any type)	4	19	23	5	27	32	36	58	94	12	41	53	57	145	202
# Outbreaks* viral respiratory illness**			0			0			0			0	0	0	0
Total # Outbreaks	4	19	23	5	27	32	36	58	94	12	41	53	57	145	202

ACF - Article 28 Acute Care Facility

LTCF - Article 28 Long Term Care Facility

*Outbreaks are reported based on the onset date of symptoms in the first case

** Includes influenza-like illness outbreaks where no testing is performed or where an alternate etiology was identified (excludes COVID-19)

For information about the flu mask regulation and the current status of the Commissioner's declaration, please visit www.health.ny.gov/FluMaskReg



⁵For more information on reporting of healthcare-associated influenza, visit http://www.health.ny.gov/diseases/communicable/control/respiratory_disease_checklist.htm

WEEKLY INFLUENZA SURVEILLANCE REPORT

Influenza Hospitalization Surveillance Network (FluSurv-NET)

As part of the CDC's FluSurv-NET, the NYS Emerging Infections Program (EIP) conducts enhanced surveillance for hospitalized cases of laboratory-confirmed influenza among residents of 15 counties.⁶ Underlying health conditions are assessed through medical chart reviews for cases identified during the season.7

Data will be displayed here later in the season.

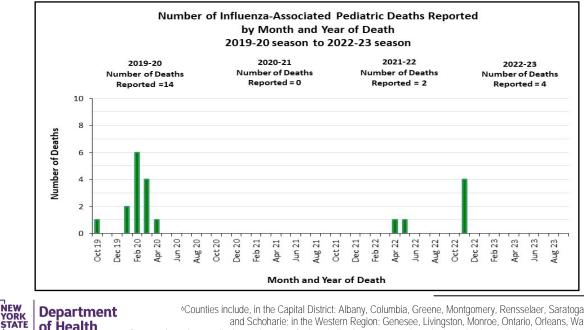
Department

of Health

Pediatric influenza-associated deaths reported (including NYC)

Local health departments report pediatric influenza-associated deaths to NYSDOH.

Flu-associated deaths in children younger than 18 years old are nationally notifiable. Influenza-associated deaths in persons 18 years and older are not notifiable. All pediatric flu-associated deaths included in this report are laboratory-confirmed.



⁶Counties include, in the Capital District: Albany, Columbia, Greene, Montgomery, Rensselaer, Saratoga, Schenectady, and Schoharie; in the Western Region: Genesee, Livingston, Monroe, Ontario, Orleans, Wayne, and Yates ⁷Data are based on medical record reviews for hospitalized cases currently under investigation and should be considered preliminary.