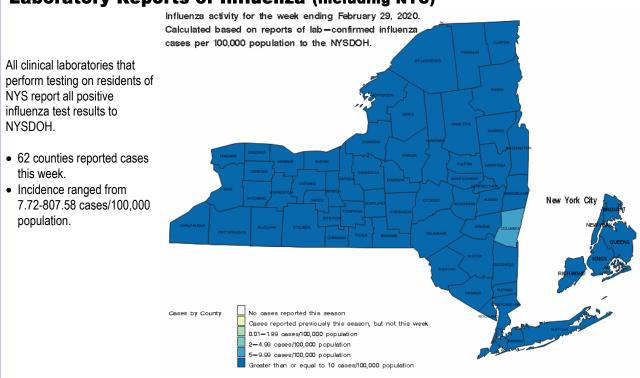
Department of Health

Weekly Influenza Surveillance Report

The New York State Department of Health (NYSDOH) collects, compiles, and analyzes information on influenza activity year round in New York State (NYS) and produces this weekly report during the influenza season (October through the following May).¹

During the week ending February 29, 2020

- Influenza activity level was categorized as geographically **widespread**². This is the 14th consecutive week that widespread activity has been reported.
- There were 8,459 laboratory-confirmed influenza reports, a 20% decrease over last week.
- Of the 2,927 specimens submitted by WHO/NREVSS clinical laboratories, 702 (23.98%) were positive. 482 were influenza A (97 H1, 26 H3 and 359 subtyping not performed) and 220 were influenza B.
- Of the 88 specimens resulted at Wadsworth Center, 67 were positive for influenza. 37 were influenza A (H1), 4 were
- influenza A (H3), 1 was influenza A (not subtyped), 1 was influenza B (Yamagata) and 24 were influenza B (Victoria).
- Reports of percent of patient visits for influenza-like illness (ILI³) from ILINet providers was 3.75%, above the regional baseline of 3.20%.
- The number of patients hospitalized with laboratory-confirmed influenza was 1,236, a 17% decrease over last week.
- There were no influenza-associated pediatric deaths reported this week. There have been 9 influenza-associated pediatric deaths reported this season.



Laboratory Reports of Influenza (including NYC)

¹ Information about influenza monitoring in New York City (NYC) is available from the NYC Department of Health and Mental Hygiene website at: <u>http://www.nyc.gov/html/doh/</u>. National influenza surveillance data is available on CDC's FluView website at <u>http://www.cdc.gov/flu/weekly/</u>.
² No Activity: No laboratory-confirmed cases of influenza reported to the NYSDOH.

Sporadic: Small numbers of lab-confirmed cases of influenza reported.

Local: Increased or sustained numbers of lab-confirmed cases of influenza reported in a single region of New York State; sporadic in rest of state. Regional: Increased or sustained numbers of lab-confirmed cases of influenza reported in at least two regions but in fewer than 31 of 62 counties. Widespread: Increased or sustained numbers of lab-confirmed cases of influenza reported in greater than 31 of the 62 counties.

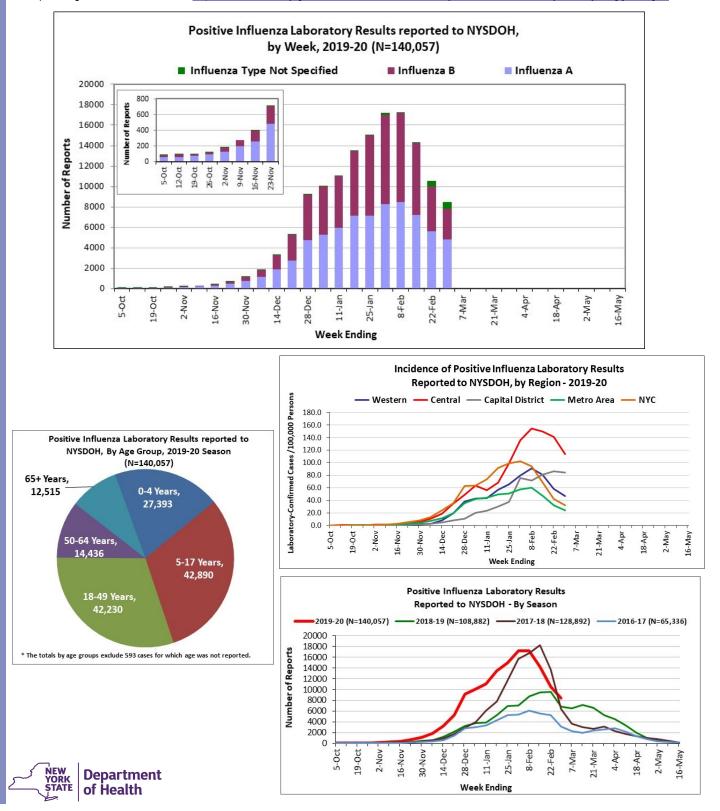
Increased or sustained is defined as 2 or more cases of laboratory-confirmed influenza per 100,000 population.

3 ILI = influenza-like illness, defined as temperature 100° F with cough and/or sore throat in the absence of a known cause other than influenza

Laboratory Reports of Influenza (including NYC)

Test results may identify influenza Type A, influenza Type B, or influenza without specifying Type A or B. Some tests only give a positive or negative result and cannot identify influenza type (not specified).

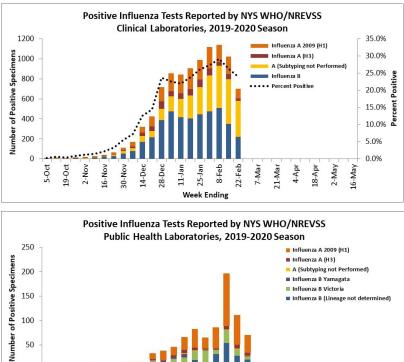
County-level data is displayed on the NYS Flu Tracker at <u>https://nyshc.health.ny.gov/web/nyapd/new-york-state-flu-tracker</u>. To download the data, please go to Health Data NY at <u>https://health.data.ny.gov/Health/Influenza-Laboratory-Confirmed-Cases-By-County-Beg/jr8b-6gh6</u>.



World Health Organization (WHO) and National Respiratory & Enteric Virus Surveillance System (NREVSS) Collaborating Laboratories

Clinical laboratories that are WHO and/or NREVSS collaborating laboratories for virologic surveillance report weekly the number of respiratory specimens tested and the number positive for influenza types A and B to CDC. Because denominator data is provided, the weekly percentage of specimens testing positive for influenza is calculated.

Public health laboratories that are WHO and/or NREVSS collaborating laboratories also report the influenza A subtype (H1 or H3) and influenza B lineage (Victoria or Yamagata).



11-Jan 25-Jan

Week Ending

22-Feb

8-Feb

21-Mar

4-Apr .8-Apr 2-May

7-Mai

Influenza Virus Types and Subtypes Identified at Wadsworth Center (excluding NYC)

19-0ct

2-Nov

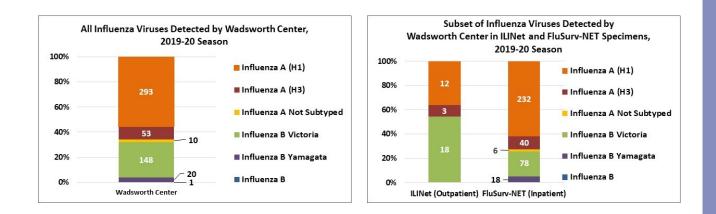
0

5-Oct

Wadsworth Center, the NYSDOH public health laboratory, tests specimens from sources including, outpatient healthcare providers (ILINet) and hospitals (FluSurv-NET). There are 2 common subtypes of influenza A viruses – H1 and H3. Wadsworth also identifies the lineage of influenza B specimens Yamagata or Victoria. Rarely, an influenza virus is unable to have it's subtype or lineage identified by the laboratory. Wadsworth sends a subset of positive influenza specimens to the CDC for further virus testing and characterization.

30-Nov 14-Dec 28-Dec

16-Nov





L6-May

WEEKLY INFLUENZA SURVEILLANCE REPORT

Influenza Antiviral Resistance Testing

The Wadsworth Center Virology Laboratory performs surveillance testing for antiviral drug resistance.4

NYS Antiviral Resistance Testing Results on Samples Collected Season-to-date, 2019-20

		FDA Approved Antivirals								
Influenza Virus	Samples Tested	Oseltamivir Resistant Viruses, Number (%)	Zanamivir Resistant Viruses, Number (%)	Baloxavir Resistant Viruses, Number (%)						
A (H1N1pdm09)	15	1 (6.6%)	0 (0%)	0 (0%)						
A (H3N2) ⁱⁱ	13	0 (0%)	0 (0%)	0 (0%)						
B ⁱⁱⁱ	23	0 (0%)	0 (0%)	0 (0%)						

i. Majority of samples tested by pyrosequencing for the H275Y variant in the neuraminidase gene (NA) which confers resistance to oseltamivir. A subset tested by Whole Genome Next Generation Sequencing (WG-NGS) for other variants known to cause, or suspected of causing, resistance to antivirals.

ii. Majority of samples tested by pyrosequencing for variants at codons E119, R29K, and N294 in the NA. A subset tested by WG-NGS for other variants known to cause, or suspected of causing, resistance to antivirals.

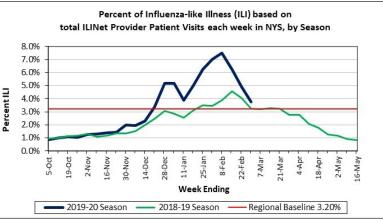
iii. Majority of samples tested by pyrosequencing for variants at codons D197, and I221 in the NA. A subset tested by WG-NGS for other variants known to cause, or suspected of causing, resistance to antivirals.

Outpatient Influenza-like Illness Surveillance Network (ILINet) (excluding NYC)

The NYSDOH works with ILINet healthcare providers who report the total number of patients seen and the total number of those with complaints of influenza-like illness (ILI) every week in an outpatient setting.

The CDC uses trends from past years to determine a regional baseline rate of doctors' office visits for ILI. For NYS, the regional baseline is currently 3.10%. Numbers above this regional baseline suggest high levels of illness consistent with influenza in the state.

Note that surrounding holiday weeks, it is not uncommon to notice a fluctuation in the ILI rate. This is a result of the different pattern of patient visits for non-urgent needs.

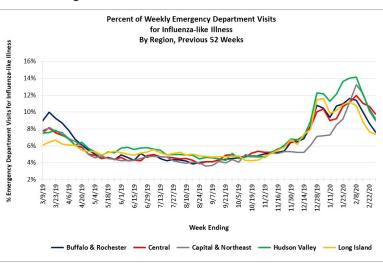


Emergency Department Visits for ILI-Syndromic Surveillance (excluding NYC)

Hospitals around NYS report the number of patients seen in their emergency departments with complaints of ILI. This is called syndromic surveillance.

An increase in visits to hospital emergency departments for ILI can be one sign that influenza has arrived in that part of NYS.

Syndromic surveillance does not reveal the actual cause of illness, but is thought to correlate with emergency department visits for influenza.

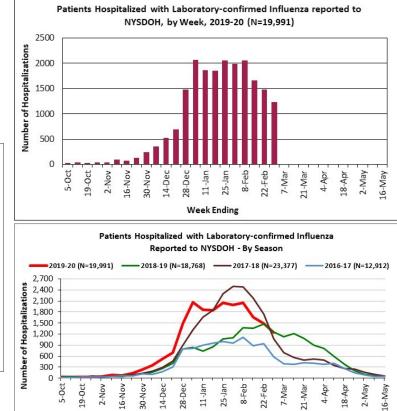




⁴Additional information regarding national antiviral resistance testing, as well as recommendations for antiviral treatment and chemoprophylaxis of influenza virus infection, can be found at http://www.cdc.gov/flu/weekly/.

Patients Hospitalized with Laboratory-Confirmed Influenza (including NYC)

Hospitals in NYS and NYC report the number of hospitalized patients with laboratory-confirmed Influenza to NYSDOH. 170 (93%) of 182 hospitals reported this week.



Week Ending

Patients Hospitalized with Laboratoryconfirmed Influenza reported to NYSDOH, By Age Group, 2019-20 Season (N=19,991) 0-4 Years, 2,197 5-17 Years, 1,635 55+ Years, 7,350 18-49 Years, 4,551 50-64 Years, 4,258

Influenza Hospitalization Surveillance Network (FluSurv-NET)

As part of the CDC's FluSurv-NET, the NYS Emerging Infections Program (EIP) conducts enhanced surveillance for hospitalized cases of laboratory-confirmed influenza among residents of 15 counties.⁵ Underlying health conditions are assessed through medical chart reviews for cases identified during the season.⁶

FluSurv-Net estimated hospitalization rates will be updated weekly starting later this season.

⁵Counties include, in the Capital District: Albany, Columbia, Greene, Montgomery, Rensselaer, Saratoga, Schenectady, and Schoharie; in the Western Region: Genesee, Livingston, Monroe, Ontario, Orleans, Wayne, and Yates ⁶Data are based on medical record reviews for 776 of 2425 hospitalized cases currently under investigation and should be considered preliminary.



Hospitals and nursing homes in NYS report outbreaks of influenza to the State. An outbreak in these settings is defined as one or more healthcare facility-associated case(s) of confirmed influenza in a patient or resident or two or more cases of influenza-like illness among healthcare workers and patients/residents of a facility on the same unit within 7 days. Outbreaks are considered confirmed only with positive laboratory testing.⁷

Week-to-Date (CDC week - 9)	Capital Region		Central Region		Metro Region		Western Region			Statewide (Total)					
2/23/2020 through 2/29/2020		LTCF	Total	ACF	LTCF	Total	ACF	LTCF	Total	ACF	LTCF	Total	ACF	LTCF	Total
# Outbreaks* lab-confirmed influenza (any type)			4	1	8	9	14	9	23	2	3	5	21	20	41
# Outbreaks* viral respiratory illness**			0			0			0			0	0	0	0
Total # Outbreaks	4	0	4	1	8	9	14	9	23	2	3	5	21	20	41
Season-to-Date (CDC week - 9)	Capital Region		Central Region		Metro Region		Western Region		Statewide (Total)						
9/29/2019 through 2/29/2020	ACF	LTCF	Total	ACF	LTCF	Total	ACF	LTCF	Total	ACF	LTCF	Total	ACF	LTCF	Total
# Outbreaks* lab-confirmed influenza (any type)		29	46	22	55	77	372	251	623	33	<mark>6</mark> 9	102	444	404	848
# Outbreaks* viral respiratory illness**		1	1		6	6	1	5	6		3	3	1	15	16
Total # Outbreaks		30	47	22	61	83	373	256	629	33	72	105	445	419	864

ACF - Article 28 Acute Care Facility

LTCF - Article 28 Long Term Care Facility

*Outbreaks are reported based on the onset date of symptoms in the first case

** Includes outbreaks of suspect influenza and/or other viral upper respiratory pathogens

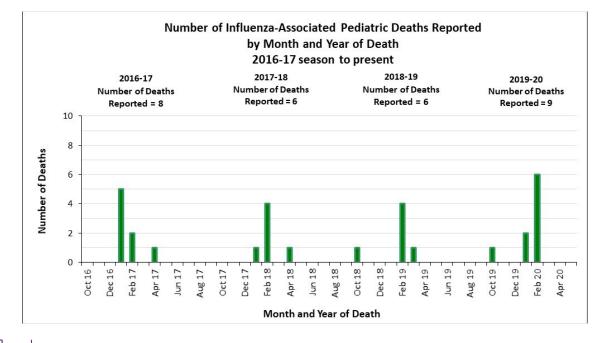
For information about the flu mask regulation and the current status of the Commissioner's declaration, please visit www.health.ny.gov/FluMaskReg

Pediatric influenza-associated deaths reported (including NYC)

Local health departments report pediatric influenza-associated deaths to NYSDOH.

Flu-associated deaths in children younger than 18 years old are nationally notifiable. Influenza-associated deaths in persons 18 years and older are not notifiable.

All pediatric flu-associated deaths included in this report are laboratory-confirmed.



Department of Health

⁷For more information on reporting of healthcare-associated influenza, visit http://www.health.ny.gov/diseases/communicable/control/respiratory_disease_checklist.htm