

# Weekly Influenza Surveillance Report

The New York State Department of Health (NYSDOH) collects, compiles, and analyzes information on influenza activity year round in New York State (NYS) and produces this weekly report during the influenza season (October through the following May).<sup>1</sup>

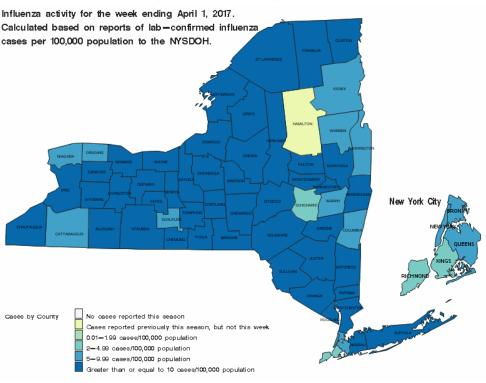
## During the week ending April 1, 2017

- Influenza activity level was categorized as geographically widespread<sup>2</sup>. This is the 15th consecutive week that widespread
  activity has been reported.
- There were **2,613** laboratory-confirmed influenza reports, an **11% increase** over last week.
- Of the 1,287 specimens submitted to NYS WHO/NREVSS laboratories, 188 (14.61%) were positive for influenza.
- Of the 72 specimens tested at Wadsworth Center, 20 were positive for influenza. 19 were influenza A (H3) and 1 was influenza B.
- Reports of percent of patient visits for influenza-like illness (ILI³) from ILINet providers was **5.78**%, which is above the regional baseline of 3.00%.
- The number of patients hospitalized with laboratory-confirmed influenza was 385, a 7% decrease over last week.
- There was one influenza-associated pediatric death reported this week. There have been eight influenza-associated
  deaths this season.

## Laboratory Reports of Influenza (including NYC)

All clinical laboratories that perform testing on residents of NYS report all positive influenza test results to NYSDOH.

- 61 counties reported cases this week.
- Incidence ranged from 0-100.22 cases/100,000 population.



<sup>&</sup>lt;sup>1</sup> Information about influenza monitoring in New York City (NYC) is available from the NYC Department of Health and Mental Hygiene website at: <a href="http://www.nyc.gov/html/doh/">http://www.nyc.gov/html/doh/</a>. National influenza surveillance data is available on CDC's FluView website at http://www.cdc.gov/flu/weekly/.

Sporadic: Small numbers of lab-confirmed cases of influenza reported.

Local: Increased or sustained numbers of lab-confirmed cases of influenza reported in a single region of New York State; sporadic in rest of state.

Regional: Increased or sustained numbers of lab-confirmed cases of influenza reported in at least two regions but in fewer than 31 of 62 counties.

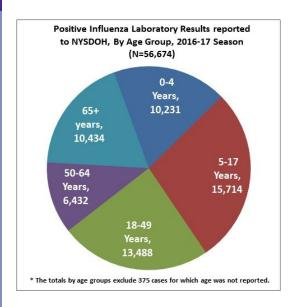
Widespread: Increased or sustained numbers of lab-confirmed cases of influenza reported in greater than 31 of the 62 counties.

Increased or sustained is defined as 2 or more cases of laboratory-confirmed influenza per 100,000 population.

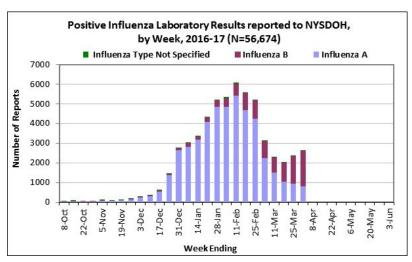
<sup>&</sup>lt;sup>2</sup> No Activity: No laboratory-confirmed cases of influenza reported to the NYSDOH.

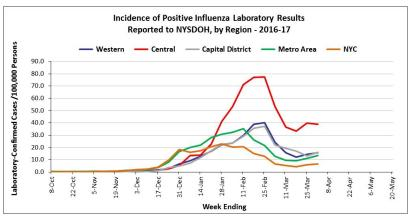
<sup>3</sup> ILI = influenza-like illness, defined as temperature 100° F with cough and/or sore throat in the absence of a known cause other than influenza

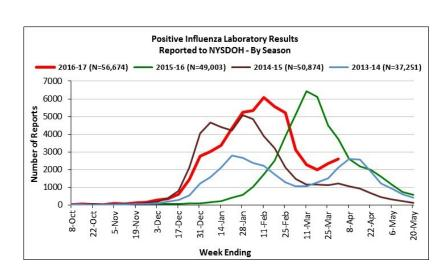
## Laboratory Reports of Influenza (including NYC)



Test results may identify influenza Type A, influenza Type B, or influenza without specifying Type A or B. Some tests only give a positive or negative result and cannot identify influenza type (not specified).



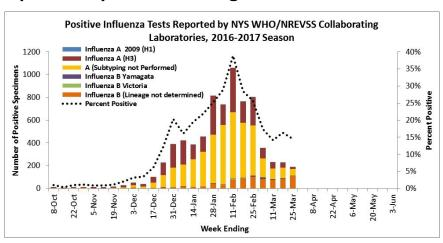




# World Health Organization (WHO) and National Respiratory & Enteric Virus Surveillance System (NREVSS) Collaborating Laboratories

Seventeen clinical virology laboratories in NYS and NYC, including the Wadsworth Center, are WHO and/or NREVSS collaborating laboratories for influenza surveillance.

These labs report weekly the number of respiratory specimens tested and the number positive for influenza types A and B to CDC. Some labs also report the influenza A subtype (H1 or H3) and influenza B lineage (Victoria or Yamagata). Because denominator data is provided, the weekly percentage of specimens testing positive for influenza is calculated.

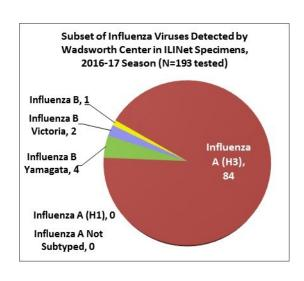


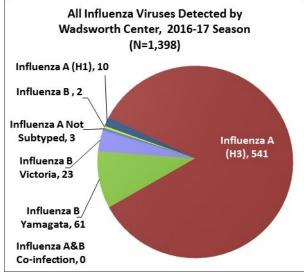
Influenza Virus Types and Subtypes Identified at Wadsworth Center (excluding NYC)

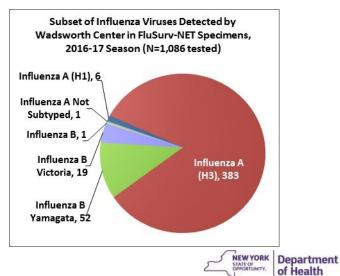
Wadsworth Center, the NYSDOH public health laboratory, tests specimens from sources including, outpatient healthcare providers (ILINet) and hospitals (FluSurv-NET).

There are 2 common subtypes of influenza A viruses – H1 and H3. Each subtype has a slightly different genetic makeup. Wadsworth also identifies the lineage of influenza B specimens –Yamagata or Victoria. Rarely, an influenza virus is unable to have it's subtype or lineage identified by the laboratory.

Wadsworth sends a subset of positive influenza specimens to the CDC for further virus testing and characterization.







### **Influenza Antiviral Resistance Testing**

The Wadsworth Center Virology Laboratory performs surveillance testing for antiviral drug resistance. 4

#### NYS Antiviral Resistance Testing Results on Samples Collected Season to date, 2016-17

		Oseltamivir	Zanamivir			
	Samples	Resistant Viruses,	Samples	Resistant Viruses,		
	tested	Number (%)	tested	Number (%)		
Influenza A (H3N2) <sup>i</sup>	117	0 (0.0)	0	0 (0.0)		
Influenza B <sup>ii</sup>	0	0 (0.0)	0	0 (0.0)		
2009 Influenza A (H1N1) iii	6	0 (0.0)	0	0 (0.0)		

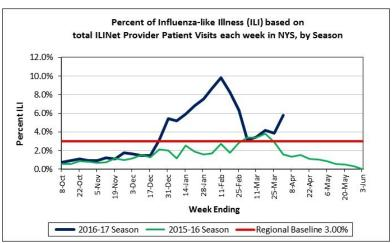
- I. All samples tested for oseltamivir resistance by pyrosequencing for E119V, R292K, and N294S in the neuraminidase gene (NA), and a subset tested by NA dideoxy sequencing for other variations known to cause, or suspected of causing, resistance to neuraminidase inhibitor drugs including zanamivir and oseltamivir.
- II. Samples tested by whole gene dideoxysequencing of the neuraminidase gene. Sequence data reviewed for variations known to cause, or suspected of causing, resistance to neuraminidase inhibitor drugs including zanamivir and oseltamivir.
- III. All samples tested by pyrosequencing for the H275Y variant in the neuraminidase gene which confers resistance to oseltamivir, and a subset tested by NA dideoxy sequencing for other variations known to cause, or suspected of causing, resistance to neuraminidase inhibitor drugs including zanamivir and oseltamivir.

# Outpatient Influenza-like Illness Surveillance Network (ILINet) (excluding NYC)

The NYSDOH works with ILINet healthcare providers who report the total number of patients seen and the total number of those with complaints of influenza-like illness (ILI) every week in an outpatient setting.

The CDC uses trends from past years to determine a regional baseline rate of doctors' office visits for ILI. For NYS, the regional baseline is currently 3%. Numbers above this regional baseline suggest high levels of illness consistent with influenza in the state.

Note that surrounding holiday weeks, it is not uncommon to notice a fluctuation in the ILI rate. This is a result of the different pattern of patient visits for non-urgent needs.

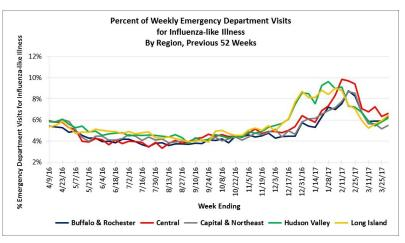


## **Emergency Department**

Hospitals around NYS report the number of patients seen in their emergency departments with complaints of ILI. This is called syndromic surveillance.

An increase in visits to hospital emergency departments for ILI can be one sign that influenza has arrived in that part of NYS.

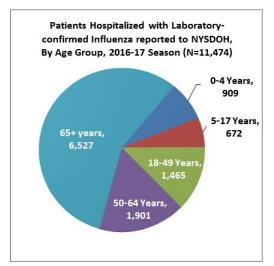
Syndromic surveillance does not reveal the actual cause of illness, but is thought to correlate with emergency department visits for influenza.

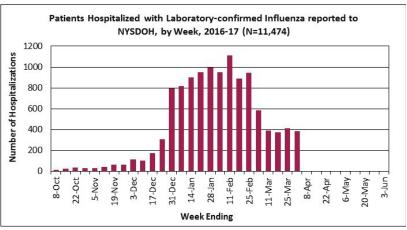


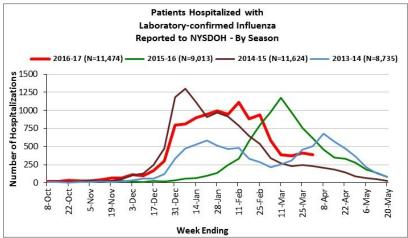


Patients Hospitalized with Laboratory-Confirmed Influenza (including NYC)

Hospitals in NYS and NYC report the number of hospitalized patients with laboratory-confirmed influenza to NYSDOH. 171 (93%) of 184 hospitals reported this week.

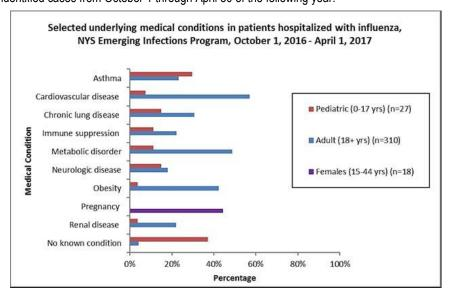


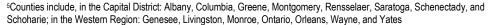




# Influenza Hospitalization Surveillance Network (FluSurv-NET)

As part of the CDC's FluSurv-Net, the NYS Emerging Infections Program (EIP) conducts enhanced surveillance for hospitalized cases of laboratory-confirmed influenza among residents of 15 counties.<sup>5</sup> Medical chart reviews are completed, and underlying health conditions noted for all identified cases from October 1 through April 30 of the following year.







Statewide (Total)

### Healthcare-associated Influenza Activity (including NYC)

Capital Region

Hospitals and nursing homes in NYS report outbreaks of influenza to the State. An outbreak in these settings is defined as one or more healthcare facility-associated case(s) of confirmed influenza in a patient or resident or two or more cases of influenza-like illness among healthcare workers and patients/residents of a facility on the same unit within 7 days. Outbreaks are considered confirmed only with positive laboratory testing.<sup>6</sup>

Central Region

3/26/17 through 4/1/17	ACF	LTCF	Total	ACF	LTCF	Total	ACF	LTCF	Total	ACF	LTCF	Total	ACF	LTCF	Total
# Outbreaks* Lab-confirmed Influenza (any type)		1	1	2	6	8	5	6	11		1	1	7	14	21
#Outbreaks* viral respiratory illness**			0			0			0		1	1	0	1	1
Total # Outbreaks	0	1	1	2	6	8	5	6	11	0	2	2	7	15	22
Season-to-Date (CDC week - 13)	Ca	apital Regi	on	C	entral Regi	on	N	1etro Regi	on	W	estern Reg	ion	Sta	tewide (To	tal)
10/2/16 through 4/1/17	ACF	LTCF	Total	ACF	LTCF	Total	ACF	LTCF	Total	ACF	LTCF	Total	ACF	LTCF	Total
# Outbreaks* Lab-confirmed Influenza (any type)	15	53	68	18	87	105	212	227	439	26	79	105	271	446	717
# Outbreaks* viral respiratory illness**		15	15		13	13		10	10	1	10	11	1	48	49
Total # Outbreaks	15	68	83	18	100	118	212	237	449	27	89	116	272	494	766

ACF - Article 28 Acute Care Facility

Week-to-Date (CDC week - 13)

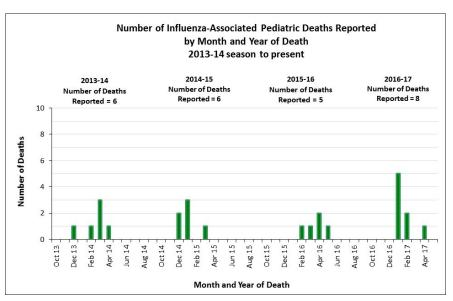
For information about the flu mask regulation and the current status of the Commissioner's declaration, please visit www.health.ny.gov/FluMaskReg

## Pediatric influenza-associated deaths reported (including NYC)

Local health departments report pediatric influenza-associated deaths to NYSDOH.

Flu-associated deaths in children younger than 18 years old are nationally notifiable. Influenza-associated deaths in persons 18 years and older are not notifiable.

All pediatric flu-associated deaths included in this report are laboratory-confirmed.



Metro Region

Western Region

LTCF - Article 28 Long Term Care Facility

<sup>\*</sup>Outbreaks are reported based on the onset date of symptoms in the first case

<sup>\*\*</sup> Includes outbreaks of suspect influenza and/or other viral upper respiratory pathogens