

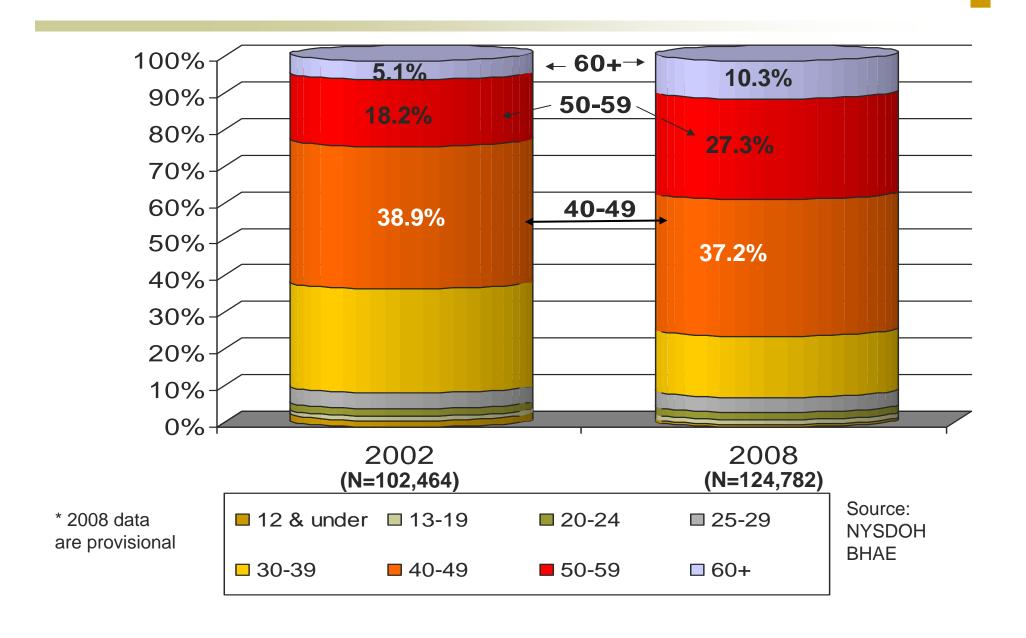
Data Overview and Current Planning/Programs:
New York State

Changes in the Population Living with HIV/AIDS in New York State, 2002-2007

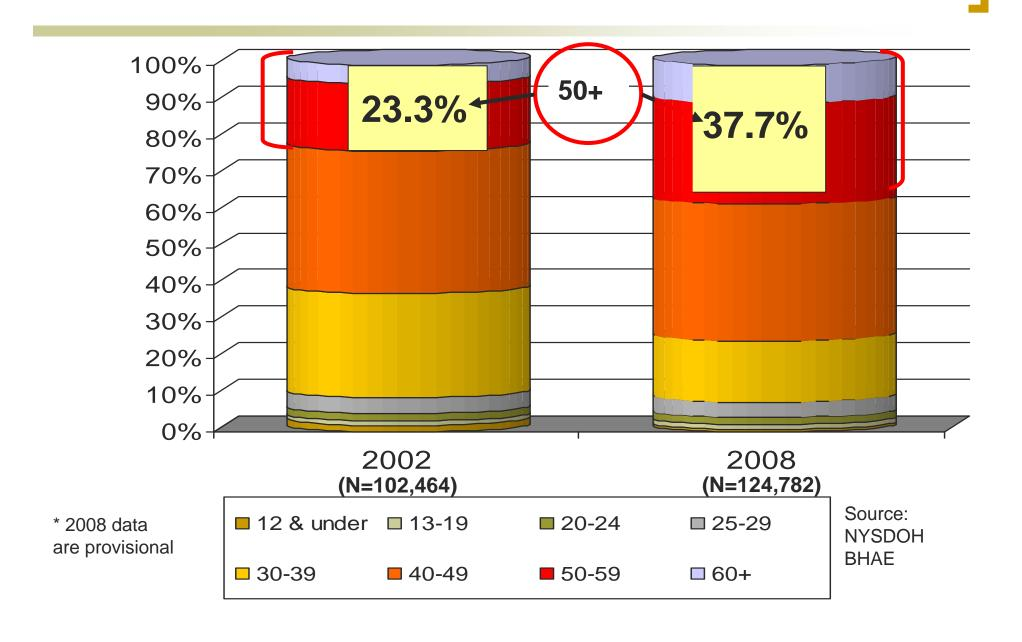
- HIV/AIDS Registry
- Matching
 - NYS Death Registry
 - National Death Registry

Source: NYSDOH Bureau of HIV/AIDS Epidemiology (BHAE)

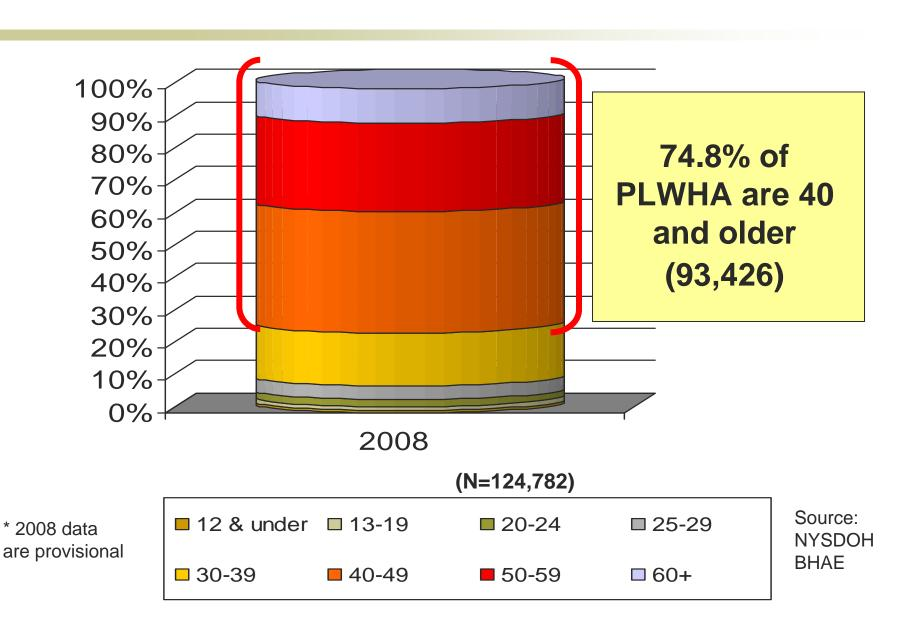
By Age, New York State, end of year, 2002 and 2008*



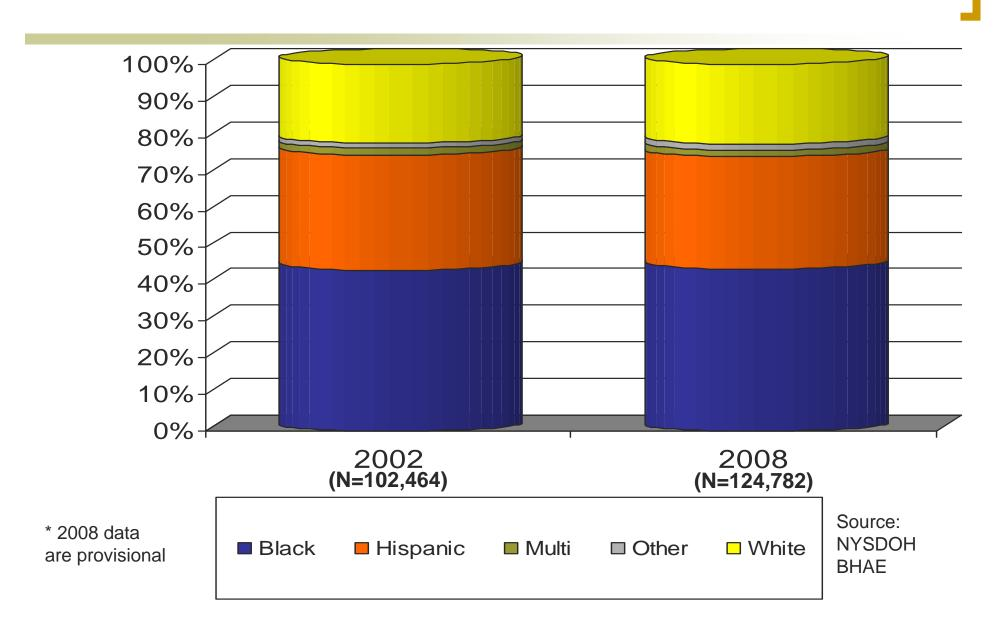
By Age, New York State, end of year, 2002 and 2008*



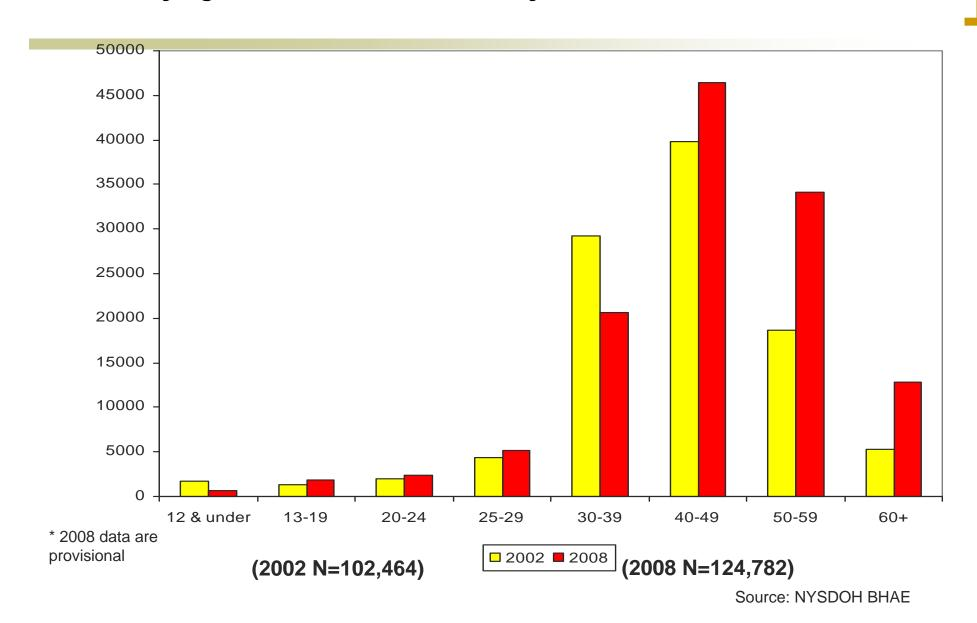
By Age, New York State, end of 2008*



By Race/Ethnicity, New York State, end of year, 2002 and 2008*

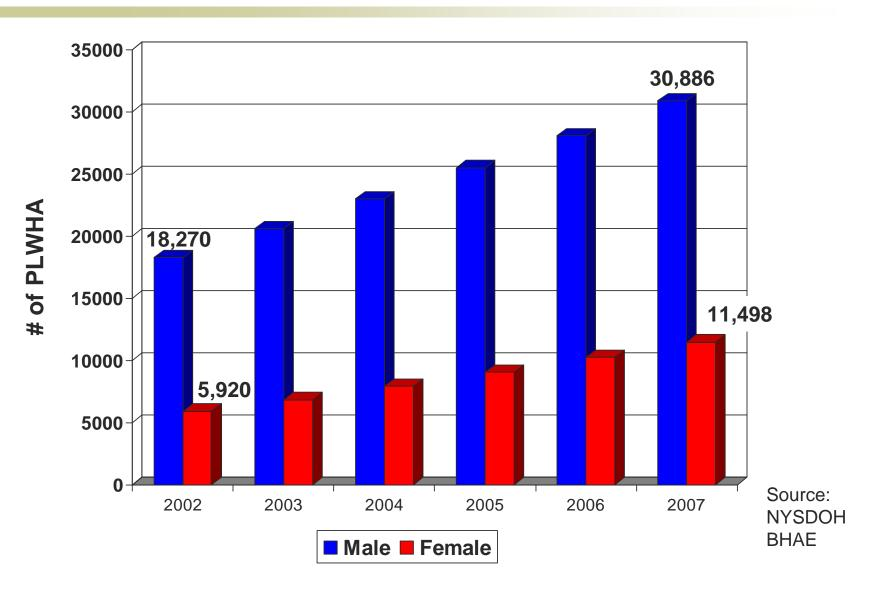


By Age, New York State, end of year, 2002 and 2008*

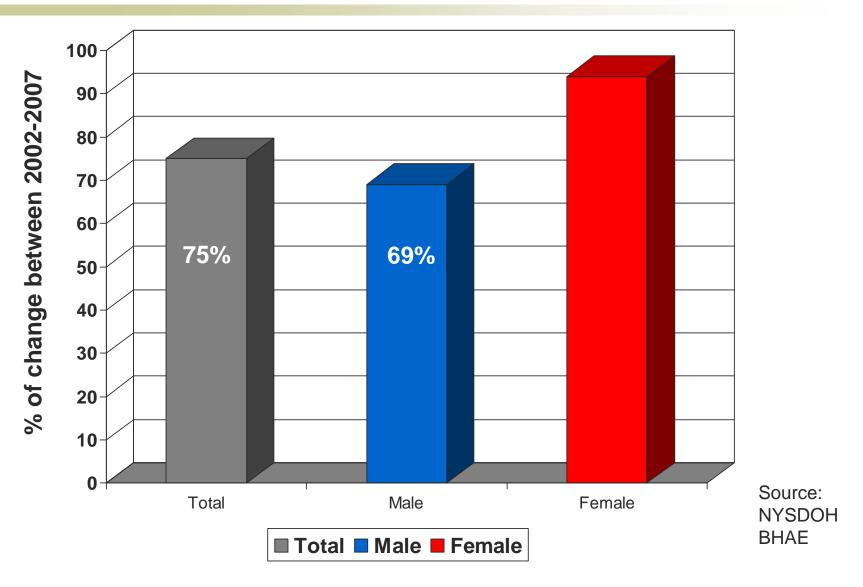


PLWHA 50 and Older, NYS, 2002-2007

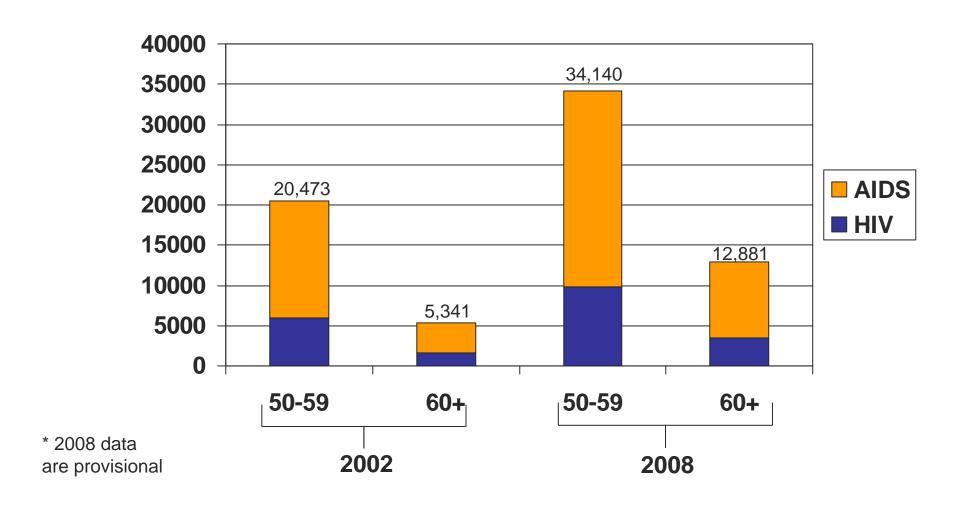
PLWHA 50 Years and Older, by Gender, NYS, 2002-2007



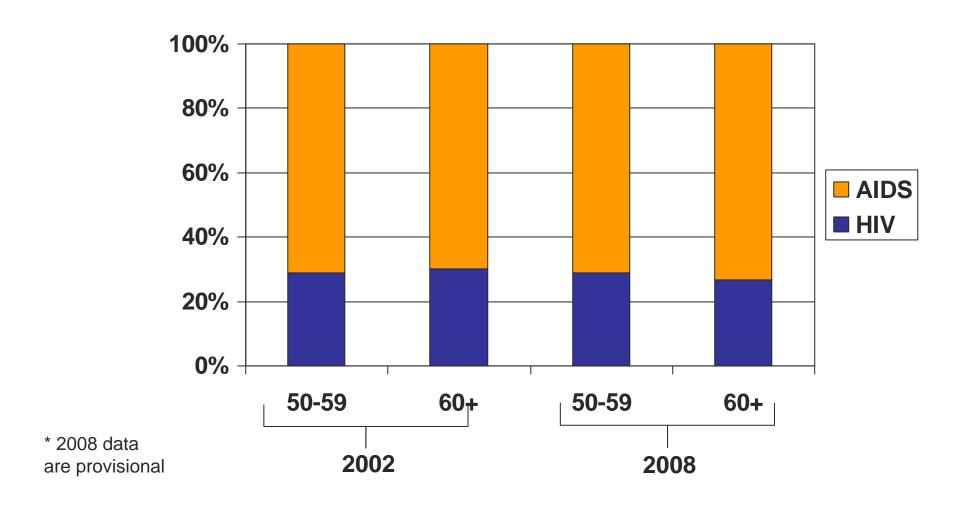
Change Among PLWHA 50 Years and Older, by Gender, NYS, 2002-2007



Persons Living with HIV and AIDS, Age 50-59 and 60+, 2002 and 2008*



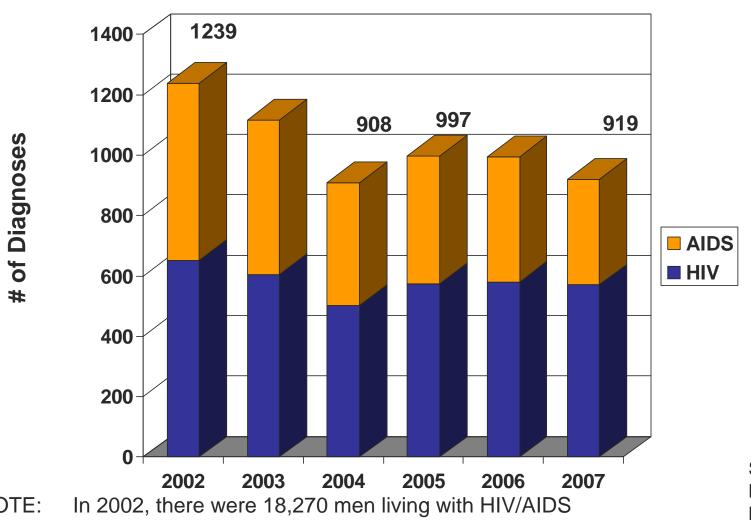
Persons Living with HIV and AIDS, Age 50-59 and 60+, 2002 and 2008*



New Diagnoses among 50 and Older, NYS, 2002-2007

New HIV and AIDS Diagnoses Among Men 50Yrs. of Age and Older

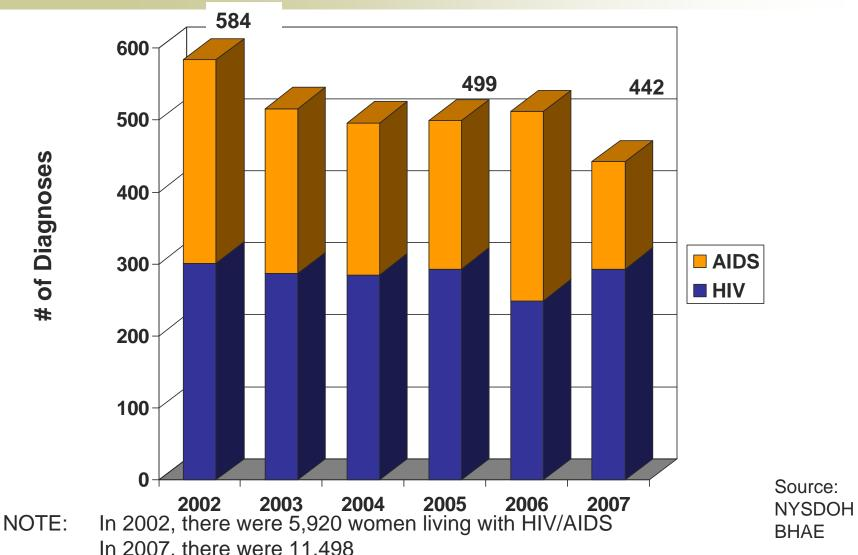
New York State, 2002-2007



NOTE: In 2007, there were 30,886 Source: NYSDOH **BHAE**

New HIV and AIDS Diagnoses Among Women 50Yrs. of Age and Older

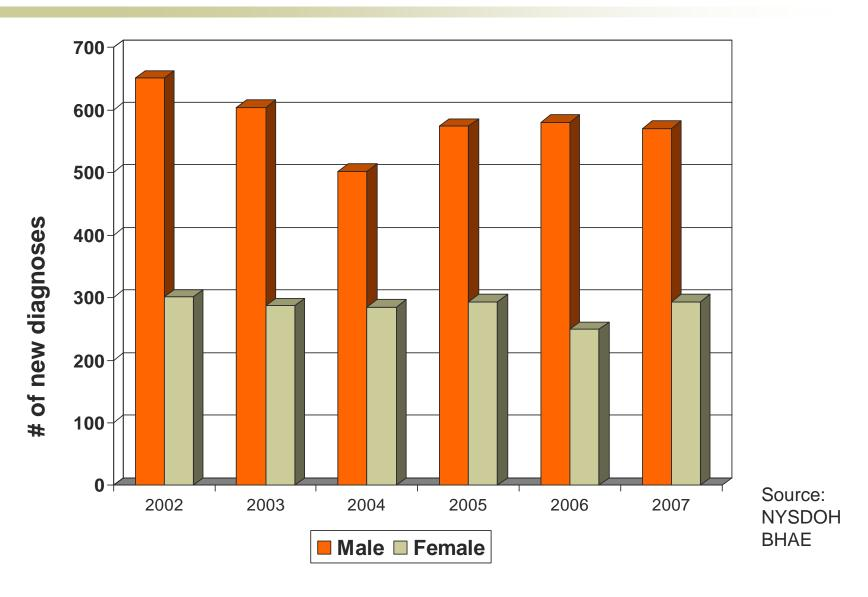
New York State, 2002-2007



In 2007, there were 11,498

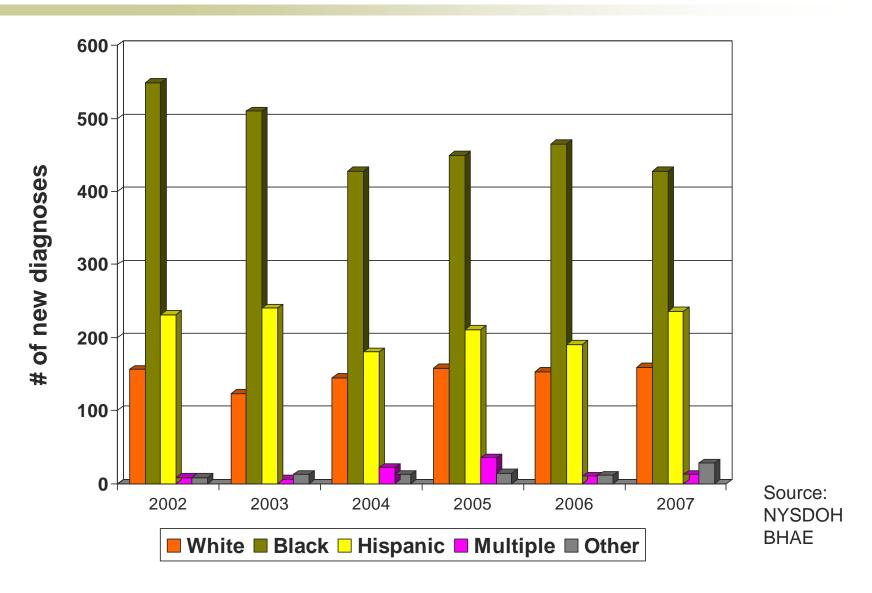
New HIV Diagnoses Among 50 Yrs. of Age and Older, by Gender

New York State, 2002-2007



New HIV Diagnoses Among 50 Yrs. of Age and Older, by Race/Ethnicity

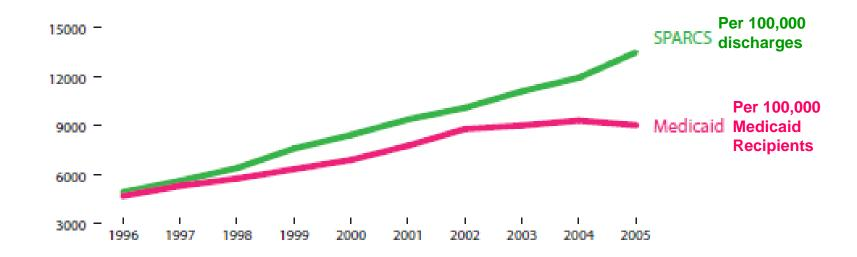
New York State, 2002-2007



HIV and Other Chronic Diseases

- Diabetes
- Metabolic diseases (other than diabetes)
- Cardiovascular diseases (CVD)
- Risk factors

Diabetes Among PLWHA, NYS, 1996-2005



Source: SPARCS and Medicaid

Metabolic Diseases Among PLWHA, NYS, 1996-2005

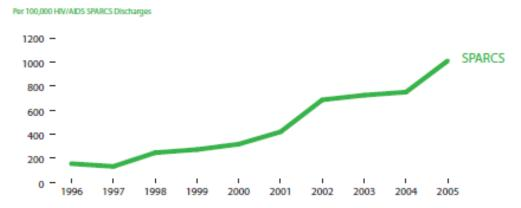
Source: SPARCS

Metabolic Diseases

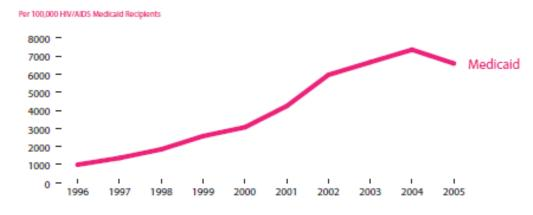
(other than Diabetes)

Source: Medicaid

Diagnoses of Metabolic Diseases among PLWHA in NYS, 1996-2005

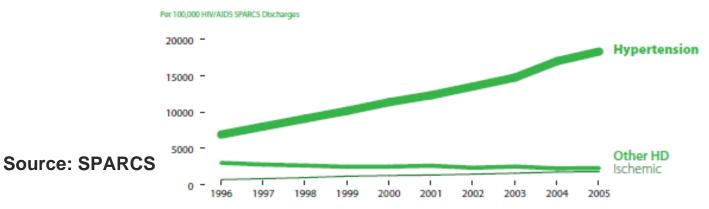


Diagnoses of Metabolic Diseases among PLWHA in NYS, 1996-2005

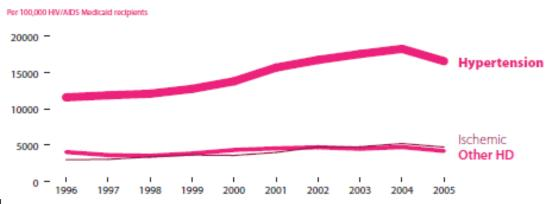


Cardiovascular Diseases Among PLWHA, NYS, 1996-2005

Diagnoses of Cardiovascular Diseases among PLWHA in NYS, 1996-2005



Diagnoses of Cardiovascular Diseases among PLWHA in NYS, 1996-2005



Source: Medicaid

Main Modifiable Risk Factors for Chronic Diseases

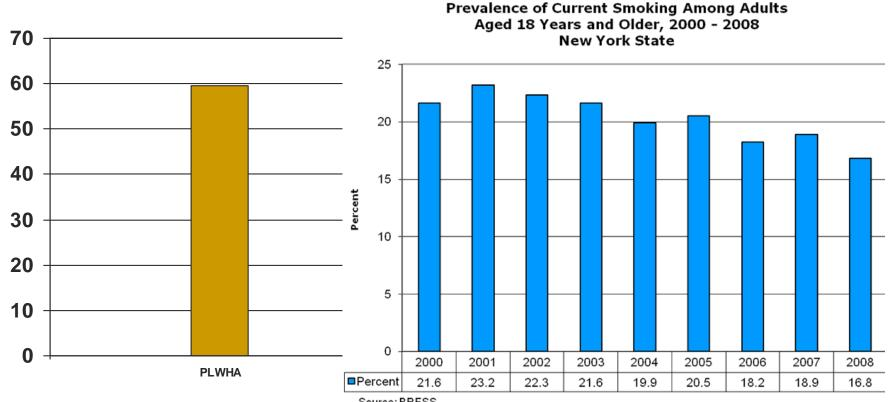
- Smoking
- Physical activity
- Diet

Smoking Prevalence among PLWHA Receiving Care in NYS 2005

Use Status	N	%
Currently Use	638	59.2
Used in the Past	264	24.5
Never Used	175	16.3
Total	1077	100


Tesoriero, J et al. Smoking Among HIV Positive New Yorkers: Prevalence, Frequency, and Opportunities for Cessation. AIDS Behav 2008; Sep. 7

Smoking Among PLWHA vs General Population in NYS



Current Smoking: Persons who smoked at least 100 cigarettes in their lifetime and currently smoke.

Sources: Tesoriero, J et al. and BRFSS, 2008





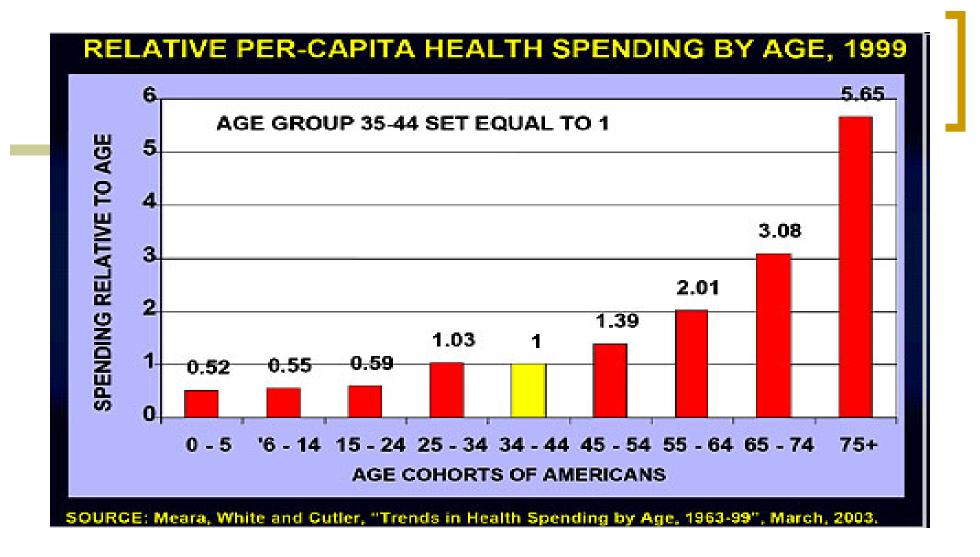
and every part of your body.

HIV-positive smokers get more infections and have more serious health problems.

If you want to quit, we offer free help.

Consortium on Chronic Diseases and HIV

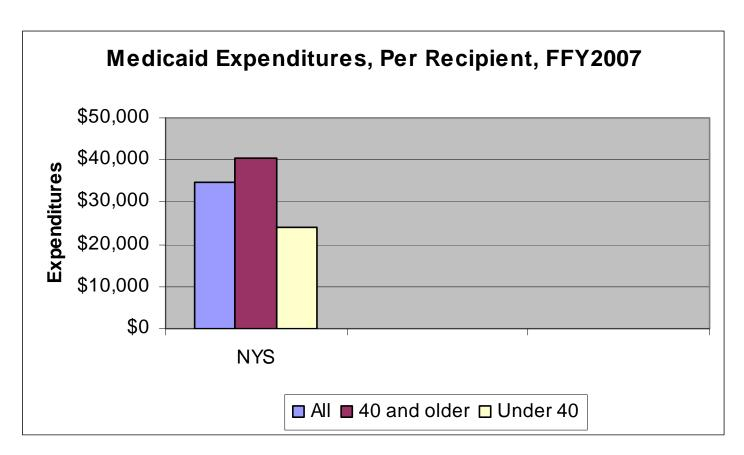
- Statewide survey of PLWHA receiving care in NYS
 - Assess prevalence/characteristics of diet/nutrition and physical activity
 - Assess progress re. smoking



From: The New York Times December 5, 2008, 6:00 am Why Does U.S. Health Care Cost So Much? (Part III: An Aging Population Isn't the Reason) By Uwe E. Reinhardt

http://economix.blogs.nytimes.com/2008/12/05/why-does-us-health-care-cost-so-much-part-iii-an-aging-population-isnt-the-reason/

HIV Medicaid Expenditures, NYS, 2007, by Age



Source: NYS Medicaid



Persons Living with HIV/AIDS
Projections to 2025
"Late Breaker"
Room 205, Concourse Level

1:00 to 1:30 PM